Contribution to model-based clustering of heterogeneous data

Vincent Vandewalle

Université de Lille, ULR 2694 & Inria Lille, Modal team École doctorale des sciences pour l'ingénieur

> HDR defense Thursday, January 7, 2021







1. Introduction

- 2. Contribution to model-based clustering
- General presentation
- Focus on multiple partition clustering
- 3. Contribution to some applications
- 4. Research project

Curriculum Vitæ

- 2003-2006: 🎓 Agronomy engineer diploma, AgroParistech, Paris
- 2005-2006: 🎓 M2 research in probability and statistics, University Paris XI, Orsay
- 2006-2009: ➤ Ph.D. thesis in statistics, Lille University, Inria grant Title: Estimation and selection in semi-supervised classification Supervisors: Christophe Biernacki and Gilles Celeux
 - Reviewers: Didier Chauveau and Jean-Jacques Daudin President: Gérard Govaert
- 2009-2010: 11 Temporary assistant professor, Lille University, IUT C, STID department
- 2010-today: 🏛 Assistant professor, Lille University, IUT C, STID department
 - Affiliations: ULR 2694: METRICS, Inria Lille: Project-Team MODAL 2012-2015: Chief of STID departement 2016-2017: CRCT (leave for research) 2020-2021: Delegation Inria

Ph.D. theses supervision

2011-2014 Matthieu Marbac-Lourdelle, *Mixture models for clustering* of categorical and mixed data (with CB)

- 2016-2019 Adrien Ehrhardt, *Predictive models for big and biased data: application to improving credit scoring* (with CB and PH), CIFRE grant with CACF company
- 2019-2022 Wilfried Heyse, *Taking into account temporal structure in* high throughput proteomic data (with CBa and GM)
- 2020-2023 Axel Potier, Sales predictions by grouping low turnover products (with CB and MM), CIFRE grant with ADEO company

Other supervisions

- six M2 internships: MM, KN, HC, TM, SI, WH
- two M1 internships: SZ, CF
- one post-doctoral researcher: Florent Dewez
- several engineers

Participation to research projects

2013-2017 ANR project ClinMine: Optimization of patient care at hospital

- 2016-2018 CloHe project of Mastodons challenge of CNRS "Big data and data quality"
- 2018-2020 European project PERF-AI: Enhance Aircraft Performance and Optimisation through utilisation of Artificial Intelligence
- 2018-2022 ANR project Smiles: Statistical Modeling and Inference for unsupervised Learning at LargE-Scale

Participation to research contracts with companies

2011 Natural security: Hazard computation for a new payment technology

- 2014 Rouge gorge: Clustering clients
- 2014-2015 Auchan: Variable selection in regression
- 2015-2016 Cyland: Sale prediction

Models are useful

- ♀ for clustering of heterogeneous data
- ♀ for allowing for several clustering viewpoints
- ${f \Im}$ formalize the problem for applied issues

Statistical toolbox

- 🗲 Statistical modeling
- Model-based clustering tools: latent variable models, maximum likelihood estimation, EM algorithm, ...
- 差 Model choice: BIC, integrated likelihood, ICL, ...
- 🗲 Bayesian statistics: modeling, MCMC algorithms (Gibbs, MH), ...

Contributions

Contribution to model-based clustering (Part I)

- Chap. 3 Clustering of categorical and mixed data (3 2: JoC, ADAC, Comm. Statist. Theory Methods, MM, CB)
- Chap. 5 Multiple partition clustering (2 : CSDA, Mathematics, MM)
- Chap. 6 General issues: label switching, missing data, visualization (3 : AIP Conference Proceedings, Neurocomputing, JoC, 1 : CB, MM, EE, AL)

Contributions

Contribution to model-based clustering (Part I)

- Chap. 3 Clustering of categorical and mixed data (3 🗐: JoC, ADAC, Comm. Statist. Theory Methods, MM, CB)
- Chap. 5 Multiple partition clustering (2 : CSDA, Mathematics, MM)
- Chap. 6 General issues: label switching, missing data, visualization (3 : AIP Conference Proceedings, Neurocomputing, JoC, 1 : CB, MM, EE, AL)

Contribution to some applications (Part II)

- Chap. 7 Usability study (1 ∄: BMC Med. Res. Methodol., 1 ∄, AC, BD)
- Chap. 8 Artificial intelligence for aviation (1 2: DCE, 1 2, FD, BG, AT)

Chap. 9 Credit scoring (2 **/**, AE, CB, PH)

1. Introduction

- 2. Contribution to model-based clustering
- General presentation
- Focus on multiple partition clustering
- 3. Contribution to some applications
- 4. Research project

Clustering setting

Data


 $\mathbf{x} = (\mathbf{x}_1, \dots, \mathbf{x}_n)$ an *n*-i.i.d sample, with $\mathbf{x}_i = (x_{i1}, \dots, x_{id})$.

individuals \setminus variables	x ₁	\mathbf{x}_2	 \mathbf{x}_d
$oldsymbol{x}_1$	x_{11}	x_{12}	 x_{1d}
$oldsymbol{x}_2$	x_{21}	x_{22}	 x_{2d}
$oldsymbol{x}_n$	x_{n1}	x_{n2}	 x_{nd}

Goal

Clustering data in g clusters:

- Partition data in *g* homogeneous sub-populations
- Summarize the data
- Interpretation of each cluster
- Further use: predictive modeling, decision making, ...



Vincent Vandewalle

Clustering setting

Data


 $\mathbf{x} = (\mathbf{x}_1, \dots, \mathbf{x}_n)$ an *n*-i.i.d sample, with $\mathbf{x}_i = (x_{i1}, \dots, x_{id})$.

individuals \setminus variables	x ₁	\mathbf{x}_2	 \mathbf{x}_d
$oldsymbol{x}_1$	x_{11}	x_{12}	 x_{1d}
$oldsymbol{x}_2$	x_{21}	x_{22}	 x_{2d}
$oldsymbol{x}_n$	x_{n1}	x_{n2}	 x_{nd}

Goal

Clustering data in g clusters:


- Partition data in *g* homogeneous sub-populations
- Summarize the data
- Interpretation of each cluster
- Further use: predictive modeling, decision making, ...



Vincent Vandewalle

Motivation for model-based clustering

- A unique criterion to optimize: the likelihood
- Model selection: AIC, BIC, ICL, ...
- Handle different kinds of variables through the model
- Missing data naturally taken into account: EM algorithm



$$p(\boldsymbol{x}|\boldsymbol{\theta}) = \sum_{k=1}^{g} \pi_k \underbrace{p(\boldsymbol{x}|\boldsymbol{\alpha}_k)}^{\boldsymbol{x}|\boldsymbol{z}=k}$$

Motivation for model-based clustering

- A unique criterion to optimize: the likelihood
- Model selection: AIC, BIC, ICL, ...
- Handle different kinds of variables through the model
- Missing data naturally taken into account: EM algorithm

$$p(\boldsymbol{x}|\boldsymbol{\theta}) = \sum_{k=1}^{g} \pi_k p(\boldsymbol{x}|\boldsymbol{\alpha}_k)$$
$$= \pi_1 p(\boldsymbol{x}|\boldsymbol{\alpha}_1) + \pi_2 p(\boldsymbol{x}|\boldsymbol{\alpha}_2) + \pi_3 p(\boldsymbol{x}|\boldsymbol{\alpha}_3)$$

Motivation for model-based clustering

- A unique criterion to optimize: the likelihood
- Model selection: AIC, BIC, ICL, ...
- Handle different kinds of variables through the model
- Missing data naturally taken into account: EM algorithm

$$p(\boldsymbol{x}|\boldsymbol{\theta}) = \sum_{k=1}^{g} \pi_k p(\boldsymbol{x}|\boldsymbol{\alpha}_k)$$
$$= \pi_1 p(\boldsymbol{x}|\boldsymbol{\alpha}_1) + \pi_2 p(\boldsymbol{x}|\boldsymbol{\alpha}_2) + \pi_3 p(\boldsymbol{x}|\boldsymbol{\alpha}_3)$$

Estimated parameter $\hat{\theta} \Rightarrow$ Posterior class membership $z|x, \hat{\theta} \Rightarrow$ Estimated cluster \hat{z}

- **a** Need for models on $p({m x}|{m lpha}_k)$ for various kinds of data
- Several interesting clustering
- Missing data
- Bayesian parameters estimation
- Generic visualization

Clustering of <u>categorical</u> and mixed data (1/2)

Dependency per block:
$$p(\boldsymbol{x}|\boldsymbol{\sigma}_k, \boldsymbol{\theta}_k) = \prod_{b=1}^{B_k} p(\boldsymbol{x}^{\{kb\}}|\boldsymbol{\theta}_{kb})$$

? Interpret intra-class dependency **?** Relevant number of clusters

Clustering of <u>categorical</u> and mixed data (1/2)

Dependency per block:
$$p(\boldsymbol{x}|\boldsymbol{\sigma}_k, \boldsymbol{\theta}_k) = \prod_{b=1}^{B_k} p(\boldsymbol{x}^{\{kb\}}|\boldsymbol{\theta}_{kb})$$

? Interpret intra-class dependency **?** Relevant number of clusters

Mixture of intermediate dependency (Marbac, Biernacki, and Vandewalle, 2015)

$$p(\boldsymbol{x}^{\{kb\}}|\boldsymbol{\theta}_{kb}) = (1 - \rho_{kb}) \stackrel{\text{independence}}{\not{p}(\boldsymbol{x}^{\{kb\}}|\boldsymbol{\alpha}_{kb})} + \rho_{kb} \stackrel{\text{maximum dependency}}{\not{p}(\boldsymbol{x}^{\{kb\}}|\boldsymbol{\tau}_{kb}, \boldsymbol{\delta}_{kb})}$$

A Maximum dependency location

B Block structure

Gibbs sampler, BIC

Clustering of <u>categorical</u> and mixed data (1/2)

Dependency per block:
$$p(\boldsymbol{x}|\boldsymbol{\sigma}_k, \boldsymbol{\theta}_k) = \prod_{b=1}^{B_k} p(\boldsymbol{x}^{\{kb\}}|\boldsymbol{\theta}_{kb})$$

? Interpret intra-class dependency **?** Relevant number of clusters

Mixture of intermediate dependency (Marbac, Biernacki, and Vandewalle, 2015)

$$p(\boldsymbol{x}^{\{kb\}}|\boldsymbol{\theta}_{kb}) = (1 - \rho_{kb}) \stackrel{\text{independence}}{p(\boldsymbol{x}^{\{kb\}}|\boldsymbol{\alpha}_{kb})} + \rho_{kb} \stackrel{\text{maximum dependency}}{p(\boldsymbol{x}^{\{kb\}}|\boldsymbol{\tau}_{kb}, \boldsymbol{\delta}_{kb})}$$

$$\textbf{Maximum dependency location} \quad \textbf{MH, GEM algorithm} \quad \textbf{Block structure} \quad \textbf{Gibbs sampler, BIC}$$
Dependency per modes (Marbac, Biernacki, and Vandewalle, 2016)

 $m{x}^{\{\!\!\!\ p\ \!\!\!\ b\ \!\!\!\!\}} \Leftrightarrow ilde{x}^b$ (univariate) + distribution per modes on $ilde{x}^b | m{ heta}_{kb}$.

- Modes number
- 🔒 Block structure

Integrated complete likelihoodGibbs sampler


Clustering of categorical and \underline{mixed} data (2/2)

Dependency per Gaussian copula (Marbac, Biernacki, and Vandewalle, 2017)

 $P(\boldsymbol{x}|\boldsymbol{\alpha}_k) = \Phi_e(\Phi_1^{-1}(u_k^1), \dots, \Phi_1^{-1}(u_k^e)|\boldsymbol{0}, \boldsymbol{\Gamma}_k)$ with $u_k^j = P(x^j|\boldsymbol{\beta}_{kj})$

- Cluster continuous, discrete, ordinal data
- Computational challenge
 - \blacksquare Estimation of Γ_k and β_{kj}
 - Multivariate integrals

- PCA-type component-based visualization
- ▲ Full-Bayesian setting
- Metropolis-within-Gibbs

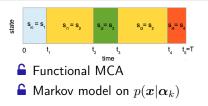


13/37

Clustering of functional data

Categorical functional data (Dhaenens et al., 2018)

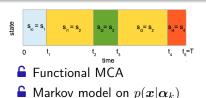
- Visualization
- Different paths lengths



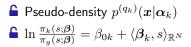
Clustering of functional data

Categorical functional data (Dhaenens et al., 2018)


- Visualization
- Different paths lengths



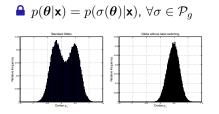
- Spatial functional data (Vandewalle, Preda, and Dabo, 2020)
 - Density for functional data
 - Spatial dependency model







Label switching (Biernacki and Vandewalle, 2011)




$$\begin{aligned} & \mathbf{\hat{\rho}}(\boldsymbol{\theta}|\mathbf{x}) = \frac{1}{g!} \sum_{h=1}^{g!} p(\boldsymbol{\theta}|\mathbf{x}, \mathcal{Z}_h) \\ & \Rightarrow p(\boldsymbol{\theta}|\mathbf{x}, \mathcal{Z}_1) \text{ unswitched} \\ & \text{posterior distribution} \end{aligned}$$
 Choice of \mathcal{Z}_1^{MAP}

Adapted Gibbs sampler

Label switching (Biernacki and Vandewalle, 2011)

$$\mathbf{\hat{\theta}} \ p(\boldsymbol{\theta}|\mathbf{x}) = p(\sigma(\boldsymbol{\theta})|\mathbf{x}), \ \forall \sigma \in \mathcal{P}_g$$



•
$$p(\theta|\mathbf{x}) = \frac{1}{g!} \sum_{h=1}^{g!} p(\theta|\mathbf{x}, \mathcal{Z}_h)$$

 $\Rightarrow p(\theta|\mathbf{x}, \mathcal{Z}_1)$ unswitched
posterior distribution
• Choice of \mathcal{Z}_1^{MAP}
• Adapted Gibbs sampler

Missing data (Eirola et al., 2014; Vandewalle and Biernacki, 2015)

- \bigcirc Compute distances with missing \bigcirc Gaussian mixture on x + data: $\mathbb{E}[\|x_i - x_{i'}\|^2 | x_i^o, x_{i'}^o]$
- Slow degeneracy of the EM algorithm
- adapted EM algorithm
- Add constraints on the partition space \mathcal{Z}

Generic contributions to model-based clustering (2/2)

Visualization in mixture (Biernacki, Marbac, and Vandewalle, 2020)

m2 (4.03%)

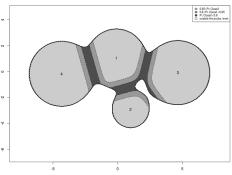
- Does not focus on clustering
- \mathbf{D} Depends on the nature of x \mathbf{D} Control the arrival distribution family: constrained spherical Gaussian

Difference between entropies: -0.08

Preserve posterior class membership distribution



- n = 435 congressmen
- d = 16 categorical variables with 3 levels
- Mixture of product of multinomial with q = 4



Multiple partition clustering overview (1/2)

Limitation of standard clustering

- Results highly depend of the chosen variables
- Only dominant clustering viewpoint
- Continuous variables dominate categorical variables
- Class variable over-simplistic for predictive models
- Large number of clusters needed

Question

2 Each variable comes with its own partition: how to find a trade-off between all these partitions?

Multiple partition clustering: several cluster variables

- Several clustering viewpoints with respect to different groups/linear combinations of variables
- Find hidden clustering
- Summary of the data by several categorical variables

State of the art in multiple partition clustering

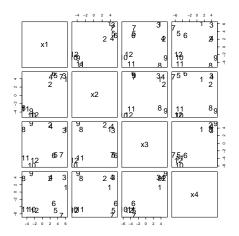
- Galimberti and Soffritti (2007): First multiple Gaussian mixture model
- Galimberti, Manisi, and Soffritti (2018): Refinement considering different roles for variables
- Poon et al. (2013): tree dependence structure between class variables
- Attias (1999): independent factor analysis

Proposal

- Warbac and Vandewalle (2019): independent blocks of variables with conditional independence assumption in each block (mixed-data framework)
- Vandewalle (2020): several classifying linear combinations of variables (continuous framework)

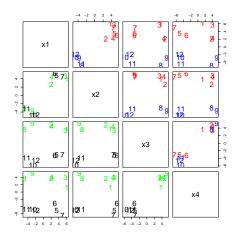
Multiple partition by blocks of variables (1/5)

	\mathbf{x}_1	\mathbf{x}_2	\mathbf{x}_3	\mathbf{x}_4	\mathbf{z}_1	\mathbf{z}_2
$oldsymbol{x}_1$	6.1	3.8	3.7	1.3	?	?
$oldsymbol{x}_2$	2.0	2.7	4.8	3.8	?	?
$oldsymbol{x}_3$	5.7	4.7	3.3	4.0	?	?
$oldsymbol{x}_4$	2.2	4.4	4.5	4.1	?	?
$oldsymbol{x}_5$	3.4	4.7	-3.1	-5.0	?	?
$oldsymbol{x}_6$	3.0	5.3	-3.3	-3.1	?	?
$oldsymbol{x}_7$	4.9	4.5	-3.1	-6.5	?	?
$oldsymbol{x}_8$	-4.8	-3.0	3.7	3.8	?	?
$oldsymbol{x}_9$	-2.9	-3.7	5.2	5.1	?	?
$oldsymbol{x}_{10}$	-2.7	-4.8	-5.9	-4.8	?	?
$oldsymbol{x}_{11}$	-4.3	-3.2	-3.8	-4.7	?	?
$oldsymbol{x}_{12}$	-2.0	-4.6	-4.5	-5.1	?	?



Multiple partition by blocks of variables (1/5)

	\mathbf{x}_1	\mathbf{x}_2	\mathbf{x}_3	\mathbf{x}_4	\mathbf{z}_1	\mathbf{z}_2
$oldsymbol{x}_1$	6.1	3.8	3.7	1.3	1	1
$oldsymbol{x}_2$	2.0	2.7	4.8	3.8	1	1
$oldsymbol{x}_3$	5.7	4.7	3.3	4.0	1	1
$oldsymbol{x}_4$	2.2	4.4	4.5	4.1	1	1
$oldsymbol{x}_5$	3.4	4.7	-3.1	-5.0	1	2
$oldsymbol{x}_{6}$	3.0	5.3	-3.3	-3.1	1	2
$oldsymbol{x}_7$	4.9	4.5	-3.1	-6.5	1	2
$oldsymbol{x}_8$	-4.8	-3.0	3.7	3.8	2	1
$oldsymbol{x}_9$	-2.9	-3.7	5.2	5.1	2	1
$oldsymbol{x}_{10}$	-2.7	-4.8	-5.9	-4.8	2	2
$oldsymbol{x}_{11}$	-4.3	-3.2	-3.8	-4.7	2	2
$oldsymbol{x}_{12}$	-2.0	-4.6	-4.5	-5.1	2	2



Multiple partition by blocks of variables (1/5)

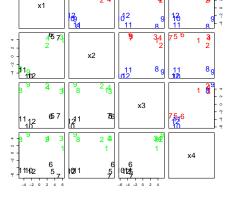
	\mathbf{x}_1	\mathbf{x}_2	\mathbf{x}_3	\mathbf{x}_4	\mathbf{z}_1	\mathbf{z}_2
$oldsymbol{x}_1$	6.1	3.8	3.7	1.3	1	1
$oldsymbol{x}_2$	2.0	2.7	4.8	3.8	1	1
$oldsymbol{x}_3$	5.7	4.7	3.3	4.0	1	1
$oldsymbol{x}_4$	2.2	4.4	4.5	4.1	1	1
$oldsymbol{x}_5$	3.4	4.7	-3.1	-5.0	1	2
$oldsymbol{x}_6$	3.0	5.3	-3.3	-3.1	1	2
$oldsymbol{x}_7$	4.9	4.5	-3.1	-6.5	1	2
$oldsymbol{x}_8$	-4.8	-3.0	3.7	3.8	2	1
$oldsymbol{x}_9$	-2.9	-3.7	5.2	5.1	2	1
$oldsymbol{x}_{10}$	-2.7	-4.8	-5.9	-4.8	2	2
$oldsymbol{x}_{11}$	-4.3	-3.2	-3.8	-4.7	2	2
$oldsymbol{x}_{12}$	-2.0	-4.6	-4.5	-5.1	2	2

Model assumptions

- B independent blocks of variables
- Each block b follows a gb mixture with class conditional independence

Probability distribution function of x_i

$$p(\boldsymbol{x}_i|\boldsymbol{m}, \boldsymbol{\theta}) = \prod_{b=1}^{B} p(\boldsymbol{x}_{i\{b\}}|\boldsymbol{m}, \boldsymbol{\theta}) \text{ with } p(\boldsymbol{x}_{i\{b\}}|\boldsymbol{m}, \boldsymbol{\theta}) = \sum_{k=1}^{g_b} \pi_{bk} \prod_{j \in \Omega_b} p(x_{ij}|\boldsymbol{\alpha}_{jk}),$$



19/37

-4 -2 0 2

2

Properties

- Permits variable selection (Marbac and Sedki, 2017) and multiple partitions explained by subsets of variables (variables classification) in an heterogeneous data setting
- Sparse model: low number of parameters
- Better model search expected than in Galimberti, Manisi, and Soffritti (2018)

Model collection ${\mathcal M}$

- $\boldsymbol{\omega} = (\omega_j; j = 1, ..., d)$ the repartition of the variables in blocks; $\omega_j = b$ if variable j belongs to block b.
- $oldsymbol{m} = (g_1, \ldots, g_B, oldsymbol{\omega})$ defines the model

$$\mathcal{M} = \{ \boldsymbol{m} : \omega_j \leq B_{\max} \text{ and } g_b \leq g_{\max}; j = 1, \dots, d; b = 1, \dots, B_{\max} \}$$

 $|\mathcal{M}|$ large!

Multiple partition by blocks of variables (3/5)

Tractable choice of $\boldsymbol{\omega}$ for B and (g_1,\ldots,g_B) fixed \Leftrightarrow choice of \boldsymbol{m}

Additive effect of the variables on the completed log-likelihood

$$\ell(\boldsymbol{\theta}_{\boldsymbol{m}} | \boldsymbol{m}, \mathbf{x}, \mathbf{z}) = \sum_{b=1}^{B} \ln p(\mathbf{z}_{b} | \boldsymbol{\pi}_{b}) + \sum_{j=1}^{d} \ln p(\mathbf{x}_{j} | \mathbf{z}_{\omega_{j}}, \boldsymbol{\alpha}_{j})$$

Multiple partition by blocks of variables (3/5)

Tractable choice of $\boldsymbol{\omega}$ for B and (g_1,\ldots,g_B) fixed \Leftrightarrow choice of \boldsymbol{m}

Additive effect of the variables on the completed log-likelihood

$$\ell(\boldsymbol{\theta}_{\boldsymbol{m}}|\boldsymbol{m}, \mathbf{x}, \mathbf{z}) = \sum_{b=1}^{B} \ln p(\mathbf{z}_{b}|\boldsymbol{\pi}_{b}) + \sum_{j=1}^{d} \ln p(\mathbf{x}_{j}|\mathbf{z}_{\omega_{j}}, \boldsymbol{\alpha}_{j})$$

 \Rightarrow Modified EM algorithm increasing the BIC: add affectation step of each variable individually to the most accurate block

$$\mathsf{BIC}(\boldsymbol{m}) = \max_{\boldsymbol{\theta}_{\boldsymbol{m}}} \ell_{pen}(\boldsymbol{\theta}_{\boldsymbol{m}} | \boldsymbol{m}, \mathbf{x}) \text{ with } \ell_{pen}(\boldsymbol{\theta}_{\boldsymbol{m}} | \boldsymbol{m}, \mathbf{x}) = \ell(\boldsymbol{\theta}_{\boldsymbol{m}} | \boldsymbol{m}, \mathbf{x}) - \frac{\nu_{\boldsymbol{m}}}{2} \ln n.$$

$$\boldsymbol{m}^{\star} = \operatorname*{argmax}_{\boldsymbol{m}} \mathsf{BIC}(\boldsymbol{m}) \Leftrightarrow (\boldsymbol{m}^{\star}, \hat{\boldsymbol{\theta}}_{\boldsymbol{m}^{\star}}) = \operatorname*{argmax}_{(\boldsymbol{m}, \boldsymbol{\theta}_{\boldsymbol{m}})} \ell_{pen}(\boldsymbol{\theta}_{\boldsymbol{m}} | \boldsymbol{m}, \mathbf{x})$$

 \Rightarrow Alternate optimization between m and $heta_m$

Multiple partition by blocks of variables (3/5)

Tractable choice of $\boldsymbol{\omega}$ for B and (g_1,\ldots,g_B) fixed \Leftrightarrow choice of \boldsymbol{m}

Additive effect of the variables on the completed log-likelihood

$$\ell(\boldsymbol{\theta}_{\boldsymbol{m}}|\boldsymbol{m}, \mathbf{x}, \mathbf{z}) = \sum_{b=1}^{B} \ln p(\mathbf{z}_{b}|\boldsymbol{\pi}_{b}) + \sum_{j=1}^{d} \ln p(\mathbf{x}_{j}|\mathbf{z}_{\omega_{j}}, \boldsymbol{\alpha}_{j})$$

 \Rightarrow Modified EM algorithm increasing the BIC: add affectation step of each variable individually to the most accurate block

$$\mathsf{BIC}(\boldsymbol{m}) = \max_{\boldsymbol{\theta}_{\boldsymbol{m}}} \ell_{pen}(\boldsymbol{\theta}_{\boldsymbol{m}} | \boldsymbol{m}, \mathbf{x}) \text{ with } \ell_{pen}(\boldsymbol{\theta}_{\boldsymbol{m}} | \boldsymbol{m}, \mathbf{x}) = \ell(\boldsymbol{\theta}_{\boldsymbol{m}} | \boldsymbol{m}, \mathbf{x}) - \frac{\nu_{\boldsymbol{m}}}{2} \ln n.$$

$$\begin{array}{l} \boldsymbol{m}^{\star} = \operatorname*{argmax}_{\boldsymbol{m}} \mathsf{BIC}(\boldsymbol{m}) \Leftrightarrow (\boldsymbol{m}^{\star}, \hat{\boldsymbol{\theta}}_{\boldsymbol{m}^{\star}}) = \operatorname*{argmax}_{(\boldsymbol{m}, \boldsymbol{\theta}_{\boldsymbol{m}})} \ell_{pen}(\boldsymbol{\theta}_{\boldsymbol{m}} | \boldsymbol{m}, \mathbf{x}) \end{array}$$

 \Rightarrow Alternate optimization between m and $heta_m$

 \Rightarrow Also possible in a fully Bayesian framework for the MICL

Multiple partition by blocks of variables (4/5)

Application on wine data (1/2)

Data (available in the package pgmm)

- 27 chemical and physical properties of three types of Italian wines: Barolo, Grignolino, Barbera
- Data collected during the time period of 1970-1979

Models selected by BIC

B	BIC	Time	Block	G	ARI ¹
1	-6025.00	30	1	4	0.78
2	-5947.88	280	1	3	0.87
			2	4	0.16
3	-5921.42	1590	1	4	0.74
			2	4	0.20
			3	2	0.02
4	-5918.06	6065	1	4	0.75
			2	2	0.21
			3	3	0.02
			4	2	0.00

¹ARI between the estimated partition and the type of wine

incent		

Multiple partition by blocks of variables (5/5)

Application on wine data (2/2)

Block 1: the type of wines (ARI=0.75)

19 variables: Alcohol, Sugar-free Extract, Tartaric Acid, Uronic Acids, Alcalinity of Ash, Calcium, Magnesium, Phosphate, Total Phenols, Flavanoids, Non-flavanoid Phenols, Proanthocyanins, Color Intensity, Hue, OD280/OD315 of Diluted Wines, OD280/OD315 of Flavanoids, Glycerol, 2-3-Butanediol, Proline

	Barolo	Grignolino	Barbera
Class 1	0	45	0
Class 2	0	5	48
Class 3	58	1	0
Class 4	1	20	0

Block 2: year of production

4 variables: Fixed Acidity, Malic Acid, pH, Total Nitrogen

					Year				
	1970	1971	1972	1973	1974	1975	1976	1978	1979
Class 1	8	25	4	27	31	3	1	0	0
Class 2	1	3	3	2	14	6	16	29	5

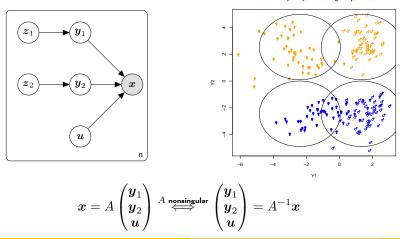
Multiple partition clustering subspaces (Vandewalle, 2020)

- Combine visualization and clustering
- Consider several partitions

Model proposal

GEM estimation algorithm

Data on the principal clustering components



Vincent Vandewalle

Contribution to model-based clustering

1. Introduction

2. Contribution to model-based clustering

- General presentation
- Focus on multiple partition clustering


3. Contribution to some applications

4. Research project

Usability study (Vandewalle et al., 2020)

- **a** Total number of problems (m)?
- Probabilities of each problem (p_1, \ldots, p_m) ?
- Economic consequences of undiscovered problems?
- Number of new patients (n') needed to limit economic consequences?

- General Model the discovery matrix
- Heterogeneous discovery probabilities
- 🔓 Fully Bayesian: MCMC
- Include in value of information framework to assess the number of new patients needed



 $n \text{ patients} \left\{ \begin{array}{cccccc} j \text{ discovered problems} \\ \hline 1 & 0 & 0 & 0 & 0 & 0 & 0 & 0 \\ 0 & 1 & 1 & 0 & 0 & 0 & 0 & 0 & 0 \\ 0 & 0 & 0 & 1 & 1 & 1 & 1 & 0 & 0 \\ 1 & 0 & 0 & 0 & 0 & 0 & 0 & 1 & 0 \\ 0 & 0 & 0 & 1 & 0 & 0 & 0 & 0 & 1 & 1 \\ 0 & 1 & 0 & 0 & 0 & 0 & 0 & 0 & 0 \end{array} \right.$

Update performance tables based on flight data (Dewez, Guedi, and Vandewalle, 2020)

- Unobserved forces
- Relevance of the approximation

Physical approximations

Optimizing through a functional approach


- End-to-end optimization
- Include constraints

FLIGHT

- Functional approach
- Penalty based on reference trajectories

ALTITUDE Im

Source: traveller.com.au



Credit scoring

 x_1

 x_i

Rational review of reject inference methods

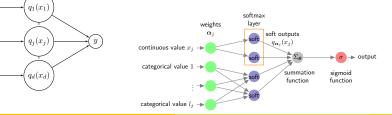
- How to use data of non-financed applicants?
- Empirical procedures

- Re-interpretation in missing data framework
- Analysis of reject inference methods

Model-embedded feature quantization

- Prior feature quantization
- Combinatorial challenge

- Embed feature quantization
- Continuous relaxation
- Neural network-based estimation



Contribution to model-based clustering

1. Introduction

- 2. Contribution to model-based clustering
- General presentation
- Focus on multiple partition clustering
- 3. Contribution to some applications
- 4. Research project

Multiple partition clustering dissemination

- A Number of blocks and number of clusters in each block
- 🗲 Disseminate a user-friendly toolbox

Predictive clustering

- Embed clustering step in predictive models
- Consider multiple partition in predictive clustering

Clustering of recurrent event data and integration of covariates

- Cluster recurrent event data: application to re-hospitalization
- \blacksquare Include covariates in the clustering model \Rightarrow added value clustering

Application to medical data

- Temporal structure in analysis of high-throughput proteomic data (Wilfried Heyse thesis)
- A Model patient path at hospital

Application to industry/retail

- Sales prediction by grouping low turnover product (Axel Potier thesis)
- Data-driven trajectory optimization

Classification has consequences.

- David Hand, IFCS 2019

- Obvious in supervised classification, but also true in clustering
- Global issue but only local solutions
- Include information from the problem when performing clustering
- & Focus on collaborative projects in medicine
- Encompass clustering in a dynamic decision making process

References I

- Attias, Hagai (1999). "Independent factor analysis". In: *Neural* computation 11.4, pp. 803–851.
- Biernacki, Christophe, Matthieu Marbac, and Vincent Vandewalle (2020). "Gaussian-Based Visualization of Gaussian and Non-Gaussian-Based Clustering". In: Journal of Classification.
 - Biernacki, Christophe and Vincent Vandewalle (2011). "Label switching in mixtures". In: AIP Conference Proceedings. Vol. 1389. 1. American Institute of Physics, pp. 398–401.
 - Dewez, Florent, Benjamin Guedj, and Vincent Vandewalle (2020). "From industry-wide parameters to aircraft-centric on-flight inference: Improving aeronautics performance prediction with machine learning". In: Data-Centric Engineering 1, e11.
 - Dhaenens, Clarisse et al. (2018). "ClinMine: Optimizing the management of patients in hospital". In: *IRBM* 39.2, pp. 83–92.
 - Eirola, Emil et al. (2014). "Mixture of Gaussians for distance estimation with missing data". In: *Neurocomputing* 131, pp. 32–42.

References II

- Galimberti, Giuliano, Annamaria Manisi, and Gabriele Soffritti (2018). "Modelling the role of variables in model-based cluster analysis". In: *Statistics and Computing* 28.1, pp. 145–169.
- Galimberti, Giuliano and Gabriele Soffritti (2007). "Model-based methods to identify multiple cluster structures in a data set". In: *Computational Statistics & Data Analysis* 52.1, pp. 520 –536.
 - Marbac, Matthieu, Christophe Biernacki, and Vincent Vandewalle (2015).
 "Model-based clustering for conditionally correlated categorical data".
 In: Journal of Classification 32.2, pp. 145–175.
- (2016). "Latent class model with conditional dependency per modes to cluster categorical data". In: Advances in Data Analysis and Classification 10.2, pp. 183–207.
- (2017). "Model-based clustering of Gaussian copulas for mixed data". In: Communications in Statistics - Theory and Methods 46.23, pp. 11635–11656.
 - Marbac, Matthieu and Mohammed Sedki (2017). "Variable selection for model-based clustering using the integrated complete-data likelihood". In: Statistics and Computing 27.4, pp. 1049–1063.


References III

- Marbac, Matthieu and Vincent Vandewalle (2019). "A tractable multi-partitions clustering". In: Computational Statistics & Data Analysis 132, pp. 167–179.
- Poon, Leonard K. M. et al. (2013). "Model-based clustering of high-dimensional data: Variable selection versus facet determination". In: International Journal of Approximate Reasoning 54.1, pp. 196–215.
- Vandewalle, Vincent (2020). "Multi-Partitions Subspace Clustering". In: Mathematics 8.4, p. 597.
- Vandewalle, Vincent and Christophe Biernacki (Dec. 2015). "An efficient SEM algorithm for Gaussian Mixtures with missing data". In: 8th International Conference of the ERCIM WG on Computational and Methodological Statistics. Londres, United Kingdom.
- Vandewalle, Vincent, Cristian Preda, and Sophie Dabo (2020). "Clustering spatial functional data". In: Geostatistical Functional Data Analysis : Theory and Methods. Ed. by J. Mateu and R. Giraldo. ISBN: 978-1-119-38784-8. Chichester, UK: John Wiley and Sons.



Vandewalle, Vincent et al. (2020). "Estimating the number of usability problems affecting medical devices: modelling the discovery matrix". In: *BMC Medical Research Methodology* 20.234.

Thank you!



Vincent Vandewalle

Contribution to model-based clustering

37/37