

### Effort involved in truly FAIR neuroimaging: Towards community-driven research

Camille Maumet

#### ▶ To cite this version:

Camille Maumet. Effort involved in truly FAIR neuroimaging: Towards community-driven research. INCF Assembly 2021, Apr 2021, Online, Sweden. inserm-03194778v2

### HAL Id: inserm-03194778 https://inria.hal.science/inserm-03194778v2

Submitted on 12 Apr 2021

**HAL** is a multi-disciplinary open access archive for the deposit and dissemination of scientific research documents, whether they are published or not. The documents may come from teaching and research institutions in France or abroad, or from public or private research centers. L'archive ouverte pluridisciplinaire **HAL**, est destinée au dépôt et à la diffusion de documents scientifiques de niveau recherche, publiés ou non, émanant des établissements d'enseignement et de recherche français ou étrangers, des laboratoires publics ou privés.



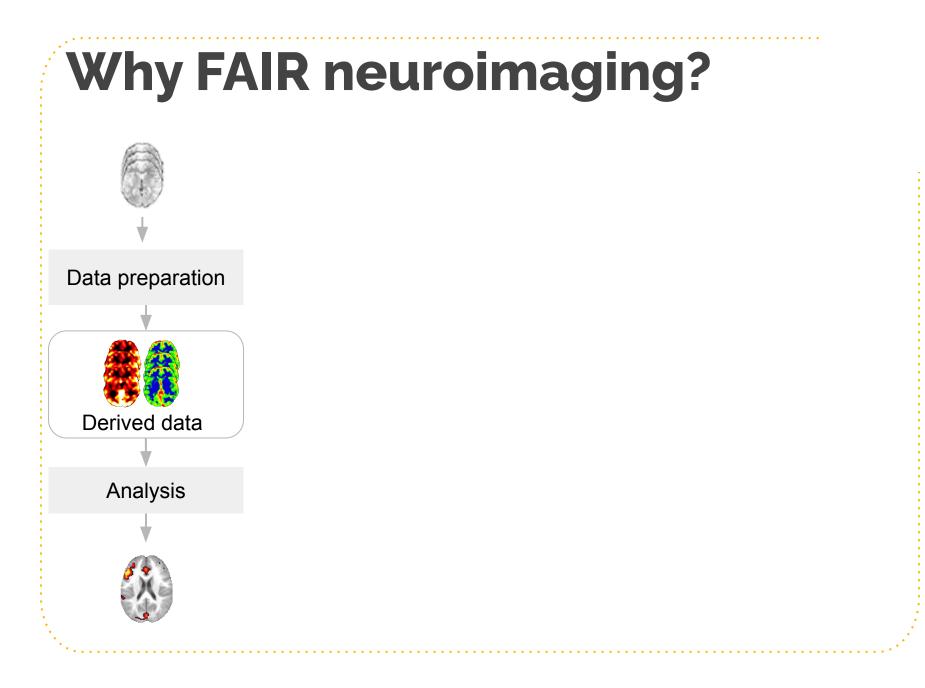
### Effort involved in truly FAIR neuroimaging Towards community-driven research



### Camille Maumet Univ Rennes, Inria, CNRS, Inserm



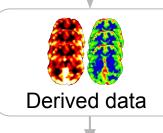
Image credits: Sculpture by Malin Bjornsdotter "Cerebia", OHBM Brain Art SIG



## Why FAIR neuroimaging?



### Data preparation



### Analysis



#### **Reproducibility crisis**

### A Waste of 1,000 Research Papers

Decades of early research on the genetics of depression were built on nonexistent foundations. How did that happen?

ED YONG MAY 17, 2019



SEAN NEL / SHUTTERSTOCK

In 1996, a group of European researchers found that a certain gene, called *SLC6A4*, might influence a person's risk of depression.

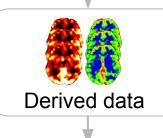
It was a blockbuster discovery at the time. The team found that <u>a less active</u> <u>version</u> of the gene was more common among 454 people who had mood disorders than in 570 who did not. In theory, anyone who had this particular gene variant could be at higher risk for depression, and that finding, they said, might help in diagnosing such disorders, assessing suicidal behavior, or even

By Ed Yong, The Atlantic Science , May 2019, <u>link</u>.

## Why FAIR neuroimaging?



### Data preparation



### Analysis



#### **Reproducibility crisis**

### A Waste of 1,000 Research Papers

Decades of early research on the genetics of depression were built on nonexistent foundations. How did that happen?

ED YONG MAY 17, 2019



SEAN NEL / SHUTTERSTOCK

In 1996, a group of European researchers found that a certain gene, called *SLC6A4*, might influence a person's risk of depression.

It was a blockbuster discovery at the time. The team found that <u>a less active</u> <u>version</u> of the gene was more common among 454 people who had mood disorders than in 570 who did not. In theory, anyone who had this particular gene variant could be at higher risk for depression, and that finding, they said, might help in diagnosing such disorders, assessing suicidal behavior, or even

By Ed Yong, The Atlantic Science , May 2019, <u>link</u>.

#### Algorithmic injustice

#### The New York Times Many Facial-Recognition Systems Are Biased, Says U.S. Study

Algorithms falsely identified African-American and Asian faces 10 to 100 times more than Caucasian faces, researchers for the National Institute of Standards and Technology found.



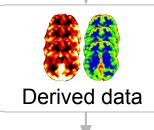
Morning at Grand Central Terminal. Technology for facial recognition is frequently biased, a new study confirmed. Timothy A. Clary/Agence France-Presse — Getty Images

By Natasha Singer and Cade Metz, The New York Times, Dec. 2019,.<u>link</u>.

## Why FAIR neuroimaging?



### Data preparation



### Analysis



#### **Reproducibility crisis**

### A Waste of 1,000 Research Papers

Decades of early research on the genetics of depression were built on nonexistent foundations. How did that happen?

ED YONG MAY 17, 2019

#### Algorithmic injustice

The New York Times Many Facial-Recognition Systems Are Biased, Says U.S. Study

Algorithms falsely identified African-American and Asian faces 10 to 100 times more than Caucasian faces, researchers for the National Institute of Standards and Technology found.

As a **community**, we need to create and work on **bigger** & more **representative and diverse** datasets

N NEL / SHUTTERSTOCK

In 1996, a group of European researchers found that a certain gene, called *SLC6A4*, might influence a person's risk of depression.

It was a blockbuster discovery at the time. The team found that <u>a less active</u> <u>version</u> of the gene was more common among 454 people who had mood disorders than in 570 who did not. In theory, anyone who had this particular gene variant could be at higher risk for depression, and that finding, they said, might help in diagnosing such disorders, assessing suicidal behavior, or even

By Ed Yong, The Atlantic Science , May 2019, <u>link</u>.

Morning at Grand Central Terminal. Technology for facial recognition is frequently biased, a new study confirmed. Timothy A. Clary/Agence France-Presse — Getty Images

By Natasha Singer and Cade Metz, The New York Times, Dec. 2019,.<u>link</u>.

## FAIR neuroimaging?

Findable Accessible Interoperable Reusable

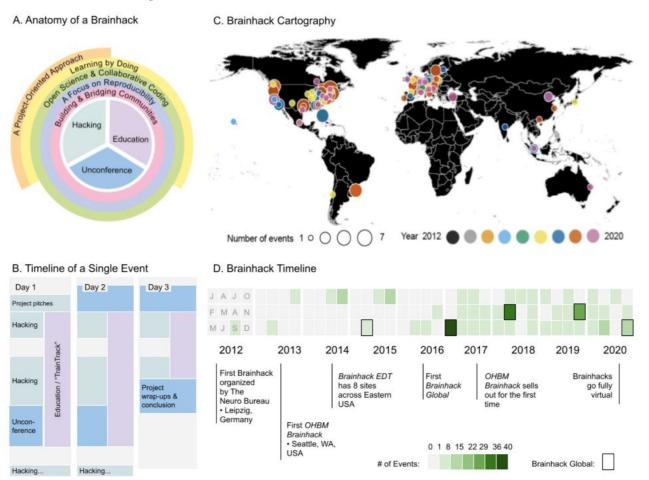
**Technical challenges**: Standards, Databases, Good practices (version control, etc.)

### A culture change: towards community-driven research

- Making resources available to the scientific community
- **Reusing** existing resources (datasets, tools) that were created by others
- **Developing tools collaboratively** with a community of contributors

# **Community-driven** research

# Brainhack: project-based community science



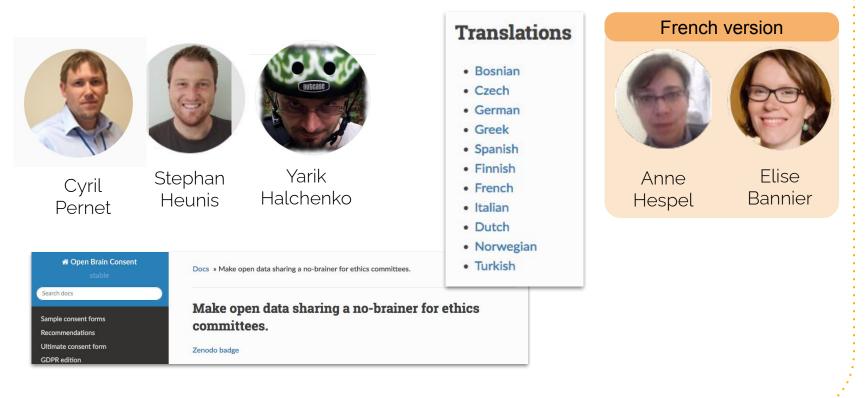
Gau\*, R., Noble\*, S., Heuer\*, K., Bottenhorn\*, K., Bilgin\*, I. P., Yang\*, Y. F., ... & Brainhack Community (2021). Brainhack: developing a culture of open, inclusive, community-driven neuroscience. <u>https://psyarxiv.com/rytjq/</u>

### **Open Brain Consent**

https://open-brain-consent.readthedocs.io/

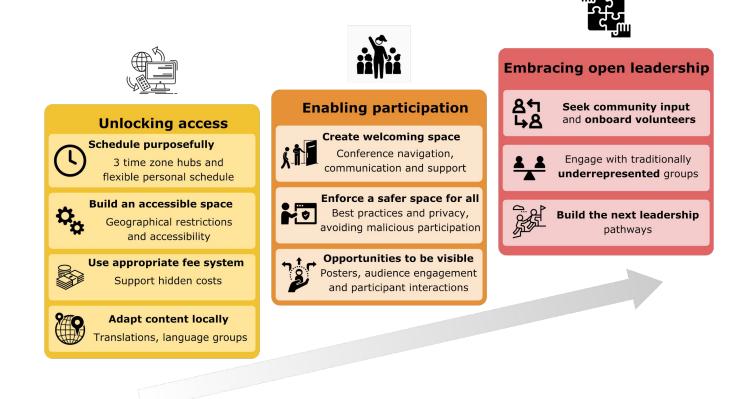
Informing participants and collecting their consent for data sharing

Compliance with European General Data Protection Regulation (GDPR)



The Open Brain Consent working group (2021). The Open Brain Consent: Informing research participants and obtaining consent to share brain imaging data. <u>https://psyarxiv.com/f6mnp/</u>

# **Designing** online conferences for inclusivity



Levitis\*, E., van Praag\*, C. G., Gau\*, R., Heunis\*, S., DuPre, E., Kiar, G., ... & Maumet, C. (2021). Centering inclusivity in the design of online conferences. <u>https://psyarxiv.com/vj5tu</u>

10



**INCF Assembly** 

April 19, 2021

### Effort involved in truly FAIR neuroimaging Towards community-driven research



Camille Maumet

## Thank you!

**Credit**: Sculpture by Malin Bjornsdotter "Cerebia", <u>OHBM Brain Art SIG</u>; Presentation template by <u>SlidesCarnival</u>, adapted

