Fachhochschule Bonn-Rhein-Sieg



# Human Detection and Action Recognition in Video Sequences

#### Human Character Recognition in TV-Style Movies

Alexander Kläser

Cordelia Schmid – LEAR, INRIA Rhônes Alpes Rainer Herpers – Fachhochschule Bonn-Rhein-Sieg

6. December 2006

Master Thesis Defense A. Kläser

#### Overview

- Introduction: goal, sample images, overview approach
- Approach: human detection, character identification
- Results: images, videos
- Closure: conclusion, possible extensions, acknowledgements

# **Overview**

#### Goal

- Detecting humans in video sequences and determine their identity
- Type of data: TV-/cinema-style videos, they provide an uncontrolled, realistic working environment
- Motivation
  - Understand image content
  - Applications such as image/video retrieval, automated video surveillance

Introduction

#### **Example Images**



Master Thesis Defense A. Kläser

Introduction

## **Approach Overview**

(1) Segment the video into shot sequences (data structuring)

(2) Human detection (supervised learning)

(3) Character identification (supervised learning)

# **Human Detection**

#### Goal

- Human detection in images under the following constraints:
  - Lateral/frontal
  - From closeup to distant view
  - Partial occlusion
- Approach:
  - Detection of body parts (face, head, head+shoulders)
  - Flexible assembly of detected body parts
  - Gaussian model for geometric relation between body parts

Human Detection

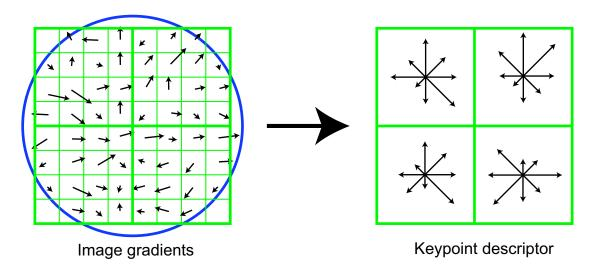
#### **Annotation Examples**



#### **Body Part Detection**

- Detector introduced by Dalal and Triggs [1] is trained on body parts
  - Detector computes SIFT-like descriptors on a fixed grid and uses SVMs for learning
  - ⇒ Characteristic structures (esp. edges in images) are abstracted and learned
- Altogether 6 different detectors: face, head, head+shoulders, each frontal+lateral

#### SIFT-like? – The SIFT-Descriptor [3]



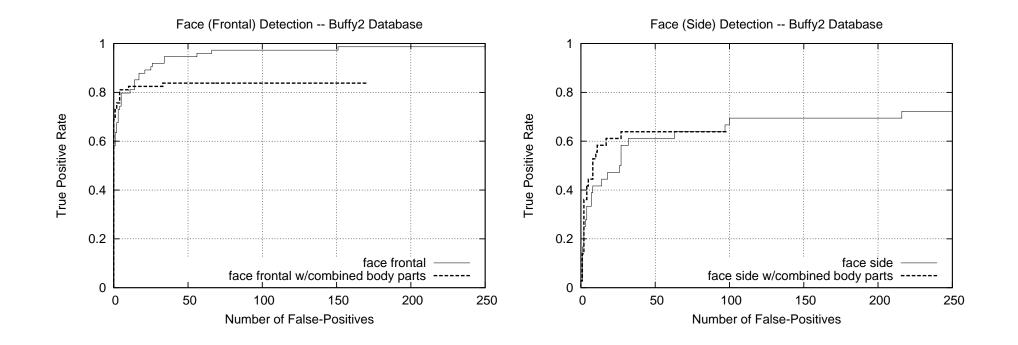
- (1) An image region is divided into cells (here  $2 \times 2$ )
- (2) Gradient orientation and magnitude are computed for each pixel in a cell (here  $4 \times 4$  pixel)
- (3) All pixels (weighted with a Gaussian) vote into the Histogram of Oriented Gradients (HoG) of their cell

#### **Geometric Relation between Body Parts**

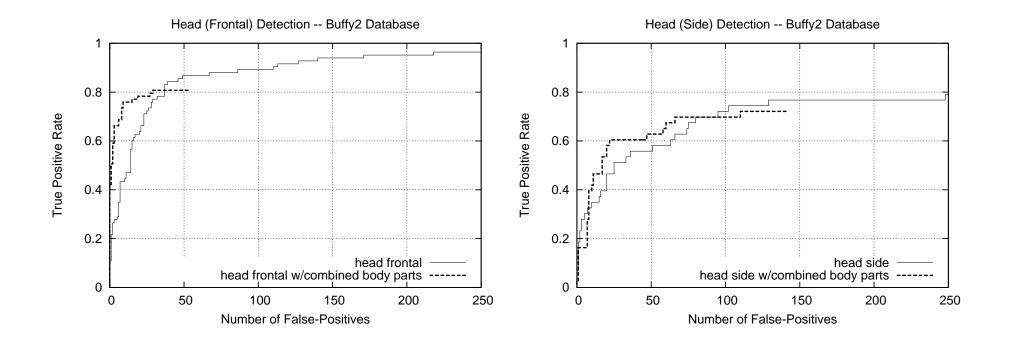
- Model similar to work of Mikolajczyk und Schmid [2]
- On training data and for each body part combination, Gauss functions are learned for: relative x-/y-position, relative scale
- Detected body parts are assembled based on this model
- Yields a more robust detection

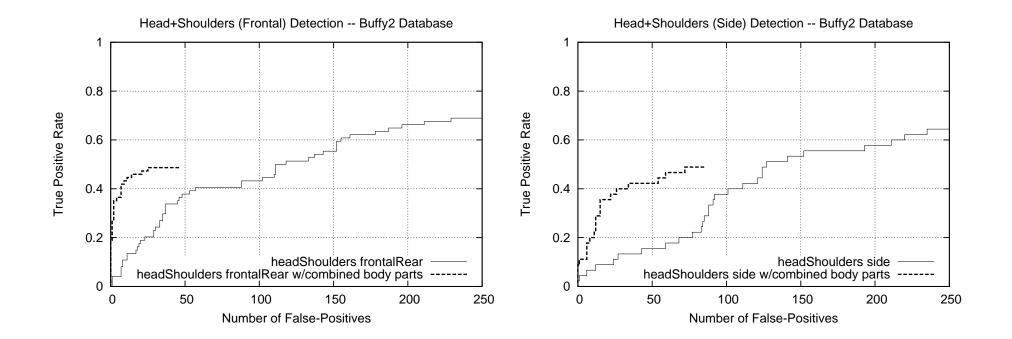
Human Detection

#### **Statistics**



Human Detection





Master Thesis Defense A. Kläser

#### Goal

- Determine the identity of a person under the following constraints:
  - Varying poses, varying perspectives
  - A person can change clothes in a video sequence
  - Varying environments, varying illumination conditions
- Approach:
  - Bag-of-Features (BoF) separately for each detected body part
  - Classes for main characters + all others
  - Combined codebooks: SIFT and color
  - More robust identification by combining probabilistic votes of connected body parts

#### **Example Training Images (from Buffy)**



Master Thesis Defense A. Kläser



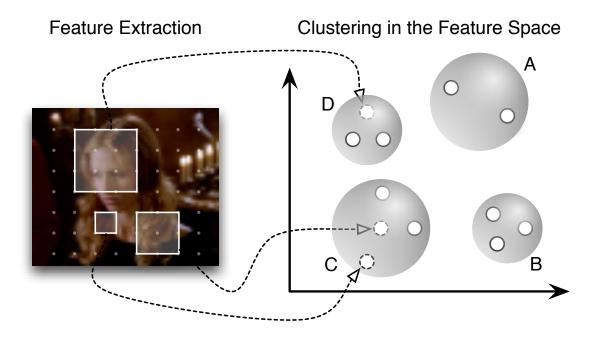
Master Thesis Defense A. Kläser

## Bag of Features [4, 5]

- (1) Feature extraction
  - Feature: abstracts the local neighborhood of a point in an image (we use SIFT, and mean CIEL\*U\*V\* color)
  - Given: training images for different body parts (face, head, head+shoulders) and classes (main characters + others)
  - Features are extracted from *all* images (of certain body part type) using dense sampling

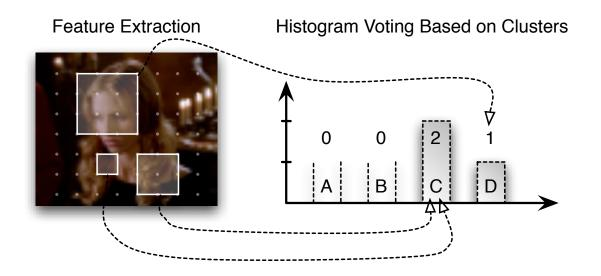
#### (2) Codebook generation

- All features can be seen as a distribution in a high-dimensional feature space
- A cluster algorithm (we use *k*-means) groups similar features together into *clusters*
- Each cluster corresponds to a *visual word*, alle words together represent the *codebook*



#### (3) Classification

- Features are extracted (in the same manner as before) from *one specific* training image
- Each feature is assigned to its closest visual word
- ⇒ All features of an image yield a word histogram (we binarize it)
  - Based on the histograms, an SVM learns (and predicts) the class membership = identity of a person (one-against-one multi-class SVM, non-linear with RBF kernel)



## Cluster Examples (Color)

Master Thesis Defense A. Kläser

# Cluster Examples (SIFT)

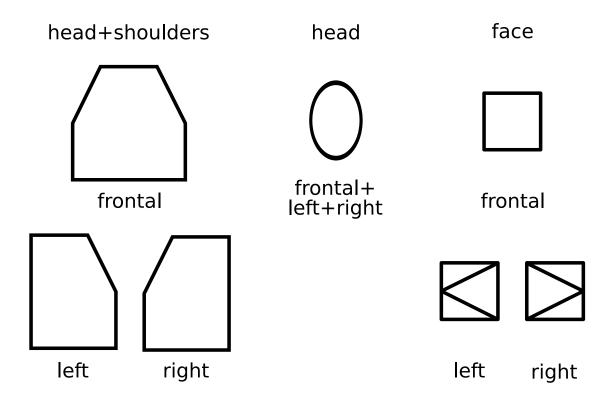
#### Master Thesis Defense A. Kläser

#### **Combination of Body Parts**

- The character identification is more robust if results of connected body parts are combined
- For each detected body part, a probabilistic vote (containing the membership probability for each class) is computed
- Combination: mean from all votes, the class with the highest probability wins
- $\Rightarrow$  Accuracy over all classes and all body parts 81.3% w/o combination 74.4%) (on Buffy data set, leave-one-out cross validation)

# **Results**

#### **Result Visualization**

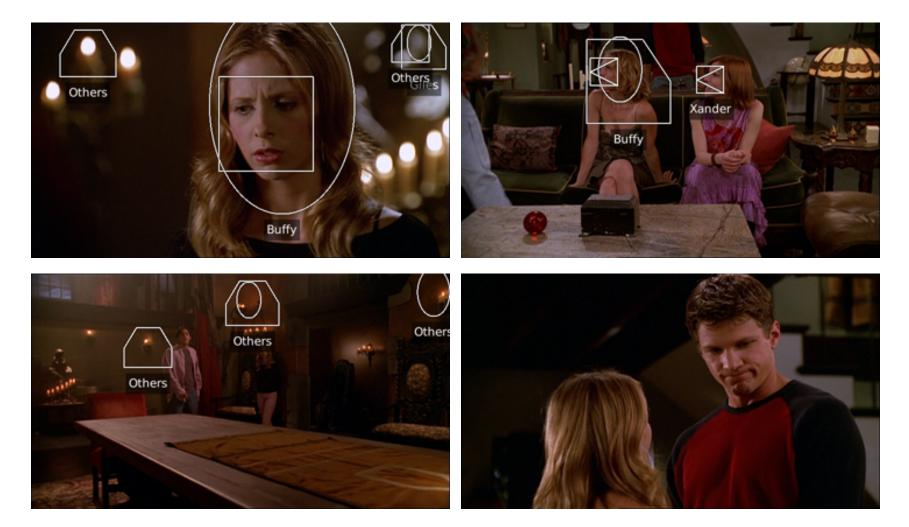


# **Results (correct)**



Master Thesis Defense A. Kläser

# **Results (incorrect)**



# Closure

### Conclusion

- A system for human detection and character identification in TV-/cinema-style videos has been successfully developed, implemented, and tested
- Approach based on supervised learning methods
- Two main techniques:
  - Human detection combines detection of body parts
  - Character identification uses a bag-of-features approach
- Very promising results
- Combination of body parts improves results significantly

#### Future Work

- Human Detection
  - Different detection systems for body parts (esp. for body parts that are less rigid), e.g. based on contours
  - Use temporal information in the video sequence
  - Additional tracking of detected body parts
- Character Identification
  - Different, more versatile clustering methods
  - No binary word histograms
  - Feature extraction using e.g. interest point detectors

Closure

- Different feature descriptors esp. for color (e.g. Color-SIFT), but also in general (e.g. SURF)
- Extension for unsupervised learning
- Towards image understanding
  - Scenes and environments could be detected with a BoF-like approach
  - Recognized scenes can help to reason on a more semantic level (e.g. about the interaction between certain characters)

#### References

- [1] Navneet Dalal and Bill Triggs. Histograms of oriented gradients for human detection. In *International Conference on Computer Vision & Pattern Recognition*, volume 2, pages 886-893, June 2005.
- [2] Krystian Mikolajczyk, Cordelia Schmid, and Andrew Zisserman. Human detection based on a probabilistic assembly of robust part detectors. In *European Conference on Computer Vision*, volume I, pages 69-81, 2004.
- [3] D. G. Lowe. Distinctive image features from scale-invariant keypoints. *International Journal of Computer Vision*, 60(2):91-110, 2004.
- [4] Shivani Agarwal and Dan Roth. Learning a sparse representation for object detection. In *Proceedings of the 7th European Conference on Computer*

*Vision*, volume 4, pages 113-130, 2002.

[5] Chris Dance, Jutta Willamowski, Lixin Fan, Cedric Bray, and Gabriela Csurka. Visual categorization with bags of keypoints. In *ECCV International Workshop on Statistical Learning in Computer Vision*, 2004.

# So far about my master thesis. . .

# ... a big THANKS to the group :) ...

# ... do you have questions?