

Mobility Prediction Based Neighborhood Discovery for Mobile Ad Hoc Networks

Xu Li, Nathalie Mitton, David Simplot-Ryl

▶ To cite this version:

Xu Li, Nathalie Mitton, David Simplot-Ryl. Mobility Prediction Based Neighborhood Discovery for Mobile Ad Hoc Networks. [Research Report] RR-7469, INRIA. 2010. inria-00541309

HAL Id: inria-00541309 https://inria.hal.science/inria-00541309

Submitted on 30 Nov 2010

HAL is a multi-disciplinary open access archive for the deposit and dissemination of scientific research documents, whether they are published or not. The documents may come from teaching and research institutions in France or abroad, or from public or private research centers. L'archive ouverte pluridisciplinaire **HAL**, est destinée au dépôt et à la diffusion de documents scientifiques de niveau recherche, publiés ou non, émanant des établissements d'enseignement et de recherche français ou étrangers, des laboratoires publics ou privés.



INSTITUT NATIONAL DE RECHERCHE EN INFORMATIQUE ET EN AUTOMATIQUE

Mobility Prediction Based Neighborhood Discovery for Mobile Ad Hoc Networks

Xu Li — Nathalie Mitton — David Simplot-Ryl

N° 7469

Novembre 2010

Thème COM .



Mobility Prediction Based Neighborhood Discovery for Mobile Ad Hoc Networks

Xu Li*[†], Nathalie Mitton [†], David Simplot-Ryl [†]

Thème COM — Systèmes communicants Équipes-Projets POPS

Rapport de recherche n° 7469 — Novembre 2010 — 17 pages

Abstract: Hello protocol is the basic technique for neighborhood discovery in wireless ad hoc networks. It requires nodes to claim their existence/aliveness by periodic 'hello' messages. Central to any hello protocol is the determination of 'hello' message transmission rate. No fixed optimal rate exists in the presence of node mobility. The rate should in fact adapt to it, high for high mobility and low for low mobility. In this paper, we propose a novel mobility prediction based hello protocol, named ARH (Autoregressive Hello protocol). In this protocol, each node predicts its own position by an ever-updated autoregression-based mobility model, and neighboring nodes predict its position by the same mobility model. The node transmits 'hello' message (for location update) only when the predicted location is too different from the true location (causing topology distortion), triggering mobility model correction on both itself and each of its neighbors. ARH evolves along with network dynamics, and seamlessly tunes itself to the optimal configuration on the fly using local knowledge only. Through extensive simulation, we demonstrate the effectiveness and efficiency of ARH, in comparison with the best known competitive protocol TAP (Turnover based Adaptive hello Protocol). It comes out that ARH achieves the same high neighborhood discovery performance as TAP with dramatically less message overhead (about 50% lower 'hello' rate).

Key-words: wireless ad hoc network, mobility, prediction, neighbor discovery, autoregressive model

^{*} Department of Electronic and Computer Engineering, University of Waterloo, Canada

[†] INRIA/CNRS/University of Lille 1, France

Prdiction de mobilit base sur la dcouverte de voisinage en rseaux adhoc mobiles

Résumé: Le protocole Hello est une technique de douverte de voisinage en rseaux sans fil. Les nœds signalent leur prsence en envoyant rgulirement des messages 'hello'. Dterminer la frquence optimale de ces messages en fonction de la vitesse des nœuds reste un problme ouvert. Dans ce rapport, nous proposons une nouvelle mthode de prdiction de mobilit base sur un protocole Hello appele ARH (Autoregressive Hello protocol). Dans ce protocole, chaque nœud calcule sa position future en se basant sur un modle d'auto-regression. Ses voisins font de mme. Si le nœud dtecte un trop grand cart entre sa position relle et sa prdiction, il transmet un message 'hello' contenant sa position, entrainant ainsi la correction des modles chez ses voisins. ARH volue avec la dynamique des du rseau et s'adapte automatiquement. Les simulations montrent que compar TAP, meilleur algorithme connu ce jour, ARH obtient les mmes performances en terme d'exactitute de table de voisinage tout en envoyant moins de messages (environ 50% de messages en moins).

Mots-clés : rseau ad hoc, sans fil, mobilit, dcouverte de voisinage, modle autorgressif

1 Introduction

A mobile ad hoc network (MANET) is a dynamic environment, where a collection of mobile nodes interconnect via wireless links spontaneously without using centralized control. Due to its self-organizing and infrastructure-less nature, MANET has great potentials in both civilian and military applications [1]. Examples include a network of PDAs carried by soldiers and officers in a battlefield for operational commanding, a network of wireless sensors attached to animals in the wild for habitat monitoring, etc. In MANET, nodes have limited communication range; multi-hop message relay is the main communication pattern. That is to say, for any two nodes that are out of each other's transmission range, their communication has to go through a number of intermediate nodes. Indeed, the functioning of MANET relies on node cooperation on message forwarding.

In MANET, a fundamental issue for many network operations, e.g., service discovery [2], mobility scheduling [3], topology control [4] and routing [5], just to name a few, is *neighborhood discovery*, where each node finds out which other nodes are within its communication range (i.e., neighboring it). A node may at the same time discover other information about each neighbor, e.g., remaining energy level, connectivity/hop count to certain destination, etc., depending on the needs of upper layer protocols. Having up-to-date neighborhood knowledge, a node is able to make proper networking decisions.

The basic technique for neighborhood discovery is *hello protocol*. The first hello protocol was described in the Open Shortest Path First (OSPF) routing algorithm [6] for IP networks. Nodes exchange 'hello' message carrying required information periodically at fixed frequency. When node a receives 'hello' message from node b, it creates an entry for b, or update the existing entry of b, in its neighbor table depending on whether or not b is a new neighbor. If a does not receive 'hello' message from b for a pre-defined amount of time, it will consider b has left its neighborhood and remove b's entry from the table. The protocol enables nodes to maintain neighborhood information in the presence of node mobility and dynamic node addition and removal.

1.1 Motivation

The usefulness of a hello protocol highly depends on the transmission rate of 'hello' message [7]. Choosing proper rate is not a trivial task. If the rate is too high with respect to node mobility, precious communication bandwidth and energy supply will be wasted for unnecessarily frequent transmissions. On the other hand, if it is too low, neighbor tables will quickly become out-of-date, leading to failure in other network operations and thus bandwidth waste and energy loss in those other operations. An optimal hello protocol maintains accurate neighborhood information using minimized 'hello' transmission rate. Unfortunately, no constant rate can always remain optimal in dynamic MANET. The rate should evolve together with the network along time for the best performance.

In the literature, a majority of MANET protocols adopt hello protocol in one form or another as a building block. But the impact of hello protocol on the network performance has not been studied until recently in [8]. Existing hello protocols all have noticeable limitations and weaknesses. They are inferior

for possible applications, compared to the protocol proposed in this article, for variety of reasons, e.g., assumption of static networks, use of fixed 'hello' frequency, requirement of extra input parameters. A survey of these previous work will be presented later, in Sec. 2. The importance of the topic and the incompleteness of relevant research motivate our this work.

1.2 Contributions

We address the problem of neighborhood discovery in MANET, by proposing a novel mobility prediction based hello protocol, named ARH (Autoregressive Hello protocol). This protocol adaptively adjusts 'hello' message rate to the optimal value according to time-varying node mobility. The idea is to let each node constantly estimate its neighbors' position using past location reports, and transmits 'hello' message (reporting its current position) when its own location estimated by a neighbor is not accurate enough. For ease of presentation, terms 'predict' and 'estimate' are used interchangeably.

More specifically, each node n samples its position at regular intervals and considers the position samples as a time series of data. From this series, it computes two associated time series, respectively for its moving direction and velocity. It applies autoregressive (AR) modeling on the two series and obtains a mobility model for itself. Each neighboring node m builds and maintains an identical mobility model for n using n's previous location reports (carried by 'hello' message) and estimates n's position. In the meantime, n predicts its own mobility (moving direction and velocity) and position using the AR-based mobility model so that it has the same location estimates for itself as its neighbors. It transmits a 'hello' message carrying its current position only when the predicted position leads to false topological change (which means its location estimates by neighboring nodes are no longer accurate). Further, AR-based 'hello' frequency prediction is suggested to detect neighborhood change caused by node removal/departure and improve the algorithm performance.

Through extensive simulation, we study the performance of ARH using real mobility trace data, in comparison with the best known competitive hello protocol TAP (Turnover based Adaptive hello Protocol) [9]. Our simulation results indicate that both protocols require a short learning curve to stabilize. Their learning curves have roughly equal length, 20-30 seconds. Once passing the learning curve, they stabilize to the same high neighborhood discovery performance, about 96% accurately reflecting true neighborhood situation. In particular, ARH results in dramatically lower 'hello' frequency than TAP, namely, around 50% less 'hello' messages transmitted, therefore saving both bandwidth and energy.

The remainder of the paper is organized as follows. We review previous related works in Sec. 2 and briefly introduce autoregressive mode in Sec. 3. We present our new protocol ARH in Sec. 4 and report comparative simulation study in Sec. 5, followed by the closing remarks in Sec. 6.

2 Related work

In [10], the authors considered a static network whose size is known a priori, and they aim to reduce the overall energy consumption for communication. Time is slotted. At the beginning of each time slot, a node chooses with a pre-defined probability p_{state} to enter one of the three states: transmitting ('hello' message), listening, and sleeping. The sum of the probabilities for the three states is 1. The authors studied the optimal values for p_{state} . In dynamic networks such as MANET, where node mobility and node addition/removal are present, finding optimal p_{state} remains to be an open problem. This protocol is not suitable for MANET, where nodes are mobile and network size is varying.

Similar to [10], three protocols RP, LP, and SP are presented for static networks in [11,12]. A node can be either in talking state or in listening state, and it can stay in a state for a random period. In RP, a node at each time slot enters talking state with probability p and listening state with probability 1-p. In LP, if current state is talking, then the next state is listening; otherwise, it makes random decisions as in RP. In SP, if the current and previous states are different, then the node backs off for a period of time. The backoff period is modeled as a uniform random variable with values in a pre-defined range. After this period, the node sends a message back to the original sender. These protocols are not an option for MANET either.

In [13], a two-state hello protocol is presented. In this protocol, there are two different 'hello' message frequencies, 0.2s for low-dynamic network (default frequency) and 1s for high-dynamic network, whose selection is however not justified. Which frequency to use depends on two factors: Time to Link Failure (TLF) and Time Without link Changes (TWC). Each node estimates TLF and TWC among its neighborhood based on past neighborhood change. If TLF is smaller than a threshold, the system switches to the High dynamics state. When TWC becomes greater than another threshold, the mechanism switches back to the Low dynamics state. This protocol alternates only between two fixed transmission rates. Its adaptation to network dynamics is obviously very limited.

In [14], three hello protocols are presented. In an adaptive protocol, a node transmits if its travel distance is beyond a threshold since last transmission. This protocol may cause unnecessary transmissions for example when the node moves along a small circle. In a reactive protocol, a node starts, before sending a data packet, neighborhood discovery where it transmits 'hello' message and expects a reply from each neighbor. If no reply is received within a pre-defined period of time, the process is repeated, up to a maximum number of times. This protocol brings large delay into data communication and thus is vulnerable to high mobility. In an event-based protocol, fixed 'hello' frequency is used. However, a transmission may be skipped if no communication activity is observed in previous 'hello' interval. In this protocol, some nodes moving from "quiet" area to "quiet" area may never be discovered.

In [9], the authors defined turnover ratio as the ratio of the number of new neighbors to the total number of neighbors during a time period Δt . The authors studied optimal (expected) turnover r_{opt} . They concluded that node velocity does not have any impact on r_{opt} and that r_{opt} is related only to 'hello' frequency and communication radius. Then they suggested to adjust 'hello' frequency toward the optimal value for obtaining the optimal turnover (i.e., expecting to discover all new neighbors). Based on this idea, a protocol named TAP (Turnover based Adaptive hello Protocol) is presented. In the protocol, nodes initially transmit 'hello' messages at a default frequency. Turnover is checked periodically, everytime when 'hello' message is transmitted, and 'hello'

frequency is immediately adjusted by certain modification formula that takes current turnover and optimal turnover as input.

TAP is to our knowledge the only adaptive protocol comparable to our proposed ARH here. Other protocols have various weaknesses as summarized above. As we will see, ARH assumes location-awareness on each node while TAP does not. This assumption limits ARH to the scenarios where location information is available. But nevertheless, by making good use of it ARH outperforms TAP to a great extent.

3 Preliminaries

The ARH protocol to be proposed in the sequel uses autoregressive (AR) model for mobility prediction. For a better understanding of ARH, in this section we briefly introduce AR modeling. Note that there are other mobility predication methods [15], which are out of the scope of this paper.

3.1 Autoregressive model

Autoregressive model (AR) [16] is a tool for understanding and predicting a time series of data. It estimates the current term z_k of the series by a linear weighted sum of previous p terms (i.e., observations) in the series. The model order p is generally less than the length of the series. Formally, AR(p) is written as

$$z_k = c + \sum_{i=1}^p \phi_i z_{k-i} + \epsilon_k \quad , \tag{1}$$

where c is a constant standing for the mean of the series, φ_i autoregression coefficients, and ϵ_k zero-mean Gaussian white noise error term. For simplicity, the constant c is often omitted. Deriving AR(p) involves determining the coefficients φ_i for $i \in [1..p]$ that give a good prediction. The model can be updated continuously as new samples arrive so as to ensure accuracy, or it may be recomputed only when the predication is too far from the true measurement (beyond certain threshold).

AR is a good choice if observations are stationary. Otherwise, generalized AR, called *autoregressive integrated* (ARI) model, should be used. ARI uses differencing operations to remove the non-stationarity in AR modeling. It is denoted by ARI(p,d), where d indicates the order of differencing. The first order differencing of the original time series data is denoted by $z_k^{(d=1)} = z_k - z_{k-1}$. ARI(p,d) can be written as

$$z_k^{(d)} = c + \sum_{i=1}^p \varphi_i z_{k-i}^{(d)} + \epsilon_k \quad . \tag{2}$$

While AR/ARI depends only on previous terms of a time series data, moving average model (MA) describes the current value of the series using white noise or random shocks of its prior q values. Here q is model order. AR (or ARI) is often combined with MA to obtain complex ARMA (resp., ARIMA) model with generally improved accuracy.

AR/ARI/MA model derivation (i.e., determining model coefficients) can be done through complex calculus, for example, by the Yule-Walker equations [17]

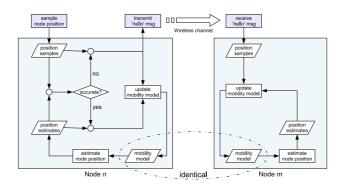


Figure 1: Flow chart of ARH execution. Node n transmits 'hello' message according to the accuracy of its location estimates produced by an AR-based mobility model. Node m maintains a mobility model for n that is identical to the one maintained by n itself.

or Burg method [18]. ARMA/ARIMA model contains more coefficients. Their establishment therefore needs yet complicated algorithms, e.g., deviating fast search algorithm [19], or optimal parameter search algorithm [20]. The calculus in any of the above methods require a large amount of computational power. It is normally not embeddable on tiny and computationally weak devices such as wireless sensors.

3.2 Simplified autoregressive model

In [21], a simplified AR model is proposed. This model requires to be fed with its own estimates as samples to generate new estimates. Although its order p may be larger than 1, it can be updated using only a single sample (in contrast to the whole sample set in the traditional model). Model update needs only trivial calculus, greatly reducing the requirement on the computational power on the nodes that implement the model. Thus it becomes embeddable on tiny and computationally weak devices such as wireless sensors. In the following, we elaborate on this simplified AR model.

Recall that p is the model order. A single sample is needed to initialize the model. At initialization, i.e., at time k=0, we set $\phi_i=\frac{1}{p}$ for all $i\in[0..p]$ and $z_i=z_0$ for all i<1. Let the estimate error be $e_k=z_k-\hat{z}_k$ at time k>0. When e_k is too big, the ϕ coefficients need to be adjusted.

Assume that e_k is completely due to use of estimates as samples. We spread the error evenly over all the p samples and the current estimate. Each sample has error $\frac{1}{p+1}e_k$. Then the estimate with maximum error will be $\hat{z}_k = z_k - e_k + \frac{1}{p+1}e_k = z_k - \frac{p}{p+1}e_k$. We update ϕ coefficients by enforcing the following equation:

$$\sum_{i=1}^{p} \phi_i X_{k-i} = X_k - \frac{p}{p+1} e_k \quad . \tag{3}$$

We update ϕ coefficients iteratively. We first take ϕ_p as variable and the others as constant. We computes new ϕ_p (denoted by ϕ_p') by solving the above equation. Then we plug ϕ_p' into the equation. Meanwhile, we need to increase

the right side by $\frac{1}{p+1}e_k$ because the use of ϕ'_p will bring that much more error. After that, we compute a new ϕ_{p-1} , and so on. We update the coefficients one at a time in this way from ϕ_p downto $\phi_1 = p$. We compute in this order because the farther away the sample is in time, the less important its coefficient. The update sequence is shown below:

$$\phi'_{1} = \frac{1}{z_{k-1}} (z_{k} - \frac{1}{p+1} e_{k} - \sum_{i=2}^{p} \phi_{i} z_{k-i} - c);$$

$$\vdots$$

$$\phi'_{j} = \frac{1}{z_{k-j}} (z_{k} - \frac{j}{p+1} e_{k} - \sum_{i=1}^{j-1} \phi'_{i} z_{k-i} - \sum_{i=j+1}^{p} \phi_{i} z_{k-i} - c);$$

$$\vdots$$

$$\phi'_{p} = \frac{1}{z_{k-p}} (z_{k} - \frac{p}{p+1} e_{k} - \sum_{i=1}^{p-1} \phi'_{i} z_{k-i} - c) .$$

At last, value c can be updated such as $z_k = \hat{z_k}$:

$$c = z_k - \sum_{i=1}^p \phi_i' z_{k-1}$$

4 Autoregressive Hello Protocol

In this section, we present a novel *Autoregressive Hello protocol* (ARH) for mobile ad hoc networks. The protocol records historical location information and applies AR modeling to predict node mobility (moving direction and velocity). It determines when to transmit 'hello' message according to prediction accuracy. We start with our assumptions. Then we give an overview of the algorithm, followed by elaboration on individual algorithmic building blocks.

4.1 Assumptions

Nodes have locomotion by being attached to, for example, human being or animal, and are free to move. They may be constrained computing devices such as wireless sensors. They are aware of their own geographic location $X = [x, y]^T$ by equipped GPS devices or other localization means. For simplicity, we assume that time is synchronized. However, this time synchronization assumption is by no means necessary and can be easily relaxed, as explained at the end of Sec. 4.2.

Nodes independently divide the time domain into slots of equal length λ . The global parameter λ is a positive real number, the same for all the nodes. It defines position sampling rate. That is, each node samples its position $X_i = [x_i, y_i]^T$ at the beginning of every time slot i. Node movement is described by direction θ_i and velocity s_i . We assume that λ is selected small enough such that a node's moving direction does not change more than 2π in each time slot i. Nodes have equal communication radius r_c . Each of them is associated with a unique identifier (ID) such as MAC address or manufacturer serial number by which it can be distinguished from others.

4.2 Algorithm overview

After being added into the network, each node n samples its position X at the beginning of every time slot. The position samples X_i , $i=0,1,2,\cdots$ constitute a time series. n applies the simplified AR modeling to this time series to predict its own mobility and future position. Considering potential computational weakness of nodes, we choose to use the simplified AR model [21], as detailed in Sec. 4.3. At time slot k, it estimates its position at next time slot k+1, and the position estimate is denoted by \hat{X} . As soon as n obtains the ground truth X_{i+1} , it checks position estimate error. If the error is acceptable, i.e., \hat{X}_{i+1} is close enough to X_{i+1} , it will update the AR-based mobility model by feeding \hat{X}_{k+1} back to it as sample (this is the feature of simplified AR modeling); otherwise, it will update the mobility model using the real sample X_{k+1} . In the latter case, n also transmits a 'hello' message that carries X_{k+1} and its ID. Section 4.4 explains how to evaluate position estimate error in detail.

Upon receiving a 'hello' message from n, each neighboring node m initializes an AR-based mobility model for n using the enclosed position sample of n if it has not yet done so, and updates the model otherwise. Between two successive 'hello' messages, m uses this locally maintained mobility model to estimate n's position and keep updating the model using position estimates. As such, m makes the same position estimates for n as n does. This justifies why n transmits 'hello' message according to the accuracy of position estimate. Note that n must transmits a 'hello' message right after getting its first position sample in order to enable parallel model initialization and identical position estimation by m.

Figure 1 shows the flow chart of distributed execution of ARH on nodes n and m. In Sec. 4.1, we assumed time synchronization for the purpose of simplicity. The algorithm however is not dependent of this assumption. When time is not synchronized, m and n may not have the exactly the same AR model, thus identical location estimates, for n. To overcome this problem, n can simply encapsulate its latest AR mode (all the coefficients and the entire sample set) rather than just the last position sample into each 'hello' message. Then m easily synchronizes (replaces) its locally maintained AR model for n with the one maintained by n itself.

4.3 Mobility modeling and position estimation

At each node n, the position samples X_0, X_1, X_2, \cdots constitutes a time series. From it, two associated time series are computed, one for direction θ and one for velocity s, describing the mobility of n over time. At time slot i > 1, direction is computed as

$$\theta_{i} = \begin{cases} \arctan(\frac{y_{i} - y_{i-1}}{x_{i} - x_{i-1}}) & \text{if } x_{i} > x_{i-1} \\ \arctan(\frac{y_{i} - y_{i-1}}{x_{i} - x_{i-1}}) + \pi & \text{if } x_{i} < x_{i-1} \\ \frac{1}{2}\pi & \text{if } x_{i} = x_{i-1} \text{ and } y_{i} > y_{i-1} \\ -\frac{1}{2}\pi & \text{if } x_{i} = x_{i-1} \text{ and } y_{i} \leq y_{i-1} \end{cases}$$

$$(4)$$

and speed

$$s_i = \sqrt{(x_i - x_{i-1})^2 + (y_i - y_{i-1})^2}$$
 (5)

Future direction $\hat{\theta}_{i+1}$ and speed \hat{s}_{i+1} are predicted in order to deduce a position estimate of

$$\hat{X}_{i+1} = \begin{bmatrix} \hat{x}_{i+1} \\ \hat{y}_{i+1} \end{bmatrix} = \hat{X}_i + \begin{bmatrix} \cos(\hat{\theta}_{i+1}) \\ \sin(\hat{\theta}_{i+1}) \end{bmatrix} \times \hat{s}_{i+1} \quad . \tag{6}$$

s series can be directly applied in Eqn. 1; whereas, θ is a cyclic value in $[0, 2\pi]$ and needs an adaptation. We thus translate θ series into $[0, \infty[$ by introducing t series computed as follows:

$$t_{i} = \begin{cases} \theta_{1} & \text{if } i = 1\\ t_{i} = \theta_{i} + 2k\pi & \text{otherwise, with } k \in \mathbb{N} \text{ s.t.}\\ |t_{i} - t_{i-1}| \text{ is minimum.} \end{cases}$$
 (7)

Note that the sample rate $1/\lambda$ is chosen such that between two successive samples, the moving direction of node n can not vary more than 2π . Equation 1 is thus applied on t series to estimate \hat{t}_{i+1} . Finally, $\hat{\theta}_{i+1}$ is obtained from \hat{t}_{i+1} as follows:

$$\hat{\theta}_{i+1} = \hat{t}_{i+1} - \lfloor \frac{\hat{t}_{i+1}}{2\pi} \rfloor \times 2\pi \quad . \tag{8}$$

Then, the mobility model of node n is composed of two simplified AR models, one for s series and one for t series. The two series are processed independently. Their corresponding AR models evolve along time by being input with estimates produced by themselves and are periodically corrected by being fed with new position samples, as described in Sec. 3.2.

4.4 Evaluating position estimates

When evaluating position estimates, a naive way is to use a pre-defined error threshold δ . That is, node n transmits a 'hello' message at time slot i if $|\hat{X}_i - X_i| > \delta$. This method introduces additional parameter δ , and renders the algorithm performance subject to the selected parameter value. If δ is too small, 'hello' message frequency may unnecessarily increase; if it is too large, each node could have a stale or ineffective neighborhood map (which degrades the performance of other networking protocols, for example, routing protocols). The best value of δ depends on global network conditions, which are usually beyond the knowledge available to each node. To enable ARH to work in all mobility scenarios and adjust itself seamlessly to one of optimal protocols for any particular mobility, we propose a parameterless evaluation method.

Specifically, at each time slot i node n maintains two neighborhood subgraphs G_n and \hat{G}_n of its neighbors and itself using its true location X_i and location estimate \hat{X}_i , respectively. In both graphs, neighbors' locations are estimates. If an edge between n and neighbor m in G_n disappears in G'_n , we say there is a false edge deletion in G'_n . Node n constructs a circular order among its incidental edges according to their appearance sequence in certain direction, either clockwise or counter-clockwise. If the order is different in the two graphs, we say there is a false ordered adjacency in G'_n . Node n transmits a 'hello' message if G'_n contains either false edge deletion or false ordered adjacency. This topology-based evaluation method does not require any pre-set parameter and provides a great degree of flexibility.

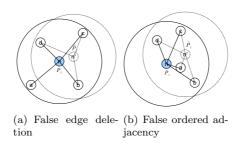


Figure 2: Evaluating location estimate

Figure 2 illustrates the two false situations. Node n has 4 neighbors. Big circles indicate its communication range. G_n is represented by solid links, while G'_n is shown by dashed links. In Fig. 2(a), false edge deletion happens to edge an; in Fig. 2(b), false ordered adjacency involves edges an and bn.

4.5 Detecting neighborhood change

If a node does not transmit 'hello' message, its neighbors will consider their location estimates for that node are correct. They are not able to distinguish this situation from node failure, where the node is malfunctioning and will never transmit 'hello' message. If a newcomer node arrives without sending 'hello' message (it is possible when the current set of neighbors of that node all have acceptable location estimates), the node will not be able to know it or update its neighborhood. Additional mechanism is needed for detecting neighborhood change and improve the algorithm performance.

A straightforward method is to use constant low frequency 'hello' message, regardless of node mobility. While 'hello' message loss implies node departure, forced 'hello' transmission increases the chance of new neighbor discovery. However, this method reserves our efforts so far and brings us back to the original problem – how to determine the best 'hello' frequency. It is not a solution.

Here we propose a 'hello' frequency predication based solution, similar to the main body of ARH. We let each node n use an AR model to predict the interarrival time of 'hello' message of each neighbor m. If 'hello' message does not arrive on time for more than a threshold number α of times, then n considers that m has left its neighborhood. Node m builds an AR model for itself to monitor the inter-departure time of 'hello' message. The model is approximately equal to the model that n builds for it. So, m will follow this model for 'hello' message transmission. That is, it transmits next 'hello' message within $\beta < \alpha$ number of successive predicated intervals, even if it does not need to do so according to the main algorithm ARH.

With some additional computation overhead on each node, this solution adapts to node mobility and ensures detection of leaving neighbors. It still does not guarantee new neighbor detection since the new neighbor may possibly not transmit any message before moving away. But nevertheless, this is a problem for any 'hello' protocol though. In fact, it is not possible to guarantee new neighbor detection because 'hello' messages are transmitted at discrete time instants.

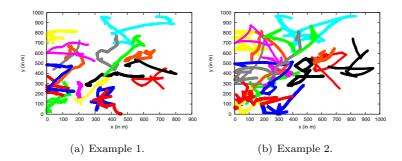


Figure 3: Real mobility trace from pedestrian runners. Continuous curves sand for individual runners.

5 Performance evaluation

In this section, we evaluate our new hello protocol ARH through simulation, in comparison with TAP [9] that is to date the most efficient adaptive hello protocol known. Contrarily to ARH, note that TAP supposes that nodes are not equipped with GPS-like devices and thus are not aware of their position.

Because the purpose of having a hello protocol is for neighborhood discovery, the protocol must be able to keep the consistency of neighborhood tables among nodes at minimal 'hello' frequency (i.e., message overhead). Thus in addition to 'hello' frequency, we use two evaluation metrics: $neighborhood\ accuracy$ and $neighborhood\ error$. Assuming that N(u) is the set of actual neighbors of a node u, and N'(n) the set of neighbors known to u (i.e. whose identifier is present in its neighborhood table), these two metrics are defined below. From their definition, notice that acc(u) + err(u) is not necessarily equal to 1.

Definition 1 Neighborhood accuracy acc(u) is the proportion of actual neighbors of node u that have been indeed detected by u.

$$acc(u) = \frac{|N(u) \cap N'(u)|}{|N'(u)|} \times 100.$$

Definition 2 Neighborhood error err(u) measures both how many neighbors of node u have not been detected, and how many "false neighbors" remain in its neighborhood table (i.e. old neighbors that have not been removed).

$$\mathit{err}(u) = \frac{|N(u) \backslash N'(u)| + |N'(u) \backslash N(u)|}{|N(u)|} \times 100.$$

We implemented the two protocols ARH and TAP using WSNet/Worldsens [22] event-driven simulator, with IEEE 802.11 DCF being implemented at MAC layer and free space propagation model at physical layer. Packet collisions and contention were also implemented. In ARH, we set $\lambda=2s$ (position sampling interval) and $\alpha=5$ (see Sec. 4.5). We generated nodal mobility trace based on logs obtained from real experiments on pedestrian runners. Node moving speed was thus spread around a mean value of 1 meter per second. A varying number

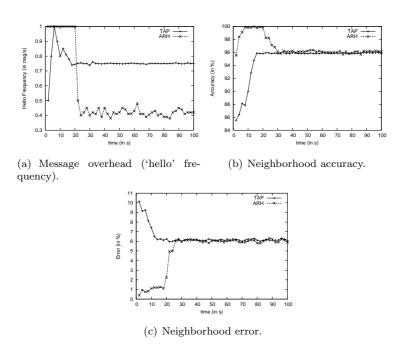


Figure 4: Performance in relation with time.

of nodes (from 100 to 300) were uniformly randomly deployed in a 1000×1000 square region. These nodes have the same transmission range $r_c = 100m$. Two examples of mobility trace are shown in Fig. 3, where one curve stands for one runner; mobility trace data can be found in [23].

5.1 Performance in relation with time

We first evaluate the performance of ARH and TAP along time with a group of 300 nodes. Figure 4(a) plots the message overhead, i.e., 'hello' frequency, of both protocols. In ARH, each node first sends 'hello' message with higher frequency so as to train its mobility model on neighboring nodes. Once the training period (20-30 seconds in our simulation), the number of 'hello' messages sent greatly decreases to stabilize at about the half of messages sent by nodes with TAP. The results indicate that ARH is much more less costly than TAP in terms of number of messages.

Figures 4(b) and 4(c) compare neighborhood discovery performance for ARH and TAP. Starting from a low performance point, TAP achieves increasingly better accuracy (resp. lower error) since it adapts 'hello' frequency till achieving a stabilized turnover and better performance. Contrarily, at first, in ARH, each node first sends a lot of 'hello' messages for modeling training. Frequent 'hello' transmission leads to very good neighborhood accuracy. After the mobility model is fully trained, satisfactory location prediction can be computed, and the number of 'hello' messages sent decreases, resulting in a slight decrease in accuracy and a slight increase of error. After the initial short training period, takes about 20-30 seconds in our simulation, both protocols stabilize

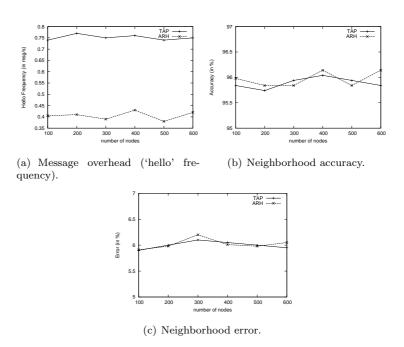


Figure 5: Performance in relation with number of nodes.

with the same excellent performance, around 96% of accuracy and 6% error in neighborhood tables.

5.2 Performance in relation with number of nodes

Figure 5 plots the simulation results obtained with regards to different number of nodes after the protocol ARH and TAP pass their initial learning curve. We observe consistent performance as the number of nodes change, that is, that the number of nodes has no impact on the protocol performance. Indeed, in TAP, the adaptation of 'hello' frequency is related to the mean speed of nodes and thus is not impacted by the node density. In ARH, 'hello' frequency depends on the error that a node detects between its position estimate and its real position, which are both independent from the number of neighbors and the total number of nodes.

6 Conclusions

In this paper, we proposed a novel Autoregressive Hello protocol (ARH) for neighborhood discovery in mobile ad hoc networks (MANETs). In ARH, each node predicts its neighbors mobility and position with autoregressive model, based on historical location reports; it also predicts its own position using position samples in the same way. The node updates its own location among neighbors when the its own location estimate leads to false topology change in its neighborhood. Each location update corresponds to a 'hello' message transmission. Simulation results indicate that ARH achieves as high neighborhood discovery performance as best-known algorithm TAP [9], at dramatically

reduced 'hello' frequency (about 50% smaller). This is a great advantage in wireless communications since more message transmissions indicate more bandwidth usage and more energy consumption. The advantage does not come for free, but at the cost of an additional requirement for location-awareness on each node. Hence, we conclude that ARH is an highly-efficient alternative to TAP when location information is readily available, for example, in mobile sensor networks [3]. In the future, we will study the impact of ARH on routing and other network operations in MANETs.

References

- J. Hoebeke, I. Moerman, B. Dhoedt, and P. Demeester. "An Overview of Mobile Ad Hoc Networks: Applications and Challenges". Journal of the Communications Network, 3(2004):60-66, 2004.
- [2] X. Li, N. Santoro, and I. Stojmenovic. "Localized Distance-Sensitive Service Discovery in Wireless Sensor and Actor Networks". IEEE Trans. on Computers, 58(9): 1275-1288, 2009.
- [3] X. Li, H. Frey, N. Santoro, and I. Stojmenovic. "Strictly Localized Sensor Self-Deployment for Optimal Focused Coverage". IEEE Trans. on Mobile Computing, 2011. To appear.
- [4] X. Li, N. Mitton, I. Simplot-Ryl, and D. Simplot-Ryl. "A Novel Family of Geometric Planar Graphs for Wireless Ad Hoc Networks". In *Proc. of IEEE INFOCOM*, 2011. To appear.
- [5] H. Frey and I. Stojmenovic. "On Delivery Guarantees and Worst Case Forwarding Bounds of Elementary Face Routing Components in Ad Hoc and Sensor Networks". IEEE Trans. on Computers, 2011. To appear.
- [6] J. Moy. "OSPF Open Shortest Path First", March 1994. RFC 1583.
- [7] I. Chakeres and E. Belding-Royer. "The utility of hello messages for determining link connectivity". In Proc. of WPMC, 2002.
- [8] T. Razafindralambo and N. Mitton. "Analysis of the Impact of Hello Protocol Parameters over a Wireless Network Self-Organization". In *Proc. of ACM PE-WASUN*, 2007.
- [9] F. Ingelrest, N. Mitton, and D. Simplot-Ryl. "A Turnover based Adaptive HELLO Protocol for Mobile Ad Hoc and Sensor Networks". In *Proc. of IEEE MASCOTS*, 2007.
- [10] M. McGlynn and S. Borbash. "Birthday protocols for low energy deployment and flexible neighbor discovery in ad hoc networks". In *Proc. of ACM MobiHoc*, 2001.
- [11] G. Sawchuk, G. Alonso, E. Kranakis, and P. Widmayer. Randomized protocols for node discovery in ad hoc multichannel networks. In *Proc. of AdHoc-*Now, 2003.
- [12] G. Wattenhofer, G. Alonso, E. Kranakis, and P. Widmayer. "Randomized protocols for node discovery in ad hoc, single broadcast channel networks". In *Proc. of IEEE IPDPS*, 2003.
- [13] C. Gomez, A. Cuevas, and J. Paradells. "A two-state adaptive mechanism for link connectivity maintenance in AODV". In *Proc. of REALMAN*, 2006.
- [14] V. Giruka and M. Singhal. "Hello protocols for ad hoc networks: Overhead and accuracy trade-offs". In *Proc. of IEEE WoWMoM*, 2005.

Recursion".

[18] C.

Collomb.

- [15] D. Gavalas, C. Konstantopoulos and G. Pantziou. "Mobility Prediction in Mobile Ad-Hoc Networks". Next Generation Mobile Networks and Ubiquitous Computing, pp. 226-240, IGI Global, 2010.
- [16] G. Box, G.M. Jenkins, and G.C. Reinsel. Time Series Analysis: Forecasting and Control, forth edition. Wiley, 2008.
- [17] G. Eshel. "The Yule Walker Equations for the AR Coefficients". http://www-stat.wharton.upenn.edu/~steele/Courses/956/ResourceDetails/YWSourceFiles/YW-2010.

and

Algorithm

- http://ccollomb.free.fr/technotes/A%20tutorial%20on%20Burg%27s%20method,%20algorithm%202010.
- [19] M.J. Korenberg, S.A. Billings, Y.P. Li, and P.J. McIlroy. "Orthogonal parameter estimation algorithm for nonlinear stochastic system". International Journal of Control, 48: 193–210, 1988.

Method,

"Burg's

- [20] S. Lu, K.H. Ju, and K.H. Chon. "A New Algorithm for Linear and Nonlinear ARMA Model Parameter Estimation Using Affine Geometry". IEEE Trans. on Biomedical Engineering, 48(10): 1116–1124, 2001.
- [21] A. Ghaddar, T. Razafindralambo, I. Simplot-Ryl, D. Simplot-Ryl, and S. Tawbi. "Algorithmes pour l'estimation des données dans les réseaux de capteurs". In *Proc. of ALGOTEL*, 2009.
- [22] WSNet/Worldsens Simulator. http://wsnet.gforge.inria.fr/
- [23] MobilityLog. http://researchers.lille.inria.fr/~mitton/mobilitylog.html

Contents

1	Introduction	3
	1.1 Motivation	3
	1.2 Contributions	4
2	Related work	4
3	Preliminaries	6
	3.1 Autoregressive model	6
	3.2 Simplified autoregressive model	7
4	Autoregressive Hello Protocol	8
	4.1 Assumptions	8
	4.2 Algorithm overview	9
	4.3 Mobility modeling and position estimation	9
	4.4 Evaluating position estimates	10
	4.5 Detecting neighborhood change	11
5	Performance evaluation	12
	5.1 Performance in relation with time	13
	5.2 Performance in relation with number of nodes	14
6	Conclusions	14



Centre de recherche INRIA Lille – Nord Europe Parc Scientifique de la Haute Borne - 40, avenue Halley - 59650 Villeneuve d'Ascq (France)

Centre de recherche INRIA Bordeaux – Sud Ouest : Domaine Universitaire - 351, cours de la Libération - 33405 Talence Cedex Centre de recherche INRIA Grenoble – Rhône-Alpes : 655, avenue de l'Europe - 38334 Montbonnot Saint-Ismier Centre de recherche INRIA Nancy – Grand Est : LORIA, Technopôle de Nancy-Brabois - Campus scientifique 615, rue du Jardin Botanique - BP 101 - 54602 Villers-lès-Nancy Cedex

Centre de recherche INRIA Paris – Rocquencourt : Domaine de Voluceau - Rocquencourt - BP 105 - 78153 Le Chesnay Cedex Centre de recherche INRIA Rennes – Bretagne Atlantique : IRISA, Campus universitaire de Beaulieu - 35042 Rennes Cedex Centre de recherche INRIA Saclay – Île-de-France : Parc Orsay Université - ZAC des Vignes : 4, rue Jacques Monod - 91893 Orsay Cedex Centre de recherche INRIA Sophia Antipolis – Méditerranée : 2004, route des Lucioles - BP 93 - 06902 Sophia Antipolis Cedex