VR'05 Tutorial: Real-Time Collision Detection for Dynamic Virtual Environments

## Image-Space Techniques



#### **Bruno Heidelberger**

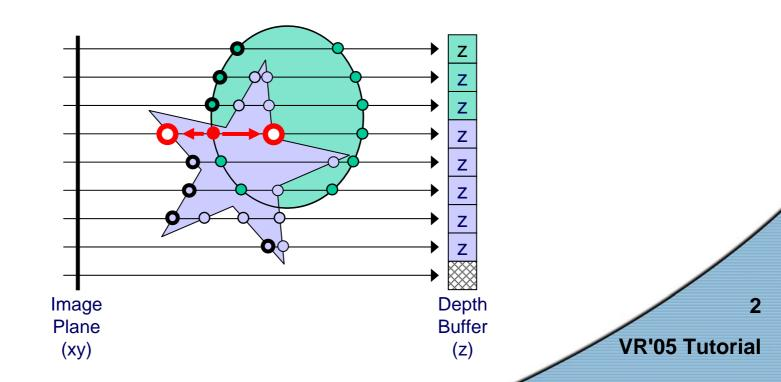
Computer Graphics Laboratory ETH Zurich, Switzerland





## **Basic idea**

- Exploit rasterization of object primitives as intersection test
- Benefit from graphics hardware acceleration





## Early approaches

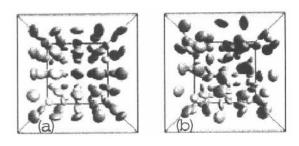
[Shinya, Forgue 1991]

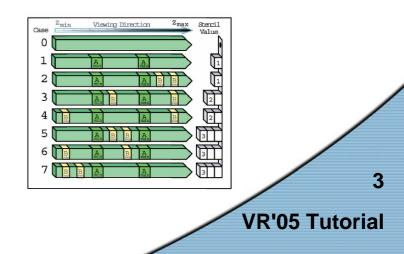
Image-space collision detection for convex objects

#### [Myszkowski, Okunev, Kunii 1995]

Collision detection for concave objects with limited depth complexity

[Baciu, Wong 1997] Hardware-assisted collision detection for convex objects







## More approaches


[Lombardo, Cani, Neyret 1999] Intersection of tool with deformable tissue by rendering the interior of the tool

[Vassilev, Spanlang, Chrysanthou 2001] Image-space collision detection applied to cloth simulation

[Hoff, Zaferakis, Lin, Manocha 2001] Proximity tests and later penetration depth computation











## **Recent approaches**

[Knott, Pai 2003] Intersection of edges with surfaces

[Govindaraju, Redon, Lin, Manocha 2003] Object and sub-object pruning based on occlusion queries

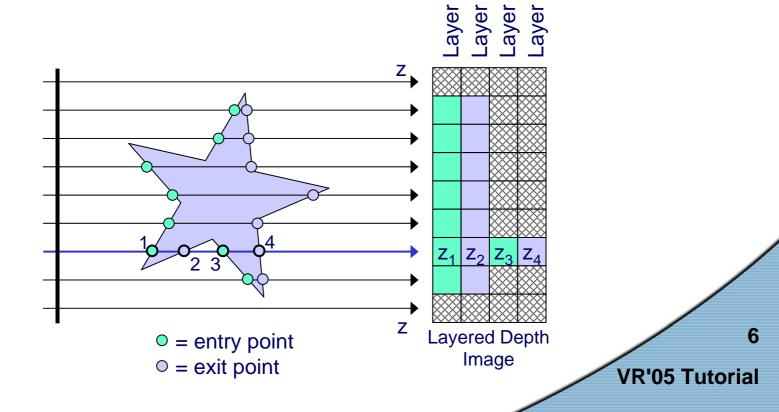
[Heidelberger, Teschner, Gross 2004] Explicit intersection volume and self-collision detection based on LDIs

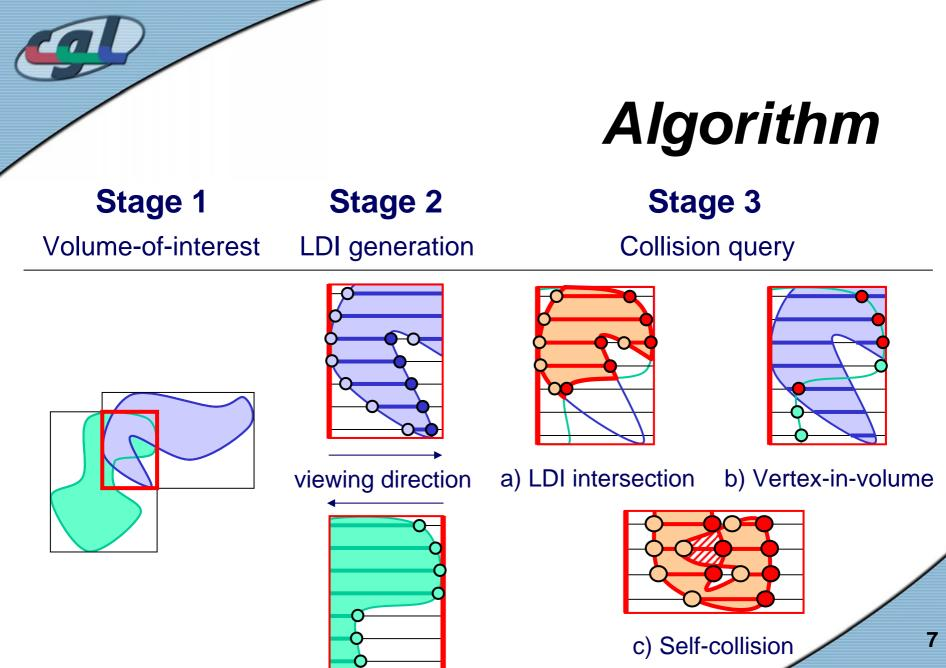




## Layered depth images

 Compact, volumetric object representation [Shade et al. 1998]

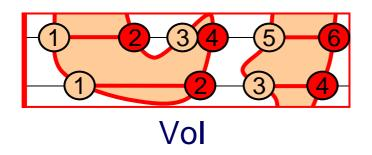


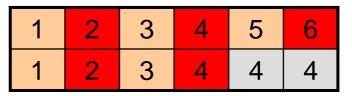


# **G**

## LDI generation

- Object is rendered once for each LDI layer
- Two separate depth test per fragment are required:
  - Fragment has to be farther than the one in the previous layer
  - Fragment has to be the nearest of all remaining fragments





#### Ordered LDI

→ Shadow mapping functionality is a second depth test [Everitt 2001]
… or multiple depth textures and fragment shaders

VR'05 Tutorial

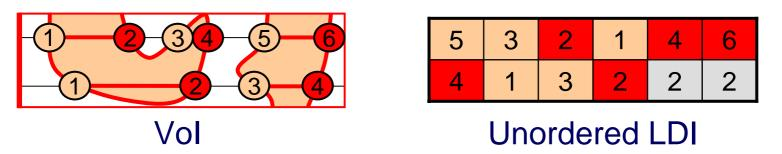
8



## **Unordered LDI**

9

- Fragments z<sub>1</sub>, ..., z<sub>n</sub> are rendered in the same order in each rendering pass
- Employ the stencil buffer to generate the *n*-th value in the *n*-th pass

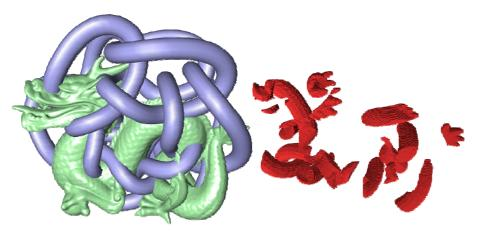


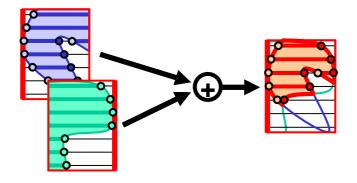
- $\rightarrow$  No depth test required, just stencil tests
- $\rightarrow$  ~3x faster than ordered LDI approach!




## **Collision queries**

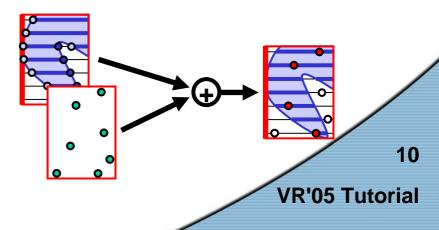
#### **Explicit intersection volume**





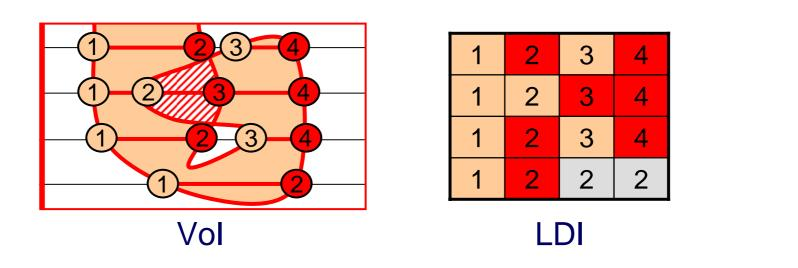
#### **Vertex-in-volume test**







• Check for incorrect ordering of front and back faces



→ Requires two passes (front- then back-faces) and sorting of depth values

11



## Ongoing work

- Precision
  - Image resolution, depth precision and render direction introduce errors
- Collision information
  - Penetration depth and direction required for appropriate collision response
- GPU
  - Bottleneck: framebuffer readback
  - Integration with collision response, simulation, rendering etc.

12



## Conclusion

- Image-space techniques exploit the rasterization of objects for collision and selfcollision detection
- No pre-processing required
- Suitable for rigid and deformable objects
- Related image-based methods exist for collision culling, proximity tests and penetration depth computation

**VR'05** Tutorial

13



## The End

### Thank you!

