

# Planarisation de graphes dans les réseaux ad-hoc

Xu Li, Nathalie Mitton, Isabelle Simplot-Ryl, David Simplot-Ryl

# ▶ To cite this version:

Xu Li, Nathalie Mitton, Isabelle Simplot-Ryl, David Simplot-Ryl. Planarisation de graphes dans les réseaux ad-hoc. [Research Report] RR-7340, 2010. inria-00504683v1

# HAL Id: inria-00504683 https://inria.hal.science/inria-00504683v1

Submitted on 21 Jul 2010 (v1), last revised 22 Jul 2010 (v2)

**HAL** is a multi-disciplinary open access archive for the deposit and dissemination of scientific research documents, whether they are published or not. The documents may come from teaching and research institutions in France or abroad, or from public or private research centers. L'archive ouverte pluridisciplinaire **HAL**, est destinée au dépôt et à la diffusion de documents scientifiques de niveau recherche, publiés ou non, émanant des établissements d'enseignement et de recherche français ou étrangers, des laboratoires publics ou privés.



INSTITUT NATIONAL DE RECHERCHE EN INFORMATIQUE ET EN AUTOMATIQUE

# Planarisation de graphes dans les réseaux ad-hoc

Xu Li — Nathalie Mitton — Isabelle Simplot-Ryl — David Simplot-Ryl



July 2010



ISSN 0249-6399 ISRN INRIA/RR---7340--FR+ENG



# Planarisation de graphes dans les réseaux ad-hoc

Xu Li<sup>\*†</sup>, Nathalie Mitton<sup>\*</sup>, Isabelle Simplot-Ryl<sup>\*</sup>, David Simplot-Ryl\*

> Theme : Équipe-Projet POPS

Rapport de recherche n° 7340 — July 2010 — 25 pages

**Résumé :** Nous proposons une toute nouvelle famille de graphes géométriques, *i.e.*, Hypocomb, Reduced Hypocomb et Local Hypocomb. Les deux premiers sont extraits d'un graphe complet; le dernier est extrait d'un graphe unitaire (Unit Disk Graph (UDG)). Nous étudions de manière analytique leurs propriétés et en particulier la connexité, la planarité et l'existence d'une borne au degré. Nous montrons que tous ces graphes sont connexes (si le graphe original l'est) et planaires. Nous montrons que le graphe Hypocomb est de degré non borné tandis que les graphes Reduced Hypocomb et Local Hypocomb voient respectivement leur degré borné par 6 et 8. À notre connaissance, le graphe Local Hypocomb est le premier graphe strictement local, planaire et de degré borné, calculé en utilisant simplement les informations de voisinage à un saut. La famille des graphes Hypocomb est prometteuse pour les réseaux sans fil multi-sauts. Nous montrons par simulation ses bénéfices lorsqu'appliquée à une Face routing [1]. Nous discutons de ses applications potentielles et mettons en évidence des perspectives pour les travaux futurs.

Mots-clés : graphe géométrique, planarisation de graphe, Hypocomb, réseaux ad hoc sans fil

\* INRIA Lille - Nord Europe, Univ. Lille 1, CNRS UMR 8022, France. Email: {firstname.lastname}@inria.fr

<sup>†</sup> ECE, University of Waterloo, Canada. This work was partially supported by NSERC Postdoctoral Fellowships program.

> Centre de recherche INRIA Lille - Nord Europe Parc Scientifique de la Haute Borne 40, avenue Halley, 59650 Villeneuve d'Ascq Téléphone : +33 3 59 57 78 00 - Télécopie : +33 3 59 57 78 50

# Graph Planarization in Wireless Ad Hoc Networks

Abstract: We propose a radically new family of geometric graphs, *i.e.*, *Hypocomb*, *Reduced Hypocomb* and *Local Hypocomb*. The first two are extracted from a complete graph; the last is extracted from a Unit Disk Graph (UDG). We analytically study their properties including connectivity, planarity and degree bound. All these graphs are connected (provided the original graph is connected) planar. Hypocomb has unbounded degree while Reduced Hypocomb and Local Hypocomb have maximum degree 6 and 8, respectively. To our knowledge, Local Hypocomb is the first strictly-localized, degree-bounded planar graph computed using merely 1-hop neighbor position information. We present a construction algorithm for these graphs and analyze its time complexity. Hypocomb family graphs are promising for wireless ad hoc networking. We report our numerical results on their average degree and their impact on FACE routing [1]. We discuss their potential applications and pinpoint some interesting open problems for future research.

**Key-words:** geometric planar, graph planarization, Hypocomb, wireless ad hoc networks

### 1 Introduction

A planar graph is a sparse graph where edges intersect only at their end vertices. It has O(|V|) (precisely, less than 3|V|-6) edges, with V being vertex set, asymptotically smaller than the maximum  $O(|V|^2)$  (e.g., in a complete graph where an edge exists between every pair of vertices). Planar graphs have been widely adopted in different domains to solve various problems, e.g., circuit layout design on computer chips in VLSI, road/street pattern design in city planning, facility layout design in operations research, image segmentation in computer vision, spanning tree construction in telecommunication, to list a few. In these applications, the position of all vertices are known, and edges can be added between any two vertices. Planarization is thus equivalent to an edge removal process on a complete graph with connectivity preservation. In some other cases, edge addition is subject to distance constraint, giving rise to the problem of planarization on a Unit Disk Graph (UDG). In the sequel, we always assume that a given UDG is connected, and a pair of intersecting (or crossover) edges mean two edges that intersect, but not at their end vertices.

Define the unit circle  $C_{\gamma}(a)$  of a vertex a as the circle of radius equal to a unit distance  $\gamma$  and centered at a. The unit disk  $D_{\gamma}(a)$  of a is the area enclosed by  $C_{\gamma}(a)$ . In UDG, there is an edge between two vertices a and b and they are said 'adjacent to' or 'neighboring' each other if and only if  $b \in D_{\gamma}(a)$  (equivalently,  $a \in D_{\gamma}(b)$ ). We denote by  $V_{NBR}(a)$  the closed neighborhood (neighbor set) of a (including a) and by  $V_{NBR}(a, b)$  the closed common neighborhood of a and b.

Wireless ad hoc networks (e.g., sensor networks) where nodes have the same maximum transmission range  $\gamma$  (unit distance) are commonly modeled as UDG. In such networks, each node is static and assumed to know its own geographic position by attached GPS device or some other means. Two nodes are neighbors (*i.e.*, have an edge in between) if and only if they are within each other's transmission range (*i.e.*, unit disk). Periodic 'hello' message is a basic ad hoc networking technique for neighborhood discovery [6]. By this technique, each node is able to gather the location information of all neighboring nodes. In the past decade, several well-known position-based ad hoc routing protocols [4] were proposed. They all rely on planar network topology for guaranteeing packet delivery. In general, UDG is not planar. A planar subgraph has to be extracted through a planarization procedure.

In wireless networks, nodes share the communication media and have limited channel capacity. The main communication cost is therefore message transmissions. To minimize the control overhead on the network, graph planarization ought to be carried out in a distributed fashion without resorting to any global knowledge and with a minimal total number of message transmissions per wireless node. Ideally, it involves no message transmission in addition to the built-in 'hello' message. Packets have constant size at MAC layer. Transmission of a long message requires message fragmentation and leads to increased number of transmissions. As far as energy efficiency is concerned, long message consumes more transmission power than short message and should be avoided. Thus as an additional requirement, no modification should be made to the default 'hello' message (normally containing constant-sized information such as sender position) during planarization. In summary, graph planarization in wireless ad hoc networks is expected to be a *strictly localized* procedure, where each node makes consistent planarization decision independently using 1-hop neighborhood information only.

There exist a few strictly localized planar graphs such as Gaberial Graph (GG), Relative Neighborhood Graph (RNG) [7] and Partial Delaunay triangulation (PDel) [16] and a few non-strictly localized planar graphs such as Local Minimum Spanning Tree (LMST) [15] and Localized Delaunay triangulation (LDel) [5,13]. The degree  $\Delta(G)$  of a graph G is the maximum node degree in the graph. It is often desirable that  $\Delta(G)$  is small and bounded above by a constant. In wireless communications, a small node degree reduces the contention and interference and helps to mitigate the hidden and exposed terminal problems at MAC layer. In bluetooth scatternets, each node is required to have maximum degree 7. All the above local planar graphs but LMST have unbounded degree in nature, while LMST construction is not strictly localized (requires 2-hop information). Li et al. [12] modified RNG construction such that the degree is limited to a small constant. However, the modification requires each vertex to be associated a unique identifier (ID), which does not normally exist, for example, in wireless sensor networks. Li et al. [16] showed that degree can be limited to a constant with connectivity and planarity preservation (if the original graph was connected planar) by applying Yao structure [19]. A review of the above planar graphs can be found in Sec. 2.

In this paper, we propose a radically new family of geometric planar graphs, completely different from any known graph, and focus on their theoretical properties. We first introduce Hypocomb (Hypotenuse-comb), which is the 'dual' (an abused use of term duality) of a truncated mesh [11] referred to as Besh (Blocked*mesh*). Given a set of vertices in the Euclidean plane, Besh is constructed by drawing rays synchronously from each vertex in four directions and allowing distance-based blocking when they meet each other. Hypocomb is obtained by linking vertices that have a ray-blocking relation in Besh. We prove that Hypocomb is connected planar with unbounded degree. Then we propose to reduce its degree to 6 by applying constrained edge creation rule, without jeopardizing its connectivity and planarity : link two vertices if and only if they have a mutual ray-blocking relation. The resultant Hypocomb is called *Reduced Hypocomb*. After that, we present *Local Hypocomb* on the basis of UDG. It is constructed in a strictly localized manner, by removing any UDG edge that does not belong to the Reduced Hypocomb of the closed common neighborhood of its end vertices. We prove that Local Hypocomb remains connected planar and has slightly larger degree 8. Local Hypocomb is the first strictly-localized, degreebounded planar graph computable using 1-hop neighbor position information only. It may serve as alternative graph in geographic routing for providing delivery guarantee in wireless ad hoc networks. We present, along with complexity analysis, a construction algorithm for Hypocomb family graphs. Through simulation we study their average degree and their impact on the well-know FACE routing protocol [1], in comparison with widely-adopted Delaunay triangulation and *Gabriel Graph*. Simulation results imply that Local Hypocomb is a good replacement of Gabriel Graph. We indicate that Hypocomb and Reduced Hypocomb may be built in a localized way among actor nodes in emerging wireless sensor and actor networks and provide a generic solution to the challenging actor-actor coordination problem.

The remainder of this paper is organized as follows. We review existing local planar graphs in Sec. 2. We propose Hypocomb, Reduced Hypocomb and Local Hypocomb and analyze their connectivity, planarity and degree bound in Sec. 3 - 5, along with numeric results being reported in Sec. 6. We conclude the paper by describing some potential applications of Hypocomb family graphs and pinpointing some open problems for future research in Sec. 7.

# 2 Related Work

There are only a few localized planar graphs in the literature. Given a vertex set V in the Euclidean plane, in the following we will briefly introduce how to construct these graphs. The containment relations among these graphs are given below, while Tab. 1 lists their properties in comparison with our newly proposed Hypocomb family graphs.

$$\mathrm{MST} \subseteq \quad \begin{array}{l} \mathrm{LMST} \\ \mathrm{RNG}, \end{array} \subseteq \mathrm{RNG} \subseteq \mathrm{GG} \subseteq \quad \begin{array}{l} \mathrm{PDel} \subseteq \mathrm{Del} \\ \mathrm{LDel} \end{array}$$

A Minimum Spanning Tree (MST) is a subgraph connecting all the vertices with weighted edges that lead to minimum total weight. If edges are weighted by Euclidean distance of their end vertices (as in our context here), it is called Euclidean MST, and it has degree bounded above by 6 according to [17]. In general, V may have many MST unless each edge has unique weight. MST can not be computed locally, *i.e.*, each node can not determine which edges are in MST by purely using the information of the nodes within some constant hops [12]. MST is not spanner, *i.e.*, having no constant spanning ratio. The spanning ratio of a graph is the maximum ratio of the Euclidean length of the shortest path connecting two arbitrary vertices in the graph and their direct Euclidean distance.

A Local MST (LMST) [10] is a connected subgraph of UDG, constructed locally using 2-hop neighborhood information as follows : at each vertex u, compute the MST of the sub-graph of  $V_{NBR}(u)$ ; add incident edge uw to LMST if and only if the edge is in both  $MST(V_{NBR}(u))$  and  $MST(V_{NBR}(w))$ . LMST contains MST as subgraph and has the same degree bound 6. In [15], it is proved that LMST is also planar, and the notion is extended to k-Local MST (LMST<sub>k</sub>) with k-hop neighborhood information being used. LMST is not spanner either.

Gabriel Graph (GG) is built by connecting any two vertices u and w if and only if the closed disk disk(u, w) having uw as diameter contains no other vertex from V, while Relative Neighborhood Graph (RNG) is built by connecting u and w if and only if the interior of the lune lune(u, w) of u and w (*i.e.*, the intersection of the two circles of radius |uw| centered at u and w) contains no other vertex. It is proved that both GG and RNG are connected planar if the original graph is UDG and that each of them can be constructed strictly locally by each vertex checking the construction condition for its neighbors only. GG and RNG are so-called proximity graphs [7]. They both belong to the general class of  $\beta$ -skeletons [9]. Neither of them has constant bounded spanning ratio, and neither of them has bounded degree. A study of their spanning ratio in relation with |V| was presented in [2].

Assuming each vertex is associated with a unique ID, a modified RNG, called RNG', was proposed in [12]. RNG' contains all edges uw such that the interior of lune(u, w) contains no vertex, and (2) there is no vertex v on the boundary of lune(u, w) such that ID(v) < ID(w) and |vw| < |uw|, and (3) there is no vertex

5

Graphs	UniqID	Locality	Degree Bound	Spanner
LMST	no	2-hop	6	no
RNG'	yes	1-hop	6	no
RNG	no	1-hop	no	no
GG	no	1-hop	no	no
PDel	no	1-hop	no	no
LDel	no	2-hop	no	yes
LHC	no	1-hop	8	?
RHC	no	global	6	?
HC	no	global	no	?
MST	no	global	6	no
Del	no	global	no	yes

TABLE 1 – A summary view of common planar graphs

Abbreviations LHC, RHC and HC stand for Local Hypocomb, Reduced Hypocomb and Hypocomb, respectively. '?' implies that the property is unknown at the time of writing. v on the boundary of lune(u, w) such that ID(v) < ID(u) and |vu| < |uw|, and (4) there is no vertex v on the boundary of lune(u, w) such that ID(v) < ID(u), ID(v) < ID(w), and |vu| = |uw|. RNG' is a subgraph of RNG. It is proved that RNG' has maximum degree 6 and contains MST as subgraph.

A Delaunay triangulation (Del) is built by connecting any two vertices  $u, w \in V$  if and only if the circumcircle of the triangle defined by u, w and any other vertex  $v \in V$  is empty. Given V, there may be more than one Delaunay triangulation, but only if V contains four or more co-circular vertices. Del has constant spanning ratio [8]. Del can not be constructed locally, because it may contain arbitrary long edges.

A connected planar was proposed for UDG on the basis of Del and under the assumption of no four co-circular vertices in [16]. The graph is a subset of Del and thus named *Partial Delaunay triangulation* (PDel). It contains only a few more edges than GG. To construct PDel, each node u for each  $w \in V_{NBR}(u)$  checks the following conditions : (1) disk(u, w) is empty (*i.e.*, uw belongs to GG); (2) disk(u, w) contains vertices only on one side of uw, with x being one of those vertices that maximizes  $\angle uxw$  in triangle  $\Delta uxw$  such that  $\angle uxw + \angle uyw < \pi$ , where  $\angle uyw$  is in triangle  $\Delta uyw$  and maximum with y being from a subset of vertices (referred to as search set) on the other side of uw. The search set can be defined either as the set of common neighbors of u and w (1-hop knowledge suffices for planarization in this case) or as the 2-hop neighbor set of u. If any of these two conditions holds, edge uw is added to PDel. PDel has unbounded degree. Its degree is limited to 7 after Yao structure [19] is applied. PDel has no constant bounded spanning ratio.

Another Del-based connected planar graph, called *Localized Delaunay tri*angulation (LDel), was proposed for UDG independently, in [5] and [13]. As PDel, it contains GG as subgraph; unlike PDel, it has good spanning ratio. The planarization process works as follows :  $\forall u \in V$ , compute  $Del(V_{NBR}(u))$ ;  $\forall w \in V_{NBR}(u)$ , uw is added to LDel if  $uw \in Del(V_{NBR}(u))$  and  $\nexists v \in V_{NBR}(u)$ such that  $u, w \in V_{NBR}(v)$  and  $uw \notin Del(V_{NBR}(v))$ . Construction of LDel ob-

V	a given vertex set (creating points)		
$\Delta(G)$	degree of graph $G$		
$C_{\gamma}(a)$	unit circle of $a$ ; $\gamma$ is unit distance		
$D_{\gamma}(a)$	unit disk of $a$ ; $\gamma$ is unit distance		
$V_{NBR}(a)$	closed neighbor set of $a$ (in UDG)		
$V_{NBR}(a,b)$	closed common neighbor set of $a$ and $b$		
$R_a^{dir}$	ray from $a$ in direction $dir$		
$\overline{dir}$	direction opposite to $dir$		
$\hat{dir}$	set of directions perpendicular to $dir$		
$Q_a(dir, dir')$	quadrant of $a$ defined by $R_a^{dir}$ and $R_a^{dir'}, dir' \in \hat{dir}$		
$a \stackrel{u}{\nleftrightarrow} b$	a collinearly blocks $b$ at $u$		
$a \stackrel{u}{\nleftrightarrow} b$	a orthogonally blocks $b$ at $u$		
$\Box ab$	axis-parallel rectangular area with $ab$ being diagonal line		
$mlen(\Box ab)$	maximum side length of $\Box ab$		

TABLE 2 – A list of important denotations

viously requires 2-hop neighborhood information. LDel has unbounded degree. In [18], the degree of LDel is limited to  $19 + 2\pi/\alpha$ , where  $0 < \alpha \leq \pi/3$ , by applying Yao [19] structure, without scarifying its spannerity. Note that Yao graph itself does not guarantee planarity.

## 3 Hypocomb

Given as creating points a vertex set V in the Euclidean plane, we show how to build a novel connected planar graph, named *Hypocomb*, by adding edges between them. This is equivalent to removing edges from a complete graph of V. For easy of understanding, we divide our graph planarization process into two steps and present them separately.

For all  $a, b \in V$  and  $a \neq b$ , they are said *collinear* if they have the same X or Y coordinate. Define *north* (*south*) as the positive (resp., negative) direction of the Y axis, and *east* (*west*) as the positive (resp., negative) direction of the X axis.  $T = \{north, west, south, east\}$ . For each  $dir \in T$ ,  $\overline{dir}$  is the opposite direction, and dir the set of perpendicular directions. For example, if dir = north, then  $\overline{dir} = south$  and  $dir = \{west, east\}$ . The border of V is the smallest rectangle containing V and parallel to the two axes.

#### 3.1 The first step : Besh

At the first step, we build an auxiliary structure, referred to as Besh [11]. We synchronously grow from all  $v \in V$  four rays  $R_v^{north}$ ,  $R_v^{west}$ ,  $R_v^{south}$  and  $R_v^{east}$  with mutual angle of  $\frac{\pi}{2}$ , respectively in the north, west, south and east direction. The growth of these rays is limited by the border of V. If there was no further constraint, we would obtain a mesh. However we indeed apply a blocking rule [11] to control ray growth.

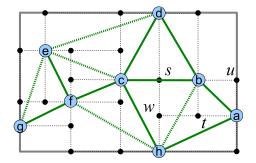


FIGURE 1 – Besh and Hypocomb

**Definition 1** (Blocking rule).  $\forall a, b \in V, a \neq b$  and  $\forall dir, dir' \in T$ ,  $dir \neq dir'$ , if  $R_a^{dir}$  and  $R_b^{dir'}$  meet at point u,  $R_a^{dir}$  will stop growing only in any of the following cases :

- 1. |au| > |bu|;
- 2.  $|au| = |bu|, dir' \in \hat{dir} and dir = east or west;$
- 3. |au| = |bu| and  $dir' = \overline{dir}$ .

When this happens, we say b blocks a at u'. In the first two cases (orthogonal blocking), it is expressed as  $b \stackrel{u}{\leftarrow} a$  (or,  $R_b^{dir'} \stackrel{u}{\leftarrow} R_a^{dir}$ ); in the last case (collinear blocking), it is expressed as  $a \stackrel{u}{\leftrightarrow} b$  (or,  $R_a^{dir} \stackrel{u}{\leftrightarrow} R_b^{dir'}$ ).

Use of the blocking rule causes some rays to stop growing early, before hitting the border of V, and yields a truncated mesh, which is our so-called *Besh* (standing for *blocked mesh*). The *Besh*, denoted by BS(V), is defined by a vertex set and an edge set. The former contains the creating points V and added *Besh points*, where the blocking rule is engaged; the later contains the edges between the vertices. In BS(V), each cell is either a rectangle. The creating points (*i.e.*, vertices in V) whose rays define the perimeter of a cell is called the *defining points* of the cell. Each cell obviously has at least two, and at most four, defining points. For a Besh cell, with respect to a given corner vertex (which is either a defining point or a Besh point), the *diagonal defining points* are the defining points that are not collinear with the vertex.

Figure 1 shows a Besh structure created using 8 points  $a, b, \ldots, h$ , whose border is marked by a thick rectangle. The solid small dots are Besh points; the thin dashed lines are Besh edges. Besh cell bswt is defined by a, b and h. For this cell, the diagonal defining points with respect to b is a and h, and that with respect to s is a. Examples of blocking case 2 are  $b \stackrel{u}{\leftarrow} a, a \stackrel{t}{\leftarrow} b$  and  $h \stackrel{w}{\leftarrow} a$ . An example of blocking case 3 is  $b \stackrel{s}{\leftrightarrow} c$ . Notice that |bs| = |cs| < |ds| = |hs|. By the blocking rule, d (similarly, h) can be blocked by all the other three vertices at s. To reduce this ambiguity, we define over the blocking rule the following important prioritized blocking policy, by which only the blocking from b and cis recognized at s in Fig. 1.

**Definition 2** (Prioritized blocking).  $\forall a, b, c \in V$  and  $a \neq b \neq c$ , when  $a \stackrel{u}{\leftrightarrow} b$  and  $c \stackrel{u}{\leftarrow} b$  are both possible for the same u, b is considered being blocked by c rather than a.

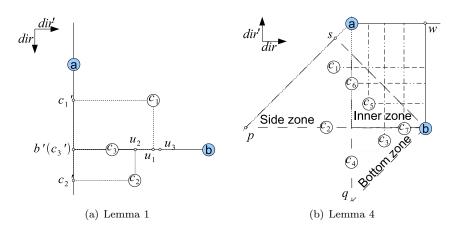


FIGURE 2 – Illustrations for Besh analysis

**Definition 3** (Quadrant). Given a point a,  $\forall dir \in T$  and  $\forall dir' \in d\hat{i}r$ ,  $R_a^{dir}$  and  $R_a^{dir'}$  defines a quadrant  $Q_a(dir, dir')$ . As such, a has four different quadrants.

**Lemma 1.**  $\forall a, b \in V, a \neq b, dir \in T, dir' \in dir, b \in Q_a(dir, dir') and <math>|bb'| \leq |ab'|$  with b' being the projection of b on  $R_a^{dir}$ , if  $\exists c \in V, c \in Q_a(dir, dir')$  and  $c \neq b$  such that c blocks  $R_b^{\overline{dir'}}$  at u, then  $|cc'| \leq |ac'|$  where c' is the projection of c on  $R_a^{dir}$ .

*Démonstration.* We prove this lemma by case study with illustrations in Fig. 2(a). According to the way that c blocks  $R_{b}^{\overline{dir'}}$ , we have three cases to consider.

- 1.  $R_c^{dir} \stackrel{u}{\leftarrow} R_b^{\overline{dir'}}$ : This is the case of  $c = c_1, c' = c'_1$  and  $u = u_1$ . We know  $|bb'| \leq |ab'|$  and  $|cu| \leq |bu|$ . Then  $|cc'| = |bb'| |bu| \leq |ab'| |cu| = |ac'|$ .
- 2.  $R_c^{\overline{dir}} \notin R_b^{\overline{dir'}}$ : This is the case of  $c = c_2, c' = c'_2$  and  $u = u_2$ . We have  $|cc'| = |bb'| |bu| \le |ab'| |cu| \le |ab'| + |b'c'| = |ac'|$ .
- 3.  $R_c^{dir'} \stackrel{u}{\leftrightarrow} R_b^{\overline{dir'}}$ : This is the case of  $c = c_3$ ,  $c' = c'_3 = b'$  and  $u = u_3$ . |cc'| < |bc'| < |ac'|.

Note that c' is within distance |bb'| from b'.

Lemma 1 tells us an important property of the blocking rule : if a node b blocks a orthogonally at u in the case that a and b are the only vertices in V, then a must be blocked by a vertex c (possibly identical to b) orthogonally at u' within distance |bu| from u when V contains also other vertices. On the basis of this result, we develop a computer algorithm named *Blocking-Detection* to support Besh construction. Given  $a \in V$  and  $dir \in T$ , this algorithm returns the set of vertices (at most 2 by the prioritized blocking policy) that block  $R_a^{dir}$  and the associated Besh point (a single point). If no vertex blocks  $R_a^{dir}$ , it returns an empty set. The pseudo codes are given in Algorithm 1. Functions *First()* and *Second()* return respectively the first and the second element of an input pair. Function arg() returns the argument of an input function.

Examine Algorithm 1. In Line 3, we find the vertex c that is located on  $R_a^{dir}$  and nearest to a in O(|V|) time. Assume that  $R_a^{dir}$  is not blocked by anybody else. This vertex c will collinearly block  $R_a^{dir}$  at the mid point d of a and c if

Algorithm 1 Blocking-Detection(V, a, dir)

**Require:**  $a \in V$  and  $dir \in T$ 1:  $dist := \infty$ 2: Let dir' and dir'' be the two elements in  $\hat{dir}$ 3:  $c := \arg(\min_{b \in V, b \neq a, b \in R_a^{dir}} |ab|)$ 4: if  $c \neq null$  then  $dist := \frac{1}{2}|ac|$ 5: $d := \operatorname{mid} point of a and c$ 6:  $\begin{aligned} & I &:= \operatorname{Ind} \text{ point of } a \text{ and } c \\ & S_1 := \{(b,p) | b \in V \text{ such that } R_b^{dir'} \stackrel{p}{\leftarrow} R_d^{\overline{dir}} \text{ in the case of } V = \{b,d\} \} \\ & S_2 := \{(b,p) | b \in V \text{ such that } R_b^{dir''} \stackrel{p}{\leftarrow} R_d^{\overline{dir}} \text{ in the case of } V = \{b,d\} \} \\ & S_1' := \{m | m \in S_1 \text{ and } | \operatorname{Second}(m)c| \leq dist \text{ such that } \nexists t \in S_1, \end{aligned}$ 7:8: 9: First(t) blocks  $R_{\text{First}(m)}^{dir'}$  in the case of  $V = \{\text{First}(m), \text{First}(t)\}\}$  $S'_2 := \{m | m \in S_2 \text{ and } | \text{Second}(m)c | \leq dist \text{ such that } \nexists t \in S_2,$ 10: First(t) blocks  $R_{\text{First}(m)}^{dir''}$  in the case of  $V = \{\text{First}(m), \text{First}(t)\}\}$  $\begin{array}{l} \mathbf{if} \ S_1' \cup S_2' \neq \emptyset \ \mathbf{then} \\ dist := |\mathrm{Second}(\min_{m \in S_1' \cup S_2'} |\mathrm{Second}(m)c|)a| \end{array}$ 11:12: 13: end if 14: end if 15:  $W_1 := \{(b, p) | b \in V \text{ such that } R_b^{dir'} \notin R_a^{dir} \text{ in the case of } V = \{a, b\}\}$ 16:  $W_2 := \{(b, p) | b \in V \text{ such that } R_b^{dir'} \stackrel{p}{\leftarrow} R_a^{dir} \text{ in the case of } V = \{a, b\}\}$ 17:  $W'_1 := \{m | m \in W_1 \text{ and } | \text{Second}(m)a| \leq dist \text{ such that } \nexists t \in W_1,$ First(t) blocks  $R_{\text{First}(m)}^{dir'}$  in the case of  $V = \{\text{First}(m), \text{First}(t)\}\}$ 18:  $W'_2 := \{m | m \in W_2 \text{ and } | \text{Second}(m)a | \leq dist \text{ such that } \nexists t \in W_2, \}$ First(t) blocks  $R_{\text{First}(m)}^{dir''}$  in the case of  $V = \{\text{First}(m), \text{First}(t)\}\}$ 19: if  $W'_1 \cup W'_2 \neq \emptyset$  then 20: $dist':=\min_{m\in W_1'\cup W_2'}|\text{Second}(m)a|$ 21:  $ret := \{m | m \in W'_1 \cup W'_2 \text{ such that } |\text{Second}(m)a| = dist'\}$ 22: else if  $c \neq null$  then 23: $ret := \{(c, d)\}$ 24: else 25:  $ret := \emptyset$ 26: end if 27: return ret

 $R_c^{dir}$  is not orthogonally blocked before reaching d. Thus we perform further check on its this blocking potential. In Lines 7 and 8 we compute the sets  $S_1$ and  $S_2$  of vertices (together with the corresponding blocking points) that have the potential to orthogonally block  $R_c^{\overline{dir}}$ . The computation can be finished in O(|V|) time. In the light of Lemma 1, we in Line 9 reduce  $S_1$  to  $S'_1$  by removing the vertices that are not able to block  $R_c^{\overline{dir}}$  before d, due to being blocked by other vertices in  $S_1$ . The computation time is at most  $O(|V|^2)$ . Lines 10 reduces  $S_2$  to  $S'_2$  in a similar way in  $O(|V|^2)$  time. If the union of  $S'_1$  and  $S'_2$  is empty (namely, no vertex blocks  $R_c^{\overline{dir}}$  orthogonally), then we can conclude that  $R_c^{\overline{dir}}$  is able to block  $R_a^{dir}$ . Otherwise,  $R_c^{\overline{dir}}$  will not block  $R_a^{dir}$ , and  $R_a^{dir}$  will reach the point where  $R_c^{dir}$  is orthogonally blocked by a vertex and be blocked by that same vertex. Hence, the result from Lines 4-13 is a coarse upper bound of the length of  $R_a^{dir}$  in Besh, stored in variable dist. It is infinity in the case that cdoes not exist (without considering the constraint from the border of V).

The upper bound dist is derived under the assumption that  $R_a^{dir}$  is not blocked by anybody else. In the latter half of the algorithm, we remove this assumption. Lines 15 and 16 compute the sets  $W_1$  and  $W_2$  of vertices that have the potential to block  $R_a^{dir}$  in O(|V|) time; Line 17 and 18 reduce  $W_1$  and  $W_2$  to  $W'_1$  and  $W'_2$  respectively, by removing the vertices that are not able to orthogonally block  $R_a^{dir}$  in  $O(|V|^2)$  time. The computation in these four lines is similar to that in Lines 7-10. In the case that the union of  $W'_1$  and  $W'_2$  is not empty, the associated blocking point nearest to a in these two sets is identified in O(|V|) time (Line 20). It is the true blocking point, *i.e.*, Besh point. The rational is that  $R_a^{dir}$  can be blocked only at a single point, and after that no blocking is possible at any point further away from a. Thus the set of blocking vertices associated with this point are found and returned (Line 21). This final step takes another O(|V|) time. In the case that the union of  $W'_1$  and  $W'_2$  is empty, the return value is single-element set  $\{(c, d)\}$  if c exists (Line 23), and  $\emptyset$ otherwise (Line 25). The computation time is constant O(1).

All the other lines in the algorithm take O(1) time. In total  $O(|V|^2)$  is the complexity of Algorithm 1. More efficient algorithms may be developed, but beyond the scope of this paper. The correctness of Algorithm 1 simply follows from the above analysis. Then we may construct Besh within  $O(|V|^3)$  time, by running this algorithm for every vertex in V four times, each time for a different direction in T. Although Besh is a transit product of our graph planarization process, it has its own importance in real life applications. In [11], we derived that Besh has good proximity property like Voronoi diagram through analytical study and simulation experiments, showed how to accomplish Besh in a localized way, without knowing V, and proposed a Besh-based localized distance-sensitive service discovery algorithm for wireless sensor and actor networks. Now we shall move to the second drawing step. Before proceeding further, we would like to introduce a few important definitions and lemmas to be used in the sequel.

**Definition 4** (Emptiness and Cleanness). A region is empty if and only if there are no vertices located in it; a region is clean (with respect to Besh) if and only if it does not contain any Besh edge. A clean region must be empty, while the converse is obviously not necessarily true.

**Lemma 2.**  $\forall a, b \in V, a \neq b, dir \in T$  and  $dir' \in \hat{dir}$ , if  $R_a^{dir} \notin R_b^{dir'}$  then the region defined by triangle  $\Delta aub$  (including its perimeter) is empty.

Démonstration. Assume for the sake of contradiction that there are vertices inside  $\Delta aub$ . Among those vertices take the one, denoted as c, that is closest to  $R_b^{dir'}$ . There is must be a vertex d that blocks  $R_c^{dir}$  at v (*i.e.*,  $|dv| \leq |cv|$ ) before  $R_c^{dir}$  hits  $R_b^{dir'}$  because otherwise,  $R_c^{dir}$  would block  $R_b^{dir'}$  there and make  $R_a^{dir} \stackrel{\omega}{\leftarrow} R_b^{dir'}$  impossible. This vertex d must not be in  $Q_a(dir, dir')$  because otherwise, it would block  $R_a^{dir}$  and render  $\frac{R_a^{dir}}{\leftarrow} R_b^{dir'}$  impossible. Thus, d must be located outside  $\Delta aub$  and in  $Q_c(dir, dir')$ . In this case, we however have |dv| > |cv|, contradicting that d blocks c at v. Hence, no vertices are located inside  $\Delta aub$ . By the blocking rule and under the constraint of  $R_a^{dir} \stackrel{\omega}{\leftarrow} R_b^{dir'}$ , it is obvious that no vertices can be located on the perimeter of  $\Delta aub$  either.  $\Box$ 

**Lemma 3.**  $\forall a, b \in V$  and  $a \neq b$ , if they have a mutual blocking relation, then  $\Box ab$  is clean in BS(V). Here  $\Box ab$  is the region defined by the rectangle (including its perimeter) parallel to the X and Y axes and with ab being diagonal line.

Démonstration. It follows immediately from Lemma 2.

**Lemma 4.**  $\forall a, b \in V$  and  $R_a^{dir} \notin R_b^{dir'}$  in BS(V), if  $R_b^{\overline{dir}} \notin R_a^{\overline{dir'}}$  is not present in BS(V) (namely, there is no mutual blocking between a and b), then

1. for the Besh cell  $BC_w(\overline{dir}, \overline{dir'})$  cornered at w in  $Q_w(\overline{dir}, \overline{dir'})$ , there is exactly one diagonal definition point c with respect to w, and

- 2. c has a blocking relation with both a and b, and
- 3.  $\max(mlen(\Box ac), mlen(\Box bc)) < mlen(\Box ab)$ , where  $mlen(\cdot)$  indicates the length of the longest side of the box.

Démonstration. Among the four sides of  $BC_w(\overline{dir}, \overline{dir'})$ , the two that are joint at w are defined by  $R_a^{dir}$  and  $R_b^{dir'}$ . The definition of the other two sides can not involve more than two additional creating points due to blocking. It can not involve two additional creating points either, because otherwise, the two defining rays from these two points would cross over at the corner of  $BC_w(\overline{dir}, \overline{dir'})$ diagonal to w, which we know is not possible because of blocking. Because  $R_h^{\overline{dir}}$ does not block  $R_a^{\overline{dir'}}$ , w then have exactly one diagonal definition point. We enumerate all the construction possibilities of  $BC_w(\overline{dir}, \overline{dir'})$  by varying the relative location of c to a and b in Fig. 2(b). Observe that c has a blocking relation with both a and b in any case. The blocking relations with a and b, together with the blocking relation between a and b at w, constrain c to be located in the three shaded areas in Fig. 2(b) where  $\angle bpa = \angle pbq = \angle sbp = \pi/4$ , respectively called side zone, bottom zone and inner zone. We know c must not be located at p, and not at q either if  $\Box ab$  is a square, because otherwise, we would have  $R_b^{\overline{dir}} \stackrel{w}{\leftarrow} R_a^{\overline{dir'}}$ . Note that, depending on which of dir and dir' is a horizontal direction, c may not be located on line segment pr, br or bq in order to ensure the blocking relations. Recall  $|bt| \leq |at|$ . According to the blocking rule and by trivial comparison, we conclude  $\max(mlen(\Box ac), mlen(\Box bc)) < mlen(\Box ab)$ .  $\Box$ 

#### 3.2 The second step : 'Dual' of Besh

Having obtained BS(V), we start the second step. At this step, we create the 'dual' of BS(V) by adding edges between the creating points that have a blocking relation. Here term 'dual' is from an abused use of duality. It is of importance to remember that inter-vertex blocking relation is subject to the prioritized blocking policy. Formally, we define

**Definition 5** (HC edge creation rule).  $\forall a, b \in V$  and  $a \neq b$ , create edge ab if and only if a and b have a blocking relation.

The dual of Besh BS(V) is composed of the given vertex set V and the added edge set. We name it Hypocomb (standing for Hypotenuse-comb) and denote it by HC(V). The name 'Hypocomb' owns its inspiration to the fact that each edge ab due to  $a \stackrel{u}{\leftarrow} b$  is the hypotenuse of the right triangle  $\Delta aub$ . In Fig. 1, Hypocomb edges are drawn in thick links. By the HC edge creation rule and using Algorithm 1, we can trivially build Hypocomb in  $O(|V|^3)$  time. Below we analyze the connectivity, planarity and degree bound of Hypocomb.

**Theorem 1.** HC(V) is connected.

Démonstration. For all  $a, b \in V$  and  $dir, dir' \in T$ , if  $R_b^{dir'} \nleftrightarrow R_a^{dir}$  or  $R_b^{dir'} \nleftrightarrow R_a^{dir}$ , then we say  $R_b^{dir}$  is an extension of  $R_a^{dir}$ . A ray has at most 2 extensions. In Fig. 1,  $R_d^{south}$  is extended by both  $R_c^{south}$  and  $R_b^{south}$ , for example. Ray extension occurs from a toward dir in a cascaded fashion until a vertex, called terminal node, whose ray growing in direction dir is not blocked (by any other vertex) is reached. Cascaded ray extension defines a directed acyclic graph DAG(a, dir),

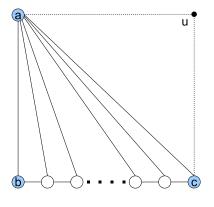


FIGURE 3 – Theorem 3

where nodes are the vertices involved and edges imply direct ray extension relation. Define  $DAG(a, dir, \overline{dir}) = DAG(a, dir) \cup DAG(a, \overline{dir})$ . It spans the space enclosed by the border of V. Because direct ray extension implies blocking relation, each edge in  $DAG(a, dir, \overline{dir})$  corresponds to an edge with the same end nodes in HC(V). As such, this DAG is mapped to a subgraph of HC(V), denoted by  $M_{DAG}(a, dir, \overline{dir})$ , which is connected due to the reachability from ato every other node in  $DAG(a, dir, \overline{dir})$ . For all  $a' \in V$ ,  $a' \neq a$  and  $dir' \in dir$ ,  $DAG(a', dir', \overline{dir'})$  must have some node(s) in common with  $DAG(a, dir, \overline{dir})$ . It is due to the spanning property and perpendicularity of the two DAGs. As a consequence,  $M_{DAG}(a, dir, \overline{dir})$  and  $M_{\underline{DAG}}(a', dir', \overline{dir'})$  are connected. By definition,  $HC(V) = \bigcup_{a \in V} (M_{DAG}(a, dir, \overline{dir}) \cup M_{DAG}(a, dir', \overline{dir'}))$ . The connectivity of HC(V) therefore follows.

#### **Theorem 2.** HC(V) is planar.

Démonstration. Assume for the sake of contradiction  $ab, cd \in HC(V)$  and they intersect. Let u be the blocking point of a and b, and let v be the blocking point of c and d. Consider the two triangles  $\Delta aub$  and  $\Delta cvd$ . By Lemma 2, they are both empty, that is to say,  $a, b \notin \Delta cvd$  and  $c, d \notin \Delta aub$ . Then the two triangles must intersect, with their hypotenuses being across. In this case, one of the catheti of  $\Delta aub$ , say au, intersects with one of the catheti, say cv, of  $\Delta cvd$ . Let the crossover point be w. A blocking relation between a and c must occur at w. This renders either the blocking of a and b at u or that of c and d at v invalid. A contradiction is thus reached.

Theorem 3.  $\Delta(HC(V)) \leq |V| - 1$ .

Démonstration. It is obvious that  $\Delta(HC(V))$  can not be larger than |V| - 1 which is the degree of the complete graph of V. We just need to show that it is possible to have  $\Delta(HC(V)) = |V| - 1$ . Examine a particular vertex arrangement given in Fig. 3, where |au| = |cu|. Any vertex on the line segment bc will be blocked by a, and thus has an incidental edge with a in the corresponding Hypocomb. If all the other vertices in V are located on bc, vertex a will have degree exactly n - 1. This completes the proof.

## 4 Reduced Hypocomb

In previous section we presented a novel planar graph, Hypocomb, which is extracted from a complete graph and has unbounded degree. In this section we simplify Hypocomb, reducing the number of edges, by applying a constrained edge creation rule (see Definition 6) at the second planarization step. We refer to the resultant simplified Hypocomb as *Reduced Hypocomb* and denote it by RHC(V).

**Definition 6** (RHC edge creation rule).  $\forall a, b \in V$  and  $a \neq b$ , create edge ab if and only if a and b have a mutual blocking relation.

#### Corollary 1. $RHC(V) \subseteq HC(V)$ .

In Fig. 1, only solid thick lines belong to Reduced Hypocomb. Corollary 1 is derived immediately from Definition 6. With Algorithm 1, Reduced Hypocomb construction is straightforward and has the same complexity  $O(|V|^3)$  as Hypocomb construction. In the following we show that Reduced Hypocomb not only remains connected planar but also possesses the desired bounded-degree property.

**Theorem 4.** RHC(V) is connected.

Démonstration. Since RHC(V) is a subgraph of HC(V), the construction of RHC(V) can be viewed an edge removal process in HC(V), where we remove non-RHC edges one by one. Consider an arbitrary non-RHC edge  $ab \in HC(V)$ . By definition, a and b have no mutual blocking relation. Without loss of generality, let the inclusion of ab in HC(V) is due to  $R_a^{dir} \notin R_b^{dir'}$  with  $dir \in T$  and  $dir' \in dir$ . By Lemma 4, we have  $ac, bc \in HC(V)$  where c is the unique diagonal definition point of the Besh cell cornered at w and located in  $Q_w(\overline{dir}, \overline{dir'})$  with respect to w. If we remove ab and only ab from HC(V), a and b remain connected via c. We call such an edge removal action 'connectivity division' and call ac and bc the results of division of ab by c. Because it is possible that ac and bc are also removed, connectivity division would not preserve connectivity unless no division loop is induced.

Below we prove that no division loop occurs. Assume for the sake of contradiction that there are division loops. Take a smallest loop where each edge appears only once. We express this loop by  $u_0v_0 \stackrel{w_1}{\rightarrow} u_1v_1 \stackrel{w_2}{\rightarrow} u_2v_2 \stackrel{w_3}{\rightarrow} \dots \stackrel{w_n}{\rightarrow} u_0v_0$ . Let  $u_nv_n = u_0v_0$ . For  $i = 1, \dots, n, u_{i-1}v_{i-1} \stackrel{w_i}{\rightarrow} u_iv_i$  indicates that  $u_iv_i$  is a result of the connectivity division of  $u_{i-1}v_{i-1}$  by  $w_i$ , where  $u_{i-1}v_{i-1} \in HC(V)$ ,  $u_{i-1}v_{i-1} \notin RHC(V), u_i \in \{u_{i-1}, v_{i-1}\}$  and  $v_i = w_i$ . That is,  $u_{i-1}$  and  $v_{i-1}$  have no mutual blocking relation and  $R_{u_{i-1}}^{dir_{i-1}} \stackrel{w_i}{\leftarrow} R_{v_{i-1}}^{dir_{i-1}}$  (or  $R_{v_{i-1}}^{dir_{i-1}} \stackrel{w_i}{\leftarrow} R_{v_{i-1}}^{dir_{i-1}}$ ) for  $dir_{i-1} \in T$  and  $dir'_{i-1} \in dir_{i-1}$ . Recall that  $mlen(u_{i-1}v_{i-1})$  is the maximum side length of  $\Box u_{i-1}v_{i-1}$ . In this case, applying lemma 4 along the division loop, we have  $mlen(u_0v_0) < mlen(u_1v_1) < \dots < mlen(u_{n-1}v_{n-1}) < mlen(u_0v_0)$ , which is not possible.

**Theorem 5.** RHC(V) is planar.

Démonstration. It follows from Theorem 2 and Corollary 1.

**Lemma 5.**  $\forall ab, ac \in RHC(V)$ , creation of ab is due to  $R_a^{dir} \stackrel{u}{\leftrightarrow} R_b^{\overline{dir}}$  and ac is due to  $R_a^{dir'} \stackrel{w}{\leftrightarrow} R_c^{\overline{dir'}}$  with  $dir \in T$  and  $dir' \in dir$ ,  $\nexists ad \in RHC(V)$  such that  $ad \in Q_a(dir, dir')$ .

Démonstration. Assume for the sake of contradiction that such ad exists. By Definition 6, a and d must have a mutual blocking relation. Without loss of generality, let  $R_a^{dir} \stackrel{u}{\leftarrow} R_d^{\overline{dir'}}$  and symmetrically  $R_d^{\overline{dir}} \stackrel{w}{\leftarrow} R_a^{dir'}$  for some u and w. However  $R_d^{\overline{dir}} \stackrel{w}{\leftarrow} R_a^{dir'}$  and  $R_a^{dir'} \stackrel{t}{\leftarrow} R_c^{\overline{dir'}}$  obviously can not hold at the same time (even if w = t, by Definition 2).

**Theorem 6.**  $\Delta(RHC(V)) \leq 6.$ 

Démonstration.  $\forall a \in V$ , there are at most 4 clean  $\Box ab$  in BS(V) in the four quadrants of a (one in each quadrant), and at most 4 clean  $\Box ab$  (which reduces to ab) along the X and the Y axis respectively in the four directions. Hence a has at most 8 incidental edges in RHC(V), 4 quadrant edges and 4 axis edges. By Lemma 5, two axis edges must be either separated by more than one quadrant edge or adjacent to each other. This constraint then lowers the upper bound to 6. The scenario of degree 6 is that a has 4 quadrant edges and 2 collinear axis edges either along the X axis or the Y axis.

### 5 Local Hypocomb

Till now we have bounded the degree of Hypocomb successfully above by a small constant 6, by applying constrained edge creation rule and yet without jeopardizing its connectivity and planarity properties. Hypocomb and Reduced Hypocomb are built with complete knowledge of V and with no constraint on edge length, *i.e.*, extracted from a complete graph of V. In this section we investigate how to build Reduced Hypocomb on UDG with limited local knowledge. UDG has the following important property (proof is given in Appendix A).

**Lemma 6.** In UDG, if two edges intersect, then one end vertex of one edge neighbors the two end vertices of the other.

Specifically,  $\forall a \in V$ , when we draw incidental edges for it, we merely have the position information of vertices *b* located in the unit disk  $D_{\gamma}(a)$  of *a*. In this case, we propose a local edge creation rule (see Definition 7), which adds *ab* according to its inclusion in the Reduced Hypocomb graph of the *closed common neighbor set* of *a* and *b*. And obviously, the creation decision on edge *ab* is symmetric for *a* and *b*.

**Definition 7** (LHC edge creation rule).  $\forall a \in V \text{ and } b \in V_{NBR}(a) \text{ and } a \neq b$ , create edge ab if and only if  $ab \in RHC(V_{NBR}(a, b))$ .

This local edge creation rule is dependent on 1-hop neighbors position information only. It gives the graph construction process strictly localized feature. The resultant Hypocomb variant is therefore called *Local Hypocomb*, and denoted by LHC(V). We know  $|V_{NBR}(a, b)| \leq d(a) + 1$ , where d(a) is the degree of ain UDG. Using Algorithm 1 each node a is able to build  $RHC(V_{NBR}(a, b))$  for each neighbor b in  $O(d(a)^3)$  time, and the total cost of determining LHC edges is therefore  $O(d(a)^4)$ . Because  $d(a) \leq \Delta(UDG(V))$ , an upper bound of the computation cost on each node for Local Hypocomb construction is  $O(\Delta(UDG(V))^4)$ .

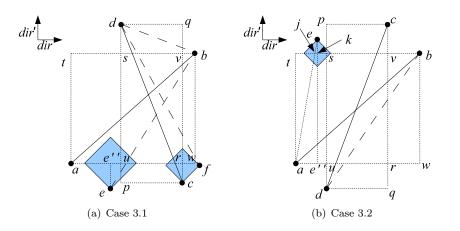


FIGURE 4 – Lemma 7

Below we show that Local Hypocomb surprisingly remains connected planar and has degree bounded above by 8 (just slightly larger than the degree bound 6 of Reduced Hypocomb).

#### **Theorem 7.** LHC(V) is connected.

Démonstration. We view LHC(V) construction as an edge removal process in UDG(V). For every  $ab \in UDG(V)$  and  $ab \notin LHC(V)$  (*i.e.*, a removed edge), by definition we have  $ab \notin RHC(V_{NBR}(a, b))$ . This implies either  $ab \notin$  $HC(V_{NBR}(a, b))$  or,  $ab \in HC(V_{NBR}(a, b))$  and there exists a unique  $c \in V_{NBR}(a, b)$ such that it divides ab into  $ac, bc \in HC(V_{NBR}(a, b))$  (Lemma 4). In the former case, the removal of ab does not affect the connectivity between a of b since we know  $HC(V_{NBR}(a, b))$  is connected (Theorem 1). In the later case, a and b remain connected (through c) from the local view of a and b after removing ab. To prove the connectivity of LHC(V), it is sufficient to prove that local connectivity division (edge removal) actions do not generate division loop in a global sense. The loop-free property can be proved similarly as in Theorem 4. The key is to explore the stability of  $mlen(\Box ab)$  (*i.e.*, it is the same in any vertex's local view) and the monotonically decreasing nature of  $mlen(\Box ac)$  and  $mlen(\Box bc)$  relative to  $mlen(\Box ab)$ .

**Lemma 7.** Any two crossover edges  $ab, cd \in UDG(V)$  do not belong to LHC(V) at the same time if  $ac, ad \in UDG(V)$  and one of bc and bd appears in UDG(V).

Démonstration. Assume for the sake of contradiction  $ab, cd \in LHC(V)$ . Without loss of generality, let  $bc \in UDG(V)$ . By definition 7,  $ab \in RHC(V_{NBR}(a, b))$ From Lemma 3,  $\Box ab$  is clean in  $BS(V_{NBR}(a, b))$  and thus  $c \notin \Box ab$ ; likewise,  $\Box cd$ is clean in  $BS(V_{NBR}(c, d))$  and  $a \notin \Box cd$ . Under these constraints, by varying the relative position of b and d to  $\Box cd$  and  $\Box ab$  we obtain the following cases : (1)  $b \in \Box cd$  and  $d \notin \Box ab$ ; (2)  $d \in \Box ab$  and  $b \notin \Box cd$ ; (3)  $b \notin \Box cd$  and  $d \notin \Box ab$ . Obviously,  $b \in \Box cd$  and  $d \in \Box ab$  can not hold at the same time; thus this case is not in our consideration. In case (1),  $|bd| \leq |cd|$  because  $\angle cbd$  is not acute in triangle  $\Delta cbd$ . In case (2),  $|bd| \leq |ab|$  because  $\angle adb$  is not acute in  $\Delta adb$ . In these two cases,  $d \in V_{NBR}(a, b)$  and  $b \in V_{NBR}(c, d)$ , and obviously ab and cd do not appear in LHC(V) at the same time, contradicting our assumption. Case (3) has two sub-cases. Below we derive a contradiction from both of them.

Case 3.1 (Fig. 4(a)) : We first put ourselves under the condition : a would block d at u if V contained only a, d. We have  $|au| \leq |du|$  by the blocking rule. Because  $a \in V_{NBR}(c, d)$  and  $cd \in RHC(V_{NBR}(c, d))$ ,  $R_a^{dir}$  must be blocked by a vertex  $e_0$  in  $BS(V_{NBR}(c, d))$  before reaching segment dp. If  $e_0$  has a projection  $e'_0$ on dp, then by Lemma 1 we have  $|e_0e'_0| \leq |de'_0|$  and are facing the same situation as with a, and therefore the same argument can be made for  $e_0$ . By these means, we are presented a blocking chain in  $BS(V_{NBR}(c, d))$  that ends at a vertex  $e_n$  $(n \geq 0)$  that has no projection on dp. Let  $e''_i$  be the projection of  $e_i$  on  $R_a^{dir}$ . By the blocking rule and Lemma 1, we easily have  $|e_ie''_i| \leq |ae''_i| < |au| < |du|$ for  $i = 0, \ldots, n$ . Since |du| > |au|,  $e_n$  can not be around vertex d but point p. For ease of presentation, let  $e = e_n$  and  $e'' = e''_n$ , as shown in the figure. Notice  $|cr| = |pu| \leq |ee''| \leq |ae''| < |au| < |ar|$ . This implies that c is in the same situation with respect to a as a with respect to d. By the same argument, we conclude that there exits such a vertex f around w for c (like e for a).

By simple geometry, the four vertices a, b, c and d are all neighboring e if  $|su| \leq |sv|$ , and f otherwise. Without loss of generality, we consider  $|su| \leq |sv|$  since the other case is symmetric. In  $BS(V_{NBR}(a, b))$ ,  $R_e^{\overline{dir'}}$  must be blocked by a vertex  $g_0$  at a point x on segment ee''. According to the blocking rule,  $g_0$  must be located in a square area (shaded in the figure) with e as corner and with the diagonal line defined by two other corners lying on segment aw. Trivially, all points in the square are common neighbor of a, b, c and d. Since in  $BS(V_{NBR}(c, d)), g_0$  does not block  $R_e^{\overline{dir'}}$ , there must be a vertex  $g_1$  that blocks  $g_0$  at a point y on segment  $g_0x$ . This vertex  $g_1$  is again located in the square area and thus neighboring a, b, c and d. The argument can be made iteratively, alternate between  $BS(V_{NBR}(a, b)$  and  $BS(V_{NBR}(c, d))$ , giving us a set of vertices  $g_0, \ldots, g_m$  all located in the square area and neighboring a, b, c and the s

We now consider the opposite condition : d would block a if a and b were the only vertices in V. We have  $|au| \ge |du| (\ge |ds|)$  and  $|bd| < |ds| + |bs| \le$  $|au| + |bs| = |bt| \le |ab|$ , *i.e.*,  $d \in V_{NBR}(a, b)$ . Then the only situation worth investigation includes the combination of the following conditions : b would block d at s if V contained only b, d ( $|ds| \ge |bs| \ge |bv|$ ), c would block b at v if V contained only b, c ( $|bv| \ge |cv| \ge |cr|$ ), and a would block c at r if Vcontained only a, c ( $|cr| \ge |ar| \ge |au|$ ). It is because any other situation is equivalent to the previous one after vertex renaming and therefore leads to a similar contradiction. Under this circumstance, we have |au| = |ds| = |bv| =|cr| = |au| and |su| = |sv| = 0. Then either a and b or, c and d, do not have blocking relation according to the prioritized blocking policy, a contradiction.

Case 3.2 (Fig. 4(b)): As in case (3.1), we first investigate under the condition that a would block d at u if V contained only a, d. Then with respect to a, we may conclude a similar set of vertices  $e_0, \ldots, e_n \in V_{NBR}(c, d)$  in order to enable  $cd \in RHC(V_{NBR}(c, d))$ . Among them,  $e_n$  is around p. Let e be the one closest to segment bt and on the same side as p and e'' the projection of e on  $R_a^{dir}$ . In right triangle  $\Delta ee''a$ ,  $|ae|^2 = |ae''|^2 + |ee''|^2 < |au|^2 + |du|^2 = |ad|^2$ . Let j be

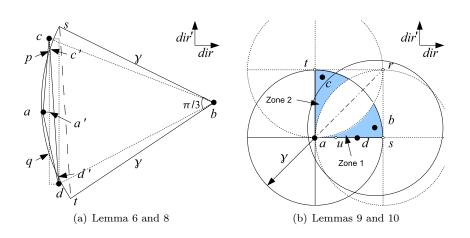


FIGURE 5 – Illustrations for Local Hypocomb analysis

the intersection point of ae and bt and k the intersection point of ee'' and bt. Trivially,  $|ek| \leq |kj|$ . In right triangle  $\Delta ekb$ ,  $|be|^2 = |ek|^2 + |kb|^2 \leq |kj|^2 + |kb|^2 \leq (|tj| + |kj| + |kb|)^2 + |at|^2 = |ab|^2$ . Hence  $e \in VNBR(a, b)$ . By the same technique we may derive a similar contradiction as in case (3.1).

Likewise, we can derive a contradiction under the condition that c would block b at v if V contained only b, c. We only remain to consider the combination of the opposites of the two conditions, where  $|au| \ge |du|$  and  $|cv| \ge |bv|$ . Observe |bt| = |au| + |sv| + |bv|, |dp| = |cv| + |at| + |du|, |ds| = |at| + |du| and |cp| = |sv|. Let  $\delta_1 = |bd|^2 - |ab|^2$  and  $\delta_2 = |bd|^2 - |cd|^2$ . In right triangle  $\Delta cpd$ ,  $|cd|^2 = |dp|^2 + |cp|^2 = (|cv| + |at| + |du|)^2 + |sv|^2$ . In right triangle  $\Delta bsd$ ,  $|bd|^2 = |bs|^2 + |ds|^2 = (|bv| + |sv|)^2 + (|at| + |du|)^2$ . In right triangle  $\Delta atb$ ,  $|ab|^2 = |at|^2 + |bt|^2 = |at|^2 + (|au| + |sv| + |bv|)^2$ . Then  $\delta_1 = |du|^2 - |au|^2 + 2|du||at| - 2|au|(|sv| + |bv|)$  and  $\delta_2 = |bv|^2 - |cv|^2 + 2|bv||sv| - 2|cv|(|at| + |du|)$ . Recall  $|du| \le |au|$  and  $|bv| \le |cv|$ . If  $|at| \le |sv| + |bv|$ , then  $\delta_1 \le 0$  (*i.e.*,  $|bd| \le |ab|$ ); otherwise, |sv| < |at| - |bv| < |at| + |du| and thus  $\delta_2 \le 0$  (*i.e.*,  $|bd| \le |cd|$ ). This implies  $bd \in UDG(V)$ . Thus current situation is equivalent to the first situation examined (after switching the name of a and d and other vertex remaining), and we may derive a contradiction similarly.

**Lemma 8.** Any two crossover edges  $ab, cd \in UDG(V)$  do not belong to LHC(V) at the same time if  $ac, ad \in UDG(V)$  and  $bc, bd \notin UDG(V)$ .

Démonstration. Clearly, cd must intersect the unit circle  $C_{\gamma}(b)$  of b as, otherwise,  $ab \notin UDG(V)$ . Let c' and d' be intersection points of cd and  $C_{\gamma}(b)$ . |cd| > |c'd'|. Then c' and d' must be on arc st of  $\pi/3$  of  $C_{\gamma}(b)$ , with chord st parallel to cd, as shown in Fig. 5(a). It is because, otherwise,  $|cd| > \gamma$  (given cd intersects ab) can not belong to UDG(V). In this case and being with the constraint  $ab \in UDG(V)$ , a must be located in the arc segment area defined by c' and d'. And, it must be located outside  $\Box cd$  so that  $cd \in RHC(V_{NBR}(c, d))$ . This additional restriction limits the location of a to be within the arc segment defined by the intersection points p and q of  $\Box cd$  and arc c'd'. In Fig. 5(a),  $\Box cd$  is shown by a dotted rectangle. The tangent of  $C_{\gamma}(b)$  at s has a  $\pi/6$  angle with st. The angle of the tangent at p therefore has an angle less than  $\pi/6$  with pq. We have  $\angle acq < \angle apq < \pi/6 < \pi/4$ . Recall  $a \in V_{NBR}(c, d)$ . In right triangle  $\Delta ca'a$ , where a' is the projection of a on cq, |aa'| < |ca'|. This implies  $R_a^{dir} \stackrel{a'}{\leftarrow} R_c^{\overline{dir'}}$  if no other vertex blocks  $R_a^{dir}$  before it reaches  $R_c^{\overline{dir'}}$ . It is possible some vertex  $m \in V_{NBR}(c, d)$  blocks a such that this blocking relation does not exist. However, in this case, m will block  $R_c^{\overline{dir'}}$  if no other vertex blocks m by Lemma 1. The same argument can be made iteratively. Since we have a finite number of vertices in  $V_{NBR}(c, d)$ , finally a vertex will block  $R_c^{\overline{dir'}}$ . And obviously this vertex must be located in either of the two squares with aa' as common edge. These two squares are between p and q due to the fact that  $\angle apq < \pi/4$ and  $\angle pqa < \pi/4$ . Thus the mutual blocking relation of c and d is broken. This finally contradicts  $cd \in RHC(V_{NBR}(c, d))$ .

#### **Theorem 8.** LHC(V) is planar.

Démonstration. Any edge in LHC(V) is also in UDG(V). For any pair of crossover edges ab and cd in UDG(V), without loss of generality, let  $ac, ad \in UDG(V)$  by Lemma 6. Then regardless the containment relations of bc and bd in UDG(V), ab and cd do not appear in LHC(V) at the same time according to Lemma 7 and 8. Thus the theorem holds.

**Lemma 9.**  $\forall dir \in T, dir' \in dir, ab, ac \in LHC(V), ab, ac \in Q_a(dir, dir') and <math>ab \neq ac, \ \nexists ad \in LHC(V) \text{ and } ad \neq ab, ac \text{ such that } ad \in Q_a(dir, dir').$ 

Démonstration. We first derive  $|bc| > \gamma$ , where  $\gamma$  is unit distance. It is because, otherwise, b and c would be in each other's closed common neighborhood with a, and in this case, by Lemma 5 at most one of ab and ac would belong to LHC(V). Then c must be located in the differential area of  $D_{\gamma}(a)$  and the  $D_{\gamma}(b)$  in Q(dir, dir'). Let s and t respectively be the intersection point of  $R_a^{dir}$  and  $R_a^{dir'}$  with  $C_{\gamma}(a)$ , as shown in Fig. 5(b). For such a residence area of c exists, b must be in one of the shaded areas, which are defined by  $C_{\gamma}(s)$  and  $C_{\gamma}(t)$ . Symmetrically, c must be in the other shaded area. For the sake of contradiction, assume  $\exists ad \in LHC(V)$ ,  $ad \neq ab, ac$ , and  $ad \in Q_a(dir, dir')$ . Then  $b \notin D_{\gamma}(d)$  and  $c \notin D_{\gamma}(d)$ . That is, vertex d must be located in the intersection area of the two shaded areas, which however does not exist.

**Lemma 10.**  $\forall ad \in LHC(V)$ , if the creation of ad is due to  $R_a^{dir} \stackrel{u}{\leftrightarrow} R_d^{\overline{dir}}$ with  $dir \in T$ , then  $\nexists ab, ac \in LHC(V)$  and  $ab \neq ac$  such that  $\exists dir' \in dir$ ,  $ab, ac \in Q_a(dir, dir')$ .

Démonstration. Assume for the sake of contradiction that such ab and ac exist. Observe Fig. 5(b), which depicts  $Q_a(dir, dir')$  in a generic way. Vertices b and c must be located separately in the two shaded areas, as we analyzed in the proof of Lemma 9. Without loss of generality, let b be in zone 1 and c in zone 2. Obviously,  $\angle uab < \pi/4$ . To ensure the blocking relation  $R_a^{dir} \stackrel{u}{\leftrightarrow} R_d^{dir}$ , we must have  $R_a^{dir} \stackrel{u'}{\leftarrow} R_b^{\overline{dir'}}$  with  $u' \in au$ . This implies  $|bu'| \ge |au'|$  and thus  $\angle uab \ge \pi/4$ . A contradiction is reached. Hence the lemma holds.

#### **Theorem 9.** $\Delta(LHC(V)) \leq 8$

*Démonstration.* It follows immediately from Lemmas 9 and 10. Lemma 9 indicates that in LHC each node has at most 2 edges in each quadrant; Lemma 10

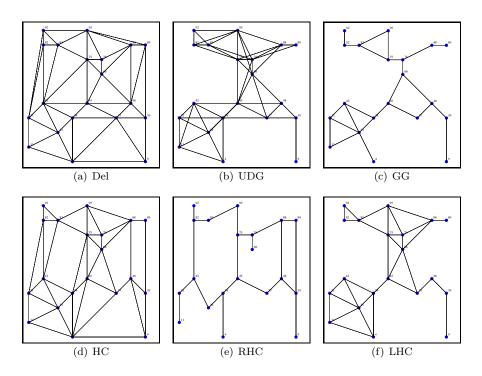


FIGURE 6 – Graphs over a same node distribution

indicates that in LHC, if a node has an axis edge, then it has at most 1 edge in each of the 2 quadrants adjacent to that edge. Thus the scenario of degree 8 is that a vertex has 2 edges in each quadrant or that it has 4 axis edges and 4 quadrant edges, one in each quadrant.  $\hfill \Box$ 

## 6 Numerical Results

We now study the average degree of Hypocomb family graphs and their impact on FACE routing [1], in comparison with Del and GG, through extensive simulation. We run simulation experiments using a custom C simulator to build these graphs over the same random node (*i.e.*, vertices) distribution. To do so, we compute a virtual  $l \times l$  grid and place n nodes at n randomly selected unique grid points. For GG and LHC computation, a UDG is generated with a properly selected unit distance to ensure connectivity. An example construction of these graphs when n = 20 and l = 10 can be found in Fig. 6. We run FACE over each graph for a randomly picked pair of source and destination. Indeed, FACE has to be run on a planar graph only, and it was supported by GG in [1]. Below we report our numerical results, which are obtained from 1000 simulation runs with l = 20 and n varying from 20 to 300.

Figure 7(b) verifies our theoretical findings about degree bound : HC has unbounded degree while the degree of RHC and LHC is bounded above by 6 and 8, respectively. Figure 7(a) shows the average degree (reflecting how sparse or dense a graph is), which as expected slowly increases with the overall number nof nodes. For RHC and LHC, it never exceeds the corresponding degree bound.

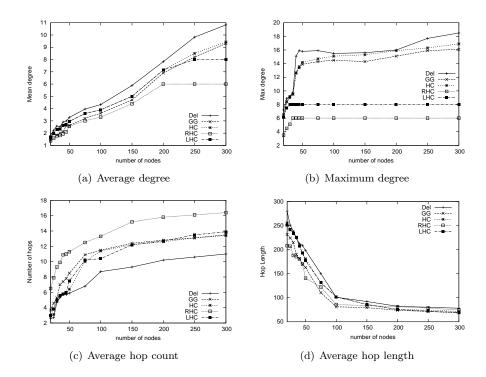


FIGURE 7 – Numerical results

We observe that their curves become flat after a turning point of n = 200, 250 respectively. Del, HC and RHC are extracted from complete graph and therefore comparable to each other. Among them Del and RHC are respectively the densest and the sparsest. GG and LHC are both local graphs and thus competitors. LHC is a bit denser than GG before the turning point (n = 250) and is increasingly sparser afterwards as GG has no degree bound. Generally speaking, the higher the average degree (*i.e.*, the denser the network), the smaller average face size, and therefore more likely to find direct paths (composed of relatively long links). This expectation is confirmed by our simulation results plotted in Fig. 7(c) and 7(d). Notice that for a dense UDG (n > 250), although GG is denser than LHC, they lead to almost the same FACE routing performance.

It is well-known that GG contains short edges and FACE routing suffers from long routing paths in a sparse UDG when GG is used for planarization. Our simulation reveals that FACE will benefit from replacing GG with LHC. In addition, note that using the long edges provided by LHC may help in saving energy when used in a ETE [3] fashion, *i.e.*, when reaching the next hop by following an energy weighted shortest path.

# 7 Conclusions

In this paper we proposed Hypocomb family graphs. We proved that they are connected planar. We also investigated their degree bound. These graphs are radically novel. They have no similarity to any existing geometric planar graph. The work opened a new direction of research. Many follow-up works are possible. From theoretical point of view, it is an interesting topic to study the spanning ratio of these graphs, for example. In Appendix B we show through a counter example that Hypocomb family graphs may not contain MST as subgraph. Under this circumstance, it is also interesting to study whether or not Hypocomb family graphs are *low-weight* graphs. A structure is called low-weight if its total edge length is within a constant factor of the total edge length of the MST [14]. Another research topic is to develop graph construction algorithms more efficient than Algorithm 1.

There are also open practical problems. In [11], we presented a localized method to construct Besh using actor nodes as creating points in wireless sensor and actor networks. Sensors constitute a connected network; actors are generally multi-hop away from each other. In the resulting Besh, edges are multi-hop routing paths composed of sensors. The idea is to simulate the ray drawing process from each actor by directional message transmission, which is in turn realized by Greedy-FACE-Greedy (GFG) routing [1]. We may construct Hypocomb and Reduced Hypocomb with minor modification to this algorithm as follows : each node where blocking happens informs the sender actors about the blocking so that the latter know about who they are blocking and whom they are blocked by. The goal is to obtain an overlay network bearing planar topology among actors so that existing communication protocols can be run directly on it to realize, for example, actor-to-actor broadcasting, any-casting and multi-casting and sensor-to-actor broadcasting and any-casting, etc., which are basic operations for actor-actor and sensor-actor coordination.

Indeed, Hypocomb and Reduced Hypocomb are promising geographic graphs for the emerging field of wireless sensor and actor networking. However, the above stated construction method does not produce exactly these graphs due to generally non-straight-line message transmission and thus inaccurate blocking relation, unless the underlaying network has a grid topology. A future research direction is thus to study and improve the performance of this construction method and eventually develop new and better distributed/localized solutions. Both Reduced Hypocomb and Local Hypocomb may be used for bluetooth scatternet formation. When Local Hypocomb is applied, in each comprising piconet there is at most one parked node. As revealed by our simulation study, Local Hypocomb is promising for localized greedy-face combined ad hoc routing [4]. Their impact, when used, on the networking process and applications (*e.g.*, data centric storage) warrants deep investigation as well.

## Références

- [1] P. Bose, P. Morin, I. Stojmenovic, and J. Urrutia. "Routing with guaranteed delivery in ad hoc wireless networks". Wireless Networks, 7(6):609-616, 2001.
- [2] P. Bose, L. Devroye, W. Evans, and D. Kirkpatrick. "On the spanning ratio of gabriel graphs and beta-skeletons". In Proc. of LATIN, 2002.
- [3] E. Elhasfi, N. Mitton, B. Pavkovic and D. Simplot-Ryl. "Energy-aware Georouting with Guaranteed Delivery in Wireless Sensor Networks with Obstacles." International Journal of Wireless Information Networks, 16(3) :142-153, 2009.
- [4] H. Frey and I. Stojmenovic. "On Delivery Guarantees of Face and Combined Greedy-Face Routing Algorithms in Ad Hoc and Sensor Networks". In Proc.

ACM MobiCom, pp. 390-401, 2006.

- [5] J. Gao, L.J. Guibas, J. Hershberger, L. Zhang, and A. Zhu. "Geometric spanner for routing in mobile networks". Proc. MobiHoc, pp. 45-55, 2001.
- [6] F. Ingelrest, N. Mitton, and D. Simplot-Ryl. "A Turnover based Adaptive HELLO Protocol for Mobile Ad Hoc and Sensor Networks". In Proc. of IEEE MASCOTS, pp. 9-14, 2007.
- [7] J.W. Jaromczyk and G.T. Toussaint. "Relative neighborhood graphs and their relatives". In Proc. of the IEEE, 80(9) : 1502-1517, 1992.
- [8] J.M. Keil and C.A. Gutwin. "Classes of graphs which approximate the complete euclidean graph". Discrete and Computational Geometry, 7 :13-28, 1992.
- [9] D.G. Kirkpatrick and J.D. Radke. "A framework for computational morphology". Computational Geometry, Elsevier, Amsterdam, 217-248, 1985.
- [10] N. Li, J.C. Hou, and L. Sha. "Design and Analysis of a MST-Based Topology Control Algorithm". In Proc. IEEE INFOCOM, 2003.
- [11] X. Li, N. Santoro, and I. Stojmenovic. "Localized Distance-Sensitive Service Discovery in Wireless Sensor and Actor Networks." IEEE Tran. on Computers, 58(9) : 1275-1288, 2009.
- [12] X.-Y. Li. "Approximate MST for UDG Locally". In Proc. of COCOON, LNCS 2697, pp. 364-373, 2003.
- [13] X.-Y. Li, G. Calinescu, P. Wan, and Yu Wang. "Localized Delaunay Triangulation with Application in Ad Hoc Wireless Networks". IEEE Tran. on Parallel and Distributed Systems, 14(10) :1035-1047, 2003.
- [14] X.-Y. Li, Y. Wang, P.-J. Wang, W.-Z. Song and O. Frieder. "Localized low weight graph and its applications in wireless ad hoc networks". In Proc. of IEEE INFOCOM, 2004.
- [15] X.-Y. Li, Y. Wang, and W. Song. "Applications of k-Local MST for Topology Control and Broadcasting in Wireless Ad Hoc Networks". IEEE Tran. on Parallel and Distributed Systems, 15(12): 1057-1069, 2004.
- [16] X.-Y. Li, I. Stojmenovic, and Y. Wang. "Partial Delaunay Triangulation and Degree Limited Localized Bluetooth Scatternet Formation". IEEE Tran. on Parallel and Distributed Systems, 15(4) :350-361, 2004.
- [17] C. Monma and S. Suri. "Transitions in geometric minimum spanning trees". In Proc. of ACM Symposium on Computational Geometry, pp.239-249,1991.
- [18] Y. Wang and X.-Y. Li. "Localized Construction of Bounded Degree Planar Spanner for Wireless Networks". Mobile Networks and Applications, 11:161-175, 2006.
- [19] A.C.C. Yao. "On constructing minimum spanning trees in k-dimensional spaces and related problems". SIAM J. on Computing, 11 :721-736, 1982.

# Appendices

# A Proof of Lemma 6

Démonstration. We prove this lemma by case study. For all  $ab, cd \in UDG(V)$ ,  $ab \neq cd$  and ab and cd intersect, there are four combinations of the containment relations of edges bc and bd to UDG(V): (1)  $bc \in UDG(V)$  and  $bd \in UDG(V)$ ; (2)  $bc \in UDG(V)$  and  $bd \notin UDG(V)$ ; (3)  $bc \notin UDG(V)$  and  $bd \in UDG(V)$ ;

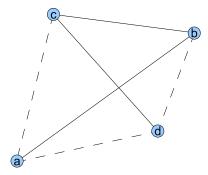


FIGURE 8 – Lemma 6 – Case 2)

(4)  $bc \notin UDG(V)$  and  $bd \notin UDG(V)$ . Case (1) is the desired result. Case (3) is equivalent to case (2) after vertex renaming. Case (2) has two sub-cases :  $ac \in UDG(V)$  and  $ac \notin UDG(V)$ . The former is equivalent to case (1) after vertex renaming. Thus we only need consider the second sub-case of case (2) and case (4).

We first prove that case (2) with the additional constraint of  $ac \notin UDG(V)$  is not possible by contradiction. Assume for the sake of contradiction it is possible, as depicted in Fig. 8. In triangle  $\Delta acd$ ,  $|ac| > \gamma \ge |cd|$ , and therefore  $\angle cda > \angle dac$ . Because  $\angle cda$  is a contained in  $\angle bda$  and  $\angle dac$  contains  $\angle dab$ , we have  $\angle bda > \angle dac$ , which in turn implies  $|bd| < |ab| < \gamma$ . A contradiction is reached.

Now we prove  $ac, ad \in UDG(V)$  in case (4) (which makes it equivalent to case (1)). Let c' and d' be the intersection points of cd and the unit circle  $C_{\gamma}(b)$ , as shown in Fig. 5(a). Because  $|c'd'| < |cd| \le \gamma$ , we know  $\angle c'bd' < \pi/3$ . In order for ab to intersect cd, a must be in the arc segment of angle  $\angle c'bd'$ , and therefore  $\angle d'ac' > \pi/2$ . Because  $\angle dac > \angle d'ac'$ , we know that cd is the longest side of  $\triangle cad$  with  $|cd| \le \gamma$  and consequently  $cb, bd \in UDG(V)$ .

## **B** Hypocomb family graphs contain no MST

Observe the complete graph in Fig. 9. The corresponding Besh and Hypocomb are shown by dashed thin lines and thick links, respectively. Because vertices a and b have no blocking relation, edge ab does not belong to Hypocomb; whereas, all the other edges do. Notice that, fixing a and b, we may translate c and d arbitrarily far to the west and east, respectively, without alerting the shown blocking relations and making ab the shortest edge in the complete graph. Since the shortest edge always belongs to MST, we conclude that MST is not necessarily part of Hypocomb. From Corollary 1, this conclusion holds for Reduced Hypocomb too. Hypocomb can be considered as a special case of Local Hypocomb, where the input UDG is a complete graph. Thus it is possible that MST is not a subgraph of Local Hypocomb.

#### Table des matières

#### 1 Introduction

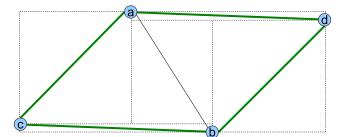


FIGURE 9 – Lack of MST

<b>2</b>	Related Work	<b>5</b>
3	Hypocomb3.1The first step : Besh3.2The second step : 'Dual' of Besh	<b>7</b> 7 12
4	Reduced Hypocomb	<b>14</b>
5	Local Hypocomb	15
6	Numerical Results	20
7	Conclusions	<b>21</b>
A	Appendices	
$\mathbf{A}$	Proof of Lemma 6	23
в	Hypocomb family graphs contain no MST	<b>24</b>



Centre de recherche INRIA Lille – Nord Europe Parc Scientifique de la Haute Borne - 40, avenue Halley - 59650 Villeneuve d'Ascq (France)

Centre de recherche INRIA Bordeaux – Sud Ouest : Domaine Universitaire - 351, cours de la Libération - 33405 Talence Cedex Centre de recherche INRIA Grenoble – Rhône-Alpes : 655, avenue de l'Europe - 38334 Montbonnot Saint-Ismier Centre de recherche INRIA Nancy – Grand Est : LORIA, Technopôle de Nancy-Brabois - Campus scientifique 615, rue du Jardin Botanique - BP 101 - 54602 Villers-lès-Nancy Cedex

Centre de recherche INRIA Paris – Rocquencourt : Domaine de Voluceau - Rocquencourt - BP 105 - 78153 Le Chesnay Cedex Centre de recherche INRIA Rennes – Bretagne Atlantique : IRISA, Campus universitaire de Beaulieu - 35042 Rennes Cedex Centre de recherche INRIA Saclay – Île-de-France : Parc Orsay Université - ZAC des Vignes : 4, rue Jacques Monod - 91893 Orsay Cedex Centre de recherche INRIA Sophia Antipolis – Méditerranée : 2004, route des Lucioles - BP 93 - 06902 Sophia Antipolis Cedex

> Éditeur INRIA - Domaine de Voluceau - Rocquencourt, BP 105 - 78153 Le Chesnay Cedex (France) http://www.inria.fr ISSN 0249-6399