

An Efficient Mechanism for Processing Top-k Queries in DHTs

Reza Akbarinia, Esther Pacitti, Patrick Valduriez

▶ To cite this version:

Reza Akbarinia, Esther Pacitti, Patrick Valduriez. An Efficient Mechanism for Processing Top-k Queries in DHTs. BDA: Bases de Données Avancées, Oct 2006, Lille, France. inria-00482363

HAL Id: inria-00482363 https://inria.hal.science/inria-00482363

Submitted on 17 Jul 2016

HAL is a multi-disciplinary open access archive for the deposit and dissemination of scientific research documents, whether they are published or not. The documents may come from teaching and research institutions in France or abroad, or from public or private research centers. L'archive ouverte pluridisciplinaire **HAL**, est destinée au dépôt et à la diffusion de documents scientifiques de niveau recherche, publiés ou non, émanant des établissements d'enseignement et de recherche français ou étrangers, des laboratoires publics ou privés.

An Efficient Mechanism for Processing Top-k Queries in DHTs¹

Reza Akbarinia

Esther Pacitti

Patrick Valduriez

Atlas team, INRIA and LINA University of Nantes, France {FirstName.LastName@univ-nantes.fr, Patrick.Valduriez@inria.fr}

Abstract

We consider the problem of top-k query processing in Distributed Hash Tables (DHTs). The most efficient approaches for top-k query processing in centralized and distributed systems are based on the Threshold Algorithm (TA) which is applicable for queries where the scoring function is monotone. However, the specific interface of DHTs, i.e. data storage and retrieval based on keys, makes it hard to develop TA-style top-k query processing algorithms. In this paper, we propose an efficient mechanism for top-k query processing in DHTs. It is widely applicable many different DHT to implementations. Although our algorithm is TAstyle, it is much more general since it supports a large set of non monotone scoring functions including linear functions. In fact, it is the first TA-style algorithm that supports linear scoring functions. We prove analytically the correctness of our algorithm. We have validated our through algorithm а combination of implementation and simulation. The results show performance. very good in terms of communication cost and response time. Keywords: DHT, Query processing, Top-k

queries.

1. Introduction

Distributed Hash Tables (DHTs), *e.g.* CAN [26], Chord [31], Tapestry [33] and Pastry [28], provide an efficient solution for data location and lookup in large-scale P2P systems. While there are significant implementation differences between DHTs, they all map a given key onto a peer *p* using a hash function and can lookup *p* efficiently, usually in O(log n) routing hops where *n* is the number of peers [12][17]. DHTs typically provide two basic operations [17][27]: *put(key, data)* stores a pair (*key, data)* in the DHT using some hash function; *get(key)* retrieves the data associated with *key* in the DHT. These operations enable supporting exactmatch queries only. Recently, much work has been devoted to supporting more complex queries on top of DHTs such as range queries [15] [17] and join queries[20]. However, efficient evaluation of more complex queries in DHTs is still an open problem.

An important kind of complex queries is topk queries. A top-k query specifies a number k of the most relevant answers desired together with a scoring function that expresses the degree of relevance (score) of the answers. Top-k queries have attracted much interest in many different areas such as network and system monitoring [2][21][9], information retrieval [22][6][30][25], multimedia databases [10][24][13][16], spatial data analysis [7][11][18], etc. The main reason for such interest is that they avoid overwhelming the user with large numbers of uninteresting answers which are resource-consuming. In a large-scale P2P system, top-k queries can be very useful [6]. For example, consider a P2P system with medical doctors who want to share some (restricted) patient data for an epidemiological study. Assume that all doctors agreed on a common Patient description in relational format. Then, one doctor may want to submit the following query over the P2P system to obtain the 10 top answers ranked by a scoring function over height and weight:

SELECT *

FROM Patient P

WHERE (P.disease = "diabetes") AND

(P.height < 170) AND (P.weight > 70) **ORDER BY** scoring-function(height, weight)

STOP AFTER 10

The scoring function specifies how closely each data item matches the conditions. For instance, in the query above, the scoring function could be (weight - (height -100)) which computes the overweight.

The most efficient approaches for top-k query processing in centralized and distributed systems

¹ Work partially funded by the ARA Massive Data of the Agence Nationale de la Recherche.

are based on the Threshold Algorithm (TA) [14][16][24]. TA is applicable for queries where the scoring function is monotone, *i.e.*, any increase in the value of the input does not decrease the value of the output. Many of the popular aggregation functions, e.g. Min, Max, Average, are monotone. However, there are many useful functions that are not monotone including most of linear functions, e.g. the function of the above example. TA works as follows. Given *m* lists of *n* objects such that each object has a local score in each list and the lists are sorted according to the local scores of their objects, TA finds k objects whose overall scores are the highest. The overall score of an object is computed based on the local scores of the object in all lists using the scoring function. TA goes down the sorted lists in parallel, one position at a time, and for each seen object, computes its overall score. This process continues until finding k objects whose overall scores are greater than a threshold which is computed based on the local score of the objects at current position.

TA-style algorithms, *i.e.* algorithms inspired from TA, are fairly well developed for top-k query processing in centralized data management systems, but much less in distributed systems such as P2P federations [23]. In particular, the specific interface of DHTs, *i.e.* data storage and retrieval based on keys, makes it hard to develop TA-style top-k query processing algorithms.

In this paper, we propose an efficient mechanism for top-k query processing in DHTs. It is widely applicable to many different DHT implementations such as CAN, Chord, Tapestry and Pastry. To the best of our knowledge, this is the first paper that addresses the problem of efficient top-k query processing in DHTs. Although our algorithm is TA-style, it is much more general than TA since it supports a large set of non monotone scoring functions including linear functions. For instance, it can support the function of the above example, i.e. (weight -(height - 100)), which is not monotone and cannot be processed by TA. In fact, our algorithm is also the first TA-style algorithm that supports linear scoring functions. We prove analytically the correctness of our algorithm. We have also validated our algorithm through a combination of implementation and simulation and the results show very good performance, in terms of communication cost and response time.

This work is done in the context of APPA (*Atlas Peer-to-Peer Architecture*) [3][4], a P2P data management system which we are building. The main objectives of APPA are scalability, availability and performance for advanced applications.

The rest of this paper is organized as follows. In Section 2, we give a precise definition of the problem based on the definition of the set of scoring functions which we support. In Section 3, we present our mechanism for storing the shared data in a DHT. In Section 4, we present our algorithm for processing top-k queries in DHTs. Section 5 describes a performance evaluation algorithm of our through implementation over a 64-node cluster and simulation using SimJava [18]. Section 6 discusses related work and Section 7 concludes.

2. Problem Definition

In this section, we first define the scoring functions that our algorithm supports. Then, we make precise our assumptions and state the problem we address in this paper.

2.1 Supported Scoring Functions

Let f be a scoring function that given values x1, x2, ..., xm for its variables X1, X2 ..., Xm returns a real number as the score of the given values. Monotonic scoring functions are defined as follows [14].

Definition 1 (Monotonic scoring function): f is monotonic if $f(x_1, x_2, ..., x_m) \leq f(x'_1, x'_2, ..., x'_m)$ whenever $x_j \leq x'_j$ for every j. In other words, increasing the value of variables does not decrease the output of the scoring function.

Monotonic scoring functions are very useful in practice. Aggregate functions such as MIN, MAX and AVERAGE are monotonic. However, there are many functions that are not monotonic, for instance $f(X_1, X_2) = X_1 - X_2$ is not monotonic, e.g. f(6, 6) > f(7, 8). In fact, no linear function is monotonic unless the quotient of all variables is positive.

Our solution supports a set of scoring functions, which we denote as IOD-EV, and which is a super set of monotonic scoring functions. To define IOD-EV functions, we need the two following definitions.

Definition 2 (Increasing wrt variable X_i): A scoring function f is increasing wrt variable X_i if $f(x_1, x_2,..., x_{i-1}, x_i, x_{i+1},..., x_m) \leq f(x_1, x_2,..., x_{i-1}, x'_i, x_{i+1},..., x_m)$ whenever $x_i \leq x'_i$. In other words,

increasing the value of variable X_i <u>does not</u> <u>decrease</u> the output of the scoring function.

Definition 3 (Decreasing wrt variable X_i): A scoring function f is decreasing wrt variable X_i , if $f(x_1, x_2,..., x_{i-1}, x_i, x_{i+1},..., x_m) \ge f(x_1, x_2,..., x_{i-1}, x'_i, x_{i+1},..., x_m)$ whenever $x_i \le x'_i$. In other words, increasing the value of variable X_i <u>does not increase</u> the output of the scoring function.

For example the function $f(X_1, X_2) = X_1 - X_2$ is increasing wrt X_1 and decreasing wrt X_2 . Now we can define IOD-EV scoring functions.

Definition 4 (Increasing Or Decreasing wrt Each Variable (IOD-EV)): A scoring function fis IOD-EV if for each variable X_i , f is increasing wrt X_i or decreasing wrt X_i .

For example, the functions $f(X_1, X_2) = X_1 - X_2$ and $f(X_1, X_2) = (X_1)^3 - (X_2)^3$ are IOD-EV. The set of monotonic scoring functions is a subset of IOD-EV functions as shown below.

Lemma 1: Every monotonic scoring function is *IOD-EV*.

Proof: A monotonic scoring function is increasing wrt every variable, thus it is *IOD-EV*. \Box

The linear functions are also IOD-EV as demonstrated below.

Lemma 2: Every linear function is IOD-EV.

Proof: A linear function can be written as $f(X_1, X_2, ..., X_m) = a_0 + a_1X_1 + a_2X_2 + ... + a_mX_m$ where $a_0, a_1, ..., a_m$ are constant values. For each variable X_i if its quotient a_i is positive then f is increasing wrt X_i , otherwise it is decreasing wrt X_i . Thus, all linear functions are IOD-EV. \Box

2.2 Problem Statement

In this paper, we assume relational data, i.e. tuples. For simplicity, we assume top-k queries with no join operation. We also assume that the scoring function specified in the query is IOD-EV. Our objective is to find the *k* highest scored tuples from the tuples that are stored in the DHT and satisfy *Q*'s conditions. Formally, let *Q* be a top-k query issued at some peer, and *T* be the set of tuples that are stored in the DHT and satisfy the qualification of *Q*. Let sc(t) be the scoring function that is specified in *Q* and determines the score of a given tuple $t \in T$. Our goal is to find efficiently the set $T_{tk} \subseteq T$ such that: $|T_{tk}| = k$ and $\forall t_1 \in T_{tk} \forall t_2 \in (T - T_{tk})$ we have $sc(t_1) \ge sc(t_2)$.

3. Data Storage Mechanism

In this section, we propose our mechanism for storing relational data in the DHT. This mechanism not only provides good support for exact-match queries, it also enables efficient execution of our top-k query processing algorithm.

Our data storage mechanism relies on a Persistent Data Management service (PDM) [4][4] which provides high availability for (key, data) pairs stored in the DHT. The PDM service provides: a put(key, data) operation that replicates a (key, data) pair at several peers using several hash functions, and a get(key) operation that retrieves one of the available replicas of a data that is stored with key in the DHT. Using PDM, even with high churn of peers, we have a very high chance to retrieve data from the DHT. In the rest of this paper, the key used for storing a data in the DHT is called the *storage key* of that data.

In our data storage mechanism, peers store their relational data in the DHT with two complementary methods: tuple storage and attribute-value storage.

3.1 Tuple Storage

With the tuple storage method, each tuple of a relation is entirely stored in the DHT using its tuple identifier (e.g. its primary key) as the storage key. This enables looking up a tuple by its identifier. Let R be a relation name and A be the set of its attributes. Let *T* be the set of tuples of R and id(t) be a function that denotes the identifier of a tuple $t \in T$. Let *h* be a hash function that hashes its inputs into a DHT key, *i.e.* a number which can be mapped by the DHT onto a peer. For storing relation R, each tuple $t \in T$ is entirely stored in the DHT where the storage key is h(R, id(t)), *i.e.* the hash of the relation name and the tuple identifier. In other word, for storing *R*, the following instructions are done (see Figure 1): $\forall t \in T$, $put(h(R, id(t)), \{t\})$

Hereafter, we denote h(R, id(t)) by $ts_key(t)$ and call it *tuple storage key*.

3.2 Attribute Value Storage

The attribute-value storage method enables answering exact-match queries. In addition to tuple storage, the attributes that may appear in a query's "where" clause, are stored individually in the DHT, like in database secondary indexes.

```
Function Relation_Storage(R, A, T, A_{av})//stores the tuples of a relation in the DHT
 /* arguments description
      R : relation name
      A : set of R's attributes
      T : set of R' s tupples
      A_{av} : set of R's attributes which are stored by attribute-value storage
*/
Begin
   for each t \in T do
   begin
      ts_key := h(R, id(t)); // id : function that returns the tuple's identifier
                            // h: hash function that hashes its inputs to a DHT key
      ts_value := t;
      PDM.put(ts_key, ts_value);
                                    // tuple storage
      for each a \in A_{au} do
      begin
         v := val(t, a); // val: returns the value of attribute a in tuple t
         d := sd(a, v); // sd: returns the sub-domain of
                        // attribute a to which value v belongs.
         avs_key := h(R, a, lb(d));//lb: returns the lower bound of
                                    //
                                          a given sub-domain
         avs_value := {val(t, a)} \cup {ts_key};
         PDM.put(avs_key, avs_value); // attribute-value storage
      end;
   end;
end;
```

Figure 1. Storing a relation in the DHT

These attributes include those used in equality predicates or passed as arguments to the scoring function. Let $A_{av} \in A$ be the set of *R*'s attributes which are stored using attribute-value storage. Let val(t, a) be a function that returns the value of an attribute *a* in a tuple *t*. With attribute-value storage, for every $t \in T$ and for each $a \in A_{av}$ we store in the DHT a set containing val(t, a) and $ts_key(t)$ (see Figure 1). The reason, for which upon attribute-value storage we store $ts_key(t)$, is that it enables us to retrieve the entire tuple after retrieving one of its values which are stored through attribute-value storage.

The storage key used for attribute-value storage, denoted by *avs_key* and called *attribute-value storage key*, is determined in such a way that, for the values of an attribute that are relatively "close", *avs_key* is the same.

To determine avs_key , we use the concept of domain partitioning. Consider an attribute $a \in A_{av}$ and let D_a be its domain of values. Assume there is a total order < on D_a , e.g. D_a is numeric, string, date, etc. We partition D_a into *n* nonempty sub-domains $d_1, d_2, ..., d_n$ such that their union is equal to D_a , the intersection of any two different sub-domains is empty, and for each $v_1 \in d_i$ and $v_2 \in d_j$, if i < j then we have $v_1 < v_2$. For example, attribute "weight", whose domain is [0..200] in kilograms, can be partitioned into 40 subdomains [0..5), [5..10), ..., [190..195), [195..200]. The lower bound of each sub-domain *d* is denoted by lb(d). Given a value *v*, the subdomain to which *v* belongs is denoted by sd(a, v). The number of sub-domains of an attribute and the lower bound of each sub-domain are known to all peers of the DHT. Therefore, given an attribute *a* and a value *v*, any peer can locally compute sd(a, v).

Using domain partitioning, the attribute-value storage key, i.e. avs_key , can be computed as follows. Let *R* be a relation name, $a \in A_{av}$ be an attribute, and *v* be a value of *a*, the attribute-value storage key for storing *v* in the DHT is h(R, a, lb(sd(a, v))), *i.e.* the hash of the relation name, attribute name and the lower bound of the sub-domain to which *v* belongs. Thus, for the values of an attribute that belong to the same sub-domain, avs_key is the same key, so those values are stored at the same peer.

Partitioning the domain of an attribute allows us to store the attribute values which belong to the same sub-domain at the same peer. The partitioning can be done by the designers of the DHT application or by the owners of the relations at schema mapping time.

However, the partitioning method used should also avoid attribute storage skew, *i.e.* skewed distribution of attribute values within sub-domains, which may yield load unbalancing among peers. For instance, simply dividing the domain into n equal-width sub-domains, as we did for attribute "weight" above, may yield attribute storage skew, *e.g.* with a much larger partition for the weight sub-domains between 60 and 80.

If at partitioning time, we have histogrambased information that describe the distribution of the values of an attribute, we can do a better partitioning such that the values be uniformly distributed within the sub-domains. Formally, let $p_a(v)$ be the probability density function that describes the probability that attribute *a* takes a value equal to *v*. To obtain a uniform partitioning, we choose the lower bound of subdomains $d_1, d_2, ..., d_n$ such that:

$$\int_{lb(d_i)}^{lb(d_{i+1})} p_a(v) dv = \frac{1}{n} \quad \text{for } 1 \le i \le n-1 \quad (1)$$

By these *n*-1 equations, the sub-domains are constrained to have the same density of values. We know that the lower bound of d_1 is equal to the lower bound of D_a , so $lb(d_1)$ is determined. Thus, we have *n*-1 equations with *n*-1 variables, i.e. $lb(d_2),..., lb(d_n)$, and by solving the equations we can determine the value of $lb(d_2),..., lb(d_n)$.

The partitioning of an attribute's domain must be done before storing any value of the attribute in the DHT. After storing some attribute values in the DHT, it is no longer allowed to modify the number of sub-domains and their lower bounds since any modification may result in losing the ability to retrieve the stored attribute values, *i.e.* it may result in a new storage key for an stored attribute value which is different from the storage key by which the attribute value has been stored in the DHT.

4. Top-k Query Processing

In this section, we propose *DHTop*, an algorithm for processing top-k queries in DHTs. We first present an overview of the algorithm, and then describe its phases in more details. Then, we prove its correctness. Finally, we present two optimizing strategies to further reduce the response time and communication cost of DHTop.

4.1 Algorithm Overview

DHTop works as follows. Let *scoring attributes* be the attributes that are passed to the scoring function as arguments. For each scoring

attribute, DHTop retrieves their values in parallel, one by one in order of their positive impact on the scoring function. Thus, the values for which the scoring function is higher are retrieved first. For each value retrieved, DHTop retrieves the entire tuple and computes the score of the tuple. The retrieval of attribute values continues until retrieving k tuples whose scores are greater than a threshold which is computed based on the last retrieved values using the scoring function. The threshold value is computed as in the TA algorithm.

To retrieve the values of the scoring attributes, DHTop proceeds as follows. For each scoring attribute, it creates a list of the attribute's sub-domains, and orders them according to their positive impact on the scoring function, *i.e.* the sub-domains for which the scoring function is higher are at the beginning of the list. Then, starting from the head of the list, DHTop selects a sub-domain and requests the peer responsible for it to return the stored attribute values, one by one, in order of their positive impact on the scoring function. If the values which are stored at the first sub-domain of the list are not sufficient for finding the k top tuples, DHTop selects the second sub-domain, and requests its responsible to return its stored values. This process continues until finding k tuples whose scores are greater than the threshold.

Let Q be a given top-k query, f be its scoring function, A_{sf} be the set of scoring attributes, and p_{int} be the peer at which Q is issued. We assume that f is IOD-EV. DHTop starts at p_{int} and proceeds in four phases: (1) Prepare lists of candidate sub-domains; (2) Retrieve candidate attribute values; (3) Retrieve candidate tuples; and (4) Check the end condition.

4.2 Prepare Lists of Candidate Subdomains

In this phase, for each scoring attribute, p_{int} prepares a list of sub-domains and orders them according to their positive impact on the scoring function. These lists are used in the next phase for retrieving the values of scoring attributes. This phase proceeds as follows. For each attribute $\alpha \in A_{sf}$, p_{int} creates a *Candidate sub-Domain List*, denoted by CDL_{α} , and performs the following steps:

Step 1: Initialization. p_{int} initializes CDL_{α} to contain all α 's sub-domains.

Step 2: Removing useless sub-domains. In this step, p_{int} removes from CDL_{α} the sub-domains of which no member can satisfy Q's conditions. Without loss of generality, assume that Q is in conjunctive normal form. Depending on Q's conditions, many of the sub-domains involved in CDL_{α} may be removed from it. In particular, this is true when some of Q's conditions are the following:

- **Bound Conditions**. These are the conditions that limit the attribute α to be lower or greater than a constant value, *e.g.* the condition $\alpha < u$ where *u* is a constant. For each bound condition on α , p_{int} removes from CDL_{α} the sub-domains that are excluded by the bound condition. For example, for the condition $\alpha < u$, p_{int} removes from CDL_{α} each sub-domain *d* such that lb(d) > u.
- **Point Conditions**. These are the conditions that enforce the attribute α to be equal to a constant, *e.g.* $\alpha = u$. For a point condition on α , p_{int} removes from CDL_{α} all its sub-domains except the sub-domain to which the constant value belongs.

Step 3: Ordering candidate sub-domains. If the scoring function *f* is increasing wrt α then p_{int} sorts CDL_{α} in descending order of the lower bound of its involved sub-domains. Otherwise, it sorts CDL_{α} in ascending order. Let $CDL_{\alpha}[i]$ denote the *i*th sub-domain of CDL_{α} . At the end of this step, CDL_{α} is as follows. If *f* is increasing wrt α then $lb(CDL_{\alpha}[i-1]) \ge lb(CDL_{\alpha}[i])$ whenever i>1. And if *f* is decreasing wrt α then $lb(CDL_{\alpha}[i-1]) \le lb(CDL_{\alpha}[i])$ whenever i>1.

4.3 Retrieve Candidate Attribute Values

The objective of this phase is to retrieve the stored values of the scoring attributes, in order of their positive impact on the scoring function.

In this phase, for each attribute $\alpha \in A_{sf}$ in parallel, p_{int} performs as follows. It sends Q and α to the peer, say p, that is responsible for storing the values of the first sub-domain of CDL_{α} , and requests it to return the values of α that are stored at p. The values are returned in order of their positive impact on the scoring function. If the values that p returns to p_{int} are not sufficient for determining the k top tuples, p_{int} sends Q and α to the responsible of the second sub-domain of CDL_{α} . This process continues until the end condition holds and the algorithm ends. The details of the actions, which are done by p after receiving the request of p_{int} , are as follows. Let V_{α} be the list of all values of the attribute α that are stored at p, it creates a *Candidate Attribute Value List* for α , denoted by $CAVL_{\alpha}$ and performs the following steps:

Step 1: Initialization. *p* initializes $CAVL_{\alpha}$ to contain all values involved in V_{α} .

Step 2: Removing useless sub-domains. *p* removes from $CAVL_{\alpha}$ the values that are excluded by *Q*'s conditions, in particular bound and point conditions similar to Step 2 in the previous phase.

Step 3: Ordering candidate values. If the scoring function *f* is increasing wrt α then *p* sorts $CAVL_{\alpha}$ in descending order. Otherwise, it sorts it in ascending order.

Step 4: Sending the candidate values to p_{int} sequentially. In this step, p starts sending the values involved in $CAVL_{\alpha}$ to p_{int} , one by one, and from the head of $CAVL_{\alpha}$ to its end, until arriving at the end of $CAVL_{\alpha}$ or receiving the "end" message from p_{int} . Along with each value, its tuple storage key (*i.e.* ts_key) which is stored with the value upon attribute-value storage (see Section 3.2), and its index in $CAVL_{\alpha}$ are also sent to p_{int} .

It is needed that p_{int} receives the values sent by p in their sending sequence. For this, when p_{int} receives a value v, it compares its index, say i, with the index of the last received value, say j. If i=j+1 then it considers v as a *retrieved attribute value*, otherwise it discards v and asks pto send the values from the index j+1.

4.4 Retrieve Candidate Tuples

The objective of this phase is to retrieve the tuple of each retrieved attribute value, compute the tuple's score, and keep it if its score is one of the k highest scores yet computed.

After retrieving each attribute value v, p_{int} retrieves the tuple which v belongs to, say t, using $ts_key(t)$ which is received along with v. If t does not satisfy Q's conditions, p_{int} discards it. Otherwise it computes the score of t using the scoring function f. If this score is one of the k highest scores p_{int} has yet computed, it adds t to the set Y (which has been initialized to empty). If /Y > k then it removes from Y the tuple with the lowest score.

4.5 Check the End Condition

The objective of this phase, which is done by p_{int} after retrieving each attribute value and its tuple, is to check whether there are at least *k* tuples (among the retrieved tuples) whose scores are greater than the threshold. If yes, the algorithm ends, otherwise it continues.

For each attribute $a_i \in A_{sf}$ let v_i be the last value received for a_i , we define the threshold δ to be $f(v_1, v_2, ..., v_m)$. After retrieving each attribute value and its tuple, p_{int} computes δ . If /Y/=kand the score of all tuples involved in Y is at least δ , then the end condition holds. In this case, for each attribute $a_i \in A_{sf}$, p_{int} sends an "end" message to the peer that is sending the stored values of a_i to p_{int} . Then, the algorithm ends and the output is the set of tuples involved in Y.

4.6 Correctness

Let us now prove the correctness of the DHTop algorithm. For this, we prove the following lemma which will be used in the proof of Theorem 1.

Lemma 3: Let f be an IOD-EV scoring function, v_i and v'_i be two stored values for an scoring attribute a_i such that v_i is retrieved by DHTop, and v'_i is retrieved after v_i or it is not retrieved by DHTop, then we have $f(x_1, x_2,..., x_{i-1},$ $v'_{i_b} x_{i+1},..., x_m) \leq f(x_1, x_2,..., x_{i-1}, v_{i_b} x_{i+1},..., x_m)$ for any value x_j , $1 \leq j \leq m$ and $j \neq i$.

Proof: With respect to the possible values v_i and v'_i , there are two cases to consider. In the first case, v_i and v'_i belong to two different subdomains, e.g. d_1 and d_2 respectively. Thus, d_1 is before d_2 in CDL_{ai} . If f is increasing wrt a_i , then considering Step 3 of the first phase of the algorithm, we have $lb(d_1) \ge lb(d_2)$. Thus, we have $v_i \ge v'_i$ and since *f* is increasing wrt a_i , we have $f(x_1, x_2, ..., x_{i-1}, v'_i, x_{i+1}, ..., x_m) \le f(x_1, x_2, ..., x_m)$ $x_{i-1}, v_i, x_{i+1}, \dots, x_m$). Now, if f is decreasing wrt a_i , then considering Step 3 of the first phase of the algorithm, we have $lb(d_1) \leq lb(d_2)$. Thus $v_i \leq v'_i$ and since f is decreasing wrt a_i , we have $f(x_i)$ $x_2,..., x_{i-1}, v'_i, x_{i+1},..., x_m) \leq f(x_1, x_2,..., x_{i-1}, v_i)$ x_{i+1}, \ldots, x_m). The second case is when v_i and v'_i belong to the same sub-domain. It is obvious that v_i is before v'_i in CAVL_{ai}. If f is increasing wrt a_i , then considering Step 3 of the second phase of the algorithm, we have $v_i \ge v'_i$ and thus $f(x_1, x_2, ..., y_i)$ $x_{i-1}, v'_i, x_{i+1}, \dots, x_m) \leq f(x_1, x_2, \dots, x_{i-1}, v_i, x_{i+1}, \dots, x_m)$ x_m). If *f* is decreasing wrt a_i , we have $v_i \leq v'_i$ and thus $f(x_1, x_2, ..., x_{i-1}, v'_i, x_{i+1}, ..., x_m) \leq f(x_1, x_2, ..., x_m)$ $x_{i-1}, v_i, x_{i+1}, ..., x_m$). \Box

Now, the following theorem provides the correctness of our algorithm.

Theorem 1: If f is an IOD-EV scoring function, then DHTop finds the k top tuples correctly.

Proof: the proof is done by contradiction. Let *Y* be the set of *k* top tuples obtained by DHTop, and t' be the tuple in Y whose score is the lowest. We assume there is a tuple $t'' \notin Y$ such that its score is greater than t', and we show that this assumption yields to a contradiction. Let a_1 , a_2 , ..., a_m be the scoring attributes. Let $v_1, v_2, ..., v_m$ be the last values, *i.e.* before ending the algorithm, retrieved respectively for attributes a_1 , a_2, \ldots, a_m . Let v'_1, v'_2, \ldots, v'_m be the values of the attributes $a_1, a_2, ..., a_m$ in t', respectively. Let v''_1 , v''_2, \ldots, v''_m be the value of attributes a_1, a_2, \ldots, a_m in t'', respectively. Since t'' is not in Y, it was not retrieved during the execution of our algorithm. Thus, none of its values, *i.e.* v''_{l} , v''_{2} , ..., v''_{m} , was retrieved by p_{int} , because if the value of any attribute of a tuple was retrieved, the entire tuple would have been retrieved by the algorithm. By applying Lemma 3 on attribute a_1 we have $f(v_1,$ $v_2, ..., v_m \ge f(v''_1, v_2, ..., v_m)$. By applying the Lemma 3 on attribute a_2 , we have $f(v''_1, v_2, v_3,..., v_n)$ v_m) $\geq f(v''_1, v''_2, v_3, ..., v_m)$. By continuing the application of Lemma 3 on attributes a_3, \ldots, a_m , we have $f(v_1, v_2, ..., v_m) \ge f(v''_1, v_2, ..., v_m) \ge f(v''_1, v_2, ..., v_m)$ $v''_{2}, ..., v_{m} \ge ... \ge f(v''_{1}, v''_{2}, ..., v''_{m-1}, v_{m}) \ge f(v''_{1}, v_{m})$ $v''_{2}, ..., v''_{m-1}, v''_{m}$). Therefore, we have $f(v_{1}, v_{2}, v_{2}$..., v_m) $\geq f(v''_1, v''_2, ..., v''_m)$. According to the end condition of the algorithm, we have $f(v'_1, v'_2, ...,$ $v'_m \ge f(v_1, v_2, \dots, v_m)$, and by comparing this inequality with the former one, we have $f(v'_1, v'_2, v'_2)$..., $v'_m \ge f(v''_1, v''_2, ..., v''_m)$. In other words, the score of tuple t' is greater than that of t'', which yields to a contradiction. \Box

4.7 Optimizing Strategies

We can further reduce response time and communication cost of DHTop. For this, we propose two simple optimizing strategies: batch retrieval of attribute values and retrieving each tuple at most once.

Batch retrieval of attribute values (BRAV). In Step 4 of Phase 2, the values of the scoring attributes are returned to p_{int} one by one, *i.e.* each value in a message. Since each message has its own overhead, *e.g.* latency, returning only one value per message is very costly. To reduce such overhead, we can modify Step 4 of Phase 2 so that the peer *p*, which is responsible for storing the values of a sub-domain, sends the attribute values to p_{int} in a batch fashion, *e.g. k* values per message. In Section 5, we perform some experiments to study the effect of the number of values, which are sent per message, on response time.

Retrieving each tuple at most once (RTO). In the basic form of DHTop, after retrieving each value of a scoring attribute, the entire tuple of that value is retrieved. Since there may be several scoring attributes, a tuple may be retrieved several times. However, after the first retrieval of the tuple and comparing its score with the k highest scores, there is no need to retrieve it again because either the tuple is in the set Y or its score cannot be one of the k highest scores. Thus, to optimize our algorithm, we can change Phase 3 as follows. p_{int} maintains a list of ts_key of the tuples which have yet been retrieved. Before retrieving a tuple t, p_{int} checks the existence of $ts_key(t)$ in the list. If it is not in the list then p_{int} appends $ts_key(t)$ to the list, and Phase 3 proceeds as described before, *i.e.* p_{int} retrieves the tuple, computes its score, etc. Otherwise, p_{int} does nothing, *i.e.* it does not retrieve the tuple.

5. Performance Evaluation

We evaluated the performance of DHTop through implementation and simulation. The implementation over a 64-node cluster was useful to validate DHTop and calibrate our simulator. The simulator allows us to study scale up to high numbers of peers (up to 10,000 peers).

The rest of this section is organized as follows. In Section 5.1, we describe our experimental and simulation setup, and the algorithms used for comparison. In Section 5.2, we first report experimental results using the implementation of four versions of our algorithm on a 64-node cluster, and then we present simulation results on performance by increasing the number of peers up to 10,000. In Sections 5.3, we evaluate the effect of the number of requested tuples, i.e. k, on performance. In Section 5.4, we vary the number of sub-domains to which an attributes domain is partitioned, and we investigate its effect on performance. In Section 5.5, we study the effect of data distribution on performance. In Section 5.6, we study the effect of the number of retrieved attribute values per message on the performance of the BRAV optimization.

5.1 Experimental and Simulation Setup

Our implementation is based on Chord [31] which is a simple and efficient DHT. Chord's lookup mechanism is provably robust in the face of frequent node failures and re-joins, and it can answer queries even if the system is continuously changing. We implemented PDM as a service on top of Chord which we also implemented. We also implemented our storage mechanism on top of Chord using PDM.

We tested our algorithms over a cluster of 64 nodes connected by a 1-Gbps network, that of the Paris team at IRISA². Each node has 2 Intel Xeon 2.4 GHz processors, and runs the Linux operating system. We make each node act as a peer in the DHT.

To study the scalability of our algorithm far beyond 64 peers, we implemented a simulator using SimJava [19]. To simulate a peer, we use a SimJava entity that performs all tasks that must be done by a peer for executing DHTop. We assign a delay to communication ports to simulate the delay for sending a message between two peers in a real P2P system. Since the results gained from the simulator were similar to those gained from the implementation over the cluster, for most of our tests we only report simulation results.

Our default settings for different experimental parameters are shown in Table 1. Most of theses settings are the same as in [10]. In our tests, we use a synthetically generated relation with six attributes a_i , $1 \le i \le 6$ and the domain of the attributes is numeric. The default number of tuples of the relation is 10,000 and they are randomly generated in two different ways: (1) Uniform data set, and (2) Gaussian data set. With (1), the values of attributes are independent of each other, and the distribution of the values of each attribute is uniform. This is our default setting. With (2), the values of different attributes are independent of each other, and the values for each attribute are generated via overlapping multidimensional Gaussian belles [32].

In our tests, the top-k query Q is delivered to a randomly selected peer. The selectivity of Qover the generated data is 10% and the scoring function specified in Q is the linear function $f(a_1, a_2, a_3, a_4, a_5, a_6) = a_1 - 2a_2 + 3a_3 - 4a_4 + 5a_5 - 6a_6$. Typically, users are interested in a small

² http://www.irisa.fr/paris/General/cluster.htm.

number of top answers, thus we set k=10. In our storage mechanism, the domain of each attribute is uniformly partitioned into n sub-domains and the default value for n is 100.

The network parameters of the simulator are shown in Table 2. We use parameter values which are typical of P2P systems [29]. The latency between any two peers is a normally distributed random number with a mean of 200 (ms). The bandwidth between peers is also a random number with normal distribution with a mean of 56 (kbps). The simulator allows us to perform tests up to 10,000 peers, after which the simulation data no longer fit in RAM and makes our tests difficult. This is quite sufficient for our tests.

Table 1. Default setting of experimental parameters

Parameter	Default values
Number of tuples	10,000
K	10
Number of attributes	6
Data set	Uniform
Data selectivity	10 %
Number of attribute's sub-domains	100

Default values
Normally distributed random,
Mean = 56 Kbps, Variance =
32
Normally distributed random,
Mean = 200 ms , Variance = 50
10,000 peers

To evaluate the performance of our algorithm, we measure the following metrics. 1) Response time: the time elapsed between the delivery of Q to p_{int} and the end of the algorithm. 2) Communication cost: the total number of bytes which are transferred over the network for executing DHTop. The communication cost includes the bytes transferred for retrieving attribute values and tuples, and those used for looking up the responsibles of the keys by the DHT.

We tested and compared four versions of our algorithm as follows. The first version, which we denote by *DHTop-Basic*, is the basic form of DHTop without our optimizations. The second version, denoted by *DHTop-RTO*, uses the RTO optimization, *i.e.* each tuple is retrieved at most once. The third version, denoted by *DHTop-BRAV*, uses the BRAV optimization, *i.e.* retrieves the attribute values in a batch fashion.

The default number of values, which are retrieved per message, is 10. The fourth version, denoted by *DHTop-RTO+BRAV*, uses both ROT and BRAV optimizations.

5.2 Scale up

In this section, we investigate the scalability of our four algorithms. We use both our implementation and our simulator to study the response time and communication cost while varying the number of peers.

Using our implementation over the cluster, we ran experiments to study how response time increases with the addition of peers. Figure 2 shows the response time of the four versions of DHTop with the addition of peers up to 64. In all four algorithms, the response time grows logarithmically with the number of peers. Since DHTop-RTO retrieves each tuple at most once, its response time is better than that of DHTop-Basic. However, the number of tuples, which DHTop-Basic retrieves more than once, is not high. Thus, there is not a significant difference between the response time of DHTop-Basic and DHTop-RTO. The response time of DHTop-BRAV is much better than that of DHTop-Basic because it retrieves the attribute values in a batch fashion. This reduces the number of sequential messages that are needed for retrieving attribute values, yielding a significant reduction in response time.

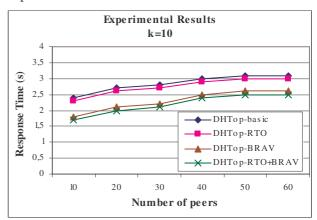


Figure 2. Response time vs. number of peers

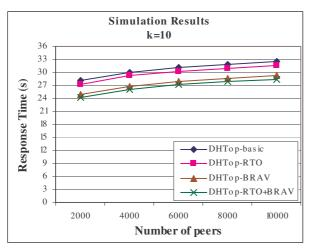


Figure 3. Response time vs. number of peers

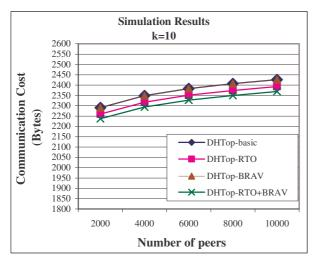


Figure 4. Communication cost vs. number of peers

Using simulation, Figure 3 shows the response times of the four algorithms with the number of peers increasing up to 10000 and the other parameters set as in Table 1 and Table 2. Overall, the experimental results correspond qualitatively with the simulation results. However, we observed that the response time gained from our experiments over the cluster is slightly better than that of simulation, simply because of faster communication in the cluster.

We also tested the communication cost of our four algorithms. Using the simulator, Figure 4 depicts the number of bytes with increasing numbers of peers up to 10,000, with the other parameters set as in Table 1 and Table 2. The communication cost increases logarithmically with the number of peers. The communication cost of DHTop-Basic is the same as DHTop-BRAV, and thus not visible in Figure 4.

5.3 Effect of *k*

In this section, we study the effect of k, *i.e.* the number of top tuples requested, on response time. Figures 5 and 6 show how the response time and communication cost respectively increase with k, using our simulator with the other parameters set as in Table 1 and Table 2.

As expected, the response time and communication cost of our algorithm increases with k because more tuples and attribute values are needed to be retrieved in order to obtain k top tuples. However, the increase is very small. For instance, if we increase k from 5 to 50, *i.e.* by 900%, the response time of DHTop-RTO+BRAV increases from 27s to 32s, *i.e.* by only 18%.

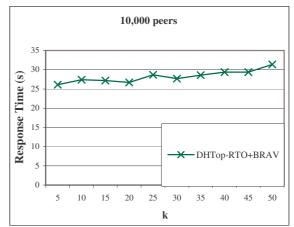


Figure 5. Response time vs. k

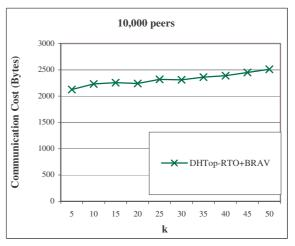


Figure 6. Communication cost vs. k

5.4 Effect of the Number of Sub-domains

In our storage mechanism, the domain of each attribute is partitioned into n sub-domains. Upon attribute-value storage, the values that belong to the same sub-domain are stored at the same peer

(see Section 3.2). In the previous tests, the value of n was 100. In this section, we vary n and investigate its effect on response time and communication cost.

Figure 7 and 8 respectively show how response time and communication cost evolve while increasing the number of attribute's subdomains, with the other parameters set as in Table 1 and Table 2. The results show that n has a very small impact on performance of our algorithm. Increasing n increases the number of peers that are responsible for maintaining the values of an attribute, so the number of values stored at each peer decreases. Consequently, in Phase 2 of our algorithm, more peers are looked up and contacted, and this increases slightly the response time and communication cost of the algorithms.

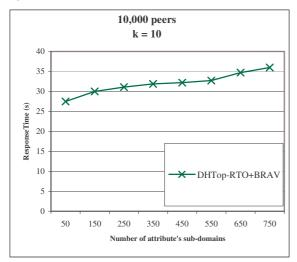


Figure 7. Response time vs. number of attribute's sub-domains

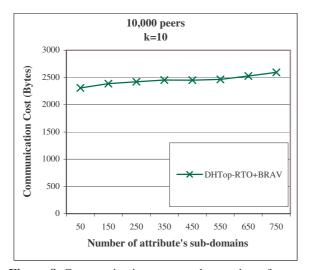


Figure 8. Communication cost vs. the number of attribute's sub-domains

5.5 Effect of Data Distribution

In this section, we investigate the response time of our algorithm over two Uniform and Guassian data sets that we have generated synthetically, as described in Section 5.1.

Using our simulator, Figure 9 shows the response time of our four algorithms over Uniform and Guassian data sets, with the other parameters set as in Table 1 and 2. The response time of all four algorithms over the Guassian data set is much better than their response time over the Uniform data set. The reason stems from that, in the Guassian distribution, a high percentage of generated values are around the mean value and a very small percentage of the values are in the extremes, *i.e.* more than 95% of generated values are between λ -2 δ and λ +2 δ where λ is the mean value and δ is the standard deviation. This characteristic of the Guassian distribution makes the end condition of DHTop hold sooner over the Guassian data set than over the Uniform data set.

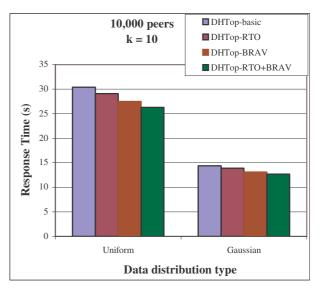


Figure 9. Response time over uniform and Guassian data sets

5.6 Effect of Batch Retrieval of Attribute Values

In this section, we study the effect of the number of retrieved attribute values per message on the BRAV optimization. In the previous tests, this number was 10. In this section, we vary this number and study its effect on response time.

Using our simulator, Figure 10 shows the response time of DHTop-BRAV while increasing the number of attribute values retrieved per message, and the other parameters

set as in Table 1 and Table 2. The best response time is for the case where peers send all their stored values to p_{int} . In our tests, the number of attribute values, which are stored at each peer, is not very high. Should this number be very high, having each peer send all its attribute values to p_{int} would cause useless values to be sent, as the algorithm would end before using them. In this case, to avoid wasting network bandwidth, it is better to send in each message only a part of the attribute values, *e.g.* at most 10*k attribute values per message.

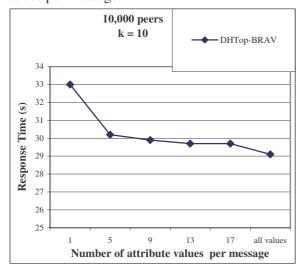


Figure 10. Response time vs. number of attribute values sent per message

6. Related Work

Efficient processing of top-k queries is both an important and hard problem that has received recently much attention. The most efficient algorithms are based on the TA algorithm [14][16][24]. We have briefly introduced the TA algorithm in Section 1, initially designed for centralized systems.

Several TA-style algorithms have been proposed for distributed systems. The first distributed TA-style algorithm has been proposed in [8] with the objective of processing top-k queries over Internet data sources for recommendation services (*e.g.* restaurant ratings). In [9], the authors propose a TA-style algorithm to answer top-k queries in distributed The algorithm reduces the systems. communication cost by pruning away ineligible data items and restricting the number of roundtrip messages between the query initiator and the other peers. In [23], an approximate TA-style algorithm is proposed for wide-area distributed systems. It uses the concept of bloom filters for reducing the data communicated over the network upon processing top-k queries, and yields significant performance benefits with small penalties in result precision.

Overall, these TA-style algorithms have focused on reducing data communication in traditional distributed systems, not P2P systems. Top-k query processing in P2P systems has therefore started to attract attention. In [6], the authors address top-k query processing in Edutella, a super-peer network in which a small percentage of nodes are super-peers and are assumed to be highly available with very good computing capacity. The algorithm is not TAstyle. It proceeds by sending the query to the super-peers and via them to ordinary peers, and finally collecting top answers by the super-peers. The authors also develop efficient routing methods among super-peers in a hypercube topology. However, the algorithm cannot apply to DHTs where data storage is based on keys.

In [1][2], we proposed a (non TA-style) algorithm for top-k query processing in unstructured P2P systems. The algorithm proceeds by flooding the query to the peers that are in a limited distance from the query initiator. And the top-k answers are gathered in a tree-based fashion by intermediate peers. We proposed efficient methods for reducing the communication cost of query execution in unstructured P2P systems. However, in the current paper our focus is on supporting top-k query processing in DHTs where data storage and retrieval is based on keys.

7. Conclusion

In this paper, we addressed the problem of top-k query processing in Distributed Hash Tables (DHTs). We first proposed a mechanism for data storage in DHTs which provides good support for exact-match queries and enables efficient execution of our top-k query processing algorithm. Then, we proposed an efficient TAstyle algorithm for top-k query processing in DHTs. Although, our algorithm is TA-style, it is much more general since it supports a large set of non monotone scoring functions including linear functions. In fact, it is the first TA-style algorithm that supports linear scoring functions. We proved analytically the correctness of our algorithm.

We validated our algorithm through implementation and experimentation over a 64-

node cluster and evaluated its scalability through simulation up to 10,000 peers using SimJava. We studied the effect of several parameters (e.g. number of peers, k, number of attribute's subdomains, etc.) on the performance of our base algorithm and its optimizations. The results show good performance, in terms very of communication cost and response time. The response time and communication cost of our algorithm grow logarithmically with the number of peers of the DHT. Increasing the number of top tuples requested, *i.e.* k, increases very slightly the response time of our algorithm. In addition, increasing the number of attributes' sub-domains (to increase load balancing) has very little impact on the response time and communication cost of individual queries. Finally, our two simple optimizing strategies (batch retrieval of attribute values and retrieving each tuple at most once) can reduce response time by up to 20%. In summary, this demonstrates that top-k queries, an important kind of complex queries, can now be efficiently supported in DHTs.

References

- [1] Akbarinia, R., Pacitti, E., and Valduriez, P. Reducing Network Traffic in Unstructured P2P Systems Using Top-k Queries. *J. Distributed and Parallel Databases*, 2006 (to appear).
- [2] Akbarinia, R., Martins, V., Pacitti, E., and Valduriez, P. Top-k Query Processing in the APPA P2P System. *Int. Conf. on High Performance Computing for Computational Science (VecPar)*, 2006.
- [3] Akbarinia, R., Martins, V., Pacitti, E., and Valduriez, P. Design and Implementation of Atlas P2P Architecture. *Global Data Management* (Eds. R. Baldoni, G. Cortese, F. Davide), IOS Press, 2006.
- [4] Akbarinia, R. and Martins, V. Data Management in the APPA P2P System. Int. Workshop on High-Performance Data Management in Grid Environments (HPDGrid), 2006.
- [5] Babcock, B., and Olston, C. Distributed Top-K Monitoring. *SIGMOD Conf.*, 2003.
- [6] Balke, W.-T., Nejdl, W., Siberski, W., and Thaden, U. Progressive Distributed Top k Retrieval in Peer-to-Peer Networks. *ICDE Conf.*, 2005.

- [7] Böhm, C., Berchtold, S., and Keim, D.A. Searching in high-dimensional spaces: Index structures for improving the performance of multimedia databases. *ACM Computing Surveys* 33(3), 2001.
- [8] Bruno, N., Gravano, L., and Marian, A. Evaluating Top-k Queries over Web-Accessible Databases. *ICDE Conf.*, 2002.
- [9] Cao, P., Wang, Z. Efficient Top-K Query Calculation in Distributed Networks. *PODC Conf.*, 2004.
- [10] Chaudhuri, S., Gravano, L., and Marian, A. Optimizing Top-K Selection Queries over Multimedia Repositories, J. IEEE Transactions on Knowledge and Data Engineering 16(8), 2004.
- [11] Ciaccia, P., and Patella, M. Searching in metric spaces with user-defined and approximate distances. J. ACM Transactions on Database Systems (TODS), 27(4), 2002.
- [12] Dabek, F., Zhao, B.Y., Druschel, P., Kubiatowicz, J., and Stoica, I. Towards a Common API for Structured Peer-to-Peer Overlays. *Proc. of Int. Workshop on Peer-to-Peer Systems (IPTPS)*, 2003.
- [13] DeVries, A.P., Mamoulis, N., Nes, N., and Kersten, M.L. Efficient k-NN Search on Vertically Decomposed Data. *SIGMOD Conf.*, 2002.
- [14] Fagin, R., Lotem, J., and Naor, M. Optimal aggregation algorithms for middleware. *J. of Computer and System Sciences* 66(4), 2003.
- [15] Gao, J., and Steenkiste, P. An Adaptive Protocol for Efficient Support of Range Queries in DHT-Based Systems. *IEEE Int. Conf. on Network Protocols (ICNP)*, 2004.
- [16] Güntzer, U., Kießling, W., and Balke, W.-T. Optimizing Multi-Feature Queries for Image Databases. *VLDB Conf.*, 2000.
- [17] Harren, M. et al. Complex Queries in DHT-based Peer-to-Peer Networks. *Proc. of Int. Workshop on Peer-to-Peer Systems* (*IPTPS*), 2002.
- [18] Hjaltason, G.R., and Samet, H. Indexdriven similarity search in metric spaces. J. ACM Transactions on Database Systems (TODS), 28(4), 2003.
- [19] Howell, F., and McNab, R. SimJava: a Discrete Event Simulation Package for Java with Applications in Computer Systems Modeling. *Proc. of Int. Conf. on Web-based Modeling and Simulation*, 1998.

- [20] Huebsch, R., Hellerstein, J., Lanham, N., Thau Loo, B., Shenker, S., and Stoica, I. Querying the Internet with PIER. *VLDB Conf.*, 2003.
- [21] Koudas, N., Ooi, B.C., Tan, K.L., and Zhang, R. Approximate NN queries on Streams with Guaranteed Error/performance Bounds. VLDB Conf., 2004.
- [22] Long, X., and Suel, T. Optimized Query Execution in Large Search Engines with Global Page Ordering. *VLDB Conf.*, 2003.
- [23] Michel, S., Triantafillou, P., and Weikum, G. KLEE: A Framework for Distributed Top-k Query Algorithms. *VLDB Conf.*, 2005.
- [24] Nepal, S., and Ramakrishna, M.V. Query Processing Issues in Image (Multimedia) Databases. *ICDE Conf.*, 1999.
- [25] Persin, M., Zobel, J., and Sacks-Davis, R. Filtered Document Retrieval with Frequency-Sorted Indexes, J. of the American Society for Information Science (JASIS), 47(10), 1996.
- [26] Ratnasamy, S., Francis, P., Handley, M., Karp, R.M., and Shenker, S. A scalable content-addressable network. *Proc. of SIGCOMM*, 2001.
- [27] Ratnasamy, S., Stoica, I., and Shenker, S. Routing Algorithms for DHTs: Some Open Questions. *Proc. of Int. Workshop on Peerto-Peer Systems (IPTPS)*, 2002.
- [28] Rowstron, A. I.T., and Druschel, P. Pastry: Scalable, Decentralized Object Location, and Routing for Large-Scale Peer-to-Peer Systems. Proc. of ACM Int. Conf. on Distributed Systems Platforms (Middleware), 2001.
- [29] Saroiu, S., Gummadi, P.K., and Gribble, S.D. A Measurement Study of Peer-to-Peer File Sharing Systems. *Proc. of Multimedia Computing and Networking (MMCN)*, 2002.
- [30] Soffer, A., Carmel, D., Cohen, D., Fagin, R., Farchi, E., Herscovici, M., and Maarek, Y.S. Static Index Pruning for Information Retrieval Systems. *SIGIR Conf.*, 2001.
- [31] Stoica, I., Morris, R., Karger, D.R., Kaashoek, M.F., and Balakrishnan, H. Chord: A scalable peer-to-peer lookup service for internet applications. *Proc. of SIGCOMM*, 2001.
- [32] Williams, S.A., Press, H., Flannery, B.P., and Vetterling, W.T. *Numerical Recipes in*

C: The Art of Scientific Computing. Cambridge Univ. Press, 1993.

[33] Zhao, B.Y., Kubiatowicz, J., and Joseph, A.D. Tapestry: a Fault-tolerant Wide-Area Application Infrastructure. *Computer Communication Review* 32(1), 2002.