

## Network Reconfiguration using Cops-and-Robber Games

David Coudert, Dorian Mazauric

#### ▶ To cite this version:

David Coudert, Dorian Mazauric. Network Reconfiguration using Cops-and-Robber Games. [Research Report] 2008. inria-00315568v1

# HAL Id: inria-00315568 https://inria.hal.science/inria-00315568v1

Submitted on 28 Aug 2008 (v1), last revised 16 Oct 2008 (v3)

**HAL** is a multi-disciplinary open access archive for the deposit and dissemination of scientific research documents, whether they are published or not. The documents may come from teaching and research institutions in France or abroad, or from public or private research centers.

L'archive ouverte pluridisciplinaire **HAL**, est destinée au dépôt et à la diffusion de documents scientifiques de niveau recherche, publiés ou non, émanant des établissements d'enseignement et de recherche français ou étrangers, des laboratoires publics ou privés.



INSTITUT NATIONAL DE RECHERCHE EN INFORMATIQUE ET EN AUTOMATIQUE

# Network Reconfiguration using Cops-and-Robber Games

David Coudert — Dorian Mazauric

#### N° 0123456789

August 2008

Thème COM





### Network Reconfiguration using Cops-and-Robber Games

David Coudert\*, Dorian Mazauric\*

Thème COM — Systèmes communicants Projets Mascotte

Rapport de recherche n° 0123456789 — August 2008 — 13 pages

**Abstract:** The process number is the number of requests that have to be simultaneously disturbed during a routing reconfiguration phase of a connection oriented network. From a graph theory point of view, it is similar to the pathwidth. However they are not always equal in general graphs. Determining these parameters is in general NP-complete. In this paper, we propose a polynomial algorithm to compute an approximation of the process number of digraphs, improving the efficiency of the previous exponential algorithm.

**Key-words:** Rerouting, process number, vertex separation, pathwidth.

This work was partially funded by the ANR JC OSERA, and by European projects IST FET AEOLUS and COST 293 Graal.

\* MASCOTTE, INRIA, I3S, CNRS, Univ. Nice Sophia, Sophia Antipolis, France. {david.coudert,dorian.mazauric}@sophia.inria.fr

# Reconfiguration de routage à l'aide du jeu des gendarmes et du voleur

**Résumé :** Le process number est le nombre de requêtes simultanément perturbées lors du phase de reconfiguration de routage dans un réseau orienté connexions. Du point de vue de la théorie des graphes, ce problème est similaire à la pathwidth, mais pas toujours égal. Déterminer ce paramètre est en général NP-complet. Dans ce rapport, nous proposons un algorithme heuristique estimant en temps polynomial le process number d'un graphe orienté. Cet algorithme a de meilleures performances que les algorithmes existant.

Mots-clés: Reroutage, process number, vertex separation, largeur de chemins

#### 1 Introduction

When designing a wavelength division multiplexing (WDM) network, designers have to take into account expected traffic patterns, class of services proposed for failure resiliance, routing algorithms, various fonctionalities of the components, and many other parameters. Such designs are extremely hard problems to solve, in particular due to unpredictable evolution of the traffic pattern during the lifetime of the network. Also, links are generally oversized to simplify the design of the network. However, with the rapid increase of bandwidth requirements it is more and more difficult to adapt the network usage to traffic variation and so to maintain a near-optimal usage of resources.

In WDM networks without wavelength conversion, the acceptation of a new connection request is subject to the avaibility of a lightpath (and so resources) from end to end in the network. Whatever the routing algorithm choosen, successive addition and removal of connections may lead to a poor usage of resources. Thus new connection requests might be rejected although the network has enough resources to handle the traffic pattern, up to the rerouting of some requests. For example, in Fig. 2(a), the network is a 9 nodes grid with one wavelength and 5 requests a, b, c, d, e. A new connection request r will be rejected in Fig. 2(a) although the routing of Fig. 2(b) is possible. Therefore, it is necessary to change from time to time the routing of established connections to improve the usage of resources, and so accept more traffic.

In this paper we concentrate on the reconfiguration phase, that is the problem of switching the set of connections from current routing,  $R_1$ , to a new precompute routing,  $R_2$ . To solve this problem, several strategies are possible. For example, one may interrupt all connections requests that have to be rerouted and after restart them with their new routes in  $R_2$ . This strategy is very simple, but requires to store a huge amount of traffic during the reconfiguration phase and so requires large and costly buffers.

Another strategy is to reroute connection requests one after the other, as soon as destination resources (lightpath in the new routing) are available, minimizing the number of interrupted requests during the reconfiguration. It corresponds to compute the process number (Sec. 2) in the dependency digraph [6]. This requires to compute the scheduling of the rerouting, taking into account that destination resources might be currently used by other connections. More precisely, resources assigned to request r in  $R_2$  might be used by some request r' in  $R_1$ , thus request r' has to be rerouted before r. We represent these constraints by a digraph D = (V, A), the dependency digraph [6], in which each node corresponds to a request, and there is an arc from vertex u to vertex v if v must be rerouted before u.

For example to switch from routing  $R_1$  of Fig. 2(a) to routing  $R_2$  of Fig. 2(b), we construct the dependency digraph D of Fig. 2(c). It has one node per connection that has to be rerouted, and so, connection e is not represented in D since it is not affected. It has an arc from e to e since connection e has to be switched before connection e. Similarly, it has arcs from e to e and e must be switched before e, and so on.

When the digraph D is a DAG (direct acyclic graph), the scheduling is straightforward, but in general, it may contain cycles. To break them, some requests have to be temporarily

interrupted, thus removing some incident arcs in D. So, the optimization problem is to find a scheduling minimizing the number of requests simultaneously interrupted.

This problem has first been considered in [6]. They have proposed an heuristic algorithm based on the minimum feedback vertex set (MFVS) of D (i.e. smallest subset S of nodes of D such that D-S is a DAG) that performs well on small instances. This problem has also been considered in [3, 4] with a modelization in terms of cops and robber game [8]: the process number, denoted pn. It allows to use more advance theoretical concepts and so to design more efficient heuristic algorithms. For example, the digraph of Fig. 1 is such that |MFVS(D)| = n/2 and pn(D) = 2. So it is possible to reroute corresponding requests with only two requests simultaneously interrupted.

In this paper we describe the modelisation proposed by Somani in [6] and we propose in Sec. 2 a new point of view of this problem using cops and robber game. Indeed minimizing the number of simultaneously disrupted requests is exactly the same that compute the process number in the dependency digraph. We present in Sec. 3 some previous results linking pathwidth, vertex separation and process number. Furthermore, we recall the heuristic algorithm proposed in [6] We propose and analyse in Sec. 4 a polynomial algorithm to approximate the process number of digraphs (the maximum number of simultaneously disturbed requests) and the corresponding strategy to reconfigure the network, improving the exponential heuristic proposed in [6]. Finally we present simulations (Sec. 5) to prove the efficiency of our heuristic algorithm as well as in term of simultaneously disrupted requests (process number) and in term of complexity.

#### 2 Modelisation

It has been proved in [3, 4] that the routing reconfiguration problem can be expressed as a cops and robber game [8], as for the pathwidth [10]. An interruption is represented by placing an agent on the corresponding node in D. A node is said processed when the corresponding request has been rerouted. If the node was occupied by an agent, then it can be reused. We call a process strategy a series of the three following actions (rules) allowing to reroute all requests with respect to the constraints represented by the digraph.

- $R_1$ . Put an agent on a node (interrupt a connection).
- $R_2$ . Remove an agent from a node if all its outneighbors are either processed or occupied by an agent (restart a connection on its final route when destination resources are available). The node is now processed (connection has been rerouted).
- $R_3$ . Process a node if all its outneighbors are either processed or occupied by an agent<sup>1</sup> (connection has been rerouted because destination resources are available).

 $<sup>^{1}</sup>$ In terms of cops and robber games in undirected graphs, rule  $R_{3}$  expressed that the fugitive is forced to move at each step.

A p-process strategy is a strategy which process the digraph using p agents and the process number, p(D), is the smallest p such that a p-process strategy exists.

Clearly, pn(D) is upper bounded by the minimum feedback vertex set (MFVS) of D, that is smallest subset S of nodes of D such that D - S is a DAG. However, this bound is very large. For example, the digraph represented in Fig. 1 is such that |MFVS(D)| = n/2, but it can be 2-processed. For that, we put an agent on node u (rule  $R_1$ ). Then we apply rule  $R_3$  to process node u'. After, we put a second agent on node v (rule  $R_1$ ), process node v' (rule  $R_3$ ) and then process node v (rule  $R_2$ ). We repeat on the predecessor of v until processing of the outneighbor v of v. Finally, we apply rule v0 on v1.

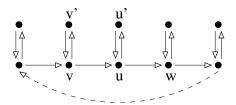


Figure 1: Digraph such that pn(D) = 2 and MFVS(D) = n/2.

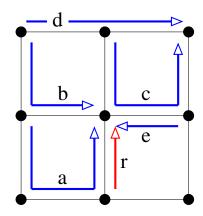
Notice also that when D is a DAG the scheduling is straightforward using rule  $R_3$  from the leaves (nodes with outdegree 0), and we have pn(D) = 0.

#### 3 Previous work

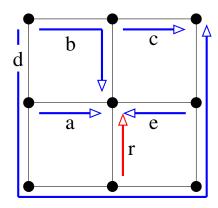
First of all, it has been proved in [4] that  $vs(D) \leq pn(D) \leq vs(D) + 1$ , where vs(D) is the vertex separation of D. This implies that determining pn(D) is NP-complete in general, since it is also the case for vs(D). Furthermore, when D is a symmetric digraph, the same result holds for the underlying graph G. We also have vs(G) = pw(G), where pw(G) is the pathwidth of G [7, 10], and determining the pathwidth is NP-complete in general, approximable within  $O(\log^2 |V(G)|)$ , and there is no polynomial-time algorithm with an absolute error guarantee of  $|V(G)|^{1-\varepsilon}$  for any  $\varepsilon > 0$  [8, 2]. The same holds for the process number and so for the routing reconfiguration problem considered in [6, 4] and in this paper, thus motivating the development of an efficient heuristic algorithm.

Notice that for specific topologies it is possible to determine the process number in polynomial time. In particular, a characterization of digraphs with process number 1 and 2 is given in [4] as well as O(n+m) and  $O(n^2(n+m))$  respectively time complexity recognition algorithms.

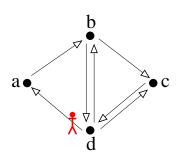
When the digraph is composed of several strongly connected components (SCCs), it is possible to process each SCC independently, and then obtain the processing of D. For that, let  $\{SCC_i\}$  be the set of SCCs of D. Let also  $D_{SCC}$  be the DAG of SCCs of D, thus containing one node per component of  $\{SCC_i\}$  and one arc from node i to node j iff D contains an arc



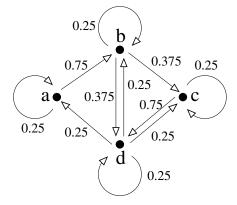
(a) Initial routing  $R_1$  of requests a,b,c,d,e. The new request r can not be satisfied.



(b) The new routing  $R_2$  with requests a, b, c, d, e and r.



(c) Dependency digraph D for switching the routing from  $R_1$  to  $R_2$ .



(d)  $D_{\mu}$  from D to apply flow circulation algorithm.

Figure 2: Dependency digraph D (c) and corresponding  $D_{\mu}$  (d) to switch from routing  $R_1$  (a) to routing  $R_2$  (b).

from some node  $u \in SCC_i$  to some node  $v \in SCC_j$ . Then the processing of D consists in processing the SCCs sequentially following the order given by  $D_{SCC}$ . Since SCCs are processed independently from each other the Lemma 1 follows. Notice that the computation of  $\{SCC_i\}$  and  $D_{SCC}$  takes time O(n+m) using standard algorithms.

**Lemma 1.** Given a digraph D and the set  $\{SCC_i\}$  of its strongly connected components, we have  $pn(D) = \max_i \{pn(SCC_i)\}.$ 

We now recall the principle of the heuristic algorithm proposed in [6], HeurJS, to obtain the rerouting ordering of a digraph D=(V,A). It uses Lemma 1, and so we may assume that D is strongly connected. The main idea of HeurJS is to break elementary cycles. For that, it first computes the c elementary cycles of D using Johnson's algorithm [5] and assigns to each node u the number  $\alpha(u)$  of cycles it belongs to. Then it places an agent on the node  $u_1$  of maximum weight, thus breaking  $\alpha(u_1)$  cycles, updates the values of each remaining nodes and repeats if  $\alpha(u_i) > 0$ , where  $u_i$  is the new node of maximum weight. Let L be the set of nodes covered by an agent. When all cycles have been broken, the digraph D-L is a DAG and so can be 0-processed. Thus it processes D-L in appropriate order and then the nodes of L. The number of agents simultaneously used is |L|, and the time complexity of HeurJS is dominated by the computation of elementary cycles which takes time O((n+m)(c+1)) [6]. Notice that this algorithm is exponential with the number c of elementary cycles, and so with the number c of nodes. Thus, HeurJS can only permit to solve the problem for small digraphs, as it has been designed for.

To the best of our understanding, HeurJS is in fact an heuristic algorithm for MFVS applied on each SCC of D, following Lemma 1. Although shown to be quite efficient in practice through a large number of experimentations [6], its result could be far from optimality (see the example of Fig. 1).

#### 4 Process strategy based heuristic algorithm

We now propose a heuristic algorithm HeurCM for solving the reconfiguration problem, taking advantages of the modelization with the process number proposed in [4]. This heuristic algorithm has polynomial time complexity, and with high probability improves upon HeurJS on the number of agents needed simultaneously (corresponding to the number of requests disturbed at the same time) in resulting strategy.

#### 4.1 Flow circulation algorithm

Our algorithm is based on a *flow circulation* algorithm which has the objective of choosing the best candidate node to receive an agent and so to break a large set of cycles.

The principle is the following. Given a dependency digraph D = (V, A), each node  $u \in V$  is initially assigned a weight  $q_0(u) = 1/|V|$ . Then, at each round t, each node u sends  $(1 - \mu)q_t(u)/d^+(u)$  to each of its outneighbors, where  $d^+(u) = |\Gamma^+(u)|$  with  $\Gamma^+(u)$ 

the set of outneighbors of u in D, and  $\mu \in (0,1)$ . Furthermore u keeps  $\mu q_t(u)$  in order to satisfy discrete Markov chain conditions. Indeed we transform the digraph D=(V,A) into  $D_{\mu}=(V_{\mu},A_{\mu})$ , such that  $V_{\mu}=V$  and  $A_{\mu}=A\cup\{(u,u),\forall u\in V\}$ . In other words, we add loops to each node of D. Clearly, the value of  $\mu$  will influence the convergence time (i.e. number of rounds) of the flow circulation algorithm without significant impact on the final weights. Thus, we choose it close to 0, and so we will only slightly slow down the convergence time. We have for all  $u \in D_{\mu}$ :

$$q_{t+1}(u) = \mu q_t(u) + \sum_{v \in \Gamma^-(u)} (1 - \mu) q_t(v) / d^+(v)$$
(1)

where  $\Gamma^{-}(u)$  is the set of predecessors of u.

After k rounds (the value of k will be discussed in Lemma 3), the node with maximum weight is the best candidate. With flow circulation algorithm, we expect that the node with maximum weight belongs to many cycles. So its removal from the digraph may break many cycles.

We will now evaluate the number k of rounds needed in the flow circulation algorithm. For that, we will first prove in Lemma 2 the convergence of the algorithm. The proof relies on a discrete Markov chain for which we define the state vector  $q_t(V_\mu) = (q_t(u_1), q_t(u_2), ..., q_t(u_{|V_\mu|}))$  corresponding to the weights of the nodes in  $V_\mu$  and the transition matrix M associated to  $D_\mu$ . We have for all  $x, y \in V_\mu$ 

$$M[x,y] = \begin{cases} (1-\mu)/d^+(x) & \text{when } y \in \Gamma^+(x) \\ \mu & \text{when } x = y \\ 0 & \text{otherwise} \end{cases}$$
 (2)

where  $\Gamma^+(x)$  is the set of outneighbors of x and  $d^+(x) = |\Gamma^+(x)|$ .

**Lemma 2.** Let  $D_{\mu}$  be a strongly connected digraph with loops. Whatever  $q_0(V_{\mu})$ , we have  $\lim_{t\to+\infty} q_t(V_{\mu}) = \overline{q}(V_{\mu})$ , where  $\overline{q}(V_{\mu})$  is the unique stationary weights vector.

*Proof.* The proof relies on a discrete time Markov chain in which weights of nodes represent the states of the system (thus the state space is finite) and edges represent the transition probability between two states. In other words, we use the state vector  $q_t(V_{\mu})$  and the transition matrix M (see Equation 2) associated to  $D_{\mu}$ .

From the Markov chains theory, we know that if the chain is irreductible and aperiodic (ergodic), then there exists a unique stationary distribution whatever the initial state  $q_0(V_\mu)$  [9].

- The irreductibility of the Markov chain is obvious because  $D_{\mu}$  is a strongly connected digraph. Indeed from each state x, there exists a positive probability to move to state y since there exists a path from x to y in  $D_{\mu}$ .
  - The Markov chain is a periodic since  $D_{\mu}$  is a strongly connected digraph with loops [9].

INRIA

Fig. 2(c) consists on a digraph D=(V,A) of 4 nodes a,b,c,d. We construct  $D_{\mu}=(V_{\mu},A_{\mu})$  (Fig. 2(d)), adding loops in order to satisfy the Markov conditions described before, even if it is not necessary in this example. The probabilities on the edges in Fig. 2(d) represent the Markov transition matrix (see Equation 2). We have  $q_t(V_{\mu})=(q_t(a),q_t(b),q_t(c),q_t(d))$  such that  $q_0(V_{\mu})=(0.25,0.25,0.25,0.25)$ . After 4 steps, we have  $q_4(V_{\mu})\approx(0.1257,0.2473,0.2503,0.3767)$ , that is to say almost the stable vector  $\overline{q}(V_{\mu})=(0.125,0.25,0.25,0.375)$ . Thus node d has maximum weight.

The Markov chain admits always a stable state due to the artificial loop transition on each node. We now have to choose k sufficiently large to get the stable vector  $\overline{q}(V_{\mu})$  with an allowed error  $\varepsilon$ , that is  $\varepsilon_k \leq \varepsilon$ , where  $\varepsilon_k = ||q_k(V_{\mu}) - \overline{q}(V_{\mu})||_{\infty} = O(|\lambda_2|^k)$ , denoting  $\lambda_2$  the second largest eigenvalue of the transition matrix M. Thus we will obtain the node with the maximum weight.

**Lemma 3.** If  $|\lambda_2| < \varepsilon^{1/k}$ , then flow circulation algorithm computes  $\overline{q}(V_\mu)$  with an allowed error  $\varepsilon$ .

*Proof.* From Perron-Frobenius Theorem [1], we know that the convergence time from  $q_t(V_\mu)$  to the stationnary vector  $\overline{q}(V_\mu)$  depends only of the second largest eigenvalue  $\lambda_2$  of M (the first largest is always 1). Thus when  $|\lambda_2|^k < \varepsilon$ , the stable state is obtained with  $||q_k(V_\mu) - \overline{q}(V_\mu)||_{\infty} \le \varepsilon$ .

Since computing the second largest eigenvalue value  $\lambda_2$  of M is time consuming, in our experiments we choose to fix arbitrarily k=n. For the example of Fig. 2(d), we thus have  $||q_4(V_\mu) - \overline{q}(V_\mu)||_{\infty} \leq 0.003$ . Another example is with n=500 requests and an allowed error of  $\varepsilon = 0.01$ . Then, the flow circulation algorithm computes the stationary vector of the Markov chain if  $|\lambda_2| < 0.99$  (remember that the second largest eigenvalue is strictly lower than 1, and that  $0.99^{500} < 0.01$ ). Thus with a very high probability, we get the right stable vector and so a good candidate node for breaking cycles. See Sec. 5.1for more details.

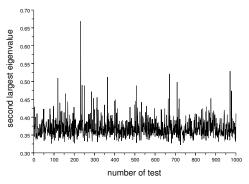
#### 4.2 Heuristic algorithm

We assume that we are given a strongly connected digraph D. Otherwise, we apply our algorithm on each SCCs, according to Lemma 1. We also assume that D has been transformed into  $D_{\mu}$ , but we say D for simplicity.

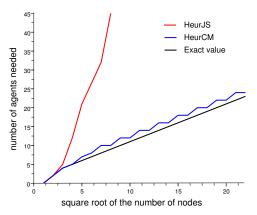
The heuristic algorithm, HeurCM, is described in Algorithm 1. It consists in choosing a node to place an agent using the flow circulation algorithm, and then it decomposes the digraph into SCCs and repeats on each SCC<sub>i</sub>. Algorithm HeurCM maintains the set of nodes covered by an agent,  $\mathcal{S}$ , sorted by insertion dates. Also  $\mathcal{S}.last$  is the lastest inserted node that has not yet been processed. After any step of HeurCM,  $\mathcal{S}$  may change: insertion of a new node covered by an agent (rule  $R_1$ ), and removal of nodes that can be processed as soon as rule  $R_2$  applies. The number of agents used by HeurCM is thus the maximum size reached by  $\mathcal{S}$  during the algorithm,  $\mathcal{S}$ . max.

The dependency digraph D of Fig. 2(c) is strongly connected and we apply HeurCM on it. We first apply flow circulation algorithm to choose the node to be covered by an agent,

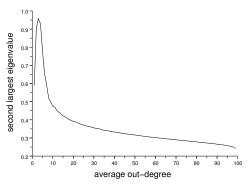
 $10 \hspace{3cm} \textit{Coudert \& Mazauric}$ 



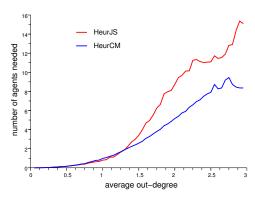
(a)  $\lambda_2$  for a number of nodes  $n=1000,\ 1000$  tests, and  $\mu=0.25.$ 



(c) Number of agents needed to process the grid function of the larger of the grid.



(b)  $\lambda_2$  in according to the average out-degree for a number of nodes  $n=100,\ 100$  tests for each average out-degree, and  $\mu=0.25$ .



(d) Number of agents needed to process the random graph function of the average out-degree.

Figure 3: Simulations: second largest eigenvalue (a and b) and efficiency of HeurCM (c and d).

#### Algorithm 1 HeurCM

**Require:** A strongly connected digraph D, the set of nodes covered by an agent S and the set of active nodes A

Ensure: The number of agents needed

- 1: **if** D is a single node u **then**
- 2: Process u: remove it from A.
- 3: **else**
- 4: Apply flow circulation on D.
- 5: Let u be one of the nodes of maximum weight. In case of equality we choose the closest node to S.last.
- 6: Place an agent on u: add it to S and remove it from A.
- 7: Process all the nodes whose can be processed updating S and A.
- 8: Decompose  $D \{u\}$  into SCCs:  $\{SCC_i\}$
- 9:  $\text{HeurCM}(SCC_i, \mathcal{S}), i = 1.. |\{SCC_i\}|$
- 10: end if

i.e. the node with maximum weight. So we choose d and add it to S (Fig. 2(c)). Since  $D - \{d\}$  is a DAG, we can now process all remaining nodes (line 7) and finally process d. Thus HeurCM uses 1 agent in this example.

With the dependency digraph of Fig. 1, and w.l.o.g., node u is choosen among the set of nodes of maximum weights (all belonging to the main cycle) and added to S. Now, u' is processed and then the digraph is decomposed into SCCs, each being a 2-cycle, on which we apply recursively HeurCM (line 9). Thus, HeurCM will use only 2 agents.

When choosing the node of maximum weight at line 5 of Algorithm 1, it may happen that among the set of candidates, one of them allows to process a node of S. This is typically the case when the digraph is a bidirectionnal path  $u_0, u_1, u_2, u_3, \ldots, u_r, u_{r+1}$ . W.l.o.g., we may assume that  $u_1$  is choosen at line 5 and so added to S. We process node  $u_0$ , and we repeat the algorithm on  $u_2, u_3, \ldots, u_{r+1}$ . Now, candidates will be  $u_3$  and  $u_r$  (the symmetry of the graph give same weights for  $u_3$  and  $u_r$ ), but  $u_3$  is clearly a better choice since is allows to process  $u_2$  and after  $u_1$  thus releasing one agent. It is why in case of equality, we choose the closest node to S.last.

**Lemma 4.** The worst case time complexity of HeurCM is O(kn(n+m)).

*Proof.* Each flow circulation round takes time O(k(n+m)) and in the worst case  $D-\{u\}$  is a single SCC.

Finally, note that the rerouting strategy follows directly our algorithm. With HeurCM, it is sufficient to know entering and leaving dates in S and in A to know when a connection is suspended (enter in S) or switched to its new route (leave S or A).

#### 5 Simulations

In this section, we first analyze further the convergence time of the *flow circulation* algorithm. Then, we analyze the performance of our heuristic algorithm HeurCM.

#### 5.1 Convergence time of flow circulation

We present here some simulations showing that the second eigenvalue  $\lambda_2$  of M respects almost surely the conditions given in Lemma 3. For that, we have designed two kinds of random Markov matrices  $M_{n\times n}$ :

- a fully random matrix, that is to say for each line of M (i.e. for each node), the out-degree and the out-neighbors are chosen randomly and uniformly. Fig. 3(a) shows the distribution of  $\lambda_2$  for n=100 and 1000 tests.  $\lambda_2$  is always lower than 0.5.
- a random matrix with constant average out-degree  $\bar{d}$ , that is to say for each line of M,  $\bar{d}$  is a binomial distribution of parameters  $\bar{d}/n$  and n. Then the out-neighbors are chosen randomly and uniformly. Fig. 3(b) shows the value  $\lambda_2$  for each possible average out-degree. Note that for each average out-degree, 100 tests has been done.  $\lambda_2$  is very small (lower than 0.5) except for very small average out-degree. But even if that case, the second largest eigenvalue is lower than 0.99.

#### 5.2 Simulations of HeurJS and HeurCM

We have implemented and analysed the efficiency (in term of number of agents simulaneously needed and in term of process time) of HeurJS and our algorithm HeurCM:

- for a symmetric grid  $G_{n\times n}$ , Fig. 3(c) shows the approximate process number computed by HeurJS and HeurCM compared to the exact value n+1 if n>2. HeurCM computes an approximate process number closed to the exact value whereas the value computed by HeurJS is far when n increases. Furthermore, the computation time is very smaller for HeurCM compared to HeurJS, because a grid is a strongly connected symmetric digraph and there is an exponential number of cycles.
- for a 50 nodes random graph, starting with an average out-degree  $\overline{d}$  closed to 0, increasing it until  $\overline{d}=3$ , Fig. 3(d) represents the approximate process number computed by HeurJS and by our algorithm HeurCM (doing 1000 tests for each  $\overline{d} \in (0,3]$ ). The average out-degree increasing, we show that HeurCM requires less agents than HeurJS.

#### 6 Conclusion

We proposed in this paper a polynomial algorithm to approximate the process number of a digraph, corresponding to the number of requests simultaneously interrupted during a network reconfiguration. We used the first rigid modelisation of this problem done by Somani in [6], linking it with graph searching problems like cops and robber games. We improved the efficiency and the complexity of previous heuristic algorithm.

An interesting topic will be to design an exact and efficient exponential algorithm viable in pratical for digraphs with a small number of nodes.

#### Acknowledgments

This work has been partially supported by ANR JC OSERA, région PACA, European projects IST FET AEOLUS and COST 293 Graal.

#### References

- [1] O. Axelsson. Iterative solution methods. Cambridge University Press, 1994.
- [2] H.L. Bodlaender, J.R. Gilbert, H. Hafsteinsson, and T. Kloks. Approximating treewidth, pathwidth, frontsize, and shortest elimination tree. *Journal of Algorithms*, 18(2):238–255, March 1995.
- [3] D. Coudert, S. Perennes, Q.-C. Pham, and J.-S. Sereni. Rerouting requests in wdm networks. In *AlgoTel'05*, pages 17–20, Presqu'île de Giens, France, mai 2005.
- [4] D. Coudert and J-S. Sereni. Characterization of graphs and digraphs with small process number. Research Report 6285, INRIA, September 2007.
- [5] Donald B. Johnson. Finding all the elementary circuits of a directed graph. SIAM Journal on Computing, 4(1):77–84, 1975.
- [6] N. Jose and A.K. Somani. Connection rerouting/network reconfiguration. *Design of Reliable Communication Networks (DRCN)*, pages 23–30, October 2003.
- [7] N. G. Kinnersley. The vertex separation number of a graph equals its pathwidth. *Information Processing Letters*, 42(6):345–350, 1992.
- [8] M. Kirousis and C.H. Papadimitriou. Searching and pebbling. *Theoretical Computer Science*, 47(2):205–218, 1986.
- [9] S.P. Meyn and R.L. Tweedie. Markov Chains and Stochastic Stability. Springer-Verlag, London, 1993.
- [10] N. Robertson and P. D. Seymour. Graph minors. I. Excluding a forest. J. Combin. Theory Ser. B, 35(1):39–61, 1983.



#### Unité de recherche INRIA Sophia Antipolis 2004, route des Lucioles - BP 93 - 06902 Sophia Antipolis Cedex (France)

Unité de recherche INRIA Futurs : Parc Club Orsay Université - ZAC des Vignes
4, rue Jacques Monod - 91893 ORSAY Cedex (France)
Unité de recherche INRIA Lorraine : LORIA, Technopôle de Nancy-Brabois - Campus scientifique
615, rue du Jardin Botanique - BP 101 - 54602 Villers-lès-Nancy Cedex (France)
Unité de recherche INRIA Rennes : IRISA, Campus universitaire de Beaulieu - 35042 Rennes Cedex (France)
Unité de recherche INRIA Rhône-Alpes : 655, avenue de l'Europe - 38334 Montbonnot Saint-Ismier (France)
Unité de recherche INRIA Rocquencourt : Domaine de Voluceau - Rocquencourt - BP 105 - 78153 Le Chesnay Cedex (France)