Near Optimal Broadcast with Network Coding in Large Sensor Networks

Cédric Adjih, Song Yean Cho, Philippe Jacquet

INRIA/École Polytechnique - Hipercom Team

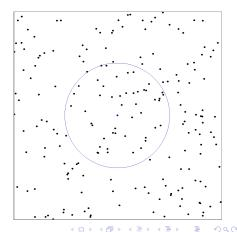
 $1^{\rm st}$ Intl. Workshop on Information Theory for Sensor Networks (WITS'07) - Santa Fe - USA

・ロン ・回と ・ヨン・

Motivation

Wireless Sensor Networks

- Low cost elements: large networks
- Limited battery power
- Wireless communication



Efficient Broadcast

Problem studied

- Specific form of communication
 - Broadcast: from one source to all nodes in the network
- Energy Efficiency:
 - minimize the total number of transmissions for broadcasting one message for the source

・ 同 ト ・ 臣 ト ・ 臣 ト

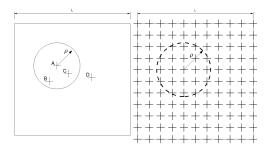
Network Model

Idealized Model

- Unit-disk graph (boolean)
 - range: ρ
- No packet loss
- No interference
- No capacity limit

Topologies


- Lattice
- Random (uniform)



Efficient Broadcast

Without Network Coding

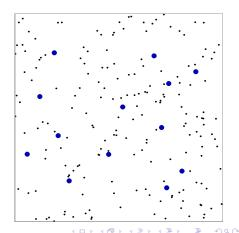
 Wireless case: heuristics exist



Efficient Broadcast

Without Network Coding

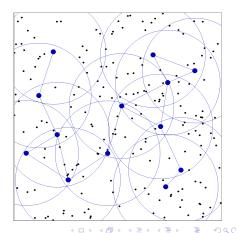
- Wireless case: heuristics exist
- Some subset of nodes retransmits messages



Efficient Broadcast

Without Network Coding

- Wireless case: heuristics exist
- Some subset of nodes retransmits messages
- Connected Dominating Set



Efficient Broadcast with Network Coding

Question:

What about Energy Efficient Broadcast with Network Coding in Wireless Networks?

- 4 回 2 - 4 回 2 - 4 回 2 - 4

æ

Efficient Broadcast with Network Coding

Results:

- Propose one way to do network coding ("rate selection")
- Show that it is energy efficient: "optimal at the transmission level"
 - asymptotically for some classes of networks
- Offers advantages over routing

・ 同 ト ・ ヨ ト ・ ヨ ト

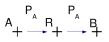
Network Coding Principle Network Coding: Energy-Efficient Broadcast

Network Coding Principle 1/2

Transmission without coding

Image nodes A and B wants to communicate, through one relay node R

- A sends a packet P_A to node R
- R forwards the packet P_A to node B



イロト イポト イヨト イヨト

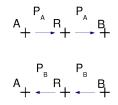
Network Coding Principle Network Coding: Energy-Efficient Broadcast

Network Coding Principle 1/2

Transmission without coding

Image nodes A and B wants to communicate, through one relay node R

- A sends a packet P_A to node R
- R forwards the packet P_A to node B
- B sends a packet P_B to node R
- R forwards the packet P_B to node A



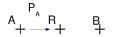
イロン 不同と 不同と 不同と

Network Coding Principle Network Coding: Energy-Efficient Broadcast

Network Coding Principle 2/2

With coding

• A sends a packet P_A to node R



・ロト ・回ト ・ヨト ・ヨト

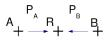
æ

Network Coding Principle Network Coding: Energy-Efficient Broadcast

Network Coding Principle 2/2

With coding

- A sends a packet P_A to node R
- B sends a packet P_B to node R



イロン イヨン イヨン イヨン

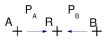
æ

Network Coding Principle Network Coding: Energy-Efficient Broadcast

Network Coding Principle 2/2

With coding

- A sends a packet P_A to node R
- B sends a packet P_B to node R
- R computes the packet $P_A \operatorname{xor} P_B$



・ロト ・回ト ・ヨト ・ヨト

Network Coding Principle Network Coding: Energy-Efficient Broadcast

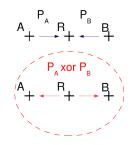
Network Coding Principle 2/2

With coding

- A sends a packet P_A to node R
- B sends a packet P_B to node R
- R computes the packet $P_A \operatorname{xor} P_B$
- R sends the coded packet to both nodes A and B
- A and B can decode and get P_b and P_a

Coding performed inside the network

- Ex. of another form of coding: linear coding, packets are vectors of a Galois Field (ex: GF(2⁸))
- linear combination: $P_{\text{send}} = \sum_i \alpha_i P_i$



Network Coding Principle Network Coding: Energy-Efficient Broadcast

(4 同) (4 回) (4 回)

Transmission-Level Efficiency

Transmission-level efficiency

- One transmission reaches several neighbor nodes
- Efficiency (at the trans. level): useful for several nodes
- ► Innovative ≜ useful
- ► Transmission-level optimality ≜ the transmission is useful for every receiver
- Difference with point-to-point link

Energy-Efficient Broadcast with Network Coding

Problem of Energy-Efficient Broadcast

- Single source broadcast: perf. depends on avg. rate of nodes??
- Select the rate of each node
- For these rates: maximum broadcast rate
- $\blacktriangleright \rightarrow$ number of transmissions per broadcast message

Optimal Solution: Energy-Efficient Broadcast


- Finding rate and cost (at same time):
 - Optimization problem
 - Linear Program [Wu et al. 2004] [Lun et al. 2004]
 - Solved in polynomial time
 - Distributed algorithms exist

Network Coding Principle Network Coding: Energy-Efficient Broadcast

Energy-Efficient Broadcast

Sample solution

- Sensor Network
- Linear Program:
 - ► ≈ N²M variables (here sparse matrix with 3710156 coefs)



Network Coding Principle Network Coding: Energy-Efficient Broadcast

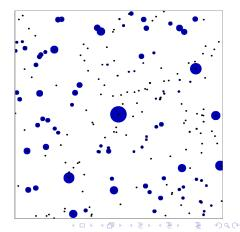
Energy-Efficient Broadcast

Sample solution

- Sensor Network
- Linear Program:
 - ► ≈ N²M variables (here sparse matrix with 3710156 coefs)
- Solution for the rate
 - Source rate = 1
 - Total rate = 9.0625

Issues

- Simple rate selection?
- How much to expect?



Rate Selection: IREN/IRON Performance of IREN/IRON Comparison with routing

イロン 不同と 不同と 不同と

æ

Our Approach: overview

Our Approach

Start with a simple rate selection

Rate Selection: IREN/IRON Performance of IREN/IRON Comparison with routing

< 🗇 🕨

Rate Selection

Rate Selection

 Starting point: same rate for all nodes = 1

Further Reasoning

- Assume homogeneous network: each node has $\approx M$ neighbors
- Consider: innovative packets
- If every received transmission is innovative,
- ► Then: node with *M* neighbors, would receive *M* useful packets per unit time
- ▶ Hence: the source needs to send *M* packets per second
- ▶ Problem: nodes on border may have less than *M* neighbors

Rate Selection: IREN/IRON Performance of IREN/IRON Comparison with routing

Rate Selection

Rate Selection

 Starting point: same rate for all nodes = 1

Further Reasoning

- Assume homogeneous network: each node has $\approx M$ neighbors
- Consider: innovative packets
- If every received transmission is innovative,
- Then: node with M neighbors, would receive M useful packets per unit time
- ▶ Hence: the source needs to send *M* packets per second

Problem: nodes on border may have less than M neighbors 2 Occ
 C.A., Song Yean Cho, Philippe Jacquet — WITS'07
 Near Optimal Broadcast with Network Coding

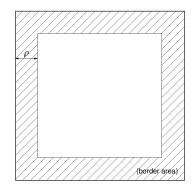


Rate Selection: IREN/IRON Performance of IREN/IRON Comparison with routing

Proposed Rate Selection

Rate Selection: IREN/IRON

- Increased Rate for Exceptional Nodes (IREN):
 rate M for the source, and nodes in the border area
- Identical Rate for Other Nodes (IRON):
 rate 1 for other nodes
- (M: number of neighbors)



Rate Selection: IREN/IRON Performance of IREN/IRON Comparison with routing

イロト イポト イヨト イヨト

Performance of the Rate Selection IREN/IRON

Key result

Maximum broadcast rate with IREN/IRON

Theorem

For a lattice: the maximum broadcast rate is exactly M

Theorem

For a random graphs: $\frac{\text{maximum broadcast rate}}{M} \xrightarrow{p} 1$, asymptotically, when density M grows (and density M grows fast enough compared to network width L

- e.g. $M = L^{\theta}$ with $\theta > 0$)

Proof.

Discrete geometry, min-cut computation and probability

Rate Selection: IREN/IRON Performance of IREN/IRON Comparison with routing

Overview of the proof for lattice

Proof: maximum broadcast rate $\geq M$

| • | • | • | • | • | • | • | • | • | • | • | • | • |
|---|---|---|---|---|---|---|---|---|---|---|---|---|
| • | • | • | • | ٠ | • | • | • | • | • | • | • | ٠ |
| • | • | • | • | • | • | • | • | • | • | • | • | ٠ |
| • | • | • | • | • | • | • | • | • | • | • | • | • |
| • | • | • | • | • | • | • | • | • | • | • | • | • |
| • | ٠ | • | • | • | • | • | • | • | • | • | • | • |
| • | • | • | • | ٠ | • | • | • | • | • | • | • | ٠ |
| • | ٠ | • | • | ٠ | ٠ | • | • | • | ٠ | • | • | • |
| • | ٠ | • | • | ٠ | ٠ | • | • | • | ٠ | • | • | • |
| • | ٠ | • | • | ٠ | ٠ | • | • | • | ٠ | • | • | • |
| • | ٠ | • | • | ٠ | ٠ | • | • | • | ٠ | ٠ | • | ٠ |
| • | ٠ | • | • | ٠ | ٠ | • | • | • | ٠ | • | • | • |
| • | • | • | ٠ | • | • | • | • | • | • | • | ٠ | • |

・ロト ・回ト ・ヨト ・ヨト

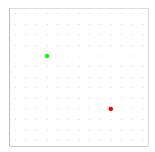
æ

Rate Selection: IREN/IRON Performance of IREN/IRON Comparison with routing

Overview of the proof for lattice

Proof: maximum broadcast rate $\geq M$

s source, *t* any of the dest.

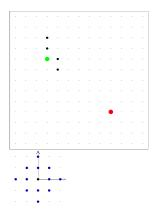


Rate Selection: IREN/IRON Performance of IREN/IRON Comparison with routing

Overview of the proof for lattice

Proof: maximum broadcast rate $\geq M$

- **s** source, *t* any of the dest.
- For any U subset : t ∈ U must show it receives enough packets (cut)



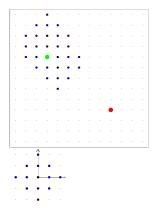
Rate Selection: IREN/IRON Performance of IREN/IRON Comparison with routing

Overview of the proof for lattice

Proof: maximum broadcast rate $\geq M$

- **s** source, *t* any of the dest.
- For any U subset : t ∈ U must show it receives enough packets (cut)
- Neighborhood of U (including U): Minkowski sum:

$$(U \oplus R) \triangleq \{u + v : u \in U, v \in R\}$$



Rate Selection: IREN/IRON Performance of IREN/IRON Comparison with routing

Overview of the proof for lattice

Proof: maximum broadcast rate $\geq M$

- **s** source, *t* any of the dest.
- For any U subset : t ∈ U must show it receives enough packets (cut)
- Neighborhood of U (including U): Minkowski sum:

 $(U \oplus R) \triangleq \{u + v : u \in U, v \in R\}$

- ► Neighbors of *U* (without *U*), ΔU : $\Delta U = (U \oplus R) \setminus U$
- Brunn-Minkowski inequality for finite sets: |A ⊕ B| ≥ |A| + |B| 1
- Sum of rates to $U \ge |R| 1 = M$


| | | | • | | | | | | |
|--|---|---|---|---|---|---|--|--|--|
| | | • | • | • | | | | | |
| | • | • | | • | • | | | | |
| | • | • | | • | • | | | | |
| | • | • | | | • | • | | | |
| | | • | • | | • | • | | | |
| | | | • | • | • | | | | |
| | | | | • | | | | | |
| | | | | | | | | | |
| | | | | | | | | | |
| | | | | | | | | | |
| | | | | | | | | | |
| | | | | | | | | | |

Rate Selection: IREN/IRON Performance of IREN/IRON Comparison with routing

Overview of the proof for unit disk graphs

Unit disk graphs

Seq. of random unit disk graphs




・ 同 ト ・ ヨ ト ・ ヨ ト

Rate Selection: IREN/IRON Performance of IREN/IRON Comparison with routing

Overview of the proof for unit disk graphs

Unit disk graphs

- Seq. of random unit disk graphs
- Create a virtual (embedded) lattice
- Map the nodes to the virtual lattice
- ► Capacity of an s-t cut, related to capacity of s_L-t_L cut on the virtual lattice: C_{min} ≥ m_{min}C^(L)_{min}
- When M → ∞ fast enough, the results of the lattice are generalized to the seq. of unit disk graphs.



Rate Selection: IREN/IRON Performance of IREN/IRON Comparison with routing

イロト イポト イヨト イヨト

Energy-efficiency

Energy-efficiency and optimality

- Assumption behind IREN/IRON:
 - every transmission is *innovative*, and received rate = M (1 per M neighbors)
- Proven: broadcast rate $\approx M$
- Indeed: \approx every transmission is innovative
- Optimality: comes from reaching information-theoretic bound for each transmission
 - Transmission-level optimality
- **Except**: issues for the border nodes and random graphs

Rate Selection: IREN/IRON Performance of IREN/IRON Comparison with routing

Asympotic Optimality

Bound for Energy-efficiency

- N nodes; and at most M_{\max} neighbors for any node
- Minimum transmissions per broadcast: $E_{\text{bound}} = \frac{N}{M_{\text{max}}}$
- Actual transmissions per broadcast: $E_{\text{cost}} = \frac{\text{transmission rate}}{\text{broadcast rate}}$

Theorem

For lattice graphs, cost per broadcast of IREN/IRON converges towards cost of the bound, i.e. $\frac{E_{\rm cost}}{E_{\rm bound}} \rightarrow 1$, when L grows to ∞ and range ρ is fixed.

Theorem

For random graphs, $\frac{E_{\text{cost}}}{E_{\text{bound}}} \xrightarrow{p} 1$ when L grows to ∞ , density grows as $M = L^{\theta}$, with $0 < \theta < 1$.


Asymptotic Optimality

Stronger result than optimality of linear program

Comparison with routing

- In wired networks, [Edmonds, 1972], for broadcast routing is sufficient.
- In wireless networks, it is different, logic from [Widmer et al. 2005]:
 - except the source, every retransmitter receives from a node
 - when retransmit, common neighbors receive
- ▶ Hence asymptotically, at least $\left(\frac{2\pi}{3} \frac{\sqrt{3}}{2}\right) \approx 0.391...$ of the area receives redundant transmissions.





Asymptotic Optimality

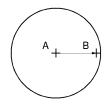
Stronger result than optimality of linear program

Comparison with routing

- In wired networks, [Edmonds, 1972], for broadcast routing is sufficient.
- In wireless networks, it is different, logic from [Widmer et al. 2005]:
 - except the source, every retransmitter receives from a node
 - when retransmit, common neighbors receive
- Hence asymptotically, at least

$$\left(\frac{2\pi}{3}-\frac{\sqrt{3}}{2}
ight)pprox 0.391\ldots$$
 of the area

receives redundant transmissions.



Asymptotic Optimality

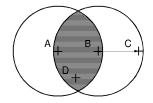
Stronger result than optimality of linear program

Comparison with routing

- In wired networks, [Edmonds, 1972], for broadcast routing is sufficient.
- In wireless networks, it is different, logic from [Widmer et al. 2005]:
 - except the source, every retransmitter receives from a node
 - when retransmit, common neighbors receive
- Hence asymptotically, at least

$$\left(\frac{2\pi}{3}-\frac{\sqrt{3}}{2}\right)pprox 0.391\ldots$$
 of the area

receives redundant transmissions.



Rate Selection: IREN/IRON Performance of IREN/IRON Comparison with routing

イロト イポト イヨト イヨト

Summary

Summary

- Presented a rate selection: IREN/IRON
- Computed its performance (maximum broadcast rate from the source)
- Shows that it is optimal, asymptotically
- Offers advantages over routing

Future Work

- Simple rate selection for given graph? Non-homogeneous?
- Fully distributed operation?
- Realistic wireless models?

Rate Selection: IREN/IRON Performance of IREN/IRON Comparison with routing

・ロン ・回 と ・ヨン ・ヨン

æ

Thank you for your attention