

An Upper Bound on the Average Size of Silhouettes—Une borne supérieure sur la taille moyenne des silhouettes

Marc Glisse, Sylvain Lazard

▶ To cite this version:

Marc Glisse, Sylvain Lazard. An Upper Bound on the Average Size of Silhouettes——Une borne supérieure sur la taille moyenne des silhouettes. [Research Report] 2007. inria-00130035v1

HAL Id: inria-00130035 https://inria.hal.science/inria-00130035v1

Submitted on 8 Feb 2007 (v1), last revised 16 Feb 2007 (v2)

HAL is a multi-disciplinary open access archive for the deposit and dissemination of scientific research documents, whether they are published or not. The documents may come from teaching and research institutions in France or abroad, or from public or private research centers. L'archive ouverte pluridisciplinaire **HAL**, est destinée au dépôt et à la diffusion de documents scientifiques de niveau recherche, publiés ou non, émanant des établissements d'enseignement et de recherche français ou étrangers, des laboratoires publics ou privés.



INSTITUT NATIONAL DE RECHERCHE EN INFORMATIQUE ET EN AUTOMATIQUE

An Upper Bound on the Average Size of Silhouettes

Marc Glisse — Sylvain Lazard

N° ????

Février 2007

Thème SYM





An Upper Bound on the Average Size of Silhouettes

Marc Glisse* , Sylvain Lazard*

Thème SYM — Systèmes symboliques Projet Vgas

Rapport de recherche n°???? — Fvrier 2007 — 19 pages

Abstract: It is a widely observed phenomenon in computer graphics that the size of the silhouette of a polyhedron is much smaller than the size of the whole polyhedron. This paper provides, for the first time, theoretical evidence supporting this for a large class of objects, namely for polyhedra that approximate surfaces in some reasonable way; the surfaces may be non-convex and non-differentiable and they may have boundaries. We prove that such polyhedra have silhouettes of expected size $O(\sqrt{n})$ where the average is taken over all points of view and n is the complexity of the polyhedron.

Key-words: silhouette, polyhedron, upper bound

* INRIA Lorraine - Université Nancy 2, LORIA, Campus Scientifique, B.P. 239, 54506 Nancy, France. Firstname.Name@loria.fr.

Unité de recherche INRIA Lorraine LORIA, Technopôle de Nancy-Brabois, Campus scientifique, 615, rue du Jardin Botanique, BP 101, 54602 Villers-Lès-Nancy (France) Téléphone : +33 3 83 59 30 00 — Télécopie : +33 3 83 27 83 19

Une borne suprieure sur la taille moyenne des silhouettes

Résumé : Il est connu en infographie que la taille de la silhouette d'un polydre s'avre souvent, en pratique, bien plus petite que la taille du polydre entier. Cet article est le premier fournir des preuves thoriques justifiant cette observation pour une large classe d'objets : les polydres qui approximent des surfaces de manire raisonnable ; les surfaces considres ne sont pas ncessairement convexes ou lisses et elles peuvent avoir un bord. Nous prouvons qu'un tel polydre de taille n a, en moyennant sur tous les points de vue l'infini, une silhouette de taille $O(\sqrt{n})$.

Mots-clés : silhouette, polydre, borne suprieure

1 Introduction

The silhouette of a polyhedron with respect to a given viewpoint is, roughly speaking, the set of edges incident to a front and a back face. Silhouettes arise in various problems in computer graphics such as hidden surface removal and shadow computations (see [3, 4, 5] for some recent references) and algorithms to compute them efficiently have been well-studied (see the survey by Isenberg et al. [6]). They are important in shape recognition; Sander et al. [9] claim that the silhouette "is one of the strongest visual cues of the shape of an object".

It is a widely accepted fact that the silhouette of a polyhedron is usually much smaller than the whole polyhedron. Sander et al. [9], for instance, state the largely repeated claim that the silhouette of a mesh is often of size $\Theta(\sqrt{n})$ where *n* is the number of faces of the mesh. An experimental study by Kettner and Welzl [7] confirms this for a set of realistic objects. This experimental study was extended by McGuire [8] to a larger database of larger objects for which the observed size of the silhouette is approximately $n^{0.8}$.

There are few theoretical results supporting these observations. Kettner and Welzl [7] prove that a convex polyhedron that approximates a sphere with Hausdorff distance ε has $\Theta(1/\varepsilon)$ edges, and a random orthographic projection of such a polytope has $\Theta(1/\sqrt{\varepsilon})$ silhouette edges. Alt et al. [1] give conditions under which it can be proved that the average silhouette of a *convex* polyhedron has size $O(\sqrt{n})$ and give additional conditions under which the worst-case size is provably sub-linear.

The goal of this paper is to study the average silhouette size of *non-convex* polyhedra. Convexity is a very strong assumption, which was crucial in the previous theoretical results. Here, rather, we assume that the polyhedron is a good approximation of some fixed (not necessarily convex) surface. Notice that it is very difficult to guarantee anything on the *worst-case* complexity of the silhouette of a polyhedron unless it approximates a strictly convex surface. Alt et al. [1] give an example of a polyhedral approximation of a section of

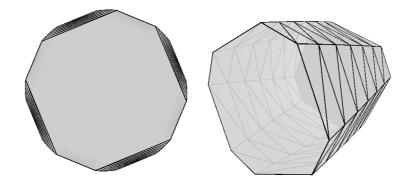


Figure 1: A worst-case linear silhouette (left) of a polyhedron approximating a cylinder.

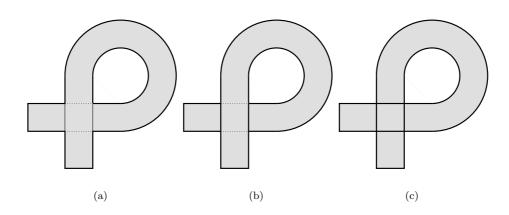


Figure 2: Three different notions of silhouettes: (a) outline of a solid, as cast by its shadow, (b) rim of an opaque object, and (c) rim of a transparent object.

a cylinder with worst-case silhouette size $\Theta(n)$ (see Figure 1). Moreover, their example can be modified in such a way that the surface is smooth, and its polyhedral approximation is as "nice" as one might hope (for instance, it can be required that the faces are fat triangles that all have almost the same size).

In this paper we prove an upper bound on the *expected size* of the silhouette for random viewpoints. We prove that the silhouette of a polyhedron that approximates a surface in a reasonable way has expected size $O(\sqrt{n})$. Note that the average is taken over all viewpoints for a given surface, and not on a set of surfaces.

In Section 2, we define precisely the notion of silhouette for polyhedra and general surfaces. We then present and prove our main result in Section 3 and conclude in Section 4.

2 Definitions

The term silhouette has been used in the literature to represent several different notions, depending on the application, reflecting such issues as: is the object considered opaque or transparent? Is occlusion taken into account? Is one interested by what the eye perceives, *i.e.*, a plane curve, or by the space curve which gave birth to it? In the area of photography, for instance, a silhouette (also called apparent boundary) is defined as an outline of a solid object, as cast by its shadow, that appears dark against a light background (Figure 2(a)). In the field of computer vision, by contrast, the silhouette (also called rim, profile or contour generator) is roughly defined as the curve on the surface that separates front face regions from the back ones, either for opaque (Figure 2(b)) or for transparent (Figure 2(c)) objects.

In this paper we prove an upper bound on the size of the transparent silhouette; since such a silhouette contains the apparent boundary and the contour, our bounds also apply to all these types of silhouettes. In the rest of the paper the term silhouette will be used to mean transparent silhouette.

In the rest of this section we give a formal definition of silhouettes of polyhedra and then provide a definition for more general surfaces.

2.1 Polyhedra

The (transparent) silhouette of a polyhedron from a viewpoint (possibly at infinity) is the set of edges that are adjacent to a front face and a back face. A face is considered a front face if the angle between its normal vector and a vector from a point of the face to the viewpoint is acute, and a back face if that angle is larger than $\pi/2$. If the point of view is in the plane containing the face, we refer to the definition of silhouettes for the case of general surfaces. The normal vectors should point outwards, but what really matters is that the orientation is consistent for the two faces that share this edge, so this definition also applies to non-orientable (necessarily self-intersecting) polyhedra.

In this paper, we call complexity of a silhouette (of a polyhedron) its number of edges.

2.2 General surfaces

Our objective is to bound the size of the silhouette of a polyhedron. To achieve this goal, we need to relate the silhouette of the polyhedron to the silhouette of the surface it approximates, which means we need a definition of silhouettes that applies to a larger class of objects. Although this may seem unintuitive, we first define the silhouette as a set of rays, and then relate this to the more usual concept of a set of points on the surface.

Let S be a compact 2-manifold without boundary. It separates \mathbb{R}^3 in two non-empty open regions; call \mathscr{O} and \mathscr{O}' their closures (so $\mathscr{O} \cap \mathscr{O}' = S$ and $\mathscr{O} \cup \mathscr{O}' = \mathbb{R}^3$). Let V be a viewpoint not on S but possibly at infinity. The (transparent) *silhouette* of S from V is the set of rays R starting from V that are tangent to S in a non-crossing way (R may cross S elsewhere). More formally, we require that there exists an open segment u of R that contains a connected component of $R \cap S$ and is contained either in \mathscr{O} or \mathscr{O}' .

This definition defines a set of rays. The silhouette can also be seen as the trace of this set of rays on the surface. More precisely, for each ray R on the silhouette, we consider the closest point to V on each connected component of $R \cap S$ that satisfies the non-crossing property. This definition is consistent with the one given for the particular case of polyhedra, and is the one we will use in this paper.

For a given viewpoint at infinity, we define the (projected) *length* of the silhouette as the length (counted with multiplicity if several points have the same projection) of the projection of the silhouette, along the direction given by the viewpoint, on an orthogonal plane.

Remark. The definition of the silhouette can be extended to cases where S is not a 2manifold, but an immersion of a compact 2-manifold. More precisely, we have a 2-manifold S' and an application $f : S' \to \mathbb{R}^3$ such that S = f(S') and for any point on S' there exists a neighborhood U of that point such that U and f(U) are homeomorphic. The local orientation is sufficient to decide whether R crosses S or not (note that more complicated things can happen than crossing or being tangent, even with smooth surfaces; for instance, the surface may ripple an infinite number of times in the neighborhood of a point, making it impossible to define on which side of S R is near the intersection point). This remark extends to the whole paper and, in particular, to Theorem 1. However, we do not give either a definition or a proof of this, as it would uselessly make everything more obscure.

3 Main results

Let S be a compact 2-manifold without boundary whose silhouettes have finite average length, $\operatorname{silh}(S)$, where the average is taken over all viewpoints at infinity. Let P_n be a polyhedron with n triangular faces, that is homeomorphic to S through $f_n : P_n \to S$, such that:

- 1. the length of any edge of P_n is at least $\frac{\alpha}{\sqrt{n}}$ and
- 2. for any point x on P_n , $d(x, f_n(x)) < \frac{\beta h(x)}{\sqrt{n}}$ where h(x) is the smallest height of the triangle(s) of P_n that contain(s) x,

where α and β are two arbitrary positive numbers and d() denotes the Euclidean distance.

Theorem 1. The expected complexity of the silhouette of P_n is $O(\sqrt{n})$, where the average is taken over all viewpoints at infinity. More precisely, for any n, the expected complexity is at most

$$\left(15\,\beta + \frac{24}{\alpha}\,\operatorname{silh}(S)\right)\sqrt{n}.$$

Note that the bound is valid for any n and any polyhedron P_n satisfying the above assumptions. Note also that the bound depends on S only by the average length of its silhouette.

We first clarify the meaning of the hypotheses on P_n and their implications. We then prove Theorem 1 in Section 3.2. We finally show in Section 3.3 how Theorem 1 can be generalized to surfaces with boundary and viewpoints at finite distance. In particular, we prove the following result.

Let S' be any compact two-manifold with boundary of finite length and whose silhouette has finite average length (taken over all viewpoints at infinity).

Theorem 2. Any mesh P_n with n triangular faces that approximates S' according to Hypotheses 1 and 2 has a silhouette of expected complexity $O(\sqrt{n})$ when the viewpoint is chosen uniformly at random in a ball.

3.1 Meaning of the hypotheses

Hypothesis 1 is here to avoid short edges. The main idea of the proof is to link the complexity of the silhouette to its length, and arbitrarily short edges would make this impossible. Now the $\frac{1}{\sqrt{n}}$ factor makes sense: intuitively, since the polyhedron has *n* faces, each face has area of order $\frac{1}{n}$, which means that the edges have length of order $\frac{1}{\sqrt{n}}$.

Hypothesis 2 is rather technical, and we discuss instead the meaning of the following two more intuitive hypotheses, which, together with Hypothesis 1, imply¹ Hypothesis 2.

- 3. The faces of P_n are fat.
- 4. For any x on P_n , $d(x, f_n(x)) < \frac{\gamma}{n}$, where γ is some positive constant.

Hypothesis 3 is quite natural. Hypothesis 4 ensures that P_n approximates S. Furthermore, the $\frac{1}{n}$ factor is reasonable; indeed, in 2D, when considering a regular polygon with edge length $\Theta(\frac{1}{\sqrt{n}})$ inscribed in a circle of radius 1, the maximal distance between a point on the polygon and the circle is $\Theta(\frac{1}{n})$. The situation is the same in 3D. Basically it means that the error when approximating the surface with a plane is of the second order.

Our hypotheses (1-3-4 or 1-2) ensure that the homeomorphism f_n has good properties, that is that, roughly speaking, the polyhedron can be obtained by only a small perturbation of the surface while keeping the normal vectors in approximately the same directions. This is crucial for our proof since otherwise, for example, a cylinder can be approximated by a lantern of Schwarz [10] (see Figure 3(a)) whose silhouette has expected complexity $\Theta(n)$ and unbounded length.

Notice that the existence of polyhedra with arbitrarily large number of edges that approximate the surface according to these hypotheses is a constraint on the surface. Not every surface admits such an approximation (think of the neighborhood of 0 in the surface defined by $z = (x^2 + y^2)^{1/8}$ as shown in Figure 3(b)). However, the class of surfaces for which such approximations exist is quite large. It includes, in particular, smooth surfaces and polyhedra with fat faces.

3.2 Proof of Theorem 1

We consider a point of view chosen randomly at infinity. We call l_e the length of an edge e of polyhedron P_n and θ_e the exterior dihedral angle associated to e (see Figure 4).

Let T_e denote the union of the two triangles adjacent to edge e (including e but not the other edges). For any part \mathcal{R} of S, let $\operatorname{silh}(\mathcal{R})$ be the average length of the part of the silhouette of S that lies in \mathcal{R} .

We first recall a classical formula on the expected size of silhouettes which can also be found, for instance, in [8].

¹Indeed, for any x in P_n , Hypotheses 1 and 3 imply that $h(x) \ge \delta/\sqrt{n}$ for some positive constant δ ; Hypothesis 2 then follows from Hypothesis 4 since $h(x)/\sqrt{n} \ge \delta/n \ge \delta/\gamma \cdot d(x, f_n(x))$.




Figure 3: (a) Two half lanterns of Schwarz (courtesy of Boris Thibert). (b) A surface that cannot be approximated with the right properties.

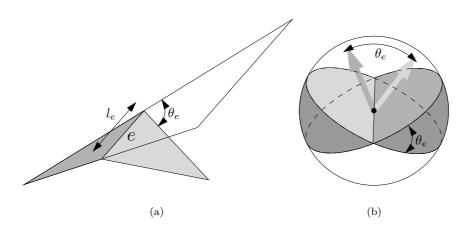


Figure 4: (a) Length and dihedral angle of an edge; (b) set of directions for which e is on the silhouette.

An edge e is on the silhouette if the direction of view is in the dark area of the sphere of directions of Figure 4(b). The angular measure of this region is $4\theta_e$, which means that the probability for e to be on the silhouette is θ_e/π . The expected number of edges on the silhouette is thus

$$E = \frac{1}{\pi} \sum_{\text{edge } e} \theta_e.$$

We now state our main lemma. The general idea of this lemma is that under strong hypotheses (S has bounded curvature, the edges have length $\Theta(\frac{1}{\sqrt{n}})$, and Hypotheses 3 and 4 are satisfied), one can prove that $\theta_e \leq \frac{C}{\sqrt{n}}$ for some constant C. In cases where this inequality does not hold, edge e is near some kind of edge of the surface, or at least some feature that will appear quite often on the silhouette and we are going to charge this edge to the silhouette of S.

Lemma 3. For any edge e on P_n ,

$$\theta_e \leqslant \frac{C}{\sqrt{n}} + \frac{8\pi}{l_e} \operatorname{silh}(f_n(T_e)) \quad \text{with} \quad C = 31.3 \,\beta.$$

Theorem 1 follows from Lemma 3. Indeed, since P_n has $\frac{3n}{2}$ edges, each of length at least $\frac{\alpha}{\sqrt{n}}$ (by Hypothesis 1), we get that the expected complexity of the silhouette is

$$E \leqslant \frac{1}{\pi} \frac{3n}{2} \frac{C}{\sqrt{n}} + 8 \frac{\sqrt{n}}{\alpha} \operatorname{3} \operatorname{silh}(S)$$

because $\sum_{\text{edge } e} \operatorname{silh}(f_n(T_e)) = 3 \operatorname{silh}(S)$ since the length of the silhouette of S that lies in the

image (through f_n) of a triangle is counted three times (once per edge). Hence,

$$E \leq \left(15\beta + \frac{24}{\alpha}\operatorname{silh}(S)\right)\sqrt{n} = O\left(\sqrt{n}\right).$$

Proof of Lemma 3. The idea of the proof is as follows. Consider the set of directions for which e is on the silhouette. We first construct a subset Ω of these directions whose measure is a constant times $\theta_e - \frac{C}{\sqrt{n}}$ (see Figure 5). We then prove a lower bound on the length of the silhouette of $f_n(T_e)$ for all these directions, and deduce the result.

Let C be a positive constant, whose value will be defined later (see Equation 2). For any edge e on P_n , we can assume that $\theta_e - \frac{C}{\sqrt{n}} > 0$ since, otherwise, $\theta_e \leq \frac{C}{\sqrt{n}}$ and there is nothing else to prove.

The set of directions for which e is on the silhouette is the set of directions between the planes defined by the faces adjacent to e. Rotate each face about e by an angle of $\frac{C}{2\sqrt{n}}$ so that the exterior dihedral angle decreases by $\frac{C}{\sqrt{n}}$ (see Figure 5(a)). Ω is defined to be the

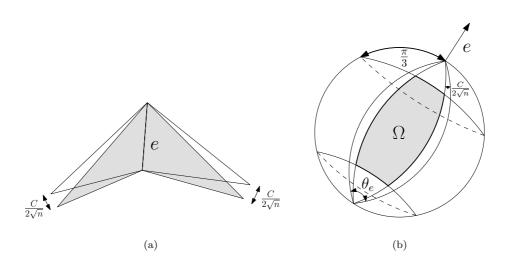


Figure 5: Construction of Ω .

set of directions between these two new planes that make an angle larger than $\pi/3$ with the line supporting e; Figure 5(b) shows one component of Ω , the other one consists of the symmetric set of opposite directions. The measure of the set of directions between these two planes is $4\left(\theta_e - \frac{C}{\sqrt{n}}\right)$. Restricting this set of directions to those that make an angle larger than $\pi/3$ with the line supporting e, we get, by integrating on the sphere of directions, that the measure of Ω is $2\left(\theta_e - \frac{C}{\sqrt{n}}\right)$.

The remaining step uses the property, which we prove in Corollary 5, that for all the directions in Ω , the silhouette of $f_n(T_e)$ has length at least $l_e/4$. Assuming this temporarily, we sum this inequality over Ω . The smaller side of the inequality is $2\frac{l_e}{4}(\theta_e - \frac{C}{\sqrt{n}})$. The larger side is the integral of the length of the silhouette of $f_n(T_e)$ over all directions in Ω , which is smaller than this same integral over all directions, that is $4\pi \sinh(f_n(T_e))$. Hence $4\pi \sinh(f_n(T_e)) \ge \frac{l_e}{2}(\theta_e - \frac{C}{\sqrt{n}})$, which concludes the proof.

We now state a lemma and its corollary which we used in the proof of Lemma 3 under the hypothesis that $\theta_e - \frac{C}{\sqrt{n}} > 0$. We can thus assume in the sequel that this property holds.

Let e' be the segment obtained by clipping from e all the points at distance less than $\frac{l_e}{4}$ from its extremities. Refer now to Figures 6(a)–(b).

Lemma 4. Any line with direction $d \in \Omega$ that intersects e' can be translated in a direction orthogonal to e and d until it becomes tangent to S in $f_n(T_e)$.

Corollary 5. For any direction d in Ω , the silhouette of $f_n(T_e)$ has length at least $\frac{l_e}{4}$.

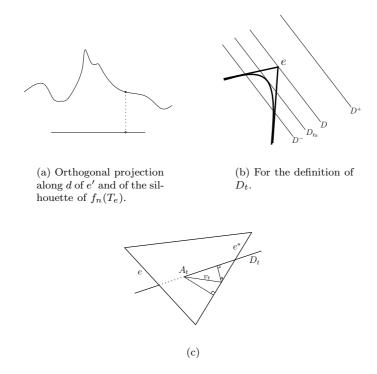


Figure 6: For the proofs of Lemma 4 and Corollary 5.

Proof. Consider the projection of e' and of the silhouette of $f_n(T_e)$ onto a plane orthogonal to d (see Figure 6(a)). It follows from Lemma 4 that, in that plane, each point on the projection of e' maps to a point on the projected silhouette in the direction orthogonal to e'. Hence, the projected silhouette is longer than the projection of e', which is at least $\frac{\sqrt{3}}{2}$ times the length of e' since d makes an angle of at least $\pi/3$ with e'. Thus the silhouette of $f_n(T_e)$ has length at least $\frac{\sqrt{3}}{2} \frac{l_e}{2} > \frac{l_e}{4}$.

Proof of Lemma 4. Let D denote a line with direction $d \in \Omega$ that intersects e'. Let T_1 and T_2 denote the two triangles adjacent to e and let h_1 and h_2 denote their respective smallest heights. Let $\chi_i = \beta h_i / \sqrt{n}$, $\chi^+ = \max(\chi_1, \chi_2)$, and $\chi^- = \min(\chi_1, \chi_2)$. Refer now to Figure 6(b). We call D_t , $t \in [-\chi^-, \chi^+]$, the line obtained by translating D at distance |t| in a direction orthogonal to the plane defined by e and d; positive values of t correspond to lines in the half-space bounded by the plane defined by e and D, and not containing T_e ; negative values of t correspond to lines in the other half-space. For clarity, we denote $D_{-\chi^-}$ by D^- and D_{χ^+} by D^+ .

By construction, D^+ is at distance χ^+ from T_e . Thus D^+ does not intersect $f_n(T_e)$, by Hypothesis 2. We prove that D^- intersects $f_n(T_e)$ and that no line D_t intersects the boundary of $f_n(T_e)$. This will imply that, sweeping D_t from D^+ to D^- , the first line D_{t_0} that intersects $f_n(T_e)$ is tangent to $f_n(T_e)$ at one of its interior point, which will conclude the proof.

We first prove that no line D_t intersects the boundary of $f_n(T_e)$. In other words, we prove that, for each edge e^* on the boundary of T_e , no line D_t intersects $f_n(e^*)$. Let T_i be the triangle (of T_e) containing e^* . By Hypothesis 2, it is sufficient to prove that the distance between D_t and e^* remains greater than or equal to χ_i for all t.

First notice that it is sufficient to prove that the distance between D_t and e^* remains greater than or equal to χ_i for all $t \in [-\chi^-, 0]$. Indeed, then, the distance between $D_0 = D$ and e^* is at least χ_i , and the distance between D_t and e^* increases for $t \ge 0$ (see Figure 6(b)).

Let Γ be the smallest angle d can make with the plane containing T_i and refer to Figure 6(c). Let A_t be the point of intersection between D_t and the plane containing T_i and v_t be the distance between A_t and the point on e^* that realizes the distance between D_t and e^* . The distance between D_t and e^* satisfies $d(D_t, e^*) \ge v_t \sin \Gamma \ge d(A_t, e^*) \sin \Gamma$. Hence, for proving that $d(D_t, e^*) \ge \chi_i$ for $t \le 0$, it is sufficient to prove that $d(A_t, e^*) \ge \frac{\chi_i}{\sin \Gamma}$ for $t \le 0$. We set $a = \frac{\chi_i}{\sin \Gamma}$ to simplify the notation.

We just proved that $d(A_t, e^*) \ge a$ implies $d(D_t, e^*) \ge \chi_i$ (for all t). Conversely, we have that $d(D_t, e^*) < \chi_i$ implies $d(A_t, e^*) < a$. Similarly, for edge e, we get that $d(D_t, e) < \chi_i$ implies $d(A_t, e) < a$. By definition of D_t , we have that $d(D_t, e) < \chi_i$ for $t \le 0$, thus $d(A_t, e) < a$ for $t \le 0$. Furthermore, the angle between e and segment $\{A_t \mid t \in [-\chi^-, \chi^+]\}$ is at least $\pi/3$ because this angle is at least the angle between their orthogonal projection on the plane defined by e and D that is the angle between e and D since all A_t lie in the plane spanned by D_t which projects on D; the lower bound of $\pi/3$ follows since the angle between e and D is at least $\pi/3$ by definition of Ω . Hence, the locus of points A_t , for $t \le 0$, lies in a region, denoted Υ , shown in dark gray in Figure 7(a). For proving that $d(A_t, e^*) \ge a$ for

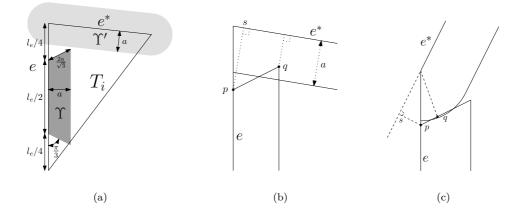


Figure 7: For the proof of Lemma 4.

 $t \leq 0$, it is thus sufficient to prove that this region does not intersect the set, denoted Υ' , of points at distance less than a from e^* (shown in light gray in Figure 7(a)).

Referring to Figures 7(b)–(c), let p be the endpoint of e' the closest to e^* and s be its projection on the line supporting e^* . If the two regions Υ and Υ' intersect, there exists a point q in the intersection that is at distance less than or equal to $\frac{2}{\sqrt{3}}a$ from p and at distance less than or equal to a from e^* ; thus $d(p,s) \leq d(p,e^*) \leq d(p,q) + d(q,e^*) \leq (1+\frac{2}{\sqrt{3}})a$. On the other hand, d(p,s) is one fourth of one of the heights of the triangle T_i and thus is at least $\frac{h_i}{4}$. Hence, if the two regions intersect, then $\frac{h_i}{4} \leq \left(1+\frac{2}{\sqrt{3}}\right) \frac{\chi_i}{\sin\Gamma}$. We postpone to Lemma 7 the proof that, with $C = 31.3 \beta$, we have $\frac{h_i}{4} > \left(1+\frac{2}{\sqrt{3}}\right) \frac{\chi_i}{\sin\Gamma}$, which implies that the two regions Υ and Υ' are disjoint. This concludes the proof that no line D_t intersects the boundary of $f_n(T_e)$.

We now prove that D^- intersects $f_n(T_e)$. Consider a projection, p(), along the direction d onto a plane orthogonal to d. We proved that, for any of the two triangles T_i , Υ is at distance at least χ_i from each edge $e^* \neq e$ of T_i . It follows that Υ lies in triangle T_i and thus that D_t intersects T_i for all $t \leq 0$. Therefore, D^- intersects T_i and is at distance at least χ_i from each edge $e^* \neq e$ of T_i . Furthermore, D^- is at distance $\chi^- = \min(\chi_1, \chi_2)$ from e, by definition. We now consider the triangle T_i for which $\chi_i = \chi^-$. It follows that D^- is at distance at least χ_i from all three edges of T_i . Thus D^- projects to a point $P = p(D^-)$ inside triangle $p(T_i)$, at distance at least χ_i from the three edges of $p(T_i)$ (see Figure 8).

Roughly speaking, by Hypothesis 2, the curve $f_n(\partial T_i)$ is at distance less than χ_i from ∂T_i (the boundary of T_i) thus its projection $p(f_n(\partial T_i))$ is at distance less than χ_i from the edges of $p(T_i)$. It is thus intuitively clear that $p(D^-)$ intersects $p(f_n(T_i))$, and thus that D^- intersects $f_n(T_i)$ (and thus $f_n(T_e)$).

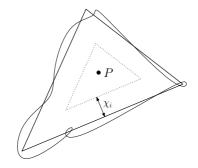


Figure 8: Projection of ∂T_i , $f_n(\partial T_i)$ and D^- .

More formally, consider the application g_n from the triangle $p(T_i)$ to the plane containing it such that, for any point x in T_i , the point p(x) is sent to the point $g_n(p(x)) = p(f_n(x))$. We first prove that the curves $p(\partial T_i)$ and $g_n(p(\partial T_i))$ are homotopic in $\mathbb{R}^2 \setminus P$. Consider the continuous application

$$\begin{array}{cccc} F: & \partial T_i \times [0,1] & \longrightarrow & \mathbb{R}^2 \\ & & (x,\lambda) & \longrightarrow & \lambda \, p(x) + (1-\lambda) \, g_n(p(x)) = \lambda \, p(x) + (1-\lambda) \, p(f_n(x)). \end{array}$$

F is an homotopy between the curves $p(\partial T_i)$ and $g_n(p(\partial T_i))$ in \mathbb{R}^2 . We prove that the image of F does not contain P, which yields the result. The triangle inequality gives

$$d(P, F(x, \lambda)) \ge d(P, p(x)) - d(F(x, \lambda), p(x)).$$

We have already proved that point P is at distance at least χ_i from p(x) for all points x in ∂T_i . On the other hand, the distance between p(x) and $p(f_n(x))$ is larger than or equal to the distance between p(x) and their barycenter $F(x, \lambda)$, for any $\lambda \in [0, 1]$. Hence

$$d(P, F(x, \lambda)) \ge \chi_i - d(p(x), p(f_n(x))).$$

Finally, since $d(p(x), p(f_n(x))) < \chi_i$ for all $x \in T_i$, by Hypothesis 2, we have that, for all $(x, \lambda), d(P, F(x, \lambda)) > 0$. Hence, the image of F does not contain point P and thus the curves $p(\partial T_i)$ and $g_n(p(\partial T_i))$ are homotopic in $\mathbb{R}^2 \setminus P$.

Now, we can contract $p(\partial T_i)$ to a point while remaining in $p(T_i)$. Composing this with g_n gives a contraction of $g_n(p(\partial T_i))$ in $g_n(p(T_i))$. On the other hand, there is no contraction of $p(\partial T_i)$ in $\mathbb{R}^2 \setminus P$ (since P is in $p(T_i)$), thus there is no contraction of its homotopic curve $g_n(p(\partial T_i))$ in $\mathbb{R}^2 \setminus P$. Hence, there exists a curve that is contractible in $g_n(p(T_i))$ but not in $\mathbb{R}^2 \setminus P$. It follows that $g_n(p(T_i))$ is not included in $\mathbb{R}^2 \setminus P$. Hence P is in $g_n(p(T_i)) = p(f_n(T_i))$. Therefore, D^- intersects $f_n(T_i)$ and thus $f_n(T_e)$, which concludes the proof.

We finally prove the two following simple technical lemmas which complete the proof of Theorem 1. Recall that Γ is the smallest angle a direction $d \in \Omega$ can make with the plane containing T_i .

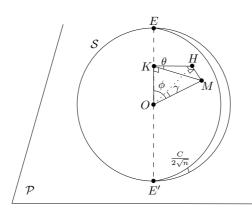


Figure 9: For the proof of Lemma 6

Lemma 6. $\sin \Gamma = \frac{\sqrt{3}}{2} \sin \frac{C}{2\sqrt{n}}$.

Proof. In the following, we identify the sphere of directions with a sphere S embedded in \mathbb{R}^3 ; let O denote its center. We assume that the embedding preserves directions (*i.e.*, for any direction d, the corresponding point M on S is such that d and OM have the same direction).

Refer to Figure 9. Let d be a direction in Ω and M be its corresponding point on S. Consider one of the T_i and let \mathcal{P} be the plane containing O and parallel to the plane containing T_i . Let H be the orthogonal projection of M onto plane \mathcal{P} . Let E and E' be the two points on S that correspond to the two (opposite) directions of segment e. Let K be the orthogonal projection of M (and H) onto the line EE'. Finally, let θ be the angle $\angle MKH$, ϕ be the angle $\angle MOK$, and γ be the angle $\angle MOH$.

It follows from these definitions that

$$\sin \gamma = \frac{HM}{OM} = \frac{HM}{KM} \frac{KM}{OM} = \sin \theta \, \sin \phi$$

Now, the angle γ is also the angle between direction d and the plane that contains T_i . Thus $\Gamma = \inf_{d \in \Omega} \gamma$, by definition of Γ . The angle θ is the angle between the plane containing T_i and the plane containing e and d. It thus follows from the definition of Ω that $\inf_{d \in \Omega} \theta = \frac{C}{2\sqrt{n}}$ (see Figure 5(a)). The angle ϕ is the angle between d and the line containing e. It thus also follows from the definition of Ω that $\inf_{d \in \Omega} \phi = \frac{\pi}{3}$. In addition, since γ , θ and ϕ are in $[0, \frac{\pi}{2}]$, we have

$$\sin \Gamma = \inf_{d \in \Omega} \sin \gamma$$
, $\inf_{d \in \Omega} \sin \theta = \sin \frac{C}{2\sqrt{n}}$ and $\inf_{d \in \Omega} \sin \phi = \sin \frac{\pi}{3}$.

Furthermore, the constraints on θ and ϕ in the definition of Ω are independent. Thus, the minima of θ and ϕ can be attained for the same direction d in Ω . It follows that

$$\inf_{d\in\Omega} (\sin\theta\,\sin\phi) = \inf_{d\in\Omega} \sin\theta \cdot \inf_{d\in\Omega} \sin\phi.$$

We can thus conclude that

$$\sin \Gamma = \inf_{d \in \Omega} \sin \gamma = \inf_{d \in \Omega} \sin \theta \sin \phi = \inf_{d \in \Omega} \sin \theta \inf_{d \in \Omega} \sin \phi = \frac{\sqrt{3}}{2} \sin \frac{C}{2\sqrt{n}}.$$

Lemma 7. $\frac{h_i}{4} > \left(1 + \frac{2}{\sqrt{3}}\right) \frac{\chi_i}{\sin\Gamma}$ with $C = 31.3 \beta$.

Proof. By Lemma 6, replacing χ_i and Γ by their values in the inequality $\frac{h_i}{4} > \left(1 + \frac{2}{\sqrt{3}}\right) \frac{\chi_i}{\sin \Gamma}$ gives

$$\frac{h_i}{4} > \left(1 + \frac{2}{\sqrt{3}}\right) \frac{\frac{\beta h_i}{\sqrt{n}}}{\frac{\sqrt{3}}{2}\sin\left(\frac{C}{2\sqrt{n}}\right)}$$

or equivalently

$$4\beta \left(1+\frac{2}{\sqrt{3}}\right) < \sqrt{n} \frac{\sqrt{3}}{2} \sin\left(\frac{C}{2\sqrt{n}}\right). \tag{1}$$

Notice first that for large enough values of n, using the approximation $\sin x \approx x$ in the neighborhood of zero, we derive the sufficient condition

$$C > \frac{16\beta}{\sqrt{3}} \left(1 + \frac{2}{\sqrt{3}} \right) \sim 19.9 \,\beta.$$

Now, since we want our result for all n, the computation is more complicated. Recall first that for any strictly concave function f, such that f(0) = 0, $f(x) > \frac{f(x_0)}{x_0}x$ for any $x \in (0, x_0)$. It follows that $\sin x > \frac{2}{\pi}x$ for any $x \in (0, \frac{\pi}{2})$. Since we assumed that $\theta_e - \frac{C}{\sqrt{n}} > 0$ and thus that $0 < \frac{C}{2\sqrt{n}} < \frac{\theta_e}{2} < \frac{\pi}{2}$, we get

$$\sin\left(\frac{C}{2\sqrt{n}}\right) > \frac{2}{\pi} \frac{C}{2\sqrt{n}}$$

To guarantee inequality (1), it is thus sufficient to have

$$4\beta\left(1+\frac{2}{\sqrt{3}}\right) \leqslant \sqrt{n}\,\frac{\sqrt{3}}{2}\,\frac{2}{\pi}\,\frac{C}{2\sqrt{n}}$$

or equivalently

$$C \ge \frac{8}{3} \left(2 + \sqrt{3} \right) \pi \beta \sim 31.27 \,\beta$$

INRIA

which concludes the proof. Note that we can set

$$C = 31.3\,\beta.\tag{2}$$

in the definition of Ω (in the proof of Lemma 3) since Inequality (1) is the only constraint on C.

(

3.3 Generalizations

We prove here Theorem 2. We first show that Theorem 1 generalizes to the case where the viewpoint is chosen randomly at finite distance. We then show that considering surfaces with boundary does not change the asymptotic expected complexity of the silhouette.

Point of view at finite distance. We have thus far restricted ourselves to the case where the viewpoint is chosen uniformly at random at infinity. However, our result applies to any distribution of viewpoints such that the probability for an edge e to be on the transparent silhouette is $O(\theta_e)$, where θ_e is the exterior dihedral angle associated to e; indeed, the expected number of edges on the silhouette is then $\sum_{edge e} O(\theta_e)$ and we get the result by

applying, as before, Lemma 3.² Such a distribution of viewpoints is obtained, in particular, when the point of view is chosen uniformly at random in a ball. This is also the case if S delimits a bounded region \mathcal{O} and the viewpoint is chosen uniformly at random in $B \setminus \mathcal{O}$, for a ball B.

Surfaces with boundary. Let S be a 2-manifold with boundary \mathcal{B} . We consider that the boundary is always on the transparent silhouette and so the definition of the transparent silhouette of a 2-manifold S with boundary is exactly that of a 2-manifold without boundary plus the boundary \mathcal{B} .

The surface S is approximated by a triangulated mesh P_n that satisfies Hypotheses 1 and 2, as in the case without boundary, except that now the mesh may not be a polyhedron (some edges may have only one adjacent face rather than two).

To give an upper bound on the number of edges on the silhouette of the mesh, we consider the boundary edges and the other (non-boundary) edges separately. For the non-boundary edges, the same reasoning as before still holds. For the boundary edges, it is easy to see that the length (in 3D) of the boundary of P_n cannot be much larger than the length of \mathcal{B} . Indeed, the two are homeomorphic, and the hypotheses imply that the image of an edge e, of length l_e , is a curve whose extremities lie at distance at least $l_e - 2\beta \cdot \frac{l_e}{\sqrt{n}} = \Omega(\frac{1}{\sqrt{n}})$ apart. This means that the length of \mathcal{B} is at least $\Omega(\frac{1}{\sqrt{n}})$ times the number of boundary edges of P_n . Hence, the number of boundary edges of P_n is at most $O(\sqrt{n})$ times the length of \mathcal{B} . So, if the length of \mathcal{B} is bounded, the expected complexity of the silhouette of P_n is $O(\sqrt{n})$.

²Note that, in Lemma 3, $\sinh(f_n(T_e))$ always refers to an expected length for a viewpoint chosen randomly at infinity.

4 Conclusion

This paper gives an idea of why, and when, the usual claim that the silhouette of a triangulated mesh has size $O(\sqrt{n})$ is valid. In particular, we have given a set of conditions such that any triangulated mesh approximating a surface in a way that satisfies those conditions has a silhouette of expected size $O(\sqrt{n})$. Roughly speaking, the mesh should have no short edges, its faces should be fat, and the distance between it and the surface it approximates should never be too large. The surface itself is not necessarily everywhere differentiable and may have boundaries.

A natural question to ask is whether meshes satisfying those conditions exist. In fact, for smooth surfaces, the meshes produced by Boissonnat and Oudot [2] are one such example. The critical property of the meshes they compute is that the ratio between the size of the largest and the smallest triangles remains bounded, although meshes are non-uniform with small triangles in areas of large curvature. However, in order to satisfy our conditions, nonsmooth surfaces with curved sharp edges (such as a flying saucer with a sharp equatorial arc) would have to be approximated by small triangles over the whole surface. Such meshes would have silhouettes of expected size $O(\sqrt{n})$ but then n would be much larger than necessary; it would be reasonable to replace the large number of triangles used to mesh large flat portions of the surface with a smaller number of large triangles, which would give a silhouette of size closer to linear. This explains why the observed expected size of silhouettes, as shown in [8], is larger than $O(\sqrt{n})$. The fact that non-uniform meshes approximating such surfaces appear, in computer graphics, to have silhouettes of expected size much smaller than n is thus likely due to additional properties of the surfaces or the meshes.

Acknowledgments

The authors wish to thank Gert Vegter, who introduced the problem to us, and gratefully acknowledge fruitful discussions on this topic with Helmut Alt, Olivier Devillers, Hazel Everett, Xavier Goaoc, Bruno Levy and Sylvain Petitjean.

References

- H. Alt, M. Glisse, and X. Goaoc. On the worst-case complexity of the silhouette of a polytope. In 15th Canadian Conference on Computational Geometry - CCCG'03, pages 51–55, 2003.
- [2] J.-D. Boissonnat and S. Oudot. Provably good sampling and meshing of surfaces. Graphical Models, special issue of Solid Modeling, 67(5):405–451, 2005.
- [3] F. Duguet. Shadow computations using robust epsilon visibility. Research Report 5167, INRIA, 2004.

- [4] F. Duguet and G. Drettakis. Robust epsilon visibility. In J. Hughes, editor, Proceedings of ACM SIGGRAPH 2002, pages 567–575. ACM Press / ACM SIGGRAPH, July 2002.
- [5] A. Efrat, L. J. Guibas, O. A. Hall-Holt, and L. Zhang. On incremental rendering of silhouette maps of polyhedral scene. In SODA '00: Proceedings of the eleventh annual ACM-SIAM symposium on Discrete algorithms, pages 910–917, Philadelphia, PA, USA, 2000. Society for Industrial and Applied Mathematics.
- [6] T. Isenberg, B. Freudenberg, N. Halper, S. Schlechtweg, and T. Strothotte. A developer's guide to silhouette algorithms for polygonal models. *IEEE Comput. Graph. Appl.*, 23(4):28–37, 2003.
- [7] L. Kettner and E. Welzl. Contour edge analysis for polyhedron projections. In W. Strasser, R. Klein, and R. Ra, editors, *Geometric Modeling: Theory and Practice*, pages 379–394. Springer, 1997.
- [8] M. McGuire. Observations on silhouette sizes. Journal of Graphics Tools, 9(1):1–12, 2004.
- [9] P. V. Sander, X. Gu, S. J. Gortler, H. Hoppe, and J. Snyder. Silhouette clipping. In SIGGRAPH '00: Proceedings of the 27th annual conference on Computer graphics and interactive techniques, pages 327–334, New York, NY, USA, 2000. ACM Press / Addison-Wesley Publishing Co.
- [10] H. A. Schwarz. Sur une définition erronée de l'aire d'une surface courbe. In Gesammelte Mathematische Abhandlungen, volume 1, pages 309–311. Springer-Verlag, 1890.



Unité de recherche INRIA Lorraine LORIA, Technopôle de Nancy-Brabois - Campus scientifique 615, rue du Jardin Botanique - BP 101 - 54602 Villers-lès-Nancy Cedex (France)

Unité de recherche INRIA Futurs : Parc Club Orsay Université - ZAC des Vignes 4, rue Jacques Monod - 91893 ORSAY Cedex (France) Unité de recherche INRIA Rennes : IRISA, Campus universitaire de Beaulieu - 35042 Rennes Cedex (France) Unité de recherche INRIA Rhône-Alpes : 655, avenue de l'Europe - 38334 Montbonnot Saint-Ismier (France) Unité de recherche INRIA Rocquencourt : Domaine de Voluceau - Rocquencourt - BP 105 - 78153 Le Chesnay Cedex (France) Unité de recherche INRIA Sophia Antipolis : 2004, route des Lucioles - BP 93 - 06902 Sophia Antipolis Cedex (France)

> Éditeur INRIA - Domaine de Voluceau - Rocquencourt, BP 105 - 78153 Le Chesnay Cedex (France) http://www.inria.fr ISSN 0249-6399