

# Quick and practical run-time evaluation of multiple program optimizations

Grigori Fursin, Albert Cohen, Michael O'Boyle, Olivier Temam

# ▶ To cite this version:

Grigori Fursin, Albert Cohen, Michael O'Boyle, Olivier Temam. Quick and practical run-time evaluation of multiple program optimizations. First International Conference on High-Performance Embedded Architectures and Compilers, HiPEAC 2005, Nov 2005, Barcelona, Spain. inria-00084110

# HAL Id: inria-00084110 https://inria.hal.science/inria-00084110

Submitted on 5 Jul 2006

**HAL** is a multi-disciplinary open access archive for the deposit and dissemination of scientific research documents, whether they are published or not. The documents may come from teaching and research institutions in France or abroad, or from public or private research centers.

L'archive ouverte pluridisciplinaire **HAL**, est destinée au dépôt et à la diffusion de documents scientifiques de niveau recherche, publiés ou non, émanant des établissements d'enseignement et de recherche français ou étrangers, des laboratoires publics ou privés.

# Quick and practical run-time evaluation of multiple program optimizations

Grigori Fursin, 1,2 Albert Cohen, 1 Michael O'Boyle2 and Olivier Temam1

Members of HiPEAC, ALCHEMY Group, INRIA Futurs and LRI, Paris-Sud University, France

 $\label{eq:cohen} $$\{\text{grigori.fursin,albert.cohen,olivier.temam}\}$ @inria.fr $$^2$ Member of HiPEAC, Institute for Computing Systems Architecture, University of Edinburgh, $$UK$$ 

mob@inf.ed.ac.uk

**Abstract.** This article aims at making iterative optimization practical and usable by speeding up the evaluation of a large range of optimizations. Instead of using a full run to evaluate a single program optimization, we take advantage of periods of stable performance, called phases. For that purpose, we propose a low-overhead phase detection scheme geared toward fast optimization space pruning, using code instrumentation and versioning implemented in a production compiler.

Our approach is driven by simplicity and practicality. We show that a simple phase detection scheme can be sufficient for optimization space pruning. We also show it is possible to search for complex optimizations at run-time without resorting to sophisticated dynamic compilation frameworks. Beyond iterative optimization, our approach also enables one to quickly design self-tuned applications.

Considering 5 representative SpecFP2000 benchmarks, our approach speeds up iterative search for the best program optimizations by a factor of 32 to 962. Phase prediction is 99.4% accurate on average, with an overhead of only 2.6%. The resulting self-tuned implementations bring an average speed-up of 1.4.

#### 1 Introduction

Recently, iterative optimization has become an increasingly popular approach for tackling the growing complexity of processor architectures. Bodin et al. [7] and Kisuki et al. [25] have initially demonstrated that exhaustively searching an optimization parameter space can bring performance improvements higher than the best existing static models, Cooper et al. [17] have provided additional evidence for finding best sequences of various compiler transformations. Since then, recent studies [42, 21, 3] demonstrate the potential of iterative optimization for a large range of optimization techniques.

Some studies show how iterative optimization can be used *in practice*, for instance, for tuning optimization parameters in libraries [46, 6] or for building static models for compiler optimization parameters. Such models derive from the automatic discovery of the mapping function between key program characteristics and compiler optimization parameters; e.g., Stephenson et al. [39] successfully applied this approach to unrolling.

However, most other articles on iterative optimization take the same approach: several benchmarks are repeatedly executed with the same data set, a new optimization parameter (e.g., tile size, unrolling factor, inlining decision,...) being tested at each execution. So, while these studies demonstrate the *potential* for iterative optimization, few provide a *practical* approach for effectively applying iterative optimization. The issue at stake is: what do we need to do to make iterative optimization a reality? There are three main caveats to iterative optimization: quickly scanning a large search space,

optimizing based on and across multiple data sets, and extending iterative optimization to complex composed optimizations beyond simple optimization parameter tuning.

In this article, we aim at the general goal of making iterative optimization a usable technique and especially focus on the first issue, i.e., how to speed up the scanning of a large optimization space. As iterative optimization moves beyond simple parameter tuning to composition of multiple transformations [21, 31, 27, 13] (the third issue mentioned above), this search space can become potentially huge, calling for faster evaluation techniques. There are two possible ways to speeding up the search space scanning: search more smartly by exploring points with the highest potential using genetic algorithms and machine learning techniques [16, 17, 43, 40, 1, 29, 22, 39], or scan more points within the same amount of time. Up to now, speeding up the search has mostly focused on the former approach, while this article is focused on the latter one.

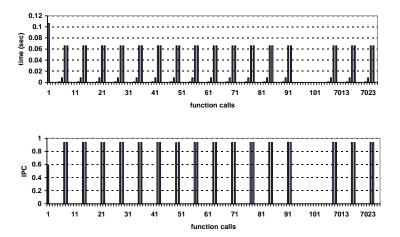


Fig. 1. Execution time and IPC for subroutine resid of benchmark mgrid across calls.

The principle of our approach is to improve the efficiency of iterative optimization by taking advantage of program *performance stability* at run-time. There is ample evidence that many programs exhibit phases [37, 26], i.e., program trace intervals of several millions instructions where performance is similar. What is the point of waiting for the end of the execution in order to evaluate an optimization decision (e.g., evaluating a tiling or unrolling factor, or a given composition of transformations) if the program performance is stable within phases or the whole execution? One could take advantage of phase intervals with the same performance to evaluate a different optimization option at each interval. As in standard iterative optimization, many options are evaluated, except that multiple options are evaluated within the same run.

The main assets of our approach over previous techniques are simplicity and practicality. We show that a low-overhead performance stability/phase detection scheme is sufficient for optimization space pruning for loop-based floating point benchmarks. We also show that it is possible to search (even complex) optimizations at run-time without resorting to sophisticated dynamic optimization/recompilation frameworks. Beyond

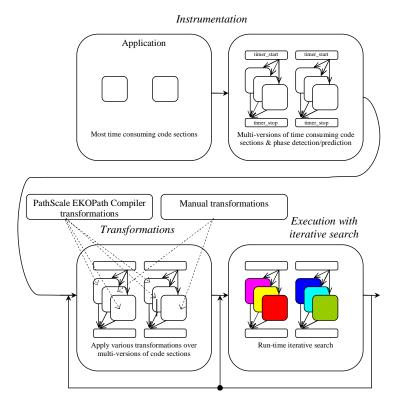


Fig. 2. Application instrumentation and multi-versioning for run-time iterative optimization

iterative optimization, our approach also enables one to quickly design self-tuned applications, significantly easier than manually tuned libraries.

Phase detection and optimization evaluation are respectively implemented using code instrumentation and versioning within the EKOPath compiler. Considering 5 self-tuned SpecFP2000 benchmarks, our space pruning approach speeds up iterative search by a factor of 32 to 962, with a 99.4% accurate phase prediction and a 2.6% performance overhead on average; we achieve speedups ranging from 1.10 to 1.72.

The paper is structured as follows. Section 2 provides the motivation, showing how our technique can speedup iterative optimization, and including a brief description of how it may be applied in different contexts. Section 3 describes our novel approach to runtime program stability detection. This is followed in Section 4 by a description of our dynamic transformation evaluation technique. Section 5 describes the results of applying these techniques to well known benchmarks and is followed in Section 6 by a brief survey of related work. Section 7 concludes the paper.

# 2 Motivation

This section provide a motivating example for our technique and outlines the ways in which it can be used in program optimization.

#### 2.1 Example

Let us consider the mgrid SpecFP2000 benchmark. For the sake of simplicity, we have tested only 16 random combinations of traditional transformations, known to be efficient, on the two most time consuming subroutines resid and psinv. These transformations include loop fusion/fission, loop interchange, loop and register tiling, loop unrolling, prefetching. Since the original execution time of mgrid is 290 seconds (for the reference data set), a typical iterative approach for selecting the best optimization option would take approximately  $290 \times 32 = 9280$  seconds (more than 2 hours). Moreover, all these tests are conducted with the same data set, which does not make much sense from a practical point of view.

However, considering the execution time of every call to the original subroutine resid in Figure 1, one notices fairly stable performance across pairs of consecutive calls with period 7. Therefore, we propose to conduct most of these iterations at runtime, evaluating multiple versions during a single or a few runs of the application. The overall iterative program optimization scheme is depicted in Figure 2.

Practically, we insert all 16 different optimized versions of resid and psinv into the original code. As shown in the second box of Figure 2, each version is enclosed by calls to monitoring functions before and after the instrumented section. These timer functions monitor the execution time and performance of any active subroutine version using the high-precision PAPI hardware counters library [8], allowing to switch at runtime among the different versions of this subroutine. This low-overhead instrumentation barely skews the program execution time (less than 1%) as shown in Figure 3.

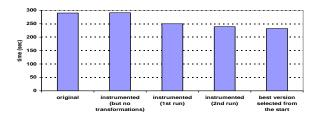


Fig. 3. Execution times for different versions of benchmark mgrid

If one run is not enough to optimize the application, it is possible to iterate on the multi-version program, the fourth box in Figure 2. Eventually, if new program transformations need to be evaluated, or when releasing an optimized application restricted to the most effective optimizations, one may also iterate back to apply a new set of transformations, the third box in Figure 2.

Figure 4 details the instrumentation and versioning scheme. Besides starting and stopping performance monitoring, timer\_start and timer\_stop have two more functions: timer\_stop detects performance stability for consecutive or periodic executions of the selected section, using execution time and IPC; then timer\_start predicts that performance will remain stable, in order to evaluate and compare new options. After stability is detected, timer\_start redirects execution sequentially to the

<sup>&</sup>lt;sup>1</sup> Calls that take less than 0.01s are ignored to avoid startup or instrumentation overhead, therefore their IPC bars are not shown in this figure.

```
Original code
SUBROUTINE RESID(U,V,R,N,A)
REAL*8 U(N,N,N),V(N,N,N),R(N,N,N),A(0:3)
INTEGER N, 13, 12, 11
BODY OF THE SUBROUTINE
RETURN
END

Instrumented code
SUBROUTINE RESID(U,V,R,N,A)
REAL*8 U(N,N,N),V(N,N,N),R(N,N,N),A(0:3)
INTEGER N, 13, 12, 11
INTEGER N, 13, 12, 11
INTEGER FSELECT

CALL TIMER_START(00001, FSELECT)
GOTO (1100, 1101, 1102, 1103, 1104, 1105, (...)
+1115, 1116), FSELECT+1
(...)
1100 CONTINUE
CALL RESID_00(U,V,R,N,A)
GOTO 1199
```

```
1101 CONTINUE
CALL RESID_01(U,V,R,N,A)
GOTO 1199
(...)
1199 CONTINUE
CALL THER_STOP(00001)
RETURN
END

SUBROUTINE RESID_00(U,V,R,N,A)
REAL+8 U(N,N,N),V(N,N,N),R(N,N,N),A(0:3)
INTEGER N, 13, 12, 11
BODY OF THE SUBROUTINE
RETURN
END

SUBROUTINE RESID_01(U,V,R,N,A)
REAL+8 U(N,N,N),V(N,N,N),R(N,N,N),A(0:3)
INTEGER N, 13, 12, 11
BODY OF THE SUBROUTINE
RETURN
INTEGER N, 13, 12, 11
BODY OF THE SUBROUTINE
RETURN
END
```

Fig. 4. Instrumentation example for subroutine resid of benchmark mgrid.

optimized versions of the original subroutine. When the currently evaluated version has exhibited stable performance for a few executions (2 in our case), we can measure its impact on performance *if* the phase did not change in the meantime. To validate this, the original code is executed again a few times (2 in our case to avoid transitional effects). In the same way all 16 versions are evaluated during program execution and the best one is selected at the end, as shown in Figure 5a.

Overall, evaluating all 16 optimization options for subroutine resid requires only 17 seconds instead of 9280 thus speeding up iterative search 546 times. Furthermore, since the best optimization has been found after only 6\% of the code has been executed, the remainder of the execution uses the best optimization option and the overall mgrid execution time is improved by 13.7% all in one run (one data set) as shown in Figure 5b. The results containing original execution time, IPC and the corresponding best option which included loop blocking, unrolling and prefetching in our example, is saved in the database after the program execution. Therefore, during a second run with the same dataset (assuming standard across-runs iterative optimization), the best optimization option is selected immediately after the period is detected and the overall execution time is improved by 16.1% as shown in Figure 5c. If a different dataset is used and the behavior of the program changed, the new best option will be found for this context and saved into the database. Finally, the execution time of the non-instrumented code with the best version implemented from the start (no run-time convergence) brings almost the same performance of 17.2\% as shown in Figure 5d and 3. The spikes on the graphs in Figure 5b,c are due to the periodic change in calling context of subroutine resid. At such change points, the phase detection mechanism produces a miss and starts executing the original non-transformed version of the subroutine, to quickly detect the continuation of this phase or the beginning of another one (new or with a known behavior).

#### 2.2 Application scenarios

The previous example illustrates the two main applications of our approach. The first one is iterative optimization, and the second is dynamic self-tuning code.

In the first case, each run — and each phase within this run — exercises multiple optimization options, including complex sequences of compiler or manual transformations. The phase analysis and optimization decisions are dumped into a database. This

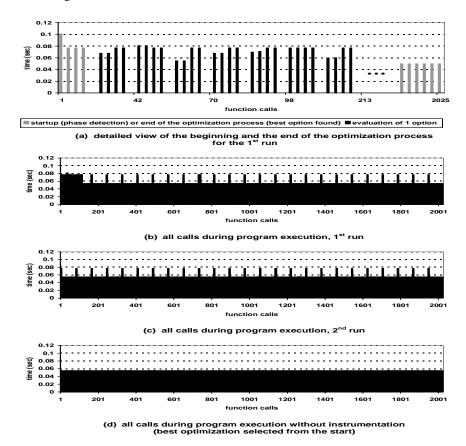


Fig. 5. Execution times for subroutine resid of benchmark mgrid during run-time optimization

facility can be used for across-runs iterative optimization. There are two cases where this approach is practical. First, some applications may exhibit similar performance across multiple data sets, providing key parameters do not change (e.g., matrix dimensions do not change, but matrix values do); second, even when the performance of a code section varies with the data set, it is likely that a few optimizations will be able to achieve good results for a large range of data sets. In both cases, run-time iterative optimization can speed up optimization space search: a selection of optimizations is evaluated during each run, progressively converging to the best optimization.

In the second case, our technique allows to create self-tuning programs which adjust to the current data set, within a production run. This method smoothly adapts the program to maximize performance, unlike static cloning techniques that specialize function to input parameters using decision trees and often fail to correctly associate performance anomalies with the right version. Assuming the optimized versions known to perform best (in general, for multiple benchmarks) have been progressively learned across previous runs and data sets, one can implement a self-tuning code by selecting only a few of those versions. Even if some of the selected versions perform poorly, they do not

really affect overall execution time since convergence occurs quickly and most of the execution time is spent within the best ones.

# 3 Dynamic Stability Prediction

The two key difficulties with dynamic iterative optimization are how to evaluate multiple optimization options at run-time and when can they be evaluated. This section tackles the second problem by detecting and predicting stable regions of the program where optimizations may be evaluated.

#### 3.1 Performance stability and phases

As mentioned in the introduction, multiple studies [37, 33] have highlighted that programs exhibit *phases*, i.e., performance can remain stable for many millions instructions and performance patterns can recur within the program execution. Phase analysis is now extensively used for selecting sampling intervals in processor architecture simulation, such as in SimPoint [33]. More recently, phase-based analysis has been used to tune program power optimizations by dynamically adapting sizes of L1 and L2 caches [23].

For iterative optimization, phases mean that the performance of a given code section will remain stable for multiple consecutive or periodic executions of that code section. One can take advantage of this stability to compare the effect of multiple different optimization options. For instance, assuming one knows that two consecutive executions E1 and E2 of a code section will exhibit the same performance P, one can collect P in E1, apply a program transformation to the code section, and collect its performance P' in E2; by comparing P and P', one can decide if the program transformation is useful. Obviously, this comparison makes sense only if E1 and E2 exhibit the same baseline performance P, i.e., if E1 and E2 belong to the same phase. So, the key is to detect when phases occur, i.e., where are the regions with identical baseline performance. Also, IPC may not always be a sufficient performance metric, because some program transformations may increase or reduce the number of instructions, such as unrolling or scalar promotion. Therefore, we monitor not only performance stability but also execution time stability across calls, depending on the program transformations.

Figures 6 and 1 illustrate IPC and execution time stability of one representative subroutine for 5 SpecFP2000 benchmarks by showing variations across calls to the same subroutine. These benchmarks are selected to demonstrate various representative behavior for floating point programs. For instance, the applu subroutine has a stable performance across all calls except for the first one; the galgel subroutine has periodic performance changes with 5 shifts during overall execution; the equake most time-consuming section exhibits unstable performance for 250 calls and then becomes stable; the apsi subroutine has a stable performance across all calls; finally, the mgrid subroutine exhibits periodic stable performance.

**Detecting stability** For the moment, we do not consider program transformations, and two instances are compared solely using IPC. We then simply define stability by 3 consecutive or periodic code section execution instances with the same IPC. Naturally, this stability characterization is speculative, the 4th instance performance may vary, but in practice as graphs in Figure 6 suggest, stability regions are long and regular enough so that the probability of incorrect stability detections (miss rate) is fairly low.

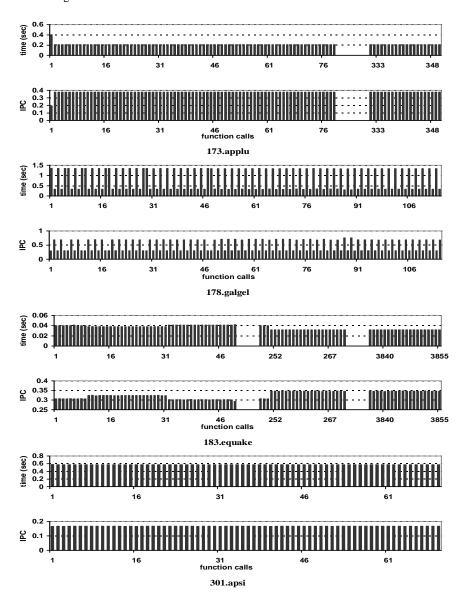


Fig. 6. Execution time and IPC for one representative subroutine per benchmark (across calls)

Note however, that the occurrence of a phase (an execution instance with a given performance) is only detected *after* it has occurred, i.e., when the counter value is collected and the code section instance already executed. If changes in the calling context occur faster than the evaluation of a new optimization option, there may not be long enough consecutive executions with stable performance to measure the impact of the optimization. Therefore, it is not sufficient to *react* to phase changes: within a phase, it is necessary to detect the *length of consecutive regions* of stable performance and to *pre-*

Application	Code	Phases	Hits	Misses	Miss
	sections				rate
mgrid	a	1	1924	27	0.014
	b	1	998	1	0.001
applu	a	1	348	0	0
	b	2	349	0	0
	c	2	349	0	0
	d	1	350	0	0
	e	1	350	0	0
galgel	a	2	86	12	0.140
	b	2	83	14	0.169
equake	a	2	3853	1	0.000
apsi	a	1	69	0	0
	b	1	69	0	0
	c	1	69	0	0
	d	1	69	0	0
	e	1	70	0	0
	f	1	69	0	0

**Table 1.** Number of phases, phase prediction hits and misses per code section for each application.

dict their occurrence. Fortunately, Figure 6 shows that phases tend to recur regularly, especially in scientific applications which usually have simple control flow behavior, which is further confirmed by other broader experiments [38].

To predict the occurrence of regular phases, for each instrumented code section, we store the performance measurement along with the number of calls exhibiting the same performance (phase length) in a Phase Detection and Prediction Table (PDPT) as shown in Figure 7. If a performance variation occured, we check the table to see if a phase with such behavior already occurred, and if so, we also record the distance (in number of calls) since it occurred. At the third occurrence of the same performance behavior, we conclude the phase becomes stable and recurs regularly, i.e., with a fixed period, and we can predict its next occurrence. Then, program transformations are applied to the code section, and the performance effects are only compared within the same phase, i.e., for the same baseline performance, avoiding to reset the search each time the phase changes. The length parameter indicates when the phase will change. Thus, the transformation space is searched independently for all phases of a code section. This property has the added benefit of allowing per-phase optimization, i.e., converging towards different optimizations for different phases of the same code section.

Table 1 shows how the phase prediction scheme performs. Due to the high regularity of scientific applications, our simple phase prediction scheme has a miss rate lower than 1.4% in most of the cases, except for <code>galgel</code> which exhibits miss rates of 14% and 17% for two time-consuming subroutines. Also, note that we assumed two performance measurements were identical provided they differ by less than a threshold determined by observed measurement error, of the order of 2% with our experimental environment.

#### 3.2 Compiler instrumentation

Since, program transformations target specific code sections, phase detection should target code sections rather than the whole program. In order to monitor code sections performance, we instrument a code section, e.g., a loop nest or a function, with performance counter calls from the hardware counters PAPI library. Figure 4 shows an example instrumentation at the subroutine/function level for mgrid (Fortran 77) and its resid subroutine. Figure 7 shows the details of our instrumentation.

Each instrumented code section gets a unique identifier, and before and after each section, monitoring routines timer\_start and timer\_stop are called. These routines record the number of cycles and number of instructions to compute the IPC (the first argument is the unique identifier of the section). At the same time, timer\_stop detects phases and stability, and timer\_start decides which optimization option should be evaluated next and returns variable FSELECT to branch to the appropriate optimization option (versioning), see the GOTO statement.

Instrumentation is currently applied before and after the call functions and the outer loops of all loop nests with depth 2 or more (though the approach is naturally useful for the most time-consuming loop nests and functions only). Note that instrumented loop nests can themselves contain subroutine calls to evaluate inlining; however we forbid nested instrumentations, so we systematically remove outer instrumentations if nested calls correspond to loop nests.

# 4 Evaluating Optimizations

Once a stable period has been detected we need a mechanism to evaluate program transformations and evaluate their worth.

#### 4.1 Comparing optimization options

As soon as performance stability is observed, the evaluation of optimization options starts. A new optimization option is said to be evaluated only after 2 consecutive executions with the same performance. The main issue is to combine the detection of phases with the evaluation of optimizations, because, if the phase detection scheme does not predict that a new phase starts, baseline performance will change, and we would not know whether performance variations are due to the optimization option being evaluated or to a new phase.

In order to verify the prediction, the instrumentation routine periodically checks whether baseline performance has changed (and in the process, it monitors the occurrence of new phases). After any optimization option evaluation, i.e., after 2 consecutive executions of the optimized version with the same performance, the code switches back to the original code section for two additional iterations. The first iteration is ignored to avoid transition effects because it can be argued that the previous optimized version of the code section can have performance side-effects that would skew the performance evaluation of the next iteration (the original code section). However, we did not find empirical evidence of such side-effects; most likely because code sections have to be long enough that instrumentation and start-up induces only a negligible overhead. If the performance of the second iteration is similar to the initial baseline performance, the effect of the current option is validated and further optimization options evaluation resumes. Therefore, evaluating an optimization option requires at least 4 executions of a

given code section (2 for detecting optimization performance stability and 2 for checking baseline performance). For example, see the groups of black bars in Figure 5a of the motivation section (on benchmark mgrid). If the baseline performance is later found to differ, the optimization search for this other phase is restarted (or started if it is the first occurrence of that phase).<sup>2</sup>

Practically, the Phase Detection and Prediction Table (PDPT) shown in Figure 7 holds information about phases and their current state (detection and prediction), new option evaluation or option validation (stability check). It also records the best option found for every phase.

### 4.2 Multiple evaluations at run-time

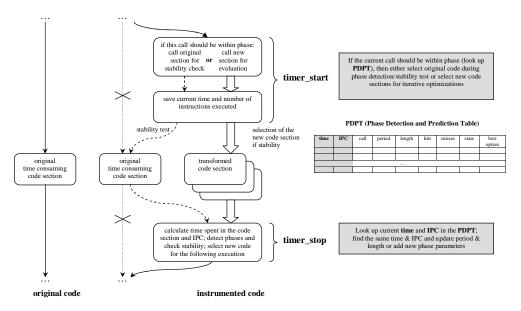


Fig. 7. Code instrumentation for run-time adaptive iterative optimizations.

Many optimizations are parameterized, e.g., tile size or unroll factor. However, in the context of run-time iterative optimization, whether changing a parameter just means changing a program variable (e.g., a parametric tile size), or changing the code structure (e.g., unroll factor) matters. The former type of optimization can be easily verified by updating the parameter variable. In order to accommodate the latter type of complex optimizations, we use versioning: we generate and optimize differently multiple versions of the same code section (usually a subroutine or a loop nest), plus the additional control/switching code driven by the monitoring routine as shown in Figures 7 and 4, using the EKOPath compiler.

The main drawback of versioning is obviously increased code size. While this issue matters for embedded applications, it should not be a serious inconvenience for desktop applications, provided the number of optimization options is not excessive. Considering

<sup>&</sup>lt;sup>2</sup> Note that it is restarted not reset.

only one subroutine or loop nest version will be active at any time, even the impact of versioning on instruction cache misses is limited. However, depending on what runtime adaptation is used for, the number of versions can vary greatly. If it is used for evaluating a large number of program transformations, including across runs, the greater the number of versions the better, and the only limitation is the code size increase. If it is used for creating self-adjusting codes that find the best option for the current run, it is best to limit the number of options, because if many options perform worse than the original version, the overall performance may either degrade or marginally improve. In our experiments, we limited the number of versions to 16.

This versioning scheme is simple but has practical benefits. Alongside the optimized versions generated by the compiler, the user can add subroutines or loop nests modified by hand, and either test them as is or combine them with compiler optimizations. User-suggested program transformations can often serve as starting points of the optimization search, and recent studies [15, 42] highlight the key role played by well selected starting points, adding to the benefit of combined optimizations. Moreover, another study [13] suggests that iterative optimization should not be restricted to program transformation parameter tuning, but should expand to selecting program transformations themselves, beyond the strict composition order imposed by the compiler. Versioning is a simple approach for testing a variety of program transformations compositions.

## 5 Experiments

The goal of this article is to speedup the evaluation of optimization options, rather than to speedup programs themselves. Still, we later report program speedups to highlight that the run-time overhead has no significant impact on program performance, that the run-time performance analysis strategy is capable of selecting appropriate and efficient optimization options, and that it can easily accommodate both traditional compiler-generated program transformations and user-defined ad-hoc program transformations.

#### 5.1 Methodology

**Platforms and tools.** All experiments are conducted on an Intel Pentium 4 Northwood (ID9) Core at 2.4GHz (bus frequency of 533MHz), the L1 cache is 4-way 8KB, the L2 cache is 8-way 512KB, and 512MB of memory; the O/S is Linux SUSE 9.1. We use the latest PAPI hardware counter library [30] for program instrumentation and performance measurements. All programs are compiled with the open-source EKOPath 2.0 compiler and -Ofast flag [32], which, in average, performs similarly or better than the Intel 8.1 compiler for Linux.

Compiler-generated program transformations are applied using the EKOPath compiler. We have created an EKOPath API that triggers program transformations, using the compiler's optimization strategy as a starting point. Complementing the compiler strategy with iterative search enables to test a large set of combinations of transformations such as inlining, local padding, loop fusion/fission, loop interchange, loop/register tiling, loop unrolling and prefetching.

**Target benchmarks.** We considered five representative SpecFP2000 benchmarks with different behavior, as shown in Figure 6 (mgrid, applu, galgel, equake, apsi), using the ref data sets. We apply optimization only on the most-time consuming sections of these benchmarks. We handpicked these codes based on the study

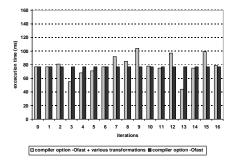
by Parello et al. [31] which suggests which SpecFP2000 benchmarks have the best potential for improvement (on an Alpha 21264 platform, though). Since the role of seed points in iterative search has been previously highlighted [1, 42], we also used the latter study as an indication for seed points, i.e., initial points for a space search.

#### 5.2 Results

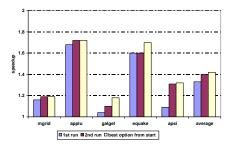
This section shows that the full power of iterative optimization can be achieved at the cost of profile-directed optimization: one or two runs of each benchmark are sufficient to discover the best optimization options for every phase.

Application	Max. number of	Number of	Code size	Instrumentation
	potential evaluations	options evaluated	increase (times)	overhead
mgrid	699	32	4.3	0%
applu	430	80	5.5	0.01%
galgel	32	32	2.6	0.01%
equake	962	16	2.5	13.17%
apsi	96	96	5.3	0%

**Table 2.** Maximum number of potential evaluations or iterative search speedup vs. the real number of options evaluated during single execution and the associated overhead.



**Fig. 8.** Execution time variations of the resid subroutine of the mgrid benchmark over iterations (subroutine calls).



**Fig. 9.** Speedups of instrumented program over original program after first run, second run or if the best option is selected from the start.

**Boosting search rate** For each benchmark, Table 2 shows the actual number of evaluated options, which is the number of versions multiplied by the number of instrumented code sections and by the number of phases with significant execution time.

However, the maximum number of potential optimization options (program transformations or compositions of program transformations) that can be evaluated during one execution of a benchmark can be much higher depending on the application behavior. Thanks to run-time adaptation it is now possible to evaluate 32 to 962 more optimization options than through traditional across-runs iterative optimization. The discrepancy among maximum number of evaluations is explained by the differences in phase behavior of programs and in the instrumentation placement. If the instrumentation is located at a lower loop nest level, it enables a greater number of evaluations

but it can also induce excessive overhead and may limit applicable transformations. On the other hand, instrumentation at a higher level enables all spectrum of complex sequences of transformations but can limit the number of potential evaluations during one execution. For example, the number of potential optimization evaluations is small for galgel due to chaotic behavior and frequent performance mispredictions, and is high for equake due to relatively low level instrumentation.

To quantify the instrumentation overhead, the last column in Table 2 shows the ratio of the execution time of the instrumented program over the original program, assuming all optimization options are replaced with exact copies of the original code section. As a result, this ratio only measures the slowdown due to instrumentation. The overhead is negligible for 4 out of 5 benchmarks, and reaches 13% for equake. Note however that equake still achieves one of the best speedups at 1.7, as shown in Figure 9.

Finally, Table 2 shows the code size increase after the program instrumentation. In all cases it is modest, and the expansion factor is considerably smaller than the number of optimization versions we evaluate at run-time. This is easily explained by observing that time-consuming sections are generally small in scientific codes. Furthermore, for self-tuning applications which will retain only a few versions with the best optimizations, their code size increase should not be significant.

**Self-tuned speedup** For each selected benchmark we have created a self-tuning program with 16 versions of each most time consuming sections of these benchmarks. For each of these versions we applied either combinations of compiler-generated program transformations or manual program transformations suggested by Parello et al. [31] for the Alpha platform, or combinations of both:

- Compiler-generated transformations were obtained through our EKOPath compiler API, using randomly selected parameters (this API wraps internal compiler phases to allow external control on transformations such as loop fusion/fission, loop interchange, loop and register tiling, loop unrolling and prefetching on any part of the code).
- We manually optimized the code wherever the EKOPath compiler failed to apply a transformation as directed through the API (due to internal limitations or to consavative static analysis information), or whenever unsupported transformations were required.

The overall number of evaluations per each benchmark varied from 16 to 96 depending on the number of most-time consuming sections, as shown in table 2.

Figure 8 shows an example of execution time variations for the triple-nested loop in the resid subroutine of the mgrid benchmark for each option evaluation all within one execution of this program. The baseline performance is shown in a straight gray line and the best version is found at iteration 13. The final best sequence of transformations for the loop in the subroutine resid is loop tiling with tile size 60, loop unrolling with factor 16 and prefetching switched off. The best parameters found for subroutine psinv of the same benchmark are 9 for loop tiling and 14 for loop unrolling. Note also that the static algorithm of the EKOPath compiler suggested unrolling factors of 2 for loops of both subroutines. This factor is a kind of tradeoff value across all possible data sets, while the self-tuning code converged toward a different value dynamically. It

is important to note that this adjustment occurred at run-time, during a single run, and that the optimization was selected soon enough to improve the remainder of the run.

Figure 9 shows the speedups obtained for all benchmarks after two executions as well as the speedups assuming there is no instrumentation overhead and the best optimization option is used from the start; speedups vary from 1.10 to 1.72. The difference in the speedups between successive runs of the application depends mainly on the percentage of overall execution time spent evaluating different options. Naturally, the higher the ratio of the maximum number of potential evaluations to the number of real evaluations, the faster the convergence to the maximal performance level. The difference in the speedups achived using our new technique and when selecting the best option from the start depends on the quality of our phase detection and prediction scheme. This difference is quite high for galgel due to frequent performance mispredictions and for equake due to relatively low level instrumentation. This suggests further improvements are needed for our performance stability detection scheme. It is also interesting to note that, though the manual transformations were designed for a different architecture (Alpha 21264), for 4 out of 5 benchmarks, they were eventually adjusted through transformation parameter tuning to our target architecture, and still perform well. In other terms, beyond performance improvement on a single platform, self-adjusting codes also provide a form of cross-platform portability by selecting the optimization option best suited for the new platform.

#### 6 Related Work

Some of the first techniques to select differently optimized versions of code sections are cloning and multi-versioning [9, 14, 18]. They use simple version selection mechanisms according to the input run-time function or loop parameters. Such techniques are used to some extent in current compilers but lack flexibility and prediction and cannot cope with various cases where input parameters are too complex or differ while the behavior of the code section remains the same and vice versa.

To improve cloning effectiveness, many studies defer code versioning to the runtime execution. Program hot spots and input/context parameters are detected at runtime, to drive dynamic recompilation. For example, the Dynamo system [4] can optimize streams of native instructions at run-time using hot traces and can be easily implemented inside JIT compilers. Insertion of prefetching instructions or changing prefetching distance dynamically depending on hardware counter metrics is presented in [35].

Dynamic optimization on object code is limited by the lack of abstract semantical information (types, control structures, abstract variable names). Many run-time techniques thus resort to dynamic code generation and compilation. Multi-stage programming is one general computing paradigm that fits well with the dynamic optimization context [10,41]: it denotes the syntactic and semantic support allowing a program to generate another program and execute it, having multiple program levels cooperate and share data. Multi-stage programming has been applied to adaptive optimization of high-performance applications [12,5]. Yet these source-level approaches will only see a limited applicability to continuous optimization due to run-time compilation overhead. Alternatively, languages like 'C [34] (spelled Tick-C, a multi-stage extension of C) emphasize code generation speed: 'C is based on VCODE, a very fast framework to

produce native code at run-time [20]. To reduce run-time code generation overhead, [2] presents a technique which produces pre-optimized machine-code templates and later dynamically patch those templates with run-time constants. ADAPT [45, 44] applies high-level optimizations to program hot spots using dynamic recompilation in a separate process or on a separate workstation and describes a language to write self-tuned applications. ADORE [11, 28] uses a sampling-based phase analysis to detect performance bottlenecks and apply simple transformations such as prefetching dynamically. Finally, dynamic code regions (DCR) improve on sampling-based analysis, focusing the monitoring on procedure and loops [24] only.

Recently, software-only solutions have been proposed to effectively detect, classify and predict phase transitions, with very low run-time overhead [4, 19]. In particular, [19] decouples this detection from the dynamic code generation or translation process, relying on a separate process sampling hardware performance counters at a fixed interval. Selection of a good sampling interval is critical, to avoid missing fine-grain phase changes while minimizing overhead [33, 36].

In contrast with the above-mentioned projects, our approach is a novel combination of versioning, code instrumentation and software-only phase detection to enable practical iterative evaluation of complex transformations at run-time. We choose static versioning rather than dynamic code generation, allowing low-overhead adaptability to program phases and input contexts. Associating static instrumentation and dynamic detection avoids most pitfalls of either isolated instrumentation-based or sampling-based phase analyses, including sensitivity to calling contexts [24] and sampling interval selection [26]. Finally, we rely on predictive rather than reactive phase detection, although it is not for the reasons advocated in [19]: we do not have to amortize the overhead of run-time code generation, but we need to predict phase changes to improve the evaluation rate for new optimization options.

# 7 Conclusions and Perspectives

Several practical issues still prevent iterative optimization from being widely used, the time required to search the huge program transformations space being one of the main issues. In this article, we present a method for speeding up search space pruning by a factor of 32 to 962 over a set of benchmarks, by taking advantage of the phase behavior (performance stability) of applications. The method, implemented in the EKOPath compiler, can be readily applied to a large range of applications. The method has other benefits: such self-tuned programs facilitate portability across different architectures and software environments, they can self-adjust at the level of phases and to particular data sets (as opposed to the trade-off proposed by current iterative techniques), they can build a catalog of per-phase appropriate program transformations (code section/performance pairs) across runs, and they can easily combine user-suggested and compiler-suggested transformations thanks to their versioning approach.

Future work will include fast analysis of large complex transformation spaces, improving our phase detection and prediction scheme to capture more complex performance behaviors for integer and DSP-type benchmarks, and improving the instrumentation placement, especially using self-placement of instrumentation at the most proper loop nest levels, by instrumenting all loop nests levels, then dynamically switching off instrumentation at all levels but one, either using predication or versioning again. We are

currently extending our work to create self-tuning applications on embedded systems where the size of the application is critical and on multi-core architectures.

Acknowledgments Grigori Fursin has been supported by a grant from European Network of Excellence on High-Performance Embedded Architecture and Compilation (HiPEAC). We would also like to thank all our colleagues and reviewers for their comments.

#### References

- 1. L. Almagor, K. D. Cooper, A. Grosul, T. Harvey, S. Reeves, D. Subramanian, L. Torczon, and T. Waterman. Finding effective compilation sequences. In *Proc. Languages, Compilers, and Tools for Embedded Systems (LCTES)*, pages 231–239, 2004.
- J. Auslander, M. Philipose, C. Chambers, S. J. Eggers, and B. N. Bershad. Fast, effective dynamic compilation. In *Conference on Programming Language Design and Implementation* (*PLDI*), pages 149–159, 1996.
- J. T. B. Franke, M. O'Boyle and G. Fursin. Probabilistic source-level optimisation of embedded systems software. In ACM SIGPLAN/SIGBED Conference on Languages, Compilers, and Tools for Embedded Systems (LCTES'05), 2005.
- V. Bala, E. Duesterwald, and S. Banerjia. Dynamo: A transparent dynamic optimization system. In ACM SIGPLAN Notices, 2000.
- 5. O. Beckmann, A. Houghton, P. H. J. Kelly, and M. Mellor. Run-time code generation in c++ as a foundation for domain-specific optimisation. In *Proceedings of the 2003 Dagstuhl Workshop on Domain-Specific Program Generation*, 2003.
- J. Bilmes, K. Asanović, C. Chin, and J. Demmel. Optimizing matrix multiply using PHiPAC: A portable, high-performance, ANSI C coding methodology. In *Proc. ICS*, pages 340–347, 1997.
- F. Bodin, T. Kisuki, P. Knijnenburg, M. O'Boyle, and E. Rohou. Iterative compilation in a non-linear optimisation space. In *Proc. ACM Workshop on Profile and Feedback Directed Compilation*, 1998. Organized in conjunction with PACT98.
- 8. S. Browne, J. Dongarra, N. Garner, G. Ho, and P. Mucci. A portable programming interface for performance evaluation on modern processors. *The International Journal of High Performance Computing Applications*, 14(3):189–204, 2000.
- 9. M. Byler, M. Wolfe, J. R. B. Davies, C. Huson, and B. Leasure. Multiple version loops. In *ICPP 1987*, pages 312–318, 2005.
- C. Calcagno, W. Taha, L. Huang, and X. Leroy. Implementing multi-stage languages using ASTs, Gensym, and reflection. In ACM SIGPLAN/SIGSOFT Intl. Conf. Generative Programming and Component Engineering (GPCE'03), pages 57–76, 2003.
- 11. H. Chen, J. Lu, W.-C. Hsu, and P.-C. Yew. Continuous adaptive object-code re-optimization framework. In *Ninth Asia-Pacific Computer Systems Architecture Conference (ACSAC 2004)*, pages 241–255, 2004.
- 12. A. Cohen, S. Donadio, M.-J. Garzaran, C. Herrmann, and D. Padua. In search of a program generator to implement generic transformations for high-performance computing. *Science of Computer Programming*, 2006. To appear.
- 13. A. Cohen, S. Girbal, D. Parello, M. Sigler, O. Temam, and N. Vasilache. Facilitating the search for compositions of program transformations. *ACM Int. Conf on Supercomputing (ICS'05)*, June 2005.
- 14. K. D. Cooper, M. W. Hall, and K. Kennedy. Procedure cloning. In *Proceedings of the 1992 IEEE International Conference on Computer Language*, pages 96–105, 1992.
- 15. K. D. Cooper, K. Kennedy, and L. Torczon. The impact of interprocedural analysis and optimization in the R<sup>n</sup> programming environment. *ACM Transactions on Programming Languages and Systems*, 8:491–523, 1986.

- K. D. Cooper, P. Schielke, and D. Subramanian. Optimizing for reduced code space using genetic algorithms. In *Proc. Languages, Compilers, and Tools for Embedded Systems (LCTES)*, pages 1–9, 1999.
- 17. K. D. Cooper, D. Subramanian, and L. Torczon. Adaptive optimizing compilers for the 21st century. *J. of Supercomputing*, 23(1), 2002.
- P. Diniz and M. Rinard. Dynamic feedback: An effective technique for adaptive computing. In *Proc. PLDI*, pages 71–84, 1997.
- 19. E. Duesterwald, C. Cascaval, and S. Dwarkadas. Characterizing and predicting program behavior and its variability. In *IEEE PACT 2003*, pages 220–231, 2003.
- D. Engler. Vcode: a portable, very fast dynamic code generation system. In *Proceedings of PLDI*, 1996.
- 21. G. Fursin, M. O'Boyle, and P. Knijnenburg. Evaluating iterative compilation. In *Proc. Languages and Compilers for Parallel Computers (LCPC)*, pages 305–315, 2002.
- K. Heydeman, F. Bodin, P. Knijnenburg, and L. Morin. UFC: a global trade-off strategy for loop unrolling for VLIW architectures. In *Proc. Compilers for Parallel Computers (CPC)*, pages 59–70, 2003.
- S. Hu, M. Valluri, and L. K. John. Effective adaptive computing environment management via dynamic optimization. In *IEEE / ACM International Symposium on Code Generation* and Optimization (CGO 2005), 2005.
- 24. J. Kim, S. V. Kodakara, W.-C. Hsu, D. J. Lilja, and P.-C. Yew. Dynamic code region (DCR)-based program phase tracking and prediction for dynamic optimizations. In *Intl. Conf. on High Performance Embedded Architectures & Compilers (HiPEAC'05)*, number 3793 in LNCS, Barcelona, Spain, Sept. 2005. Springer Verlag.
- T. Kisuki, P. Knijnenburg, M. O'Boyle, and H. Wijshoff. Iterative compilation in program optimization. In *Proc. Compilers for Parallel Computers (CPC2000)*, pages 35–44, 2000.
- J. Lau, S. Schoenmackers, and B. Calder. Transition phase classification and prediction. In International Symposium on High Performance Computer Architecture, 2005.
- S. Long and G. Fursin. A heuristic search algorithm based on unified transformation framework. In 7th International Workshop on High Performance Scientific and Engineering Computing (HPSEC-05), 2005.
- 28. J. Lu, H. Chen, P.-C. Yew, and W.-C. Hsu. Design and implementation of a lightweight dynamic optimization system. In *The Journal of Instruction-Level Parallelism*, volume 6, 2004.
- 29. A. Monsifrot, F. Bodin, and R. Quiniou. A machine learning approach to automatic production of compiler heuristics. In *Proc. AIMSA*, LNCS 2443, pages 41–50, 2002.
- 30. PAPI: A Portable Interface to Hardware Performance Counters. http://icl.cs.utk.edu/papi, 2005.
- 31. D. Parello, O. Temam, A. Cohen, and J.-M. Verdun. Toward a systematic, pragmatic and architecture-aware program optimization process for complex processors. In *Proc. Int. Conference on Supercomputing*, 2004.
- 32. PathScale EKOPath Compilers. http://www.pathscale.com, 2005.
- 33. E. Perelman, G. Hamerly, M. V. Biesbrouck, T. Sherwood, and B. Calder. Using simpoint for accurate and efficient simulation. In *ACM SIGMETRICS the International Conference on Measurement and Modeling of Computer Systems*, 2003.
- 34. M. Poletto, W. C. Hsieh, D. R. Engler, and M. F. Kaashoek. 'C and tcc: A language and compiler for dynamic code generation. *ACM Trans. Prog. Lang. Syst.*, 21(2):324–369, Mar. 1999.
- 35. R. H. Saavedra and D. Park. Improving the effectiveness of software prefetching with adaptive execution. In *Conference on Parallel Architectures and Compilation Techniques* (PACT'96), 1996.

- 36. X. Shen, Y. Zhong, and C. Ding. Locality phase prediction. In *ACM SIGARCH Computer Architecture News*, pages 165–176, 2004.
- 37. T. Sherwood, E. Perelman, G. Hamerly, and B. Calder. Automatically characterizing large scale program behavior. In 10th International Conference on Architectural Support for Programming Languages and Operating Systems, 2002.
- 38. T. Sherwood, E. Perelman, G. Hamerly, and B. Calder. Automatically characterizing large scale program behavior. In *Proceedings of ASPLOS-X*, 2002.
- 39. M. Stephenson and S. Amarasinghe. Predicting unroll factors using supervised classification. In *IEEE / ACM International Symposium on Code Generation and Optimization (CGO 2005)*. IEEE Computer Society, 2005.
- M. Stephenson, M. Martin, and U. O'Reilly. Meta optimization: Improving compiler heuristics with machine learning. In *Proc. PLDI*, pages 77–90, 2003.
- W. Taha. Multi-Stage Programming: Its Theory and Applications. PhD thesis, Oregon Graduate Institute of Science and Technology, Nov. 1999.
- 42. S. Triantafyllis, M. Vachharajani, and D. I. August. Compiler optimization-space exploration. In *Journal of Instruction-level Parallelism*, 2005.
- 43. X. Vera, J. Abella, A. González, and J. Llosa. Optimizing program locality through CMEs and GAs. In *Proc. PACT*, pages 68–78, 2003.
- 44. M. Voss and R. Eigemann. High-level adaptive program optimization with adapt. In *Proceedings of the Symposium on Principles and practices of parallel programming*, 2001.
- M. Voss and R. Eigenmann. Adapt: Automated de-coupled adaptive program transformation. In *Proc. ICPP*, 2000.
- R. C. Whaley and J. J. Dongarra. Automatically tuned linear algebra software. In *Proc. Alliance*, 1998.