

# Optimizing Network Resource Sharing in Grids

Loris Marchal, Yves Robert, Pascale Vicat-Blanc Primet, Jingdi Zeng

# ► To cite this version:

Loris Marchal, Yves Robert, Pascale Vicat-Blanc Primet, Jingdi Zeng. Optimizing Network Resource Sharing in Grids. [Research Report] RR-5523, LIP RR 2005-10, INRIA, LIP. 2005. inria-00071241

# HAL Id: inria-00071241 https://inria.hal.science/inria-00071241

Submitted on 23 May 2006


**HAL** is a multi-disciplinary open access archive for the deposit and dissemination of scientific research documents, whether they are published or not. The documents may come from teaching and research institutions in France or abroad, or from public or private research centers. L'archive ouverte pluridisciplinaire **HAL**, est destinée au dépôt et à la diffusion de documents scientifiques de niveau recherche, publiés ou non, émanant des établissements d'enseignement et de recherche français ou étrangers, des laboratoires publics ou privés.



INSTITUT NATIONAL DE RECHERCHE EN INFORMATIQUE ET EN AUTOMATIQUE

# **Optimizing Network Resource Sharing in Grids**

Loris Marchal — Yves Robert — Pascale Vicat-Blanc Primet — Jingdi Zeng





# **Optimizing Network Resource Sharing in Grids**

Loris Marchal, Yves Robert, Pascale Vicat-Blanc Primet, Jingdi Zeng

Thème NUM —Systèmes numériques Projets Graal et Reso

Rapport de recherche n° 5523 —March 2005 — 16 pages

**Abstract:** While grid computing reaches further to geographically separated clusters, data warehouses, and disks, it poses demanding requirements on end-to-end performance guarantee. Its pre-defined destinations and service criteria ease the performance control; however, expensive resources and equipments used by grid applications determine that optimal resource sharing, especially at network access points, is critical. From the resource reservation perspective, this article looks at communication resources shared by grid sites. Two resource request scenarios have been identified, aiming at optimizing the request accept rate and resource utilization. The optimization problems, proven NP-complete, are then solved by heuristic algorithms. Simulation results, aside from showing satisfying results, illustrate the pros and cons of each algorithm.

Key-words: grid computing, communication resource, resource sharing, optimization.

This text is also available as a research report of the Laboratoire de l'Informatique du Parallélisme http://www.ens-lyon.fr/LIP.

# Optimisation du partage des ressources réseaux dans les grilles

**Résumé :** Le calcul distribué sur la grille requiert l'utilisation de clusters et de moyens de stockage distribués géographiquement, ce qui rend toute garantie de performance difficile à obtenir entre chacun des ces éléments. L'existence de chemins et de critères de services prédéfinis facilite quelque peu le contrôle de performance; cependant, le coût d'utilisation des équipements et des ressources utilisés par les applications distribuées sur une telle grille fait que l'optimisation du partage de ressources est essentielle, particulièrement aux points d'accès du réseau. Nous nous intéressons ici au partage des ressources de communication par les différents sites de la grille de calcul, pour permettre la réservation de ressources. Nous isolons deux scénarios pour les requêtes, et cherchons à maximiser le taux d'acceptation des différentes requêtes ainsi que le taux d'utilisation des ressources de communication. Nous montrons que les différents problèmes d'optimisation sont NP-complets, et proposons des heuristiques pour les résoudre. Nous comparons les performances de ces différentes heuristiques par simulation.

Mots-clés : Calcul sur la grille, ressources de communication, partage de ressources, optimisation.

Grid computing is a promising technology that brings together geographically distributed resources. Grids aggregate a large collection of resources(e.g., computing, communication, storage, information, etc.) to build a very high-performance computing environment for data-intensive or computing-intensive applications [9].

Grid applications, such as distance visualization, bulk data transfer, and high-end collaborative environment, have diverse and demanding performance requirements [15]; for instance, the coordinate management of network, storage, and computing resources, dynamically control over QoS and application behaviors, and advance resource reservation. Analyses [17] have shown that grids demand broad service quality, such as guaranteed delivery of huge data files [4], TCP throughput predictability, and data delivery stability.

The underlying communication infrastructure of grids, moreover, is a complex interconnection of LANs and WANs that introduces potential bottlenecks and varying performance characteristics [8]. For instance, the interface between LAN and WAN, considering grid sites may generate large flows thought their gigabit interfaces, introduces resource sharing bottleneck. Herein, provisioning end-to-end services with known and knowable characteristics of grids, which spans multiple administrative and technological domains, is critical.

An approach to tackle this problem is network resource reservation [10]. While computational/storage resource sharing/scheduling has been intensively investigated for grids [14, 13, 5, 6] during the past years, surfacing, is the idea of incorporating network/communication resource management into grid environments.

Based on the Grid 5000 project [1], an experimental grid platform gathering 5000 processors over eight sites geographically distributed in France, this article centers on network resource sharing. The rest of the article is organized as follows. Section 2 gives the system model and defines optimization problems for network resource sharing. Section 3 proves that the optimization problem is NP-complete. Heuristics and simulation results are given in section 4 and section 5, respectively. Section6 presents related work. Finally, the article concludes in section 7.

# 2 System Model and problem definition

Derived from physical configuration of the Grid5000 network, the system model is a collection of LANs (that is, grid sites) interconnected over a well-provisioned WAN. They are connected through IP routers. The grid network middleware carries out the network resource reservation task and communicates with grid applications. The network core is assumed to have ample communication resources [16]. Here, the aggregated capacity of a LAN is larger than the capacity of its access point (i.e., the router), and the capacity of the network core is larger than the aggregated capacity of all access points.

Given a set of resource requests, one can separate grid sites into ingress and egress points: where the traffic requires to enter the network from, is the ingress point, and where the traffic requires to leave the network from, is the egress point. These points at the network edge, as depicted in Fig. 1, are where resource sharing bottlenecks present.

## 2.1 **Resource requests**

Resource requests, corresponding to different application scenarios, can be long-lived or short-lived. The difference is that short-lived requests have time windows specified, as detailed below.

Given the notation as follows:

- a set of requests  $\mathcal{R} = \{r_1, r_2, \dots, r_K\}$ , with bw(r) as the bandwidth demanded by request  $r \in \mathcal{R}$ .
- a set of ingress points  $\mathcal{I} = \{i_1, i_2, \dots, i_M\}$ , with  $B_{in}(i)$  as the capacity (i.e., bandwidth) of ingress point  $i \in \mathcal{I}$ .
- a set of egress points  $\mathcal{E} = \{e_1, e_2, \dots, e_N\}$ , with  $B_{out}(e)$  as the capacity (i.e., bandwidth) of egress point  $e \in \mathcal{E}$ .

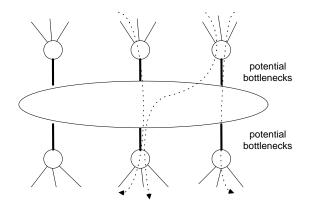


Figure 1: The system model that shows ingress and egress points of a network as potential bottlenecks.

For each request  $r \in \mathcal{R}$ , resource sharing constraints are stated as:

$$\forall i \in \mathcal{I}, \quad \sum_{r \in \mathcal{R}, ingress(r)=i} bw(r) \leqslant B_{in}(i)$$

$$\forall e \in \mathcal{E}, \quad \sum_{r \in \mathcal{R}, egress(r)=e} bw(r) \leqslant B_{out}(e)$$

$$(1)$$

where  $ingress(r) \in \mathcal{I}$  and  $egress(r) \in \mathcal{E}$  are the ingress and egress point of request r, respectively.

For short-lived requests, more parameters are introduced as:

- each request  $r \in \mathcal{R}$  has a starting time  $t_s(r)$  and a finishing time  $t_f(r)$ . The time window of request r is then  $[t_s(r), t_f(r)]$ .
- Each request  $r \in \mathcal{R}$  has its volume vol(r) specified either in Bytes or other meaningful units.

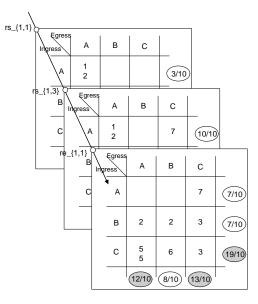


Figure 2: Short-lived requests interleaving with transmission windows.

An example of short-lived requests is depicted as in Fig. 2. It is formed on three dimensions, that is, ingress point, egress point, and time axis. The request starting and finishing times in the time axis are where resource assignment gets adjusted.

If request r is accepted at time  $\sigma(r) = t$ , both points of ingress(r) and egress(r) devote a fraction of their capacity, that is, bw(r), to request r from time t to time  $\tau(t) = t + \frac{vol(r)}{bw(r)}$ . Obviously, the scheduled window of  $[\sigma(r), \tau(r)]$  must be included in the time window of  $[t_s(r), t_f(r)]$  for all requests  $r \in \mathcal{R}$ , that is,

$$\forall r \in \mathcal{R}, \quad t_s(r) \leq \sigma(r) < \tau(r) \leq t_f(r)$$

Applying to the short-lived requests with scheduled time window  $[\sigma(r), \tau(r)]$ , the resource constraints (1) are now restated as:

$$\forall t, \ \forall i \in \mathcal{I}, \sum_{\substack{r \in \mathcal{R}, \ ingress(r) = i, \\ \sigma(r) \leqslant t < \tau(r)}} bw(r) \leqslant B_{in}(i)$$

$$\forall t, \ \forall e \in \mathcal{E}, \sum_{\substack{r \in \mathcal{R}, \ egress(r) = e, \\ \sigma(r) \leqslant t < \tau(r)}} bw(r) \leqslant B_{out}(e)$$

$$(2)$$

## 2.2 Optimization objectives

To formulate the optimization problem,  $x_k$  is defined as a boolean variable; it is equal to 1 if and only if request  $r_k$  is accepted. Provided with different types of requests and constraints specified in subsection 2.1, two optimization objectives are given as below:

**MAX-REQUESTS** Under the constraints in (1) or (2), one may maximize the ratio of the number of accepted requests to that of total requests. The objective function, referred to as MAX-REQUESTS, is:

MAXIMIZE 
$$\sum_{k=1}^{K} x_k$$

We summarize this into the following linear program:

$$\begin{array}{l}
\text{MAXIMIZE } \sum_{k=1}^{K} x_k, \\
\text{UNDER THE CONSTRAINTS} \\
\begin{cases}
(3a) \quad \forall i \in \mathcal{I}, \quad \sum_{r_k \in \mathcal{R}, ingress(r_k)=i} x_k. bw(r_k) \leqslant B_{in}(i) \\
(3b) \quad \forall e \in \mathcal{E}, \quad \sum_{r_k \in \mathcal{R}, egress(r_k)=e} x_k. bw(r_k) \leqslant B_{out}(e)
\end{cases}$$

$$(3)$$

**RESOURCE-UTIL** Under the same constraints, one may maximize the resource utilization ratio, that is, the ratio of granted resources to total resources. The objective function, referred to as RESOURCE-UTIL, is:

MAXIMIZE 
$$\frac{\sum_{k=1}^{N} x_k \cdot bw(r_k)}{\frac{1}{2} \left( \sum_{i=1}^{M} B_{in}^{scaled}(i) + \sum_{e=1}^{N} B_{out}^{scaled}(e) \right)},$$

where the numerator  $\sum_{k=1}^{K} x_k bw(r_k)$  is the total bandwidth that has been assigned to requests. Since one bandwidth request is counted twice, that is, at both ingress and egress points, a factor of 1/2 is used to "stretch" the utilization value to 1.

Furthermore, defined as

$$B_{in}^{scaled}(i) = \min\left(B_{in}(i), \sum_{r \in \mathcal{R}, ingress(r)=i} bw(r)\right)$$

and

$$B_{out}^{scaled}(e) = \min\left(B_{out}(e), \sum_{r \in \mathcal{R}, egress(r)=e} bw(r)\right),$$

 $B_{in}^{scaled}(i)$  and  $B_{out}^{scaled}(e)$  are adopted to rule out the possibility where one access point has no requests at all; thus, the capacity of this point shall be excluded when calculating resource utilization.

# **3** Problem Complexity

Since the linear program (3) involves integer (boolean) variables there is little hope that an optimal solution could be computed in polynomial time. Indeed, both optimization problems MAX-REQUESTS and RESOURCE-UTIL turn out to be NP-complete, as shown in the rest of the section.

The decision problem associated to the MAX-REQUESTS problem is the following:

**Definition 1 (MAX-REQUESTS-DEC).** Given a problem-platform pair  $(\mathcal{R}, \mathcal{I}, \mathcal{E})$  and a bound Z on the number of request to satisfy, is there a solution to the linear program 3 such that  $\sum_{k=1}^{K} x_k \ge Z$ ?

Theorem 1. MAX-REQUESTS-DEC is NP-complete.

**Proof.** Clearly, MAX-REQUESTS-DEC belongs to NP; we prove its completeness by reduction from 2-PARTITION, a well-known NP-complete problem [11]. Consider an instance  $B_1$  of 2-PARTITION: given n integers  $\{a_1, a_2, \ldots, a_n\}$ , is there a subset I of indices such that  $\sum_{i \in I} a_i = \sum_{i \notin I} a_i$ ? Let  $S = \sum_{i=1}^n a_i$  and assume, without loss of generality, that  $1 \leq a_i \leq S/2$  for  $1 \leq i \leq n$ . We build the following instance  $B_2$  of MAX-REQUESTS-DEC:

- There are K = 2n requests in  $\mathcal{R}$ , and  $bw(r_k) = bw(r_{k+n}) = a_k$  for  $1 \le k \le n$ .
- There are M = 2 ingress points and N = n egress points. For ingress points we let  $B_{in}(i_1) = B_{in}(i_2) = S/2$ . For egress points we let  $B_{out}(e_k) = a_k$ ,  $1 \le k \le n$ .
- We let  $ingress(r_k) = i_1$ ,  $ingress(r_{k+n}) = i_2$ , and  $egress(r_k) = egress(r_{k+n}) = e_k$  for  $1 \le k \le n$ .
- Finally, we let Z = n. In other words, we aim at satisfying half of the requests.

The size of  $B_2$  is polynomial (and even linear) in the size  $B_1$ . We have to show that  $B_1$  has a solution if and only if  $B_2$  has a solution.

Assume first that  $B_1$  has a solution. Let I be the subset of  $\{1, 2, ..., n\}$  such that  $\sum_{i \in I} a_i = \sum_{i \notin I} a_i = S/2$ . We claim that we can satisfy the |I| requests  $r_k, k \in I$  together with the n - |I| requests  $r_{k+n}, k \notin I$ , thereby achieving the desired bound Z = n. Indeed, we schedule the first |I| request from ingress point  $i_1$ , and the remaining n - |I| ones from  $i_2$ , without exceeding their capacity  $B_{in}(i_1) = B_{in}(i_2) = S/2$ . Egress point  $e_k$  is used either for request  $r_k$  if  $k \in I$ , or for request  $r_{k+n}$  if  $k \notin I$ ; in either case,  $B_{out}(e_k) = a_k$  is equal to the requested bandwidth for the request.

Conversely, assume now that  $B_2$  has a solution. Let I be the set if indices k such that  $r_k$  is satisfied and  $1 \le k \le n$ . Similarly, let J be the set of indices such that  $r_{k+n}$  is satisfied and  $1 \le k \le n$ . Because the capacity of egress point  $e_k$  is  $B_{out}(e_k) = a_k$ , I and J must be disjoint: if they shared an index, the capacity of the corresponding egress point would need to be twice larger than it is. Because the bound Z = n is achieved, we have  $|I| + |J| \ge n$ . We deduce that I and J form a partition of  $\{1, 2, \ldots, n\}$ . We have  $\sum_{k \in I} a_k \le S/2$  because the capacity of ingress point  $i_1$  is not exceeded, and  $\sum_{k \in J} a_k \le S/2$ because the capacity of ingress point  $i_2$  is not exceeded. But  $I \cup J = \{1, 2, \ldots, n\}$  and  $\sum_{k=1}^n = S$ , hence  $\sum_{k \in I} a_k = \sum_{k \notin I} a_k = S/2$ . We have found a solution to  $B_1$ .

Proposition 1. The decision problem associated to RESOURCE-UTIL is NP-complete.

**Proof.** For the sake of brevity, we do not formally state the decision problem associated to RESOURCE-UTIL, but the definition should be obvious. To prove the proposition, we use the previous reduction: it can easily be checked that we achieve a full utilization of each resource (both ingress and egress points) if and only if there is a solution to the 2-PARTITION original instance.

There are two sources of heterogeneity in the MAX-REQUESTS problem: the capacities  $B_{in}(i)$  and  $B_{out}(e)$  of the ingress/egress points may be different, as well as the bandwidths bw(r) demanded by the requests. To fully assess the complexity of the problem, it is interesting to ask whether the MAX-REQUESTS-DEC problem remains NP-complete in the case of an uniform network (all ingress/egress capacities are equal)? If yes, does it remain NP-complete for an uniform network and uniform requests (all request bandwidths are equal)? The answers to these questions are given in the following proposition:

**Proposition 2.** For an uniform network  $(B_{in}(i) = B \text{ for all } i \in \mathcal{I} \text{ and } B_{out}(e) = B \text{ for all } e \in \mathcal{E})$ , MAX-REQUESTS-DEC remains NP-complete. But for an uniform network and uniform requests  $(bw(r) = b \text{ for all } r \in \mathcal{R})$ , the optimal solution of MAX-REQUESTS can be computed in a polynomial time.

**Proof.** For the first part of the proposition, we start by observing that the restriction of MAX-REQUESTS-DEC still belongs to NP. For the completeness, we use a reduction from 2-PARTITION-EQUAL, a wellknown NP-complete variation of 2-PARTITION [11]. Consider an instance  $B_1$  of 2-PARTITION-EQUAL: given n integers  $\{a_1, a_2, \ldots, a_n\}$ , where n is even, is there a subset I of n/2 indices such that  $\sum_{i \in I} a_i = \sum_{i \notin I} a_i$ ? So in this variation of 2-PARTITION, the two subsets with equal sum must have had the same cardinal.

Let  $S = \sum_{i=1}^{n} a_i$  and assume (without loss of generality) that  $1 \leq a_i \leq S/2$  for  $1 \leq i \leq n$ . We construct an instance  $B_2$  which has some similarities with the one used in the proof of Theorem 1:

1. First we scale the integers  $a_i$  as

$$a'_i \leftarrow a_i + S$$

and we compute  $S' = \sum_{i=1}^{n} a'_i = (n+1)S$ . The rationale behind this scaling is that  $\sum_{i \in I} a'_i = S'/2$  can only occur if the set I has cardinal n/2.

- 2. We keep the two ingress points  $i_1$  and  $i_2$  with the same capacity B = S'/2. We augment the capacity of the *n* egress points  $e_1, \ldots, e_n$  so that  $B_{out}(e_k) = 2S + 1 = \overline{B}$  for  $1 \le k \le n$ . We keep the same set of 2n requests (with the new value  $a'_k$  for the bandwidth of  $r_k$  and  $r_{n+k}$ ,  $1 \le k \le n$ ).
- 3. We add *n* new ingress points  $i_3, \ldots, i_{n+2}$ , all of capacity B = S'/2, and *n* new requests  $r_{2n+k}$ ,  $1 \le k \le n$ . The intuitive idea is that there will be a new request from each new ingress point to each egress point, which will saturate its bandwidth if accepted together with another old request. Formally,

$$ingress(r_{2n+k}) = i_{k+2}, \ egress(r_{2n+k}) = e_k, \ bw(r_{2n+k}) = 2S + 1 - a'_k$$

Finally we let Z = 2n, i.e., we ask whether it is possible to accept 2n requests. We now have a uniform network, and we can reproduce the main ideas of the proof of Theorem 1. The main trick is that egress  $e_k$  cannot accept both requests  $r_k$  and  $r_{n+k}$ , because  $2a'_k \ge 2(1+S) > \overline{B}$ . Hence only one of them can be accepted, and this will be possible only if there is a solution to 2-PARTITION-EQUAL.

For the second part of the proposition, consider an instance of MAX-REQUESTS with an uniform network  $(B_{in}(i) = B$  for all  $i \in \mathcal{I}$  and  $B_{out}(e) = \overline{B}$  for all  $e \in \mathcal{E}$ ) and uniform requests (bw(r) = b for all  $r \in \mathcal{R}$ ). Without loss of generality, we can assume that b evenly divides B and  $\overline{B}$ , and thus, after proper scaling, that b = 1. We claim that the solution of the linear program (3) can be computed in polynomial time. Indeed, the constraints (1) and (1) now write  $AX \leq C$ , where:

- A is a matrix of size  $(N + M) \times K$ . There are N rows for the ingress points, followed by M rows for the egress points. There is a column for each request  $r_k \in \mathcal{R}$ . In fact, A is a sub-matrix of the incidence matrix of the complete bipartite graph connecting the set of ingress points to the set of egress points.
- X is a vector of size K, its k-th component is  $x_k$
- C is a vector of size N+M, whose first N components are equal to B and whose last M components are equal to  $\overline{B}$ .

Because the incidence matrix of a bipartite graph is totally unimodular (Theorem 5.24 in [12], the integer linear program (3) can be solved in polynomial time (Theorem 5.19 in [12]). This completes the proof.  $\Box$ 

Since the problems have been proven to be NP-complete, heuristics are pursued to solve the problem defined in Section 2. Different approaches are taken, as explained in Section 4 and Section 5, respectively. The simulation results are also given, as a means of studying and comparing the performance of different heuristics.

# **4** Polynomial heuristics and simulations for long-lived requests

Three polynomial heuristics are proposed for both optimization objectives MAX-REQUESTS and RESOURCE-UTIL.

#### 4.1 Growing the set of accepted requests

Based on classical greedy algorithm where requests are accepted until there are no more available resources, MAXREQ-SIMPLE sorts requests by bandwidth in a non-decreasing order (ties are broken arbitrarily). A request is accepted if and only if its requested bandwidth does not exceed the available capacity of both ingress and egress points. See Algorithm 1, where A is the set of accepted requests.

 $\begin{array}{l} \mathsf{MaxReq-SIMPLE} \left(\mathcal{R}, \mathcal{I}, \mathcal{E}\right) \\ SortedRequests \gets \text{requests } r_k \in \mathcal{R} \text{ sorted by non-decreasing value of } bw(r_k) \ \mathcal{A} \gets \emptyset \\ \textbf{for each request } r \in SortedRequests \ \textbf{do} \\ \textbf{if } bw(r) \leqslant \min(B_{in}(ingress(r)), B_{out}(egress(r))) \ \textbf{then} \\ \mathcal{A} \gets \mathcal{A} \cup \{r\} \\ B_{in}(ingress(r)) \gets B_{in}(ingress(r)) - bw(r) \\ B_{out}(egress(r)) \gets B_{out}(egress(r)) - bw(r) \\ return \ \mathcal{A} \end{array}$ 

Algorithm 1: The simple greedy algorithm MAXREQ-SIMPLE

MAXREQ-REFINED refines the previous procedure, by accepting the request that leaves the maximum amount of resources to others. Take request  $r_k$  as an example. Let  $i = ingress(r_k)$ , and let  $alloc_ingress(i)$  be bandwidth of point *i* which has been taken by accepted requests (initially  $alloc_ingress(i) = 0$ ). By calculating the utilization ratio of ingress point *i*, that is,  $\frac{alloc_ingress(i)+bw(k)}{B_{in}(i)}$ , and that of the corresponding egress point, the request that minimizes this ratio is accepted. See Algorithm 2, where A is the set of accepted requests.

#### **4.2** Peeling off the set of original requests

Starting from the whole set of requests (i.e., the set of accepted requests  $\mathcal{A} = \mathcal{R}$ ), MAXUSEPEELING "peels off" certain requests until a solution meeting all resource constraints is found. Given the set of requests, an occupancy ratio defined as  $ratio(i) = \frac{\sum_{r \in \mathcal{A}, ingress(r)=i} bw(r)}{B_{in}(i)}$  is calculated for all access points. If all ratios are smaller than 1, all requests are accepted. Otherwise, among requests whose ingress and egress points both have their occupancy ratio bigger than 1, the one that helps decrease the ratio the most is peeled off; requests, either of whose ingress or egress points has a ratio bigger than 1, are scanned through in a similar manner. This heuristic is detailed in Algorithm 3.

#### 4.3 Simulation settings

It is assumed that there are 50 ingress and egress points, respectively. The capacity of each point is randomly chosen as either 1Gb/s or 10Gb/s. Requests may occur between any pair of different points, and its bandwidth request is randomly chosen from a set of values: {10MB/s, 20MB/s, ..., 90MB/s, 100MB/s,

```
MAXREQ-REFINED (\mathcal{R}, \mathcal{I}, \mathcal{E})
    \mathcal{A} \leftarrow \emptyset
    continue \leftarrow true
   for each ingress point i \in \mathcal{I} do
        alloc ingress(i) \leftarrow 0
   for each egress point e \in \mathcal{E} do
        alloc eqress(e) \leftarrow 0
    while (\mathcal{R} \neq \emptyset) and continue do
       for each request r \in \mathcal{R} do
       cost(r) \leftarrow \max(\frac{alloc\_ingress(ingress(r))+bw(k)}{B_{in}(ingress(r))}, \frac{alloc\_egress(egress(r))+bw(k)}{B_{out}(egress(r))})
select r_{min} such that cost(r_{min}) \leqslant cost(r) for all r \in \mathcal{E}
       if (cost(r_{min}) > 1) then
             continue \leftarrow false
        else
            \mathcal{R} \leftarrow \mathcal{R} \setminus \{r\}
            \mathcal{A} \leftarrow \mathcal{A} \cup \{r\}
            alloc\_ingress(ingress(r)) \leftarrow alloc\_ingress(ingress(r)) + bw(r)
            alloc\_egress(egress(r)) \leftarrow alloc\_egress(egress(r)) + bw(r)
    return A
```

Algorithm 2: 7	The refined greedy	algorithm MA	XREQ-REFINED
Borrenni		angornan marin	and a manual second

MAXUSEPEELING  $(\mathcal{R}, \mathcal{I}, \mathcal{E})$  $\mathcal{A} \leftarrow \mathcal{R}$ SaturatedIngresses  $\leftarrow \{i \in \mathcal{I} \text{ such that } ratio(i) > 1\}$  $SaturatedEgresses \leftarrow \{e \in \mathcal{E} \text{ such that } ratio(e) > 1\}$ while *SaturatedIngresses*  $\neq \emptyset$  or *SaturatedEqresses*  $\neq \emptyset$  do *{first, look for a request between two saturated points}*  $E \leftarrow \{r \in \mathcal{A} \text{ with } ingress(r) \in SaturatedIngresses \text{ and } egress(r) \in SaturatedEgresses \}$ if E is not empty then find the request  $r_0$  in E with the maximum value of max{ $ratio(ingress(r_0)), ratio(egress(r_0))$ } else *{choose the most saturated (ingress or egress) point}* find  $p \in \mathcal{I} * \cup \mathcal{E} *$  such that  $ratio(p) = \max\{\max_{i \in \mathcal{I}} ratio(i), \max_{e \in \mathcal{E}} ratio(e)\}$ find the request  $r_0$  such that: •  $ingress(r_0) = p$  or  $eqress(r_0) = p$ • and  $bw(r_0)$  is maximum *{now suppress this request and update the system}* suppress the request  $r_0$  from Aif  $ingress(r_0) \in SaturatedIngresses$  and  $ratio(ingress(r_0)) \leq 1$  then suppress  $ingress(r_0)$  from SaturatedIngresses if  $egress(r_0) \in SaturatedEgresses$  and  $ratio(egress(r_0)) \leq 1$  then suppress  $egress(r_0)$  from SaturatedEgresses

Algorithm 3: The MAXUSEPEELING heuristic. We recall the that *ratio* is the ratio between the demanded bandwidth on a given point over its capacity:  $ratio(i) = \frac{\sum_{r \in \mathcal{A}, ingress(r)=i} bw(r)}{B_{in}(i)}$  for an ingress point *i*, and  $ratio(e) = \frac{\sum_{r \in \mathcal{A}, egress(r)=e} bw(r)}{B_{out}(e)}$  for an egress point *e*.

200MB/s, ..., 900MB/s, 1000MB/s}. The number of requests is determined by the system load, which is defined as the ratio of the sum of demanded bandwidth and the sum of available bandwidth in the system:

$$load = \frac{\sum_{r \in \mathcal{R}} bw(r)}{\frac{1}{2} \left( \sum_{i \in \mathcal{I}} B_{in}(i) + \sum_{e \in \mathcal{E}} B_{out}(e) \right)}$$

In the simulation, we consider both over-loaded scenarios, with load close to 200%, and cases where the load is very low (down to 20%).

#### 4.4 Simulation results and discussion

The simulation results for long-lived requests are illustrated in Figure 3.

Obviously, MAXREQ-SIMPLE and MAXREQ-REFINED, aiming at accepting as many requests as possible, outperforms MAXUSEPEELING with respect to the accept rate. And MAXUSEPEELING achieves better utilization ratio because it targets at optimizing the resource utilization. The original purposes of these heuristics have been met.

One may argue that none of the strategies reaches 100% acceptance rate or utilization ratio. The reason is that randomly generated requests in the article are not uniformly distributed among access points. It is not rare that certain point are heavily loaded, and certain points are not. The plotted accept rate and utilization ratio, which are more than 50%, are actually rather satisfying.

## 5 Polynomial heuristics and simulations for short-lived requests

As illustrated in subsection 2.1, if request r with time window  $[t_s(r), t_f(r)]$  is accepted at time  $\sigma(r) = t$ , a fraction of system capacity, that is, bw(r), is scheduled to request r from time t to time  $\tau(t) = t + \frac{vol(r)}{bw(r)}$ . Assume that time constraints are rigid, that is,  $\sigma(r) = t_s(r)$  and  $\tau(r) = t_f(r)$ . Requests are then accepted or rejected as they are.

Note that, sharing the same complexity characteristics with long-lived ones, resource sharing optimization for short-lived requests is also NP-complete.

### 5.1 **FIFO**

Scheduling requests in a "first come first serve" manner, the FIFO heuristic accepts requests in the order of their starting times. If several requests happen to have the same starting time, the request demanding the smallest bandwidth is scheduled first.

#### 5.2 Time window decomposition

With rigid time windows, pre-defined starting and finishing times are used as reference points for resource scheduling. As depicted in Figure 4, these time points naturally form time intervals within which no request starts or stops; thus heuristics for long-lived requests in Section 4 can be applied. Given intervals  $[t_0, t_1], [t_1, t_2], \ldots, [t_{i-1}, i_N]$ , therefore, for each  $t_i$ , there exists a request r such that  $t_s(r) = t_i$  or  $t_f(r) = t_i$ . The greedy strategies proposed in Section 4 are then applied to each time-interval, with two situations explained in the following paragraphs.

For a request that spreads over multiple time intervals, first, if it gets rejected in its first time interval, it will be discarded permanently; second, if it gets accepted in its first time interval, it shall be granted certain priority when competing with other requests in its future time intervals.

Taking the duration of a request and the scheduling decisions in previous time intervals into consideration, a *priority* factor is used to represents the importance of scheduling request r on a given time-interval. Assume requests in time-intervals  $[t_0, t_1], [t_1, t_2], \ldots, [t_{i-1}, t_i]$  have been scheduled, At the interval of  $[t_i, t_{i+1}]$ , the *priority* factor is defined as the sum of the time already allocated to the request  $(t_i - t_s(r))$  and the duration of the current interval  $(t_i - t_{i-1})$  over the total request duration, that is,