



# Proving Component Interoperability with B Refinement

Samir Chouali, Maritta Heisel, Jeanine Souquières

## ► To cite this version:

Samir Chouali, Maritta Heisel, Jeanine Souquières. Proving Component Interoperability with B Refinement. [Research Report] 2005. inria-00000171

**HAL Id: inria-00000171**

**<https://inria.hal.science/inria-00000171>**

Submitted on 20 Jul 2005

**HAL** is a multi-disciplinary open access archive for the deposit and dissemination of scientific research documents, whether they are published or not. The documents may come from teaching and research institutions in France or abroad, or from public or private research centers.

L'archive ouverte pluridisciplinaire **HAL**, est destinée au dépôt et à la diffusion de documents scientifiques de niveau recherche, publiés ou non, émanant des établissements d'enseignement et de recherche français ou étrangers, des laboratoires publics ou privés.

# Proving Component Interoperability with B Refinement

Samir Chouali, Jeanine Souquières  
LORIA - University Nancy 2  
Campus Scientifique  
BP 239, F 54506 Vandoeuvre-ls-Nancy Cedex  
{Samir.Chouali, Jeanine.Souquieres}@loria.fr

Maritta Heisel  
Universität Duisburg-Essen  
Fachbereich Ingenieurwissenschaften  
Institut für Medientechnik  
und Software Engineering  
D-47048 Duisburg  
maritta.heisel@uni-duisburg-essen.de

## Abstract

*We use the formal method B for specifying interfaces of software components. Each component interface is equipped with a suitable data model defining all types occurring in the signature of interface operations. Moreover, pre- and postconditions have to be given for all interface operations. The interoperability between two components is proved by using a refinement relation between an adaptation of the interface specifications.*

## 1 Introduction

In recent years, the paradigm of component orientation [9, 24] has become more and more important in software engineering. The underlying idea of component-based software development is to develop software systems not from scratch but by assembling pre-fabricated parts, as is common in other engineering disciplines. Component orientation has emerged from object orientation, but the units of deployment are usually more complex than simple objects. As in object orientation, components are encapsulated, and their services are accessible only via interfaces and their operations.

Components adhere to *component models*. A component model is designed to allow components to interoperate that are implemented according to the standards set by the model. Currently, different component models developed by different parties are available, including *JavaBeans* [22], *Enterprise Java Beans* [23], *Microsoft COM<sup>+</sup>* [15], and the *CORBA Component Model* [17].

In order to really exploit the idea of component orientation, it must be possible to acquire components developed by third parties and assemble them in such

a way that the desired behavior of the software system to be implemented is achieved. This approach leads to the following requirements :

1. The *description* (i.e., specification) of a component must contain sufficient information to decide whether or not to acquire it for integration in a new software system.

First, this requirement concerns the access to the component's source code. Access to the source code may not be granted in order to protect the component producer's interests. Moreover, component consumers should not be obliged to read the source code of a component to decide if it is useful for their purposes or not. Hence, the source code should not be considered to belong to the component specification.

Second, it does not suffice to describe the interfaces *offered* by a component (called *provided interfaces* in the following). Often, components need other components to provide their full functionality. Hence, also the *required* interfaces (called *required interfaces* in the following) must be part of a component specification. Not all of the existing component models mentioned earlier fulfill this requirement.

2. For different components to interoperate, they must agree on the format of the data to be exchanged between them. Hence, each interface of a component must be equipped with a data model that describes the format of the data accepted and produced by the component. Moreover, it does not suffice to give only the signature of interface operations (e.g., operation *foo* takes two integers and yields an integer as its result) as is common in current interface description languages. It is also necessary to describe what effect an interface ope-

ration has (e.g., operation *foo* takes two integers and yields their sum as a result).

In order to fulfill the above requirements, a component interface specification must contain the following information :

- a data model associated with each required and provided interface of a component (*interface data model*),
- pre- and postconditions for each interface operation, such that design by contract [13] becomes possible.

We use UML class diagrams [4] to express the interface data model and the formal notation B [1]. Based on these ingredients, we prove the interoperability between two components by using a refinement relation between an adaptation of their interface specifications. Part of this notion of interoperability between component interfaces is based on a specification matching approach [29].

Note that our approach takes into account only the functional aspects of components. Non-functional aspects such as security and performance are of course also important, and we aim to treat these issues in future work.

The rest of the paper is organized as follows : in Section 2, we discuss related work. Then, we present an overview of the B method in Section 3. We introduce the specification of component interfaces (Section 4). The notion of interoperability between two components is defined in Section 5 with its verification using the notion of refinement as it is defined for B. The case study of a hotel reservation system serves to illustrate our approach. The paper finishes with some concluding remarks in Section 6.

## 2 Related Work

In an earlier paper, we have investigated the role of component models in component specification [10]. The specification of a component model makes it possible to obtain more concise specifications of individual components, because these may refer to the specification of the component model. The component model specification need not be repeated for each individual component adhering to the component model in question. In this paper, we investigate the necessary ingredients a component specification must have in order to be useful for assembly of a software system out of components. These ingredients are independent of concrete component models.

Several proposals for component specification have already been made. They have in common that they have no counterpart of our interface data model and

that they do not consider interoperability issues, but only the specification of single components.

A working group of the German “Gesellschaft für Informatik” (GI) has defined a specification structure for business components [25]. That structure comprises seven levels, namely marketing, task, terminology, quality, coordination, behavioral, and interface. Our specification structure covers the layers terminology, coordination, behavioral, and interface by proposing concrete ways of specifying each of those levels. The other layers of the GI proposal have to do with non-functional aspects of components.

Beugnard et al. [3] propose to define contracts for components. They distinguish four levels of contracts : syntactic, behavioral, synchronization, and quality of service. The syntactic level specifies only the operation signatures, the behavioral level contains pre- and postconditions, the synchronization level corresponds to usage protocols, and the quality of service level deals with non-functional aspects. Beugnard et al. do not introduce data models for their interfaces. In their example, they use a type called *Money*, which is not defined. Therefore, it cannot easily be checked if two components can be combined, because even if both use a type called *Money*, it is not guaranteed that the type is the same (or compatible) for both components.

The component specification approach of Lau and Ornaghi [11] is closer to ours, because there, each component has a *context* that corresponds to our interface data model. A context is an algebraic specification, consisting of a signature, axioms, and constraints (which constrain the instantiation of parameters). In contrast, we deem it more appropriate to allow for an object-oriented or model-based specification of the data model of a component interface. This makes it possible to take side effects of operations into account and to use inheritance, concepts that are frequently used in practice.

Cheesman and Daniels [6] propose a process to specify component-based software. This process starts with an informal requirements description and produces an architecture showing the components to be developed or reused, their interfaces and their dependencies. For each interface operation, a specification is developed, consisting of a precondition, a postcondition and possibly an invariant. This approach follows the principle of design by contract [13]. Our specification of component interface is inspired by Cheesman and Daniels’ work because that work clearly shows that for each interface, a data model is necessary. However, Cheesman and Daniels do not consider the case that already existing components with possibly different data models have to be combined, and hence they do not

define a notion of interoperability.

Canal et al. [5] use a subset of the polyadic  $\pi$ -calculus to deal with component interoperability only at the protocol level. The  $\pi$ -calculus is well suited for describing component interactions. The limitation of this approach is the low-level description of the used language and its minimalistic semantics.

Bastide et al. [2] use Petri nets to specify the behavior of CORBA objects, including operation semantics and protocols. The difference with our approach is that we take into account the invariants of the interface specifications, and we use the B approach to prove interface interoperability.

Zaremski and Wing [29] propose an interesting approach to compare two software components. It is determined whether one component can be substituted for another. They use formal specifications to model the behavior of components and the Larch prover to prove the specification matching of components.

Others [8, 26] have also proposed to enrich component interface specifications by providing information at signature, semantic and protocol levels. Despite these enhancements, we believe that in addition, a date model is necessary to perform a formal verification of interface compatibility.

The idea to define component interfaces using B has been introduced in an earlier paper [7].

### 3 The B method

The B method [1] is a formal software development approach allowing to develop software for critical systems. It covers the entire development process from an abstract specification to an implementation. Its basis is set theory. The basic building block is the *abstract machine* that is similar to a module or a class in an object oriented development. A B specification consists of one or several abstract machines (examples of B machines are given in Section 4). Each of them describes a set of variables, invariance properties (also called safety properties) referring to these variables, an initialization which is a predicate initializing the variables, and a list of operations. The specification of an operation consists of a precondition part and a body part. The precondition expresses the requirement that must be met whenever the operation is called. The body expresses the effect of the operation. The states of a specified system are only modifiable by operations that must preserve its invariant. A B operation  $OP$  is defined as :  $OP \stackrel{\text{def}}{=} \text{PRE } P \text{ THEN } S \text{ END}$ , where  $P$  is a precondition, and  $S$  is the body part, expressed as a generalized substitution.  $S$  may for example take the following shapes :

- assignment statement :  $S \stackrel{\text{def}}{=} x := E$  where  $x$  is a variable and  $E$  is an expression,
- multiple assignment :  $S \stackrel{\text{def}}{=} x, \dots, y := E, \dots, F$ ,
- IF statement :  $S \stackrel{\text{def}}{=} \text{IF } P' \text{ THEN } S' \text{ ELSE } T' \text{ END}$ , where  $P'$  is a predicate,  $S'$  and  $T'$  are substitutions.

The formula  $[S]Post$  (where  $S$  is a substitution, and  $Post$  is a predicate) is called the weakest precondition for  $S$  to achieve  $Post$ . It denotes the predicate which is true for any initial state, from which the execution of  $S$  is guaranteed to achieve  $Post$ .

The B method provides structuring primitives like INCLUDES, IMPORTS, USES and SEES that allow to compose B machines in various ways. Hence, with B we can specify large systems in a modular way. Finally, B also allows the specification of object-based systems [16, 14, 12].

With the B method, a system is developed by refinement. The refinement is used to transform an abstract specification step by step into more concrete ones. For each refinement step, we have to prove that the refined specification is correct with respect to the more abstract specification. In the end, we arrive at an implementation that refines its abstract specification.

Verification with the B method is automated. The B theorem prover, Atelier B [21], allows the verification of invariance properties and refinement relation.

### 4 Specification of component interfaces

Our goal is to propose a way of specifying components as black boxes, so that component consumers can deploy them without knowing details of their innards. In component-based software development, inspection of the component code may be impossible. Hence, component interface specifications play an important role, as interfaces are the only access points to a component.

#### 4.1 Definition

A component specification must contain all information necessary to decide whether the component can be used in a given context or not. This concerns the data used by the component as well as its behaviour visible to its environment. This behaviour is realized by services which can be used by other components or software systems. These services are collected in *provided interfaces*.

However, in many cases, a component depends on services offered by other components. In this case, the component can work correctly only in the presence of other components offering the required services. The

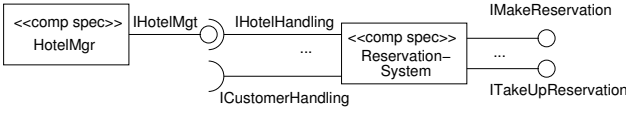


FIG. 1. Component architecture of the hotel reservation system

services required by a component are collected in *required interfaces*. Required interfaces are an important part of a component specification, because without the knowledge what other components must be acquired in addition, it is impossible to use the component in a component-based system.

An interface specification consists of the following parts :

1. The specification of its interface data model which specifies (i) the types used in the interface, (ii) a data state as far as necessary to express the effects of operations, and (iii) invariants on that data state. In the following, we will use UML class diagrams [4] to express the data model. This class diagram is then automatically transformed into a B specification [14]. Other languages, such as Object-Z [20], are also suitable for specifying the interface data model (see [10]).
2. A set of operation specifications. An operation specification consists of its signature (i.e., the types of its input and output parameters), its precondition expressing under which circumstances the operation may be invoked, and its postcondition expressing the effect of the operation. Both pre- and postcondition will refer to the interface data model.

For each component interface, a B machine is defined that contains specifications of the interface data model and of the operations.

## 4.2 Case study

We illustrate our approach by considering a hotel reservation system, a variant of the case study used by Cheesman and Daniels [6]. The architecture of the global reservation system using components is described in Fig. 1 using UML 2 notation [18]. It has two export interfaces, *IMakeReservation* and *ITakeReservation*, and two import interfaces *IHotelHandling* and *ICustomerHandling*. One of the used components is *HotelMgr* with its export interface *IHotelMgt*.

In the following, we will consider the interfaces *IHotelHandling* and *IHotelMgt* in more detail in or-

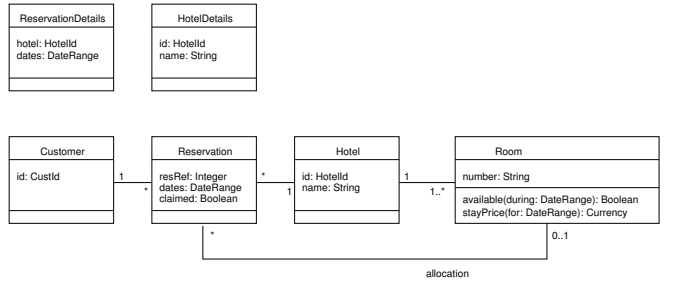


FIG. 2. Interface data model of *IHotelHandling*

der to prove that the component *HotelMgr* with its interface *IHotelMgt* satisfies the needs of the interface *IHotelHandling*.

### 4.2.1 Specification of the interface *IHotelHandling*

Figure 2 shows the interface data model, expressed as a class diagram.

The corresponding B specification is obtained by systematic transformation rules applied on the UML class diagram in the following way. Since in B all variables must have different names, we use the naming convention that all variable names are prefixed by an abbreviation of the name of the class they belong to. For example, the attribute *hotel* of the class *ReservationDetails* becomes the variable *RD\_hotel* in the B machine *IHotelHandling*.

**Classes** As we can see in Fig. 3, the classes of the interface data model and the types of their attributes are represented as sets. Attributes are defined as variables which are functions. The sets of objects that exist in the system, such as *cust*, *res*, *hotels* and *rooms* are also defined as variables. For example, *cust* is declared to be a subset of the set *Customer*.

**Associations between classes** They are specified as variables whose type is a function or relation (depending on the multiplicities of the association) between the sets that model the associated classes. Figure 4 shows the B specification of the associations between the classes : *Reservation* and *Customer*, *Reservation* and *Hotel*, *Reservation* and *Room*.

**Integrity constraints** They are specified as predicates in the INVARIANT clause of the B machine. For example, the constraint which expresses that a reservation is claimed if and only if a room is allocated to it is expressed as :

$$\forall(re).((re \in res) \Rightarrow ((RES\_claimed(re) = TRUE) \\ \Leftrightarrow (re \in dom(assoc\_Allocation))))$$

#### MACHINE *IHotelHandling*

##### SETS

*ReservationDetails*; *HotelId*; *DateRange*; *HotelDetails*;  
*Customer*; *CustID*; *Reservation*; *Hotel*; *Room*; *Currency*

##### VARIABLES

*RD\_hotel*, *RD\_dates*, *HD\_id*, *HD\_name*, *C\_id*, *cust*,  
*RES\_resRef*, *RES\_dates*, *RES\_claimed*, *RES\_number*,  
*Hotel\_id*, *Hotel\_name*, *hotels*, *res*, *R\_number*,  
*R\_available*, *R\_stayPrice*, *rooms*

##### INVARIANT

```
/* classReservationDetails */
RD_hotel ∈ ReservationDetails → HotelID ∧
RD_dates ∈ ReservationDetails → DateRange ∧

/* classHotelDetails */
HD_id ∈ HotelDetails → HotelID ∧
HD_name ∈ HotelDetails → STRING ∧

/* classReservation */
RES_resRef ∈ Reservation → INTEGER ∧
RES_dates ∈ Reservation → DateRange ∧
RES_claimed ∈ Reservation → BOOL ∧
RES_number ∈ INTEGER ∧

/* classHotel */
Hotel_id ∈ Hotel → HotelID ∧
Hotel_name ∈ Hotel → STRING

/* state of the system */
cust <: Customer ∧
hotels <: Hotel ∧
res <: Reservation ∧
rooms <: Room ∧
...
```

FIG. 3. B specification of the classes in *IHotelHandling*

**Class operations** Operations *R\_available* and *R\_stayPrice* of the class *Room* are specified as variables whose type is a function as expressed in the INVARIANT clause of the B machine as follows :  
 $R\_available \in Room \times DateRange \rightarrow BOOL$   
 $R\_stayPrice \in Room \times DateRange \rightarrow Currency$

**Operations** They are specified in the OPERATIONS clause of the B machine. Figure 5 gives two examples of operations. The operation

#### VARIABLES

...

*assoc\_ResCust*, *assoc\_ResHot*, *assoc\_Allocation*

#### INVARIANT

...

$assoc\_ResCust \in Reservation \rightarrow Customer \wedge$   
 $assoc\_ResHot \in Reservation \rightarrow Hotel \wedge$   
 $assoc\_Allocation \in Reservation \not\rightarrow Room$

FIG. 4. B specification of associations between classes

*getHotelDetails* yields at its result a collection of hotel details, where the hotel name must match the input parameter *match*. The operation *makeReservation* creates a reservation, given some customer and some reservation details. It has the precondition that the hotel contained in the reservation details actually exists.

All that information is collected in a single abstract B machine, called *IHotelHandling*. The complete B specification is available at <http://www.loria.fr/~chouali/specB>.

#### 4.2.2 Specification of the interface *IHotelMgt*

We assume that a component *HotelMgr* is available that can manage hotels with different kinds of rooms. Figure 6 shows the interface data model for its provided interface *IHotelMgt*.

The differences between the interface *IHotelHandling* and the interface *IHotelMgt* are due to the new class *RoomType* in *IHotelMgt* to take into account different kinds of rooms. All the classes present in the interface data model of *IHotelHandling* are also present in the interface data model of *IHotelMgt*. However, the classes *ReservationDetails* and *HotelDetails* now have one more attribute related to *RoomType*.

In the following we only show a part of the B specification of the interface *IHotelMgt* that expresses the changes as compared to *IHotelHandling*.

**The class *RoomType* and its associations** Figure 7 presents the specification of the class *RoomType* and its attribute. We also show the associations between the classes *Room* and *Roomtype*, *Reservation* and *RoomType*.

**Invariant properties** The operations must respect two important invariant properties :

```

OPERATIONS
...
hotdets  $\leftarrow$  getHotelDetails(match)  $\hat{=}$ 
PRE
    match  $\in$  STRING
THEN
    hotdets := {hdx|hdx  $\in$  HotelDetails  $\wedge$ 
         $\exists ho.((ho \in$  Hotel)  $\wedge$  (HD_id(ho) = HD_id(hdx))  $\wedge$ 
        (HD_name(ho) = HD_name(hdx))  $\wedge$ 
        (matches(match, HD_name(hdx)) = TRUE))}
END ;
resref  $\leftarrow$  makeReservation(pres, cus)  $\hat{=}$ 
PRE
    pres  $\in$  ReservationDetails  $\wedge$  cus  $\in$  CustID  $\wedge$ 
     $\exists ho.(ho \in$  hotels  $\wedge$  HD_id(ho) = RD_hotel(pres))
THEN
    ANY ho WHERE
    (ho  $\in$  hotels  $\wedge$  HD_id(ho) = RD_hotel(pres)) THEN
    ANY nres WHERE nres  $\in$  Reservation  $\wedge$ 
    nres  $\notin$  res  $\wedge$ 
    nres  $\notin$  dom(assoc_Allocation)  $\wedge$ 
    nres  $\notin$  dom(assoc_ResHot) THEN
    res := res  $\cup$  nres
    ||assoc_ResHot(nres) := ho
    ||C_id(assoc_ResCust(nres)) := cus
    ||resref := RES_number + 1
    ||RES_resRef(nres) := RES_number + 1
    ||RES_dates(nres) := RD_dates(pres)
    ||RES_claimed(nres) := FALSE
    END
END

```

FIG. 5. B specification of operations

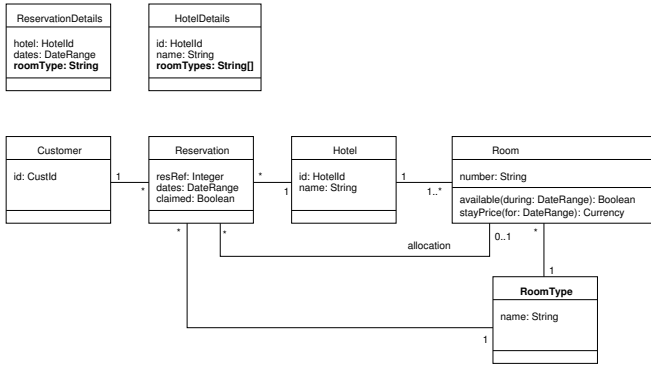


FIG. 6. Interface data model of *IHotelMgt*

- for each object of the class *ReservationDetails* which is associated to an object of the class *Hotel*, the value of its variable *RD\_roomType* is the value of the attribute *name* of an object of type

```

MACHINE IHotelMgt
SETS
    ...
    RoomType
VARIABLES
    ...
    RT_name, RD_roomType, HD_roomTypes
INVARIANT
    ...
    /* classRoomType */
    RT_name  $\in$  RoomType  $\rightarrow$  STRING  $\wedge$ 
    RD_roomType  $\in$  ReservationDetails  $\rightarrow$  STRING  $\wedge$ 
    HD_roomTypes  $\in$  HotelDetails  $\rightarrow$  POW(STRING)
    /* associations */
    assoc_RoomRt  $\in$  Room  $\rightarrow$  RoomType  $\wedge$ 
    assoc_ResRt  $\in$  Reservation  $\rightarrow$  RoomType  $\wedge$ 
    ...

```

FIG. 7. B specification of the class *RoomType* in *IHotelMgt*

*RoomType* associated to a room that belongs to the hotel :

$$\forall (pres, ho). (pres \in ReservationDetails \wedge ho \in hotels \wedge HD\_id(ho) = RD\_hotel(pres) \Rightarrow RD\_roomType(pres) \in \{rtn | rtn \in STRING \wedge \exists (rty, ro). ((rty \in RoomType) \wedge ro \in Room \wedge ro \in assoc\_ResHot^{-1}[\{ho\}] \wedge assoc\_RoomRt(ro) = rty \wedge RT\_name(rty) = rtn)\})$$

- for each object of class *HotelDetails* which is associated to a hotel, the value of its variable *RD\_roomTypes* is the set of the attribute *name* of the objects of class *RoomType* associated to a room that belongs to the hotel :

$$\forall (hdx, ho). (hdx \in HotelDetails \wedge ho \in hotels \wedge HD\_id(ho) = HD\_id(hdx) \Rightarrow RD\_roomTypes(hdx) = \{rtn | rtn \in STRING \wedge \exists (rty, ro). ((rty \in RoomType) \wedge ro \in Room \wedge ro \in assoc\_ResHot^{-1}[\{ho\}] \wedge assoc\_RoomRt(ro) = rty \wedge RT\_name(rty) = rtn)\})$$

**Operations** The interface *IHotelMgt* offers operations having the same names as in the interface *IHotelHandling*. However, the specification of the operation *MakeReservation* is different from the specification of the same operation in *IHotelHandling*, due to the class *RoomType* (see Fig. 8).

## OPERATIONS

```

...
resref ← makeReservation(pres, cus) ≐
PRE
  pres ∈ ReservationDetails ∧ cus ∈ CustID ∧
  ∃ho.(ho ∈ hotels ∧ H_id(ho) = RD_hotel(pres))
THEN
  ANY ho WHERE
    (ho ∈ hotels ∧ HD_id(ho) = RD_hotel(pres)) THEN
  ANY romt, ro WHERE romt ∈ RoomType ∧
    RT_name(romt) = RD_roomType(pres) ∧
    ro ∈ rooms ∧ ro ∈ assoc_RHot-1{ho} ∧
    assoc_RoomRt(ro) = romt THEN
  ANY nres WHERE nres ∈ Reservation ∧
    nres ∉ res ∧
    nres ∉ dom(assoc_Allocation) ∧
    nres ∉ dom(assoc_ResHot) THEN
    res := res ∪ nres
    || assoc_ResHot(nres) := ho
    || C_id(assoc_ResCust(nres)) := cus
    || resref := Res_number + 1
    || RES_resRef(nres) := RES_number + 1
    || RES_dates(nres) := RD_dates(pres)
    || RES_claimed(nres) := FALSE
    || assoc_ResRt(nres) := romt
  END
END
END

```

FIG. 8. *makeReservation* in *IHotelMgt*

## 5 Interoperability between Components

The interoperability means the ability of two (or more) components to communicate and cooperate despite differences in their implementation language, the execution environment, or the model abstraction [27]. Three main levels of interoperability have been distinguished :

1. The signature level : signature of operations ; this level covers the static aspects of component inter-operation.
2. The semantic level : meaning of operations ; this level covers the behavioral aspects of component interoperation.
3. The protocol level : deals with the order in which a component expects its methods to be called.

In this paper we only deal with the verification of component interoperability at signature and semantic

levels. Interoperability at protocol level is treated in [7].

Checking component interoperability is crucial for component-based software development and modification, because it allows system designers and implementors to determine whether two components can inter-operate or whether one component can be replaced by another one.

Since components are described by their interfaces, verifying component interoperability must be performed on the level of component interfaces. Therefore, in order to verify that two components interoperate, it is necessary to verify that their interfaces are *compatible*. With the notion of compatibility between interfaces, we capture the fact that a provided interface *PI* of a component *C'* can play the role of the required interface *RI* of a component *C*. In other words, it must be possible to implement interface *RI*, using the operations of interface *PI*.

To fully exploit the advantages of the component-based approach, it must be possible to check the compatibility of two interfaces relying on their specifications only and ignoring implementation details. Our approach to specifying component interfaces given in Section 4 has been designed in such a way that a notion of compatibility can be based on it in a straightforward way.

### 5.1 Definitions

We first give an intuitive description of component interface compatibility in Sections 5.1.1 and 5.1.2. We then show how that intuitive notion can be mapped to refinement in B (Section 5.1.3).

The provided interface *PI* of a component *C'* can play the role of the required interface *RI* of a component *C*, if their interface data models and their operations are compatible.

#### 5.1.1 Compatibility of interface data models

The basic idea of compatibility between interface data models is that the interface data model (IDM) of *RI* is not more restrictive than the one of *PI*. Only in this case, the IDM of *PI* can be used in place of the IDM of *RI*. In particular, each type or class of *RI* must have a counterpart in *PI*, but not necessarily vice versa. This means that *PI* may contain data that are not needed to implement *RI*. The following cases have to be distinguished :

- Basic types are compatible if they have the same name, or there is an explicit rule stating that the two types are compatible.



– For structured types, in particular class structures, the following conditions must hold :

1. For each class  $class_r$  of the IDM of  $RI$ , there exists a class  $class_p$  in the IDM of  $PI$  such that
  - For each attribute of  $class_r$ , there exists an attribute of  $class_p$  that has a compatible type.
  - For each operation  $op_r$  of  $class_r$ , there exists an operation  $op_p$  of  $class_p$ , such that for each type of the signature of  $op_r$ , there is a compatible type in the signature of  $op_p$ .<sup>1</sup>
  - There exists an injective function  $tr : class_r \rightarrow class_p$ , which transforms an object of  $class_r$  into an object of  $class_p$ . It must be possible to transform  $RI$  objects into  $PI$  objects in order to use them as input parameters of  $PI$  operations. The inverse transformation is necessary to transform the output parameters of  $PI$  operations into  $RI$  objects. For data types of  $PI$  that have no counterpart in  $RI$ , no transformation function is necessary, because such data can be ignored by  $RI$ .
2. Each association in the IDM of  $RI$  has a counterpart in the IDM of  $PI$ , whose cardinality constraints are not stronger than in the IDM of  $PI$ .
3. The invariant  $inv_p$  of the IDM of  $PI$  implies the transformed invariant  $tr(inv_r)$  of the IDM of  $RI$ .

This condition ensures that the states permitted by the IDM of  $RI$  are also permitted by the IDM of  $PI$ . However, to show the desired implication, it is necessary that both conditions refer to the same data model. Therefore, the data occurring in the invariant  $inv_r$  (which belongs to the IDM of  $RI$ ) must be replaced by their counterparts in the IDM of  $PI$ , as defined by the function  $tr$ .

### 5.1.2 Compatibility of operations

For each operation  $op_r$  of interface  $RI$  there must exist an operation  $op_p$  of interface  $PI$  such that :

1. Their signatures are compatible, i.e., for each type of the signature of  $op_r$ , there is a compatible type in the signature of  $op_p$ .
2. The transformed precondition of  $op_r$ ,  $tr(pre(op_r))$  implies the precondition of  $op_p$ .  
As for the implication relation on the IDM invariants required for compatibility of the IDMs, we must transform the data occurring in the precondition of  $op_r$ .
3. The transformed postcondition of  $op_p$ ,  $tr^{-1}(post(op_p))$  implies the postcondition of  $op_r$ .

This definition of compatibility of operations corresponds to the notion of plug-in-matching as defined by Zaremski and Wing [29].

### 5.1.3 Verification of the interface compatibility with the B refinement

In this section, we show that it is possible to use refinement in B to prove that two components are compatible at the signature and semantic levels. We first give the definition of refinement in B [1] and then show how component interface compatibility can be mapped to B refinement.

Let  $M$  and  $N$  be two B specifications. In the following we give the main conditions that must hold between  $M$  and  $N$  in order to show that  $N$  refines  $M$ .  $M$  is more abstract than  $N$ , but it can also be a refinement of some other specification; in the following we refer to  $M$  as the abstract specification.

1. The state variables of a refinement machine must be different from the state variables of the abstract machine.
2. The abstract specification  $M$  has an initialization  $T_m$  that establishes its invariant  $I_m$ . A refinement specification  $N$  has an initialization  $T_n$  and a coupling invariant  $J_n$ . So, if  $N$  refines  $M$ , then  $T_n$  is required to establish  $J_n$  in a way which is coherent (non-contradictory) with  $T_m$ . Formally,  $T_m$  is a refinement of  $T_n$ , if and only if  $\neg[T_m] \neg J_n$  is true for any state that can be reached from  $T_n$ .
3. Every operation defined in  $M$  must be defined in  $N$ , i.e., all abstract operations must be refined.
4. If an operation  $OP_n$  defined in  $N$  refines an operation  $OP_m$  in  $M$ , then  $OP_m$  and  $OP_n$  must have the same signature.
5. Let  $OP_m \stackrel{\text{def}}{=} \text{PRE } P_m \text{ THEN } S_m \text{ END}$  and  $OP_n \stackrel{\text{def}}{=} \text{PRE } P_n \text{ THEN } S_n \text{ END}$  be two operations in  $M$  and  $N$ , respectively. Let  $I_m$  be the invariant defined in  $M$  and  $J_n$  the coupling invariant defined

<sup>1</sup>This is a simple version of *signature matching*. Different variants of signature matching in an algebraic context are given by Zaremski and Wing [28]. A discussion of signature matching in the context of components can be found in [19].

in  $N$ . When the operation  $OP_n$  is a refinement of the operation  $OP_m$ , then the following conditions hold :

- $I_m \wedge J_n \wedge P_m \Rightarrow [S_n] \neg [S_m] \neg J_n$ , if the operations have no outputs.
- If  $out_m$  and  $out_n$  are the outputs of respectively  $OP_m$  and  $OP_n$  then the following condition must hold :  $I_m \wedge J_n \wedge P_m \Rightarrow [S_n[out_n/out_m]] \neg [S_m] \neg (J_n \wedge out_m = out_n)$ .
- $I_m \wedge J_n \wedge P_m \Rightarrow P_n$ ,

These conditions express that when the operation  $OP_m$  is refined by  $OP_n$ , then any refined execution of  $S_n$  on a state in which  $I_m \wedge J_n \wedge P_m$  holds, is matched by an abstract execution of  $S$ . We can conclude that for any  $OP_m$  refined by  $OP_n$ , the precondition of  $OP_m$  implies the precondition of  $OP_n$  (because the refinement weakens preconditions), and the states in which the postcondition of  $OP_n$  holds are linked with the states in which the postcondition of  $OP_m$  holds.

Let us now consider the case where  $M$  is a B specification of a required interface  $RI$ , and  $N$  is a B specification of a provided interface  $PI$ . Then the refinement conditions of  $M$  with  $N$  concerning the initialization and the operations imply the conditions for compatibility between required and provided interfaces, i.e., refinement in B is sufficient for interface compatibility.

However, the refinement condition concerning the disjointness of state variables (condition 1) cannot be guaranteed to hold (and is not necessary for the compatibility of component interfaces). Hence, in order to use B refinement for proving the compatibility between  $RI$  and  $PI$ , it is necessary to transform the B specification of  $PI$  in order to satisfy the refinement condition 1. That transformation is performed as follows :

- the B specification of  $PI$  is transformed into a specification  $New\_PI$  which is a refinement specification of  $RI$ ,
- $New\_PI$  does not contain the sets already defined in both  $RI$  and  $PI$ ,
- the variables defined in both  $RI$  and  $PI$  are renamed in  $New\_PI$ ,
- the invariant of  $New\_PI$  consists of the invariant of  $PI$ , where the variable renaming has been applied, and a coupling invariant that relates the newly introduced names to their counterparts in  $RI$ .

After performing these steps, we can verify that  $RI$  is compatible with  $PI$  by proving that  $New\_PI$  refines  $RI$ .

## 5.2 Case study

We want to prove that the required interface  $IHotelHandling$  is compatible with the provided interface  $IHotelMgt$  using B refinement. Figure 9 presents a part of the B specification  $New\_IHotelMgt$  obtained by transforming  $IHotelMgt$  according to the steps described above. The main changes concern the renaming of the variables that are also defined in  $IHotelHandling$ , the definition of the coupling invariant and the definition of the sets and invariance properties that are also defined in  $IHotelHandling$ .

We use the tool Atelier B [21] to verify that  $New\_IHotelMgt$  refines  $IHotelHandling$ . The verification results are as follows.

- Atelier B generated 197 obvious proof obligations and 22 proof obligations for the B specification  $IHotelHandling$ . All these proof obligations were proven automatically.
- Atelier B generated 243 obvious proof obligations and 13 proof obligations for the B specification  $New\_IHotelMgt$ . 12 proof obligations were proven automatically, and 1 was easily proven manually.

According to these results, we conclude that  $New\_IHotelMgt$  refines  $IHotelHandling$ . Consequently, the required interface  $IHotelHandling$  is compatible with the provided interface  $IHotelMgt$  at the signature and semantic levels.

## 6 Conclusion and Future Work

In this paper, we have presented a manner of specifying component interfaces that is independent of specific component models. Based on that specification, we have defined a notion of compatibility between component interfaces that allows one to check whether two components can interoperate via the given interfaces or not. We have shown that it is possible to use refinement in B to prove that two components are compatible at the signature and semantic levels.

In contrast to previous work, our specification contains a data model associated with each component interface. Without such an explicit interface data model, it would not be possible to check the interoperability of components without knowing details of the component's implementation.

To construct a working system out of components, however, it does not suffice just to check our compatibility conditions. Once compatibility is established, the conventions of a chosen component model must be followed in actually combining the components in question. Moreover, glue code, i.e., adapters, have to

```

REFINEMENT New_IHotelMgt
REFINES IHotelHandling
SETS
    RoomType
VARIABLES
    RD_hotelRef, RD_datesRef, HD_idRef,
    HD_nameRef, C_idRef, custRef,
    RES_resRefRef, RES_datesRef, RES_claimedRef,
    RES_numberRef, Hotel_idRef, Hotel_nameRef,
    hotelsRef, resRef, R_numberRef, R_availableRef,
    R_stayPriceRef, RT_name, RD_roomType,
    HD_roomTypes, assoc_RoomRt, assoc_ResRt
INVARIANT
    /* renaming variables */
    RD_hotelRef = RD_hotel ∧
    RD_datesRef = RD_dates ∧
    HD_idRef = HD_id ∧
    HD_nameRef = HD_name ∧
    C_idRef = C_id ∧ custRef = cust ∧
    RES_resRefRef = RES_resRef ∧
    RES_datesRef = RES_dates ∧
    RES_claimedRef = RES_claimed ∧
    RES_numberRef = RES_number ∧
    Hotel_idRef = Hotel_id ∧
    Hotel_nameRef = Hotel_name ∧
    hotelsRef = hotels ∧
    resRef = res ∧
    R_numberRef = R_number ∧
    R_availableRef = R_available ∧
    R_stayPriceRef = R_stayPrice ∧

    /* type of the attributes related to RoomType */
    RT_name ∈ RoomType → STRING ∧
    RD_roomType ∈ ReservationDetails → STRING ∧
    HD_roomTypes ∈ HotelDetails → POW(STRING) ∧
    assoc_RoomRt ∈ Room → RoomType ∧
    assoc_ResRt ∈ Reservation → RoomType ∧
    ...

```

FIG. 9. B specification of *New\_IHotelMgt*

be developed that implement the transformation of required interface data into provided interface data and vice versa.

In the version of interoperability given in Section 5, the adapters only transform the data and call an operation of the provided interface of the component to be used. However, one can relax the compatibility conditions and use more liberal versions of specification matching, e.g., plug-in-post matching [29]. In this case, an adapter must check if the precondition of the provided operation holds. If not, it has to take appropriate actions other than calling the provided operation. Thus,

the construction of adapters becomes a program synthesis problem. This problem becomes more complex for weaker versions of specification matching. In the future, we intend to investigate alternative versions of compatibility and their mappings to refinement in B, and to give patterns for the corresponding adapters.

## Références

- [1] Jean-Raymond Abrial. *The B Book*. Cambridge University Press - ISBN 0521-496195, 1996.
- [2] R. Bastide, O. Sy, and P. A. Palanque. Formal specification and prototyping of CORBA systems. In *ECOOP '99 : Proceedings of the 13th European Conference on Object-Oriented Programming*, pages 474–494. Springer-Verlag, 1999.
- [3] Antoine Beugnard, Jean-Marc Jézéquel, Noël Plouzeau, and Damien Watkins. Making components contract aware. *IEEE Computer*, pages 38–45, July 1999.
- [4] Grady Booch, James Rumbaugh, and Ivar Jacobson. *The Unified Modeling Language User Guide*. Addison-Wesley, 1999.
- [5] C. Canal, L. Fuentes, E. Pimentel, J-M. Troya, and A. Vallecillo. Extending CORBA interfaces with protocols. *Comput. J.*, 44(5) :448–462, 2001.
- [6] John Cheesman and John Daniels. *UML Components – A Simple Process for Specifying Component-Based Software*. Addison-Wesley, 2001.
- [7] S. Chouali and J. Souquières. Verifying the compatibility of component interfaces using the B formal method. In CSREA Press, editor, *SERP'05, International Conference on Software Engineering Research and Practice*, To appear, June 2005.
- [8] J. Han. A comprehensive interface definition framework for software components. In *The 1998 Asia Pacific software engineering conference*, pages 110–117. IEEE Computer Society, 1998.
- [9] George T. Heineman and William T. Council. *Component-Based Software Engineering*. Addison-Wesley, 2001.
- [10] Maritta Heisel, Thomas Santen, and Jeanine Souquières. Toward a formal model of software components. In Chris George and Miao Huaikou, editors, *Proc. 4th International Conference on Formal Engineering Methods*, LNCS 2495, pages 57–68. Springer-Verlag, 2002.
- [11] Kung-Kiu Lau and Mario Ornaghi. A formal approach to software component specification. In

- G.T. Leavens D. Giannakopoulou and M. Sitaraman, editors, *Proceedings of Specification and Verification of Component-based Systems Workshop at OOPSLA2001*, pages 88–96, 2001.
- [12] Hung Ledang and Jeanine Souquière. Modeling class operations in B : application to UML behavioral diagrams. *ASE2001 : 16th IEEE International Conference on Automated Software Engineering*, IEEE Computer Society, 2001.
- [13] Bertrand Meyer. *Object-Oriented Software Construction*. Prentice-Hall, second edition, 1997.
- [14] Eric Meyer and Jeanine Souquière. A systematic approach to transform OMT diagrams to a B specification. In *Proceedings of the Formal Method Conference*, number 1708 in LNCS, pages 875–895. Springer-Verlag, 1999.
- [15] Microsoft Corporation. *COM+*, 2002. <http://www.microsoft.com/com/tech/COMPlus.asp>.
- [16] H. P. Nguyen. *Dérivation de Spécifications Formelles B à Partir de Spécifications Semi-Formelles*. PhD thesis, CNAM, 1998.
- [17] The Object Mangagement Group (OMG). *Corba Component Model, v3.0*, 2002. <http://omg.org/technology/documents/formal/components.htm>.
- [18] OMG. UML 2.0 Superstructure Specification. Available at <http://www.omg.org>, 2004.
- [19] Roberto Rudloff and Maritta Heisel. Signature matching with UML. Available from the authors, 2004.
- [20] Graem Smith. *The Object-Z Specification Language*. Kluwer Academic Publishers, 1999.
- [21] STERIA. *Atelier B : Preuves et Exemples*.
- [22] Sun Microsystems. *JavaBeans Specification, Version 1.01*, 1997. <http://java.sun.com/products/javabeans/docs/spec.html>.
- [23] Sun Microsystems. *Enterprise JavaBeans Specification, Version 2.0*, 2001. <http://java.sun.com/products/ejb/docs.html>.
- [24] Clemens Szyperski. *Component Software*. ACM Press, Addison-Wesley, 1999.
- [25] Klaus Turowski, editor. *Standardized Specification of Business Components*. Gesellschaft für Informatik, 2002.
- [26] A. Vallacillo, J. Hernandez, and M. Troya. Object interoperability. In *Object Oriented Technology : ECOOP'99 Workshop Reader*, pages 1–21, 1999.
- [27] Daniel M. Yellin and Robert E. Strom. Protocol specifications and component adaptors. *ACM Trans. Program. Lang. Syst.*, 19(2) :292–333, 1997.
- [28] Amy Moormann Zaremski and Jeannette M. Wing. Signature matching : a tool for using software libraries. *ACM Transactions on Software Engineering and Methodology*, 4(2) :146–170, 1995.
- [29] Amy Moormann Zaremski and Jeannette M. Wing. Specification matching of software components. *ACM Transactions on Software Engineering and Methodology*, 6(4) :333–369, 1997.