

## Layout Analysis Dataset with SegmOnto

Thibault Clérice, Juliette Janes, Hugo Scheithauer, Sarah Bénière, Laurent Romary, Benoît Sagot

#### ▶ To cite this version:

Thibault Clérice, Juliette Janes, Hugo Scheithauer, Sarah Bénière, Laurent Romary, et al.. Layout Analysis Dataset with SegmOnto. DH2024 - Annual conference of the Alliance of Digital Humanities Organizations, ADHO, Aug 2024, Washington DC, United States. hal-04513725

## HAL Id: hal-04513725 https://inria.hal.science/hal-04513725v1

Submitted on 20 Mar 2024

HAL is a multi-disciplinary open access archive for the deposit and dissemination of scientific research documents, whether they are published or not. The documents may come from teaching and research institutions in France or abroad, or from public or private research centers. L'archive ouverte pluridisciplinaire **HAL**, est destinée au dépôt et à la diffusion de documents scientifiques de niveau recherche, publiés ou non, émanant des établissements d'enseignement et de recherche français ou étrangers, des laboratoires publics ou privés.



# DH2024: "Reinvention & Responsibility" Layout Analysis Dataset with SegmOnto

Thibault Clérice<sup>1</sup>, Juliette Janès<sup>1</sup>, Hugo Scheithauer<sup>1</sup>, Sarah Bénière<sup>1</sup>, Laurent Romary<sup>1</sup>, and Benoît Sagot<sup>1</sup>

<sup>1</sup>ALMAnaCH - Automatic Language Modelling and Analysis & Computational Humanities, Inria, Paris, France

#### November 2023

Automatic Text Recognition (ATR) has had a profound impact by generating extensive digital corpora from texts predating the digital era (Camps et al. 2023). While these technologies are undeniably valuable for tasks like human reading, PDF searching, plain-text keyword spotting, and, to a lesser extent, concordance building, the insufficient curation applied to most digitized texts (e.g., Archive.org, Project Gutenberg) presents a significant challenge when the correct sequential order of the text is compromised. Misidentifying footnotes, running titles, or marginal text as the main body of the text introduces noise into the character masses.

In computer vision, Document Layout Analysis (DLA) or Document Layout Segmentation (DLS) aims to extract semantics from distinct sections within documents, identifying common types like "text block" or "table." Recently, DLA has gained traction in digital humanities projects seeking to move beyond text mining towards document production (Scheithauer et al. 2021). In 2021, Gabay, Camps, and Pinche 2021 introduced the SegmOnto vocabulary, offering a controlled syntax to describe document features across various types (printed, manuscripts, incunabula). With categories such as MainZone for main text bodies and distinctions like MarginTextZone or RunningTitleZone, SegmOnto facilitates contamination-free bag-of-words generation, considering non-textual elements like stamps and digitization artifacts. While widely used in diverse projects, from medieval manuscripts (Pinche 2022) to printed classical texts commentaries (Najem-Meyer and Romanello 2022), SegmOnto remains relatively high-level and extendable. Its three-part syntax includes a controlled first level (e.g., MainZone) but allows flexibility in secondary (subtype) and third (numbering) levels, offering suggestions like MainZone:Column#A.

In this paper, we showcase an extensive implementation of the SegmOnto vocabulary for Layout Analysis, driven by a three-fold objective:

- Advocating for the adoption of a TEI-Based second level of SegmOnto, concentrating on segmenting sub-blocks of content (paragraphs, lists, etc.) when applied to text;
- Facilitating the generation of large bodies of digital texts that adhere to the sequential nature of the original content, despite its nonsequential representation on paper;
- Charting the course for more text-centric pipelines by recognizing that certain contents demand additional post-processing, such as bibliographic or lexicon entries, tables, etc.

This implementation is embodied in the "Layout Analysis Dataset with SegmOnto" (LADaS), a highly diverse dataset containing 3300 manually annotated and cross-corrected digitized page images sourced from 2000 distinct documents. The dataset encapsulates a broad chronological range, spanning from the 17th century to the 21st, and encompasses a wide array of genres, including poetry, academic papers (both humanities and STEM), novels, plays, epistolary works, and government and law reports.

This abstract begins by examining the current status of prominent datasets in the field of DLA. It then proceeds to discuss the guidelines, including our additions to the SegmOnto ontology. Following this, we present details about our dataset and its various components. Lastly, we conduct an evaluation to assess its effectiveness, demonstrated through its application in training an object detection model.

### 1 Current datasets

In the realm of Layout Analysis, datasets play a pivotal role, and recent developments have seen the establishment of benchmarking datasets for Computer Vision (CV) applications. Datasets like PubLayNet (Zhong, Tang, and Yepes 2019) and DocBank (Li et al. 2020) stand out, primarily centering around scientific papers sourced from ArXiv or PubMed. Newer datasets, such as DocLayNet (Pfitzmann et al. 2022) and M6Doc (Cheng et al. 2023), broaden their scope to include a more diverse range of sources. This last dataset appears most similar to LADaS, with akin labels, but differing in depth and focusing solely on modern documents, with a significant focus put on scientific papers due to their prevalence in LaTeX formats. This format facilitates preprocessing, enabling the extraction of valuable visual classification information (Pfitzmann et al. 2022).

| Dataset  | Documents Type                 | Pages  | Labels |
|--|--------------------------------|--------|--------|
| PubLayNet (Zhong, Tang, and Yepes 2019)                    | Medical papers                 | 360000 | 5      |
| DocBank (Li et al. 2020)                                   | STEM papers                    | 50000  | 12     |
| DocLayNet (Pfitzmann et al. 2022)                          | Various Modern Documents       | 80863  | 11     |
| Scibank (Grijalva et al. 2022)                             | STEM papers                    | 74435  | 12     |
| PrimA (Antonacopoulos et al. 2009)                         | Various Modern Documents       | 1240   | 10     |
| M6Doc (Cheng et al. 2023)                                  | Various Modern Documents       | 9080   | 74     |
| SCUT CAB (Hiuyi et al. 2023)                               | Chinese Ancient Books          | 4000   | 27     |
| American Stories (Dell et al. 2023)                        | Historic Press                 | 2200   | 7      |
| HJD (Shen, Zhang, and Dell 2020)                           | 19th-20th Japanese Documents   | 2271   | 7      |
| Gallicorpora (Sagot et al. 2022)                           | Literary books and manuscripts | 981    | 15     |
| HORAE (Boillet et al. 2019)                                | Books of hours                 | 500    | 13     |
| Ajax Multicommentary (Romanello, Sven, and Robertson 2021) | 19th Critical Editions         | 300    | 18     |

Table 1: Comparison of Layout Analysis Datasets with Provided Page and Label Counts.

The diverse sources in layout analysis datasets often result in generic and numerous annotations using custom labels, with some datasets employing a generic approach, while others provide detailed zone descriptions, sometimes leading to more than to 70 labels (cf. Table 1). Materials commonly encountered in Digital Humanities (DH) endeavors, including historical press, monographs, manuscripts, and critical editions, have been addressed across different projects. In projects conducted after the introduction of SegmOnto, it has been utilized with a focus on standardization. However, both DH and CV projects typically lack the provision of a cross-genre, diachronic corpus aimed at text structuration.

### 2 Guidelines

While SegmOnto offers a set of zone types for distinguishing noise from the main body of text, it lacks specifications regarding the scope of annotation (e.g., whether the main zone should apply to the entire column or each paragraph individually) and lacks tools for normalized classification of sub-elements within the first level (e.g., paragraphs, lists). To construct our guidelines and class set, we selected subclasses based on the availability of a corresponding TEI class, the visual distinguishability of an element, and the relevance for post-processing information separation (e.g., GraphiZone:Legend and GraphicZone).

The most comprehensive main category in our subset is the MainZone, aligning with our primary textual focus. We distinguish groups of lines (<lg>), paragraphs (), lists (<item> within a list>), and headings (<title>). Although headings may resemble SegmOnto's HeadingLine, our application of zones to smaller text portions necessitates their representation. For many of these categories, as well as MarginTextZone:Notes, a third level marks the continuation of an element either

in a previous page or column, when this can be concluded from the layout (see Figure 1).

Finally, for the TableZone and GraphicZone, their sublevel Legend are instrumental in providing context for tabular and graphical elements. It enhances their interpretability. Furthermore, our annotations encompass specific subclasses such as GraphicZone:P, which focuses on annotating textual content within graphical elements. Notably, our design emphasizes the necessity for the main classes, such as GraphicZone and TableZone, to overlap with the legend subclasses. This strategic approach ensures a nuanced representation of the intricate relationships between describing textual content and graphical components, contributing to a more comprehensive understanding of document layout and structure in our dataset (see the complete set of classes in appendix, Table 5).




Figure 1: Example of Continued third level used, for a margin text note that continues on a second column. The lack of indentation marks the continuation here.

## 3 Content

Our dataset comprises five subsets (cf. Table 2, Figure 2 for its temporal coverage and Figure 4 for sample images), with annotations primarily carried out in an iterative

process on the Roboflow platform (Dwyer, Nelson, Solawetz, et al. 2022), involving annotation, training, and correction. Four distinct annotators contributed to the data annotations, and all annotations underwent proofreading by at least one additional annotator other than the original corrector. The object detection models were developed using the YOLOv8 architecture and associated software, subsequently integrated for in-app utilization on Roboflow. The final dataset is overly biased towards prose and paragraphs (see Table 5.)

The Gallica Monographies subset gathers 1785 books from the Bibliothèque nationale de France (BnF) and specifically from the OCR dump they provide on their data platform (Gallica: bibliothèque numérique n.d.). It contains various genres but it is mostly centered around genres containing paragraphs and has very few plays and poetry.

The "DataCatalogue" subset comprises 713 auction sales catalogs housed in the BnF and the Institut national d'histoire de l'art (INHA). These printed publications offer detailed information about auctioned items (numismatic, books, antiques, artworks, furniture, and luxury items), presenting structured entries followed by illustrations with distinctive layouts.

The *Persée* subset is derived from the French academic digital library and was curated by randomly selecting images from documents described on their OAI PMH server. Encompassing the period from 1824 to 2015, it includes diverse academic (STEM or HASS) papers and *miscellanea*. The layouts are very diverse, featuring unique topologies.

The *Fingers* subset has been built around the idea of adding noise in the dataset, we poorly digitized books using a book scanner but leaving fingers, background, and bent pages in the shot of the camera. These are meant to replicate more on-site issues and provide the ability for models to answer different needs, including the need of a researcher or student at a library to extract the text of a book.

**Miscellanea** are books or series of interest to the authors.

### 4 Evaluation

To assess the potential of our data, we trained an object detection model utilizing YOLOv8l with an 85/10/5% split and data augmentation on the training set (cf.

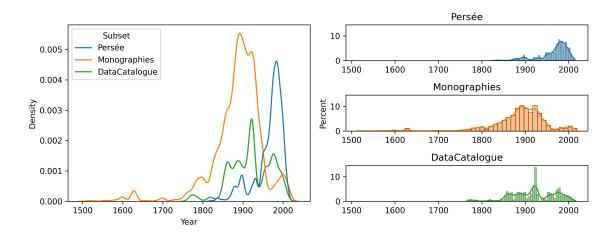


Figure 2: Corpus distribution over years for the main subsets. Subsets' graph uses the percentage of each subset

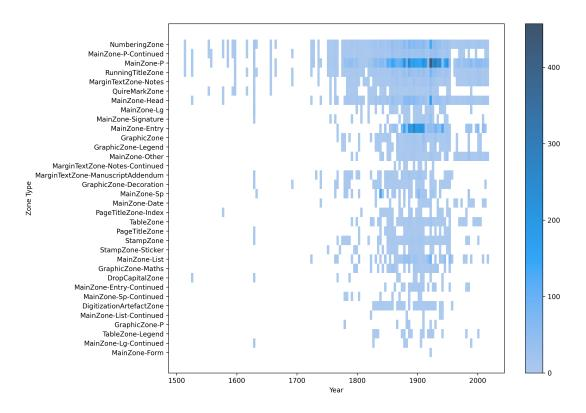


Figure 3: Presence of classes across time on the *Monographies* subset, which shows an important bias toward MainZone: P RunningTitleZone, and MarginTextZone: Notes with a constant presence in the corpus.

|               | Genre    | Annotated | Random | Max. samples | Century |     | Presence of other  |  |
|---------------|----------|-----------|--------|--------------|---------|-----|--------------------|--|
| Subset        |          | pages     |        | per doc.     | Start   | End | scripts than Latin |  |
| Monographies  | Misc.    | 1991      | ✓      | 1            | 17      | 21  |                    |  |
| DataCatalogue | Catalogs | 750       | ✓      | 2            | 18      | 21  |                    |  |
| Persée        | Academic | 815       | ✓      | 1            | 19      | 21  | ✓                  |  |
| Fingers       | Misc.    | 60        | ✓      | 2            | 20      | 21  |                    |  |
| Miscallanea   | Misc.    | 8         |        | 1            | 19      | 19  | ✓                  |  |

Table 2: LADaS Subsets properties.

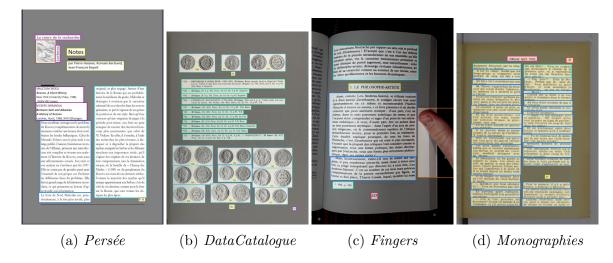


Figure 4: Example images from subsets.

appendix). The model<sup>1</sup> provides a strong score and shows an ability to detect most kinds of elements quite efficiently, except for rare items in the corpus, such as  $\langle sp \rangle$ ,  $\langle lg \rangle$  and  $\langle list \rangle$  (see Table 3). The third SegmOnto level which we use for element continuation (e.g. MainZone:P#continued) gets mostly captured, or at worst confused with the non-continuation equivalent (see Figure 5). The overall score (61.9 mAP50) paints a good picture and also provides promises for a bigger dataset in the future.

### 5 Conclusion

This paper presents two pivotal contributions to our community: (1) a set of SegmOnto guidelines that elevates text structuration beyond mere denoising of sequential data and (2) an initial set of images suitable for benchmarking architectures or training models for data extraction in extensive document collections. While a

<sup>&</sup>lt;sup>1</sup>A demo of it used in a pipeline at https://defi-colaf.github.io/TEIminatOCR/.

| Class   | Images | Instances | Box(P) | Box(R) | mAP50 | mAP50-95 |
|---|--------|-----------|--------|--------|-------|----------|
| all   | 288    | 2516      | 0.602  | 0.612  | 0.619 | 0.414    |
| DigitizationArtefactZone                      | 288    | 9         | 0.59   | 0.778  | 0.714 | 0.417    |
| DropCapitalZone                               | 288    | 7         | 0.749  | 0.852  | 0.798 | 0.443    |
| GraphicZone                                   | 288    | 30        | 0.721  | 0.633  | 0.696 | 0.548    |
| GraphicZone:Decoration                        | 288    | 18        | 0.748  | 0.659  | 0.746 | 0.344    |
| GraphicZone:Legend                            | 288    | 25        | 0.694  | 0.4    | 0.461 | 0.274    |
| GraphicZone:Maths                             | 288    | 17        | 0.268  | 0.412  | 0.31  | 0.209    |
| MainZone:Date                                 | 288    | 7         | 0.682  | 0.714  | 0.765 | 0.357    |
| MainZone:Entry                                | 288    | 393       | 0.874  | 0.888  | 0.909 | 0.695    |
| ${\bf Main Zone: Entry \# Continued}$         | 288    | 6         | 1      | 0.366  | 0.588 | 0.379    |
| MainZone:Form                                 | 288    | 1         | 0      | 0      | 0     | 0        |
| MainZone:Head                                 | 288    | 274       | 0.738  | 0.77   | 0.79  | 0.525    |
| MainZone:Lg                                   | 288    | 6         | 0.619  | 1      | 0.901 | 0.728    |
| MainZone:List                                 | 288    | 97        | 0.498  | 0.412  | 0.381 | 0.258    |
| MainZone:Other                                | 288    | 22        | 0.352  | 0.273  | 0.204 | 0.0952   |
| MainZone:P                                    | 288    | 900       | 0.822  | 0.92   | 0.895 | 0.787    |
| MainZone:P#Continued                          | 288    | 98        | 0.744  | 0.847  | 0.842 | 0.773    |
| MainZone:Signature                            | 288    | 62        | 0.676  | 0.726  | 0.731 | 0.402    |
| MainZone:Sp                                   | 288    | 26        | 0.713  | 0.192  | 0.339 | 0.241    |
| MainZone:Sp#Continued                         | 288    | 1         | 0      | 0      | 0     | 0        |
| ${\bf Margin Text Zone:} Manuscript Addendum$ | 288    | 10        | 0.75   | 0.899  | 0.855 | 0.419    |
| MarginTextZone:Notes                          | 288    | 73        | 0.533  | 0.616  | 0.608 | 0.424    |
| MarginTextZone:Notes#Continued                | 288    | 2         | 0      | 0      | 0.108 | 0.097    |
| NumberingZone                                 | 288    | 214       | 0.878  | 0.93   | 0.93  | 0.45     |
| PageTitleZone                                 | 288    | 6         | 0.553  | 1      | 0.876 | 0.665    |
| PageTitleZone:Index                           | 288    | 11        | 0.681  | 0.818  | 0.787 | 0.677    |
| QuireMarkZone                                 | 288    | 10        | 0.308  | 0.5    | 0.418 | 0.201    |
| RunningTitleZone                              | 288    | 141       | 0.858  | 0.904  | 0.888 | 0.532    |
| StampZone                                     | 288    | 14        | 0.704  | 0.714  | 0.757 | 0.566    |
| StampZone:Sticker                             | 288    | 7         | 0.558  | 0.714  | 0.765 | 0.54     |
| TableZone                                     | 288    | 23        | 0.77   | 0.783  | 0.698 | 0.523    |
| TableZone:Legend                              | 288    | 6         | 0.582  | 0.249  | 0.417 | 0.259    |

Table 3: Scores on the test set. We put in bold the categories that are both useful for text extraction and getting good scores. We can see that  $\langle sp \rangle$ ,  $\langle lg \rangle$ , and  $\langle list \rangle$  are yet to be well recognized but we expect these scores to be driven by the rarity of those classes in the training set.

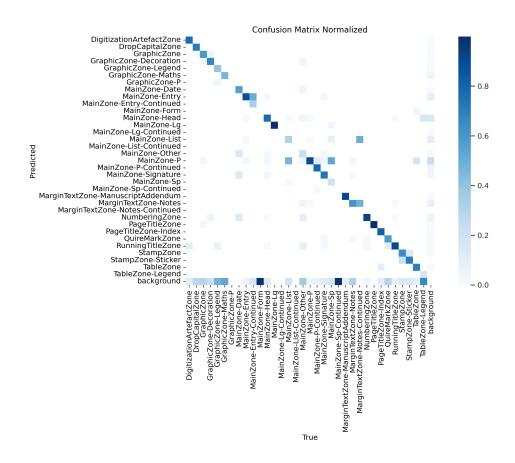


Figure 5: Confusion matrix, "background" means that the object was not detected. Most inter-classes confusion happens between items with a third level (e.g. MainZone:Entry and MainZone:Entry#Continued, as well as between main parts of the text: P, Other, List, and SP, with P being the class they are confused with.

comprehensive description of the guidelines is anticipated in the upcoming year, this paper offers a succinct preview of their potential and performance, underscored by a modest 3000 training samples.

However, our current project's focus is primarily on documents written in the Latin script and printed in Western Europe. While this limitation is acknowledged, we aim to overcome it through the refinement of guidelines, applying them to various printing traditions, and fostering collaboration with researchers specializing in diverse practices. This proactive approach ensures a more robust and inclusive framework for text structuration, paving the way for broader applications across different linguistic and printing contexts.

## References

- Antonacopoulos, Apostolos et al. (2009). "A Realistic Dataset for Performance Evaluation of Document Layout Analysis". en. In: 2009 10th International Conference on Document Analysis and Recognition. Barcelona, Spain: IEEE, pp. 296—300. ISBN: 978-1-4244-4500-4. DOI: 10.1109/ICDAR.2009.271. URL: http://ieeexplore.ieee.org/document/5277696/ (visited on 11/14/2023).
- Boillet, Mélodie et al. (Sept. 2019). "HORAE: an annotated dataset of books of hours". en. In: *Proceedings of the 5th International Workshop on Historical Document Imaging and Processing*. arXiv:2012.00351 [cs], pp. 7–12. DOI: 10.1145/3352631. 3352633. URL: http://arxiv.org/abs/2012.00351 (visited on 11/27/2023).
- Camps, Jean-Baptiste et al. (Dec. 2023). "Make Love or War? Monitoring the Thematic Evolution of Medieval French Narratives". In: *Computational Humanities Research (CHR 2023)*. CEUR Workshop Proceedings. URL: https://enc.hal.science/hal-04250657.
- Cheng, Hiuyi et al. (June 2023). "M6Doc: A Large-Scale Multi-Format, Multi-Type, Multi-Layout, Multi-Language, Multi-Annotation Category Dataset for Modern Document Layout Analysis". In: Proceedings of the IEEE/CVF Conference on Computer Vision and Pattern Recognition (CVPR), pp. 15138–15147. URL: https://github.com/HCIILAB/M6Doc.
- Dell, Melissa et al. (Aug. 2023). American Stories: A Large-Scale Structured Text Dataset of Historical U.S. Newspapers. arXiv:2308.12477 [cs, econ, q-fin]. DOI: 10.48550/arXiv.2308.12477. URL: http://arxiv.org/abs/2308.12477 (visited on 11/17/2023).
- Dwyer, Brad, Joseph Nelson, Jacob Solawetz, et al. (2022). Roboflow (version 1.0) [software].
- Gabay, Simon, Jean-Baptiste Camps, and Ariane Pinche (Nov. 2021). "SegmOnto". In: Création de modèle(s) HTR pour les documents médiévaux en ancien français et moyen français entre le Xe-XIVe siècle. Ecole nationale des chartes | PSL. Paris, France. URL: https://hal.science/hal-03481089.
- Gallica: bibliothèque numérique (n.d.). Online. URL: https://gallica.bnf.fr.
- Grijalva, Felipe et al. (2022). SciBank: A Large Dataset of Annotated Scientific Paper Regions for Document Layout Analysis. DOI: 10.21227/2yex-bt23. URL: https://dx.doi.org/10.21227/2yex-bt23.
- Hiuyi, Cheng et al. (Nov. 2023). SCUT CAB: A new Benchmark Dataset of Ancient Chinese Books with Complexe Layouts for Document Layout Analysis. original-date: 2022-08-31T08:25:48Z. URL: https://github.com/HCIILAB/SCUT-CAB\_Dataset\_Release (visited on 11/23/2023).

- Li, Minghao et al. (2020). DocBank: A Benchmark Dataset for Document Layout Analysis. arXiv: 2006.01038 [cs.CL]. URL: https://github.com/doc-analysis/DocBank.
- Najem-Meyer, Sven and Matteo Romanello (2022). "Page Layout Analysis of Textheavy Historical Documents: a Comparison of Textual and Visual Approaches". In: CEUR Workshop Proceedings. 3290, pp. 36–54. DOI: https://doi.org/10.48550/arXiv.2212.13924. URL: http://infoscience.epfl.ch/record/299775.
- Pfitzmann, Birgit et al. (Aug. 2022). "DocLayNet: A Large Human-Annotated Dataset for Document-Layout Analysis". In: *Proceedings of the 28th ACM SIGKDD Conference on Knowledge Discovery and Data Mining*. arXiv:2206.01062 [cs], pp. 3743–3751. DOI: 10.1145/3534678.3539043. URL: http://arxiv.org/abs/2206.01062 (visited on 11/14/2023).
- Pinche, Ariane (June 2022). Cremma Medieval. URL: https://github.com/HTR-United/cremma-medieval.
- Romanello, Matteo, Najem-Meyer Sven, and Bruce Robertson (2021). "Optical Character Recognition of 19th Century Classical Commentaries: The Current State of Affairs". In: *The 6th International Workshop on Historical Document Imaging and Processing (HIP '21)*. Lausanne: Association for Computing Machinery. DOI: 10.1145/3476887.3476911.
- Sagot, Benoît et al. (2022). "Galli(corpor)a: extraction, annotation et diffusion de l'information textuelle et visuelle en diachronie longue". In: URL: https://github.com/Gallicorpora/.
- Scheithauer, Hugo et al. (Oct. 2021). "From page to content which TEI representation for HTR output?" In: Next Gen TEI, 2021 TEI Conference and Members' Meeting. Weaton (virtual), United States. URL: https://hal.science/hal-03380807.
- Shen, Zejiang, Kaixuan Zhang, and Melissa Dell (2020). "A Large Dataset of Historical Japanese Documents With Complex Layouts". In: pp. 548-549. URL: https://openaccess.thecvf.com/content\_CVPRW\_2020/html/w34/Shen\_A\_Large\_Dataset\_of\_Historical\_Japanese\_Documents\_With\_Complex\_Layouts\_CVPRW\_2020\_paper.html (visited on 11/23/2023).
- Zhong, Xu, Jianbin Tang, and Antonio Jimeno Yepes (Sept. 2019). "PubLayNet: largest dataset ever for document layout analysis". In: 2019 International Conference on Document Analysis and Recognition (ICDAR). IEEE, pp. 1015–1022. DOI: 10.1109/ICDAR.2019.00166. URL: https://github.com/ibm-aur-nlp/PubLayNet.

| Dataset                      | Type of documents  | Digitization | Pages  | Human annotators | Classes | Framnlee   | Reusable                             |
|------------------------------|--|--------------|--------|------------------|---------|--|--------------------------------------|
| Scibank                      | STEM papers  | No           | 74435  | No               | 12      | abstract, textblocks, caption, equation, inline equation, figure, keywords, reference, section, subsection, table, title.  | CC-BY                                |
| PubLayNet<br>M6Doc           | Medical papers Textbook, test paper, magazine, newspaper, scientific papers, notes, book           | No<br>Mixed  | 360000 | No<br>Yes        | 5 74    | Text, Title, List, Table, Figure Head, SubHead, Headline, Title, Paragraph, Section, Section Title, Chapter Title, Footer, Footnote, Ordered List, Nonordered List, Table, Caption   | CDLA - Permis 1.0<br>CC BY-NC-ND 4.0 |
| PrimA                        | nical<br>bank  | Mixed        | 1240   | Yes              | 10      | Text, image, line drawing, graphic, table, chart, separator, maths, noise, frame   | None                                 |
| DocLayNet                    | financial reports, scientific articles, laws and regulations, government tenders, manuals, patents | Mixed        | 80863  | Yes              | 11      | Caption, Footnote, Formula, ListItem, Page Footer,<br>Page Header, Picture, Section Header, Table, Text, Ti-<br>tle  | CDLA - Permis 1.0                    |
| DocBank                      | STEM papers  | No           | 200000 | No               | 12      | Abstract, Author, Caption, Equation, Figure, Footer,<br>List, Paragraph, Reference, Section, Table, Title  | None                                 |
| SCUT CAB                     | Chinese Ancient<br>Books   | Yes          | 4000   | Yes              | 27      | bibliography, header, pagebox, book number, figure, author, title, ear note, chapter title   | CC-BY-NC-ND 4.0                      |
| Historial Japanese Dataset   | Japanese Historical<br>Doc (19th-20th)   | Yes          | 2271   | Yes              | 7       | page frame, row, title region, text region, title, subtitle, other $% \left( 1\right) =\left( 1\right) =\left( 1\right) $  | APACHE 2.0                           |
| Gallicorpora                 | Literary books & manuscripts   | Yes          | 981    | Yes              | 15      | SegmOnto (level 1)   |                                      |
| American Stories             | Historic Press   | Yes          | 2200   | Yes              | 7       | Author, Article, Header, Headline, Table, Masthead, Cartoon/ads  | CC-BY                                |
| HORAE                        | Books of hours   | Yes          | 200    | Yes              | 13      | Page, textregion, bordertext, textline, miniature, decorated border, illustrated border, initiale (simple, decorated, historiated), line filer, music notation, ornamentation  | CC-BY                                |
| AJAX Multicommentary Dataset | Critical editions 19th   | Yes          | 300    | Yes              | 18      | Commentary, critical apparatus, footnotes, page number, text number, bibliography, handwritten marginalia, index, others, printed marginalia, table of contents, title, translation, appendix, introduction, preface, primary text, running header | CC-BY                                |

Table 4: Detailed Comparison of Layout Analysis Datasets (Table 1)

# Training parameters

• 100 epochs

• Image Size: 960 pixels

### • Image augmentation

- Outputs per training example: 3

- Rotation: Between -3° and +3°

– Shear:  $\pm 3^\circ$  Horizontal,  $\pm 3^\circ$  Vertical

- Exposure: Between -30% and +30%

- Blur: Up to 1.5px

- Noise: Up to 2% of pixels

| Label   | Description                                  | Cont.    |
|---|--|----------|
| DigitalArtefactZone                           | Element added during the document's dig-     |          |
|   | itization                                    |          |
| DropCapitalZone                               | Initial capital at the beginning of a text   |          |
| GraphicZone:Decoration                        | Decorative image without text (banner, or-   |          |
|   | namental dividers, etc.)                     |          |
| GraphicZone                                   | Illustration such as images, photographies,  |          |
|   | or graphs, and their legends                 |          |
| GraphicZone:Legend                            | Textual caption for a GraphicZone or a       |          |
|   | GraphicZone:Maths                            |          |
| GraphicZone:Maths                             | Mathematical formula not in a paragraph      |          |
| GraphicZone:P                                 | Paragraph in a GraphicZone                   |          |
| MainZone:Date                                 | Date isolated from the rest of a paragraph,  |          |
|   | at the beginning or the end                  |          |
| MainZone:Entry                                | Structured text such as bibliographic and    | <b>✓</b> |
|   | catalogs' entries                            |          |
| MainZone:Form                                 | Form to complete                             |          |
| MainZone:Head                                 | Title of a part or a chapter on a non-title  |          |
|   | page   | _        |
| MainZone:List                                 | Item of an enumerated or ordered list        | <b>✓</b> |
| MainZone:Lg                                   | Group of verse lines                         | ✓        |
| MainZone:Other                                | When none of the previous labels can be      |          |
|   | used   |          |
| MainZone:P                                    | Paragraph                                    | ✓        |
| MainZone:Signature                            | Name of a person visually separated from     |          |
|   | the rest of the text                         |          |
| MainZone:Sp                                   | Performance text, including stage direc-     | ✓        |
|   | tions and name of the person speaking in     |          |
|   | case of a theatrical text                    |          |
| ${\bf Margin Text Zone:} Manuscript Addendum$ | Handwritten note                             |          |
| MarginTextZone:Notes                          | Footnote and margin note                     | ✓        |
| NumberingZone                                 | Page Numbering                               |          |
| PageTitleZone                                 | Front Cover of the document                  |          |
| PageTitleZone:Index                           | Table of contents                            |          |
| QuiremarkZone                                 | Information at the bottom of a page which    |          |
|   | is not page number or running title          |          |
| RunningTitleZone                              | Title or abbreviated title at the top or the |          |
| ~ -   | bottom of the page                           |          |
| StampZone                                     | Library Stamp                                |          |
| StampZone:Sticker                             | Sticker on library books                     |          |
| TableZone                                     | Table and its legend                         |          |
| TableZone:Legend                              | Textual caption for a TableZone              |          |

Table 5: LADaS annotation schema. Cont. indicates that the class can have a third SegmOnto level indicating that the element extends from a preceding zone, e.g. MainZone:P#Continued.