

Machine-Checked Categorical Diagrammatic Reasoning

Benoît Guillemet, Assia Mahboubi, Matthieu Piquerez

▶ To cite this version:

Benoît Guillemet, Assia Mahboubi, Matthieu Piquerez. Machine-Checked Categorical Diagrammatic Reasoning. 9th International Conference on Formal Structures for Computation and Deduction (FSCD 2024), Jul 2024, Tallinn, Estonia. pp.692. hal-04471683v6

HAL Id: hal-04471683 https://inria.hal.science/hal-04471683v6

Submitted on 16 Dec 2024

HAL is a multi-disciplinary open access archive for the deposit and dissemination of scientific research documents, whether they are published or not. The documents may come from teaching and research institutions in France or abroad, or from public or private research centers. L'archive ouverte pluridisciplinaire **HAL**, est destinée au dépôt et à la diffusion de documents scientifiques de niveau recherche, publiés ou non, émanant des établissements d'enseignement et de recherche français ou étrangers, des laboratoires publics ou privés.



Distributed under a Creative Commons Attribution 4.0 International License

Machine-Checked Categorical Diagrammatic

Reasoning

Benoît Guillemet

École normale supérieure Paris-Saclay, France

Assia Mahboubi 回

- Nantes Université, École Centrale Nantes, CNRS, INRIA, LS2N, UMR 6004, France
- Vrije Universiteit Amsterdam, the Netherlands

Matthieu Piquerez 8

Nantes Université, École Centrale Nantes, CNRS, INRIA, LS2N, UMR 6004, France 9

10 – Abstract

This paper describes a formal proof library, developed using the Coq proof assistant, designed 11 to assist users in writing correct diagrammatic proofs, for 1-categories. This library proposes a 12

deep-embedded, domain-specific formal language, which features dedicated proof commands to 13

- automate the synthesis, and the verification, of the technical parts often eluded in the literature. 14
- 2012 ACM Subject Classification Theory of computation \rightarrow Logic and verification 15
- Keywords and phrases Interactive theorem proving, categories, diagrams, formal proof automation 16
- Digital Object Identifier 10.4230/LIPIcs.FSCD.2024.4 17
- Supplementary Material 18

Software (Source Code): https://gitlab.inria.fr/mpiquere/coq-diagram-chasing 19

archived at swh:1:dir:a730f6752583959dd173217435f10e0a491ff957 20

Funding This work has received funding from the European Research Council (ERC) under 21 the European Union's Horizon 2020 research and innovation programme (grant agreement No. 22

23 101001995).

Acknowledgements The authors would like to thank the anonymous reviewers for their valuable 24 comments and suggestions. 25

1 Introduction 26

Abstract nonsense, a non derogatory expression attributed to Steenrod, usually refers to the 27 incursion of categorical methods for a proof step deemed both technical and little informative, 28 and therefore often succinctly described. *Diagrams* are typically drawn in this case, so as to 29 guide the intuition of the audience, and help visualize the existence of certain morphisms or 30 objects, identities between composition of morphisms, etc. 31

Formally, a categorical diagram is a functor $F: J \to C$, with J a small category called the 32 shape of the diagram [20]. Diagrams are depicted as directed multi-graphs, also called quivers, 33 whose vertices are decorated with the objects of $\mathcal C$ and whose arrows each represent a certain 34 morphism, between the objects respectively decorating its source and its target. A directed 35 path in the diagram is hence associated with a chain of composable arrows and a diagram 36 commutes when all directed paths with same source and target lead to equal compositions. 37 Equalities between compositions of morphisms thus correspond to the commutativity of 38 certain sub-diagrams of a larger diagram. Chasing commutative sub-diagrams in a larger 39 diagram provides an elegant alternative to equational reasoning, when the latter becomes 40 overly technical. Diagrams actually play a central role in category theory, for they provide 41 such an efficient way of delivering convincing enough proofs. Some classical textbooks 42



© Benoît Guillemet, Assia Mahboubi and Matthieu Piquerez;

licensed under Creative Commons License CC-BY 4.0 9th International Conference on Formal Structures for Computation and Deduction (FSCD 2024). Editor: Jakob Rehof; Article No. 4; pp. 4:1-4:19

Leibniz International Proceedings in Informatics

LIPICS Schloss Dagstuhl – Leibniz-Zentrum für Informatik, Dagstuhl Publishing, Germany

4:2 Machine-Checked Categorical Diagrammatic Reasoning

- 43 introduce diagrams as early as in their introduction chapter [17], while others devote an
- entire section to diagrammatic categorical reasoning [23, Section 1.6] [14, Session 17]. The
- ⁴⁵ following diagrammatic proof of Lemma 1 provides a toy illustrative example of this technique.
- ⁴⁶ ► Lemma 1. Let C be a category. For any morphism f and g such that $g \circ f \in Hom(C)$, if ⁴⁷ $g \circ f$ is a monomorphism, then so is f.
- ⁴⁸ **Proof.** Consider $f: A \to B, q: B \to C$ and $q \circ f: A \to C$ morphisms in a category \mathcal{C} . Here
- ⁴⁹ is a very detailed diagrammatic proof, taking place in the diagram of Figure 1.

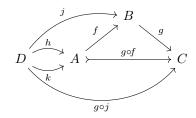


Figure 1 Diagrammatic proof that if $g \circ f$ is a monomorphism, then so is f

We need to prove that for any two other morphisms $h, k: D \rightrightarrows A$ in Hom(C) such that $f \circ h = f \circ k$, we have h = k, i.e., that the two-arrow diagram h, k commutes. By hypothesis on h and k, there is an arrow j such that the triangle diagrams respectively formed by arrows h, f, j and k, f, j both commute. By definition of composition, the triangle diagrams formed by arrows $f, g, g \circ f$ and $j, g, g \circ j$ also commute. As a consequence, both triangle diagrams formed by $h, g \circ f, g \circ j$ and $k, g \circ f, g \circ j$ commute. The conclusion follows because $g \circ f$ is a monomorphism.

Diagram chasing actually refers to a central technique to homological algebra [16, 20], 57 operating on diagrams over Abelian categories and used for proving the existence, injectivity, 58 surjectivity of certain morphisms, the exactness of some sequences, etc. Classic examples 59 of proofs by diagram chasing include that of the *five lemma* or of the *snake lemma* [16]. 60 However, complex diagram chases (see, e.g., [22, p.338]) only remain readable at the price of 61 hiding non-trivial technical arguments and are, in practice, challenging to rigorously verify 62 by hand. Typically, the reader of a diagrammatic proof is asked to solve instances of variable 63 difficulty of a decision problem hereafter referred to as the *commerge* problem: Given a 64 collection of sub-diagrams of a larger diagram which commute, must the entire diagram 65 commute? In addition, proofs may resort to non-trivial duality arguments, in which the 66 reader has to believe a certain property about diagrams in any Abelian category remains 67 true after reversing all the involved arrows. 68

The long-term objective of the present work is thus to build a computer-aided instrument 69 for devising both fluent and reliable categorical diagrammatic reasoning, for 1-categories. 70 The present article describes the implementation of the core of such a tool, as a library for 71 the Coq proof assistant [24]. The design of this library follows two main design principles. 72 First, it aims at being independent from any specific library of formalized category theory or 73 abstract algebra, but rather usable as a helper for any existing one. This independence is 74 achieved by formulating the propositions about diagrams as formulas of a deep-embedded 75 language. Specific libraries then lead to specific interpretation functions, turning deep-76 embedded formulas into actual statements. Second, it strives to feature enough automation 77 tools for synthesizing the bureaucratic parts of proofs 'by abstract nonsense', and formal 78 proofs thereof. The main contributions presented here are thus: 79

a formalization of a deep-embedded first-order language for category theory, geared towards diagrammatic proofs, together with a generic formalized definition of categorical diagrams. This formalized material is based on a variant of the paper definitions introduced

- diagrams. This formalized material is based on a variant of the pap
 in a previous work by two of the authors [18];
- ⁸⁴ automation support for proofs by duality in the corresponding reified proof system, that
- we compare with another method to deal with duality that was introduced in [18];
- ⁸⁶ automation support for the *commerge* problem.

⁸⁷ The corresponding code is available at the following url [10].

The rest of the article is organized as follows. Section 2 fixes some vocabulary and describes the corresponding formal definitions. Section 3 describes the deep-embedded formalization of the first-order language, and of the related reified proof system. Section 4 explains the algorithms involved in automating commutativity proofs. The formalized version of the proof of Lemma 1 is explained in detail in Section 5. We conclude in Section 6 by discussing related work and a few perspectives.

94 **2** Preliminaries

This section fixes some definitions and notations, and introduces their formalized counterpart when relevant. Some of them coincide with the preliminaries of our previous text [18], for the purpose of being self-contained. Their formalized counterpart is novel. Throughout this article, we use the word *category* for 1-categories. By default, we do not display implicit arguments in **Coq** terms.

In all what follows, $\mathbb{N} \coloneqq \{0, 1, ...\}$ refers to the set of non-negative integers, represented 100 in Coq by the type **nat**, from its standard library. We also use the standard polymorphic 101 type list for finite sequences, equipped with the library on sequences distributed by the 102 Mathematical Components [19] library. Some names thus slightly differ from those present in 103 the standard library. For instance, the size |l| of a finite sequence l, formalized as 1 : list T, 104 is size 1, instead of the standard length 1. We document in comments the definitions we 105 use from this library when their names are not self-explanatory. We recall that b1 && b2 106 is the standard notation for the (boolean) conjunction of two boolean values b1 b2 : bool. 107 If $n \in \mathbb{N}$, then [n] denotes the finite collection $\{0, \ldots, n-1\}$, which is implemented by the 108 sequence iota 0 n : list nat. 109

▶ Definition 2 (General quiver, dual). A general quiver Q is a quadruple $(V_Q, A_Q, s_Q: A_Q \rightarrow V_Q, t_Q: A_Q \rightarrow V_Q)$ where V_Q and A_Q are two sets. The element of V_Q are called the vertices of Q and the element of A_Q are called arrows. If $a \in A_Q$, $s_Q(a)$ is called the source of aand $t_Q(a)$ is called its target. The dual of a quiver Q is the quiver $Q^{\dagger} := (V_Q, A_Q, t_Q, s_Q)$, which swaps the source and the target maps of Q.

From now on, we casually call *quivers* the special case of quivers with V_Q a finite subset of N and with a finite number of arrows. The formal definition moreover assumes that vertices are labelled in order:

```
(* Data of a quiver *)
Record quiver : Type := quiver_Build {
  quiver_nb_vertex : nat; (* number of vertices *)
  quiver_arc : list (nat * nat); (* sequence of arrows *) }.
(* Well-formedness condition for quivers :
   all arrows involved in A have a source and target in bound *)
Definition quiver_wf '(quiver_Build n A) : bool :=
   all (fun a => (a.1 < n) && (a.2 < n)) A.</pre>
```

4:4 Machine-Checked Categorical Diagrammatic Reasoning

```
(* The dual quiver of a quiver, with same vertices and reversed arrows *)
Definition quiver_dual '(quiver_Build n A) : quiver :=
quiver_Build n (map (fun a => (a.2,a.1)) A).
```

An arrow of a quiver q : quiver is thus given by an element in the sequence quiver_arc q, itself a pair of integers giving its source and target respectively. Note that the index in the sequence matters, as the sequence may have duplicate. A formalized quiver is well-formed when the sources and targets of its arrows are in bound.

For the sake of readability, we use drawings to describe some quivers, as for instance:

For a quiver \mathcal{Q} denoted by such a drawing, the convention is that $V_{\mathcal{Q}} = [\operatorname{card}(V_{\mathcal{Q}})]$ and $A_{\mathcal{Q}} = [\operatorname{card}(A_{\mathcal{Q}})]$, where $\operatorname{card}(A)$ denotes the cardinal of a finite set A. From left to right, the drawn vertices correspond to $0, 1, \ldots, \operatorname{card}(V_{\mathcal{Q}}) - 1$. Arrows are then numbered by sorting pairs $(s_{\mathcal{Q}}, t_{\mathcal{Q}})$ in increasing lexicographical order, as in:

$$0 \xrightarrow{0} 1 \xrightarrow{2} 2$$

128

136

▶ Definition 3 (Morphism, embedding). A morphism of quivers $m: \mathcal{Q} \to \mathcal{Q}'$, is the data of two maps $m_V: V_{\mathcal{Q}} \to V_{\mathcal{Q}'}$ and $m_A: A_{\mathcal{Q}} \to A_{\mathcal{Q}'}$ such that $m_V \circ s_{\mathcal{Q}} = s_{\mathcal{Q}'} \circ m_A$ and $m_V \circ t_{\mathcal{Q}} = t_{\mathcal{Q}'} \circ m_A$. Such a morphism is called an embedding of quivers if moreover both m_V and m_A are injective. In this case we write $m: \mathcal{Q} \hookrightarrow \mathcal{Q}'$.

We also use drawings to denote embeddings. The black part represents the domain of the morphism, the union of black and gray parts represents its codomain. Here is an example of an embedding of the quiver $\cdot \subset \cdot$ into the quiver drawn above.

For the purpose of this work, we actually only need to define formally embedding morphisms, called sub-quivers, which select the relevant vertices and arrows from a quiver:

```
Record subquiver := subquiver_Build {
   subquiver_vertex : list nat; (* labels of the selected vertices *)
   subquiver_arc : list nat; (* indices of the selected arrows *) }.
   (* Performs the expected selection of vertices and arrows *)
Definition quiver_restr '(subquiver_Build sV sA) : quiver -> quiver := (...)
```

¹³⁹ Here as well, restrictions of quiver only make sense under well-formedness conditions:

```
(* Indices of the arrows to be selected are in bound *)
Definition quiver_restr_A_wf sA '(quiver_Build n A) : bool :=
    all (gtn (size A)) sA.
Definition quiver_restr_V_wf sV '(quiver_Build n A) : bool :=
    uniq sV && (* sV is duplicate-free *)
    all (gtn n) sV && (* all elements of sV are smaller than n *)
    all (fun a => (a.1 \in sV) && (a.2 \in sV)) A. (* any vertex involved in A is in sV*)
(* Well-formed condition on the restriction of a quiver *)
Definition quiver_restr_wf '(subquiver_Build sV sA) Q :=
    quiver_restr_A_wf sA Q && quiver_restr_V_wf sV (quiver_restr_A sA Q).
```

▶ **Definition 4** (Path-quiver). The path-quiver of length k, denoted by PQ_k , is the quiver with k + 1 vertices and k arrows ($[k + 1], [k], id, (i \mapsto i + 1)$).

¹⁴² A path-quiver can be drawn as:

143

with at least one vertex. Such a path-quiver is called *nontrivial* if it has at least two vertices. If Q is a general quiver, a morphism of the form $p: PQ_k \to Q$, for some k, is called a *path* of Q from u to v of length k, where $u \coloneqq p(0)$ and $v \coloneqq p(k)$. A general quiver is *acyclic* if any path of this quiver is an embedding.

If P is a nontrivial path-quiver, we define $\operatorname{st}_P : \cdots \hookrightarrow P$ to be the embedding mapping the first vertex on the leftmost vertex of P and the second vertex on the rightmost vertex of P. Two paths $p_1: P_1 \to \mathcal{Q}, p_2: P_2 \to \mathcal{Q}$ of \mathcal{Q} have the same extremities if $p_1 \circ \operatorname{st}_{P_1} = p_2 \circ \operatorname{st}_{P_2}$. We denote by $\mathcal{BP}_{\mathcal{Q}}$ the set of pairs of paths of \mathcal{Q} having the same extremities. Such a pair is called a *bipath*.

Paths in a formalized quivers are defined as a ternary relation between two vertices and a sequence of arrows:

```
(* Operations on lists:
  - (_ == _) is a generic boolean comparison test, in this case for lists of integers
  - rcons l x is the list l followed by x
  - unzip[1 | 2] l is the list of fst (resp snd) elements of the list of pairs l
  - sub p A is the list of elements of A with index in p, in order *)
Definition path (A : list (nat * nat)) (u : nat) (p : list nat) (v: nat) : bool :=
  (* all elements in p are in bound *)
  all (gtn (size A)) p &&
  (* p selects in A a list of adjacent arrows from u to v *)
  (u :: unzip2 (sub p A) == rcons (unzip1 (sub p A)) v).
```

A path p from a vertex u to a vertex v can thus be concatenated to a path q from vertex v to a vertex w: when endpoints are obvious, we just write $p \cdot q$ the resulting path from u to w. We sometimes abuse notations and write $e \cdot p$ and $p \cdot e$ when one of the paths contains a single arrow e.

We now introduce a special case of binary relation on paths with same extremities in a quiver, called *path relations*. A path relation is an equivalence relation induced from a congruence on the corresponding free category to the quiver. Conversely, in a small category, the composition axiom induces a path relation on the underlying quiver. The formalized definition of path relations is actually independent from that of quiver. A path relation is just a family of equivalence relations on sequences of integers (the paths), indexed by pairs of integers (the endpoints), that are compatible with the concatenation of paths:

Given a quiver and a path relation $r : path_relation$, $(pi_r r u v)$ is expected to be a relation on the paths from vertex u to vertex v. Note that the path relation induced by a certain category on its underlying quiver only induces a partial collection of equivalence relations, indexed by the pairs of vertices in this quiver. The full relation on sequences, which relates any two sequences, can be used to complete this collection, so as to define a term of type forall u v : nat, relation (list nat), and to avoid the need for otherwise cumbersome dependent types.

4:6 Machine-Checked Categorical Diagrammatic Reasoning

```
Inductive term :=
    | Var of nat (* variable, named with an integer, $k denotes term (Var k) *)
    | Restr of subquiver & term. (* the 'restr' symbol *)
Inductive formula :=
    | Forall of quiver & formula
    | Exists of quiver & formula
    | Imply of formula & formula (* Denoted with infix symbol -=> *)
    | And of formula & formula
    | FTrue (* Top atom *)
    | Commute of term (* the 'commute' predicate symbol *)
    | EqD of term & term. (* the equality predicate symbol*)
```

Listing 1 Terms and formulas

3 A two-level approach

174 3.1 Formulas and diagrams

Paraphrasing Mac Lane [17], many properties of category theory can be 'unified and simplified 175 by a presentation with diagrams of arrows'. Categorical diagrammatic reasoning consists in 176 transforming a proof of category theory into a proof about some quivers, decorated with 177 the data of a certain category. Actually, once the appropriate quivers are drawn, the data 178 themselves can be forgotten, but for the induced path relation, which is the only relevant 179 information for a diagrammatic proof. In [18], we proposed a multi-sorted first-order language 180 for category theory, geared towards diagrammatic reasoning: following the structure of a 181 formula in this language constructs the quivers associated with the corresponding statement 182 of category theory, encoded in the sorts of the variables. We recall the definition of this 183 language: 184

▶ Definition 5. We define a many-sorted signature Σ with sorts the collection of finite acyclic quivers. Signature Σ has one function symbol restr_{m: $Q' \rightarrow Q$}, of arity $Q \rightarrow Q'$, per each injective quiver morphism $m: Q' \rightarrow Q$ between two quivers Q and Q', and one predicate symbol commute_Q, on sort Q, for each finite acyclic quiver Q.

Example 6. Writing the sorts of quantified variables as a subscript of the quantifier, here is for instance a predicate of arity $\rightarrow \cdot \times \cdot \rightarrow \cdot \times \cdot \rightarrow \cdot$ describing composite of arrows:

¹⁹¹ Comp
$$(x, y, z)$$
: $\exists : w, \text{ restr} : (w) \approx x \land \text{ restr} : (w) \approx y$
¹⁹² $\land \text{ restr} : (w) \approx z \land \text{ commute}(w)$

Example 7. Here is a predicate of arity $\cdot \rightarrow \cdot$ describing monomorphisms:

Listing 1 is the formalized counterpart of Definition 5. A term t : term is thus either a variable Var n, named with a natural number n, or of the form Restr m t for t a term and m a sub-quiver, seen as a morphism of quivers. Observe that the source quiver of this morphism is left undefined – it only becomes explicit when the term is evaluated. Type formula defines a first-order logic whose atoms stand for equality, commutativity or true. Quantifiers bind de Bruijn indexes and are annotated with a quiver, the sort of the bound

variable. Note that theory Σ enforces the use of acyclic quivers. Computing the sort of a term thus requires first annotating each of its variables with a sort. The sort of a term Restr m t is the quiver obtained by restricting the sort of term t using m.

Given a list 1 of quivers, providing a sort to each of its variable, a term t : term is well-formed in this context, written $term_wf l t$, if 1 is long enough and if every subterm of t has a well-formed sort. In a closed formula, the sort of a variable is read on the corresponding quantifier. More generally, a formula f : formula is well-formed in a context 1, written formula_wf l f, if 1 is long enough to provide a sort to each free variable in f and if every term appearing in f has a well formed sort.

Here is the corresponding formalized predicate to Example 7.

```
Definition monoQ := quiver_Build 3 [:: (0,1);(0,1);(0,2);(1,2)]. (* This is (...,*)
Definition mapQ := quiver_Build 2 [:: (0,1)]. (* This is ..., *)

(* Lambda_arc constructs a predicate from a sequence of quivers and a formula, the first
argument is the arity, providing sorts for the free variables of the second, in order.*)
Definition monoF : predicate :=
Lambda_arc [:: mapQ] (* the one-element arity sequence *)
(Forall monoQ (
EqD (Restr {sA [:: 3]} $0) $1
-=> Commute (Restr {sA [:: 0; 2; 3]} $0)
-=> Commute (Restr {sA [:: 1; 2; 3]} $0)
-=> Commute (Restr {sA [:: 0; 1]} $0))).
```

The interpretation of a term **f** : **formula** as a **Coq** statement, in sort **Prop**, is relative to a formal *diagram*, which is by definition an instance of the following structure **diagram_type**: a

```
Record diagram_package (diagram : Type) := diagram_Pack {
    diagram_to_quiver : diagram -> quiver; (* underlying quiver of a diagram *)
    diagram_restr : subquiver -> diagram -> diagram; (* restriction *)
    eqD : equivalence diagram; (* setoid relation on type diagram *)
    eq_comp : diagram -> path_relation; (* path relation *) }.
Structure diagram_type := diagram_type_Build {
    diagram_sort :> Type; (* a diagram_type coerces to its carrier type *)
    diagram_to_package :> diagram_package diagram_sort; }.
```

A diagram is thus a term in the carrier type of an instance of structure diagram_type, which can be seen as a model of theory Σ . A diagram commutes when the associated path relation is *full*, i.e., any two paths in the underlying quiver with same source and target are related:

```
Definition commute (d : diagram_type) (D : d) :=
   path_total (diagram_to_quiver D) (eq_comp D).
```

Formalized diagrams can be defined from a formalization of categories, but not only. For instance, one can define an instance of diagram_type with the following carrier type:

```
Record zmod_diagram : Type := ZModDiagram {
   zmob : nat -> zmodType; (* labels of vertices *)
   zmmap : forall u v : nat, nat -> {additive zmob u -> zmob v}; (* labels of arrows *)
   zmdiag_to_quiver : quiver (* underlying quiver *)}.
```

where zmodType is a structure for Abelian groups in the Mathematical Components library, and {additive A -> B} is the type of morphisms between two Abelian groups A and B. Labelling functions zmob and zmap, respectively for vertices and for arrows, are total and

4:8 Machine-Checked Categorical Diagrammatic Reasoning

thus require a default values for irrelevant arguments, albeit an arbitrary one. We can now explain how to turn a term f : formula into a Coq statement, given a sequence of diagrams:

where the notations forallD D :: diagram_on Q, P and existsD D :: diagram_on Q, P bind variable D in P, so as to quantify P over diagrams D : d with underlying quiver diagram_to_quiver D equal to Q. The evaluation term_oeval stack t : option d of a term t in context stack defaults to None when the context stack is too small and otherwise computes, when possible, the prescribed restriction of the diagrams. Observe that the type annotation stack : list d actually hides a coercion, and is actually stack : list (diagram_sort d).

233 3.2 Structural duality

As briefly alluded to in the conclusion of our previous article [18], it is possible to prove a duality theorem at the meta-level of the deep-embedded first-order language. The variant presented below is updated to the current, bundled, representation of diagram types, and to a slightly different, albeit equivalent, definition of models.¹ For any formula f : formula, we define its dual formula formula_dual f by structural induction on its argument f, dualizing all the quivers involved in f. For the sake of readability, the code uses a few notations and coercions:

```
(* We fix a type for diagrams until the end of the section. *)
Variable d : Type.
(* A few local notations to ease reading *)
Local Notation model := diagram_package.
Local Notation model_dual := dual_diagram_Pack.
(* Coercion "conflating" a model with carrier type d and its associated
diagram_package. *)
Local Coercion diagram_type_of := (@diagram_type_Build d).
```

Any model of diagrams M : model d has a dual model_dual M : model d , obtained from by keeping the same data, but dualizing its quiver and reversing its path relation. We can now prove the property formula_eval_duality, stated in Listing 2, characterizing the evaluation of this dual formula in the dual of a diagram. Observe that type d is the common carrier type of M and model_dual M, which allows for the same context ctx to be used in both sides of the equivalence.

¹ Both files, the one attached to [18], and the one updated to fit the new definition of models, can be found in the folder duality_theorem.

As a corollary, if a formula holds for all diagrams in a certain diagram type, then so

247 248 249

does its dual. The variant duality_theorem_with_theory is equally direct but slightly more interesting, as dependent type P shall be used to describe a specific class of models, e.g., models of a given theory, provided that their description is 'auto-dual', cf. Listing 2.

```
Theorem formula_eval_duality (M : model d) (ctx : list d) (f : formula) :
    @formula_eval (model_dual M) ctx (formula_dual f) <-> @formula_eval M ctx f.
    (* If a formula is valid in every model, then so is the dual formula *)
Corollary duality_theorem (ctx : list d) (f : formula) :
    (forall M : model d, @formula_eval M ctx f) ->
    forall M : model d, @formula_eval M ctx (formula_dual f).
    (* Relativized variant to a specific class P of models *)
Corollary duality_theorem_with_theory (ctx : list d) (f : formula) (P : model d -> Prop) :
    (forall M, P M -> P (model_dual M)) -> (forall M, P M -> @formula_eval M ctx f)
    -> forall M, P M -> @formula_eval M ctx (formula_dual f).
```

Listing 2 Duality theorems

250

251 3.3 Proofs

The deep-embedded level also features a data-structure valid_proof for (deep-embedded) proofs of deep-embedded formulas, and implements a checker check_proof for these proofs. A correctness theorem ensures that for any well-formed deep-embedded formula f : formula, a positive answer of the proof checker entails the provability of the interpretation of f in any model d:

```
Theorem check_proof_valid (d : diagram_type) (f : formula) (pf : valid_proof) :
    formula_wf [::] f -> check_proof f pf = true -> formula_eval d [::] f.
```

The deep-embedded level also features a data-structure sequent, used to reify a proof in progress, and a type tactic for actions making progress in a proof:

```
Inductive sequent := sequent_Build {
  context : list quiver;
  premises : list formula;
  goal : formula; }.
Definition tactic := sequent -> option sequent.
```

Note that there is only one goal attached to a sequent, as formulas are disjunction-free. To a sequent with context $[:: Q_1 ; ... ; Q_n]$, premises $[:: H_1 ; ... ; H_m]$ and goal G, one can associate the following term in type formula:

```
Forall Q_1 ( ... ( Forall Q_n (
    Imply (And H_1 ( ... (And H_m Ftrue) ... )) G )) ... )
```

The sequent is well-formed if the corresponding formula is a well-formed formula. In the other direction, to any \mathbf{f} : formula, one can associate the sequent with goal \mathbf{f} and with empty context and no premise. A tactic τ is *valid* when for any well-formed sequent s, if τs is some s', then s' is also well-formed and the evaluation of s' implies the evaluation of s. In this context, a *valid proof* is just a list of valid tactics.

4:10 Machine-Checked Categorical Diagrammatic Reasoning

To check that a valid proof actually provides a proof of some given formula f, one can perform the following steps. First, compute the sequent associated to the formula. Then, for each tactic in the proof, apply the tactic. If at some point the tactic returns None the proof is not correct. Otherwise, check that the goal of the final sequent is FTrue. In this case, the evaluation of f is valid. In the implementation, the verification is performed by the function check_proof, and the conclusion is proven in Theorem check_proof_valid.

The next step is to implement a set of *useful* tactics, and to prove that they are valid. 273 Note that in this text, tactics refer to commands operating on deep-embedded proofs, and not 274 on actual Coq goals. Basic tactics like introduction and elimination rules are available, but 275 also for more involved tactics like the Rewrite tactic, or the Comauto tactic, for automating 276 the proof of commerge problems. Starting from the rules of the proof system, more complex 277 tactics provide relevant combinations of the existing building blocks, so as to considerably 278 reduce the size of the proofs. Note that, in theory, the validity of certain tactics may depend 279 on assumptions from the model used for interpreting formulas. 280

Here is for instance the statement of the formula corresponding to Lemma 1:

²⁸² The reified proof of this statement is detaild in Section 5.

283 3.4 Duality for reified proofs

In fact, duality arguments are currently implemented by instrumenting proofs so as to check 284 that they are amenable to duality arguments, which is more convenient in practice than the 285 structural argument described in Section 3.2. Indeed, this avoids the need to prove that 286 theories are self-dual. We thus gather a tactic τ and its dual tactic τ^* such that for any 287 sequent s, the dual of τs is equal to τ^* applied to the dual of s. Very often, a tactic and its 288 dual are just identical. A second theorem duality_theorem, not to be confused with that of 289 Section 3.2, ensures that, indeed, if every tactic of a proof of some formula comes with such 290 a dual tactic, then the proof obtained by taking the dual tactics will be a proof of the dual 291 formula.² 292

```
(* Biproofs are pairs of proofs of same size *)
Structure biproof := biproof_Build {
    biproof_primal : proof;
    biproof_dual : proof;
    biproof_eq_size : size biproof_primal == size biproof_dual; }.
Theorem duality_theorem f (bpf : biproof) :
    (* assuming that the tactics in the pair of proofs bpf are pairwise dual *)
    biproofD bpf ->
    (* then the primal proof proves a formula iff the dual proof proves its dual *)
    check_proof (formula_dual f) (biproof_dual bpf) =
    check_proof f (biproof_primal bpf).
```

 $^{^2}$ See file diagram_chasing/FanL.v

Each of the tactics currently implemented has a dual tactic. A duality argument can for instance be used to prove the dual statement to Lemma 1, and we provide the corresponding deep-embedded formula.³

▶ Lemma 8. Let C be a category. For any morphism f and g such that $g \circ f \in Hom(C)$, if g o f is an epimorphism, then so is g.

²⁹⁸ **Proof.** From Lemma 1, by duality.

```
Definition epiF :=
Lambda_arc [:: mapQD]
(Forall monoQD (
    EqD (Restr {sA [:: 3]} $0) $1
    -=> Commute (Restr {sA [:: 0 ; 2 ; 3]} $0)
    -=> Commute (Restr {sA [:: 1 ; 2 ; 3]} $0)
    -=> Commute (Restr {sA [:: 0 ; 1]} $0))).
Definition epi_mepiPF : formula :=
formula_fill_vertices [::] (
Forall compQD (
    Commute $0 -=> epiF App (Restr {sA [:: 1]} $0) -=> epiF App (Restr {sA [:: 0]} $0))).
```

which is similar to term monoF and formula mono_monomPF except that quivers mapQ, monoQ and compQ have been dualized, respectively into mapQD, monoQD and compQD. Observe that instead of being explicitly written, definitions epiF and epi_mepiPF can also be *computed*, respectively from monoF and mono_monomPF, by applying the function dual_formula. The reified proof of epi_mepiPF takes a single tactic, which dualizes the proof of the statement on monomorphisms.

305

4 Automating commutativity proofs

In order to apply most lemmas obtained by diagram chasing, one first has to prove that 306 a certain diagram is commutative. For instance, the so-called *five lemma*, which allows to 307 prove that some map is an isomorphism, requires to have a commutative diagram over the 308 quiver of Figure 2. Yet proving that such a diagram is commutative by checking one equality 309 per bipaths in this diagram would be excessively tedious. Commutativity of a larger diagram 310 is typically obtained from the commutativity of certain sub-diagrams, and the proof of this 311 implication is often little detailed, or not at all. For instance, in the case of Figure 2, it 312 actually suffices to check four equalities, one for each sub-square of the quiver. More precisely, 313 each pair of paths going from the top-left corner to the bottom-right corner of a square must 314 correspond to equal morphisms. Once these four equalities has been proven, we infer that 315 each square commutes.⁴ 316

In section 4.1, we describe an algorithm for deciding the commerge problem for diagrams with acyclic underlying quivers, so as for instance to automate the proof that the diagram of Figure 2 commutes as soon as the aforementioned four bipaths commute. In section 4.2, we describe a heuristic for discovering a collection of sub-diagrams whose commutativity entails that of a larger one.

³ See file tests_and_examples/mono_monom.v.

⁴ See file diagram_chasing/Bipath.v for a formal proof that the commutativity of a square follows from the equality of the mentioned two morphisms.

4:12 Machine-Checked Categorical Diagrammatic Reasoning

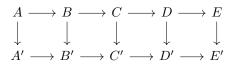


Figure 2 The five-lemma diagram.

³²² 4.1 Decision procedure for the commerge problem

In [18], we provided a pen-and-paper proof of the decidability of the commerge problem for diagrams with acyclic underlying quiver, and the undecidability of its generalization to possibly cyclic underlying quivers. In this section, we describe the more practical algorithm implemented by the tactic Comauto. In particular, this implementation comes with a formal proof of correctness, which is the main ingredient in the validity proof of the corresponding tactic.

The algorithm operates on an acyclic quiver \mathcal{Q} and a finite collection $\mathcal{Q}_1, \ldots, \mathcal{Q}_k$ of 329 sub-quivers of \mathcal{Q} , representing the commutativity assumptions. Denote by l the union 330 $\bigcup_i \mathcal{BP}_{\mathcal{Q}_i}$, slightly abusing notations by denoting \mathcal{Q}_i the quiver induced by the corresponding 331 sub-quiver. The algorithm checks whether the smallest path relation $c\ell_{\mathcal{Q}}(l)$ induced by l is 332 full, that is $c\ell_{\mathcal{Q}}(l) = \mathcal{BP}_{\mathcal{Q}}$. Without loss of generality, we can assume that the acyclic quiver 333 $\mathcal Q$ is topologically sorted in reverse order, that is, that any path in $\mathcal Q$ follows a sequence of 334 vertices with decreasing labels. The implementation actually performs a topological sort of 335 the quiver⁵ and updates the representation of $c\ell_{\mathcal{Q}}(l)$ accordingly. 336

For any given vertices u and v in $V_{\mathcal{Q}}$, we introduce $\mathcal{A}_{u,v} \subset A_{\mathcal{Q}}$ the set of incident arrows of u starting a path to v in \mathcal{Q} and $\overline{\mathcal{A}}_{v,u} \subset A_{\mathcal{Q}}$ that of incident arrows of v ending a path from u in \mathcal{Q} :

- $\mathcal{A}_{u,v} \triangleq \{ e \in A_{\mathcal{Q}} \mid \exists p, \ e \cdot p \text{ is a path from } u \text{ to } v \}$
- $\bar{\mathcal{A}}_{v,u} \triangleq \{ e \in A_{\mathcal{Q}} \mid \exists p, \ p \cdot e \text{ is a path to } v \text{ from } u \}$

We define $\mathcal{G}_{u,v}$ the multigraph whose vertices are the elements of $\mathcal{E}_{u,v} \triangleq \mathcal{A}_{u,v} \cup \overline{\mathcal{A}}_{v,u}$. An arc of $\mathcal{G}_{u,v}$ relates vertices $e_1, e_2 \in \mathcal{E}_{u,v}$ when:

- either there is a path in \mathcal{Q} from u to v containing both e_1 and e_2 ;
- or there exists i and p_1, p_2 paths in Q_i from u to v such that e_1 (resp. e_2) appears in p_1 (resp. p_2).

We moreover introduce the binary relation $R_{u,v}$, on the elements of \mathcal{E} : for any $e_1, e_2 \in \mathcal{E}$, $R_{u,v}(e_1, e_2)$ holds if and only if any path p_1 from u to v containing e_1 is related by $c\ell_{\mathcal{Q}}(l)$ to any path p_2 from u to v containing e_2 . If $R_{u,v}$ is full, then $c\ell_{\mathcal{Q}}(l)$ contains all the pairs of paths from u to v.

Lemma 9. For any vertices $u, v \in V_Q$, if $\mathcal{G}_{u,v}$ is connected, then $R_{u,v}$ is full.

The decision procedure constructs the multigraphs $\mathcal{G}_{u,v}$ for any pair of vertices, and checks that they are all connected. If so, then $c\ell_{\mathcal{Q}}(l)$ contains $\mathcal{BP}_{\mathcal{Q}}$.

Proof. We prove Lemma 9 for vertices respectively labelled u + n and u, for a vertex $u \in V_Q$, by induction on n. When n = 0, then the result holds because paths are empty.

 $^{^5}$ See diagram_chasing/TopologicalSort.v.

We now assume that the result holds for any vertex and any k < n, and that $\mathcal{G}_{u+n,u}$ is 356 connected. Observe first that as a consequence of the induction hypothesis, and because the 357 graph is topologically sorted in reverse order, any two paths from u + n to u sharing their 358 initial or their final arrow are in $c\ell_{\mathcal{Q}}(l)$. We now fix $u \in V_{\mathcal{Q}}$ and $e_1, e_2 \in \mathcal{E}_{u+n,u}$ and we need 359 to prove that $R_{u+n,u}(e_1, e_2)$. We proceed by induction on the length of a path in $\mathcal{G}_{u+n,u}$ 360 relating e_1 and e_2 . If this path is empty, then $e_1 = e_2$ is either an element of $\mathcal{A}_{u,v}$ or of 361 $\bar{\mathcal{A}}_{v,u}$ and we can conclude using the initial observation. We now suppose that there is an arc 362 $e \in \mathcal{E}_{u+n,u}$ and a path t in $\mathcal{G}_{u+n,u}$ such that (e_1, e) is an edge of $\mathcal{G}_{u+n,u}$ and t is a path from 363 e to e_2 in $\mathcal{G}_{u+n,u}$. Let p_1 (resp. p_2) be a path in \mathcal{Q} containing e_1 (resp. e_2). If there is a 364 path p in \mathcal{Q} from u to v containing both e and e_1 then p is related to p_1 , by the observation, 365 as the two paths share either their initial or their final arrow. But p is also related to p_2 by 366 the (second) induction hypothesis as p contains e and p_2 contains e_2 . The conclusion follows 367 by transitivity of the path relation. Now suppose that e and e_1 respectively belong to q and 368 q_1 , paths from u + n to u in some \mathcal{Q}_i . Paths q_1 and q are related, by definition of $c\ell_{\mathcal{Q}}(l)$. But 369 q and p_2 are also related by the (second) induction hypothesis, as they respectively contain e370 and e_2 . The conclusion follows by transitivity. 371

4.2 Finding sufficient commutativity conditions

³⁷³ In fact, one can even use the computer to guess a sufficient list of equalities entailing that a ³⁷⁴ certain diagram commutes, instead of providing it explicitly by hand. In this section, we ³⁷⁵ explain how to do so in practice. The corresponding algorithm has been implemented under ³⁷⁶ the name *comcut*. Although not strictly needed for the purpose of producing formal proofs ³⁷⁷ of commerge problems, its correctness has been proven formally.⁶

Let \mathcal{Q} be a quiver with vertices V = [n], for some $n \in \mathbb{N}$, and arcs $A_{\mathcal{Q}}$. Moreover, we assume that \mathcal{Q} is topologically sorted in a reversed order, i.e., if an arc goes from u to v, then u > v. From such an input, *comcut* returns a list of bipaths $l \subseteq \mathcal{BP}_{\mathcal{Q}}$ such that $c\ell_{\mathcal{Q}}(l)$, that is the smallest path relation in \mathcal{Q} containing l, is equal to $\mathcal{BP}_{\mathcal{Q}}$.

The algorithm works by induction on the size of \mathcal{Q} . Let $u_0 := n - 1$ be the top vertex. If there is no arc whose source is u_0 , then we just have to apply *comcut* to \mathcal{Q} deprived from the vertex u_0 (note that u_0 cannot be a target). Otherwise, let $a_0 \in A$ be an arc with source u_0 . Denote by v_0 the target of a_0 . Consider the quiver \mathcal{Q}' obtain from \mathcal{Q} by removing the arc a_0 . Applying the algorithm to \mathcal{Q}' , we get a list $l' \subset \mathcal{BP}_{\mathcal{Q}'}$ such that $c\ell_{\mathcal{Q}'}(l') = \mathcal{BP}_{\mathcal{Q}'}$. We complete this list to a list l as follows. Let $\widetilde{W} := \operatorname{acc}(u_0) \cap \operatorname{acc}(v_0)$ be the set of vertices accessible both from u_0 and from v_0 in \mathcal{Q}' . Set

$$W := \{ w \in W \mid \forall w' \in W \setminus \{w\}, w \notin \operatorname{acc}(w') \}$$

For each $w \in W$, select a path p_w from u_0 to w in \mathcal{Q}' and a path q_w from v_0 to w in \mathcal{Q}' . Set $l := l' \cup \{(p_w, a_0 \cdot q_w) \mid w \in W\}.$

³⁹² ▶ **Proposition 10.** The list *l* constructed above verifies $c\ell_{\mathcal{Q}}(l) = \mathcal{BP}_{\mathcal{Q}}$.

Before proving the proposition, let us quickly explain how to get an effective implementation from the above description. To be able to compute accessibility and to reconstruct the different paths, one computes a square matrix indexed by vertices whose (u, v) entry is either empty if there is no nontrivial path from u to v, or contains an arc a such that there is a path from u to v which starts by a. To update such a matrix for the quiver Q' into a matrix

⁶ See the folder comcut.

4:14 Machine-Checked Categorical Diagrammatic Reasoning

- corresponding to the quiver Q, it suffices to set a_0 to all the entries of the form (u_0, v) for
- ³⁹⁹ $v \in \operatorname{acc}(v_0)$. The rest of the algorithm is easy to write down.
- ⁴⁰⁰ **Proof.** Let p, q be paths from u to v in Q. Note that the arc a can only appear as the first
- element of p and q. If a does not appear in p nor in q, or if it appears in both, then (p,q) was
- already in $c\ell_{\mathcal{O}}(l')$. Hence, up to symmetry, it remains the case where $u = u_0$, p belongs to
- 403 \mathcal{Q}' and $q = a_0 \cdot q'$ with q' a path of \mathcal{Q}' . By definition of $\widetilde{W}, v \in \widetilde{W}$. Let $w \in W$ such that v is accessible from w. Let r be a path from w to v (cf. Figure 3). Then, $(p, p_w \cdot r)$ and $(q_w \cdot r, q')$

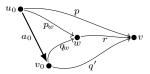


Figure 3 Decomposition of the relation between two paths thanks to an element $w \in W$.

- both belong to $\mathcal{BP}_{\mathcal{Q}'}$, and $(p_w, a_0 \cdot q_w)$ belongs to l. Hence we get the following sequence of relations in $c\ell_{\mathcal{Q}}(l)$.
- 407 $p \sim p_w \cdot r \sim a_0 \cdot q_w \cdot r \sim a_0 \cdot q' = q,$
- ⁴⁰⁸ which proves the proposition.
- ⁴⁰⁹ \triangleright Remark 11. Note that it may happen that l is not minimal, see Figure 4 for a counterexample.

4

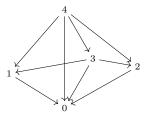


Figure 4 Counterexample to the minimality of the comcut algorithm. Before adding the arc (4,3), we need four equalities to ensure the commutativity. Adding (4,3) forces to add two more relations, but one of the previous relations becomes useless.

410

404

5 Formal proof of Lemma 1

⁴¹² In this section, we explain in detail the formal proof of Lemma 1 obatined using our ⁴¹³ framework⁷. This proof actually requires diagrams to be instances of a structure called ⁴¹⁴ **category_diagram_type**. This structure describe models which verify some compatibility ⁴¹⁵ conditions that we do not precise, and three more axioms. The first axiom is the existence of ⁴¹⁶ the composition:

$$\operatorname{Hom} E: \quad \forall \dots, x, y, \quad \operatorname{restr} \dots, (x) \approx \operatorname{restr} \dots, (y) \rightarrow \exists \dots, z, \ \operatorname{Comp}(x, y, z). \tag{1}$$

 $^{^7~{\}rm See}\ {\tt mono_monom_pf}\ {\rm in}\ {\tt file}\ {\tt tests_and_examples/mono_monom.v}.$

The last two axioms correspond to the existence and uniqueness of pushout of diagrams.
Intuitively, if two diagrams coincide on a sub-quiver, we can 'glue' them along this sub-quiver.
For an example, see Step 2 in the proof below. See also [18] for more details on the models
of these axioms.

```
Definition mono_monom_pf : proof := [::
 IntroAll:
 Merge 2;
 ApplyEFT Comp [:: aT (Restr (Var 2))];
 Merge 7;
           Comauto 4
            Comauto 4
           ( \Leftrightarrow ( \Rightarrow ) ;
 Comauto 4
 Comauto 4 \cdot = \cdot \rightarrow \cdot;
 ExactN 16
1.
Definition mono_monom_vpf (diagram : category_diagram_type) : valid_proof diagram.
Proof. validify mono_monom_pf. Defined.
Lemma mono_monom (diagram : category_diagram_type) :
 @formula_eval diagram [::] mono_monomPF.
Proof
 apply: (check_proof_valid (pf := mono_monom_vpf diagram)) ; first by [].
 vm_compute ; done.
Qed.
Definition epi_mepi_vpf (diagram : category_diagram_type) : valid_proof diagram.
Proof. dualify mono_monom_pf. Defined.
Lemma epic_mepic (diagram : category_diagram_type) :
 @formula_eval diagram [::] epi_mepiPF
Proof.
 apply: (check_proof_valid (pf := epi_mepi_vpf diagram)) ; first by [].
 vm_compute ; done.
Qed.
```

Listing 3 A formal proof of Lemmas 1 and 8.

The proof is given in Listing 3. In order to improve readability, we replaced quivers 422 and sub-quivers by drawings. The heart of the proof is contained in mono_monom_pf. Before 423 describing it in detail, we comment the rest of the code. Tactic validify is a custom Coq 424 tactic which triggers Coq 's unification hints [2, 24] to infer a valid proof from the proof 425 mono_monom_pf . This can be achieved because every tactic we use in our proof is canonically 426 associated to a valid tactic. In the same way, the dualify Coq tactic infers dual valid proofs. 427 Then Lemmas 1 and 8 can be proven by applying check_proof_valid with the corresponding 428 valid proof. Observe that we make use of the vm_compute reduction machine: the default 429 one used by Coq's type-checker is not efficient enough for executing the commerge algorithm 430 on this nature of problems. 431

We now detail the list of the tactics that, when applied to the initial sequent with goal mono_monomPF, empty context and no premise, return a sequent of goal FTrue.

4:16 Machine-Checked Categorical Diagrammatic Reasoning

 First, the tactic IntroAll acts as the Coq tactic intros: it repeats the following modifications until this is not possible anymore. If the goal is of shape Forall Q f, then the new goal will be f, while the quiver Q is added to the context. If the goal is of shape f1 -=> f2, then the new goal will be f2, and the formula f1 is added to the premises. The tactic also destructs conjunctions and existential quantifiers in the new premises.

Let us detail the sequent obtained after applying this first tactic in our case. The first 440 quiver added to the context is $\dot{\ }$. We denote by D_0 the associated variable. Next, the 441 two formulas commute (D_0) and Mono(restr_{$\xrightarrow{}$} (D_0)) are added to the premises and are 442 denoted by H_0 and H_1 respectively. At this point, the goal is Mono(restr (D_0)), whose 443 full expression is written in Example 7. Then, the quiver $\cdot \in \cdot \rightarrow \cdot$ is added to the context; 444 let us denote by D_1 the associated variable. Finally, the three formulas restriction $(D_1) \approx$ 445 restr (D_0) , commute(restr (D_1)) and commute(restr (D_1)) are added to 446 the premises, and the final goal is commute(restr. (D_1)). 447

⁴⁴⁸ **2.** From the premise restr₂(D_1) \approx restr₂(D_0), we can derive the existence of another ⁴⁴⁹ variable D_2 , of sort $\stackrel{\frown}{\leftarrow} \stackrel{\frown}{\leftarrow}$ which verifies

restr
$$(D_2) \approx D_1$$
 and restr $(D_2) \approx D_0$

450

The tactic Merge adds the new variable D_2 and the two above equalities to the sequent. Its validity is proven using the axiom of existence of pushouts of diagrams that comes from the category_diagram_type structure. In addition, the tactic substitutes all the occurences of D_0 and D_1 in the current sequent (including the goal) to restrictions of D_2 . Thus, D_0 and D_1 can be forgotten until the end of the proof.

3. Following the diagrammatic proof of Lemma 1, we need to introduce the composition of the two arrows corresponding to the sub-quiver (ApplyEFT). It suffices to specialize the axiom of composition with these morphisms. The tactic ApplyEFT aims to specialize a formula, here the formula Comp corresponding to CompE in (1), to certain arguments, before simplifying the premises (in particular by eliminating conjunctions and existential quantifiers). After applying this tactic, we get a new variable of sort (ApplyET), say D_3 , and a new premise: restr $(D_2) \approx restr (D_3)$.

463 4. Once again, thanks to this premise, we can use the Merge tactic to merge D_2 and D_3 464 and to gather all the data in one variable, say D_4 , of sort $\overleftarrow{:}$.

465 **5-8.** At this point of the proof, the goal is: commute(restr. (D_4)). The premises contain

the commutativity of the restrictions of D_4 to the following sub-quivers: 466 , 4 and 4 . In order to conclude, we have to use the premise expressing that 467 restr (D_4) is a monomorphism, together with the commutativity of restr (D_4) 468 and of restr. (D_4) . To obtain the latter, we shall use the tactic Comauto. 469 This tactic has two arguments: a variable D of sort Q, for some quiver Q, and a sub-quiver 470 Q_0 of Q. Its purpose is to add the premise commute(restr_{Q0}(D)) to the sequent after 471 checking its correctness. It relies on the algorithm described in Section 4.1 which allows us 472 to get the commutativity of a diagram from the commutativity of some of its subdigrams. 473 The tactic looks for every premise of the form commute(restr_{Q'}(D)) for some sub-quiver 474 Q' of Q (actually the premise might contain a composition of several restrictions) and 475 deduces from it that $\operatorname{restr}_{Q_0}(D)$ restricted to $Q_0 \cap Q'$ commutes. It then tries to deduce 476

the commutativity of $\operatorname{restr}_{Q_0}(D)$ by applying the decision procedure of the commerge problem.

From this description of the tactic, we see that we cannot directly get the commutativity of restr. (D_4) and of restr. (D_4) . This is why we begin with checking the commutativity of restr. (D_4) and of restr. (D_4) thanks to two calls of the tactic Comauto. Then, two more calls of Comauto suffice to get the commutativity of restr. (D_4) and of restr. (D_4) .

⁴³9-12. The final step of the proof consists in using the premise H_1 , that is, the fact that ⁴³⁵ restr. (restr. (restr. (D_4))) is a monomorphism. This long list of restrictions ⁴³⁶ has been automatically produced by the Merge tactics. Following the notations of

Example 7, we will apply this premise to
$$w \coloneqq \operatorname{restr}_{\bullet,\bullet,\bullet,\bullet}(D_4)$$
. The first thing we need

4

4

⁸⁹ restration (restration (
$$D_4$$
)) \approx restration (restration ($restration (D_4)$)).

Fortunately, the tactic ApplyFT automatically put the formula H_1 into a normal form, that is, each term is simplified as a single restriction of a variable to a certain sub-quiver. Hence, after normalization, the above formula just follows from the reflexivity of equality. This formula is added to premises using the tactic ApplyEFT on the reflexivity axiom. All the assumptions to complete the proof are in the premises, and the tactic ApplyFT specializes the premise Mono(restr. (D_4)) to the right arguments. Finally, the tactic Exact neds the proof, acting just as the standard exact Coq tactic.

497 **6** Conclusion

We have described a first step towards the implementation of a generic library for writing 498 reliable categorical diagrammatic proofs, available online [10]. Such a library can serve two 499 purposes. The first one is to assist mathematician authors in writing reliable proofs, the other 500 is to provide the mandatory infrastructure for expanding the existing corpus of formalized 501 category theory, but also of formalized algebraic topology, and homological algebra. As 502 expressed by the Mathlib community [15], the lack for such a tool is major showstopper for 503 the latter. However, the current state of the present library arguably only provides a low 504 level language for categorical statements and the next steps should enrich the collection of 505 formula combinators, e.g. for limits, pullbacks, etc. as well as the gallery of diagram models, 506 in particular for existing Coq formal libraries of category theory [4, 8, 27, 26]. In parallel, we 507 would develop a interactive graphical interface so as to make the tools more user-friendly. 508

Independence from any library of category theory is achieved by hosting a dedicated proof 509 system inside that of a proof assistant, Coq in this case, following the classic formalization 510 technique of *deep-embedding* [5]. Dependent tuples allow for a structural duality property 511 for this language. We are not aware of any comparable formal-proof-producing automation 512 tactics for proving the commutativity of diagrams, nor for performing duality arguments. 513 However, some existing libraries of formalized category theory, notably Mathlib [1], for the 514 Lean proof assistant, and Unimath [26], a Coq library for univalent mathematics, provide 515 some tools to ease proofs by diagram chasing, either with brute-force rewrite-based tactics, 516 or with a graphical editor for generating proof scripts [13]. Gross *et al.*'s experience report [9] 517 advocates the use of definitional equality for duality arguments, although without employing 518

4:18 Machine-Checked Categorical Diagrammatic Reasoning

deep embeddings or quivers nor discussing diagrammatic reasoning. The other experience 519 reports we are aware of on formalizing category theory, e.g., Carette and Hu's one in Agda [12] 520 or Jacobs and Timany's one in Coq [25], do not include any specific support for diagrammatic 521 proofs either. We refer the interested reader to the later article for a survey of existing 522 libraries of formalized category theory, which remains quite relevant for the purpose of 523 this discussion. A notable more recent endeavor is the Mathlib chapter on category theory. 524 The later serves as a basis for Himmel's formalization of abelian categories in Lean [11], 525 including proofs of the five lemma and of the snake lemma, and proof (semi-)automation 526 tied to this specific formalization. Duality arguments are not addressed. Also in the Mathlib 527 ecosystem, Monbru [21] also discusses algorithmic issues related to the automation of diagram 528 chases, and provides incomplete heuristics for generating automatically proofs expressed in a 529 pseudo-language. 530

Other computer-aided tools exist for diagrammatic categorical reasoning, with a specific 531 emphasis on the graphical interface. Notably, the accomplished Globular/homotopy.io proof 532 assistant [3, 7] stems from similar concerns about the reliability of diagrammatic reasoning, 533 but for higher category theory. It is geared towards graphical representation rather than 534 formal verification and implements various efficient algorithms for constructing and comparing 535 diagrams in higher categories. Barras and Chabassier have designed a graphical interface for 536 diagrammatic proofs which also provides a graphical interface for generating Coq proof scripts 537 of string diagrams, and visualizing Coq goals as diagrams [6]. But up to our knowledge, this 538 tool does not include any specific automation. 539

540 — References

- The lean mathematical library. In CPP, pages 367–381. ACM, 2020. doi:10.1145/3372885.
 3373824.
- Andrea Asperti, Wilmer Ricciotti, Claudio Sacerdoti Coen, and Enrico Tassi. Hints in unification. In *TPHOLs*, volume 5674 of *Lecture Notes in Computer Science*, pages 84–98.
 Springer, 2009. doi:10.1007/978-3-642-03359-9_8.
- Krzysztof Bar, Aleks Kissinger, and Jamie Vicary. Globular: an online proof assistant for higherdimensional rewriting. Log. Methods Comput. Sci., 14(1), 2018. doi:10.23638/LMCS-14(1: 8)2018.
- Andrej Bauer, Jason Gross, Peter LeFanu Lumsdaine, Michael Shulman, Matthieu Sozeau,
 and Bas Spitters. The HoTT library: a formalization of homotopy type theory in coq. In
 CPP, pages 164–172. ACM, 2017. doi:10.1145/3018610.3018615.
- ⁵⁵² 5 Richard J. Boulton, Andrew D. Gordon, Michael J. C. Gordon, John Harrison, John Herbert, and John Van Tassel. Experience with embedding hardware description languages in HOL. In ⁵⁵⁴ *TPCD*, volume A-10 of *IFIP Transactions*, pages 129–156. North-Holland, 1992.
- Luc Chabassier and Bruno Barras. A graphical interface for diagrammatic proofs in proof assistants. Contributed talks in the 29th International Conference on Types for Proofs and Programs (TYPES 2023), 2023. https://types2023.webs.upv.es/TYPES2023.pdf.
- Nathan Corbyn, Lukas Heidemann, Nick Hu, Chiara Sarti, Calin Tataru, and Jamie Vicary. ho motopy.io: a proof assistant for finitely-presented globular n-categories. *CoRR*, abs/2402.13179,
 2024. doi:10.48550/arXiv.2402.13179.
- Burak Ekici and Cezary Kaliszyk. Mac Lane's Comparison Theorem for the Kleisli Con struction Formalized in Coq. Math. Comput. Sci., 14(3):533-549, 2020. doi:10.1007/
 s11786-020-00450-8.
- Jason Gross, Adam Chlipala, and David I. Spivak. Experience implementing a performant category-theory library in coq. In *ITP*, volume 8558 of *Lecture Notes in Computer Science*, pages 275–291. Springer, 2014. doi:10.1007/978-3-319-08970-6_18.

- Benoît Guillemet, Assia Mahboubi, and Matthieu Piquerez. coq-diagram-chasing. https:
 //gitlab.inria.fr/mpiquere/coq-diagram-chasing, 2024.
- Markus Himmel. Diagram chasing in interactive theorem proving. Bachelorarbeit. Karls ruher Institut für Technologie, 2020. https://pp.ipd.kit.edu/uploads/publikationen/
 himmel20bachelorarbeit.pdf.
- Jason Z. S. Hu and Jacques Carette. Formalizing category theory in agda. In CPP, pages 327–342. ACM, 2021. doi:10.1145/3437992.3439922.
- Ambroise Lafont. A categorical diagram editor to help formalising commutation proofs.
 https://amblafont.github.io/graph-editor/index.html, 2024. Short paper presented in
 the Journées Francophones des Langages Applicatifs.
- F. William Lawvere and Stephen H. Schanuel. Conceptual mathematics. A first introduction to categories. Cambridge: Cambridge University Press, 2nd ed. edition, 2009.
- keanprover-community/mathlib. Condensed mathematics/snake lemma. https:
 //leanprover-community.github.io/archive/stream/267928-condensed-mathematics/
 topic/snake.20lemma.html, 2021.
- Saunders Mac Lane. *Homology*. Class. Math. Berlin: Springer-Verlag, reprint of the 3rd corr.
 print. 1975 edition, 1995.
- Saunders Mac Lane. Categories for the working mathematician., volume 5 of Grad. Texts
 Math. New York, NY: Springer, 2nd ed edition, 1998.
- Assia Mahboubi and Matthieu Piquerez. A first order theory of diagram chasing. In CSL,
 volume 288 of LIPIcs, pages 38:1–38:19. Schloss Dagstuhl Leibniz-Zentrum für Informatik,
 2024. doi:10.4230/LIPIcs.CSL.2024.38.
- Assia Mahboubi and Enrico Tassi. Mathematical Components. Zenodo, jan 2021. doi:
 10.5281/zenodo.4457887.
- J. Peter May. A concise course in algebraic topology. Chicago, IL: University of Chicago Press,
 1999.
- Yannis Monbru. Towards automatic diagram chasing. M1 report. École Normale Supérieure
 Paris-Saclay, 2022. https://github.com/ymonbru/Diagram-chasing/blob/main/MONBRU_
 Yannis_Rapport.pdf.
- Matthieu Piquerez. Tropical Hodge theory and applications. PhD thesis, Institut Polytechnique de Paris, nov 2021. URL: https://theses.hal.science/tel-03499730#.
- Emily Riehl. Category Theory in Context. Dover Publications, 2017. https://math.jhu.edu/
 ~eriehl/context.pdf.
- ⁶⁰⁰ 24 The Coq Development Team. The coq proof assistant, jun 2023. doi:10.5281/zenodo.
 ⁶⁰¹ 8161141.
- Amin Timany and Bart Jacobs. Category theory in coq 8.5. In FSCD, volume 52 of
 LIPIcs, pages 30:1–30:18. Schloss Dagstuhl Leibniz-Zentrum für Informatik, 2016. doi:
 10.4230/LIPIcs.FSCD.2016.30.
- Vladimir Voevodsky, Benedikt Ahrens, Daniel Grayson, et al. Unimath a computer-checked
 library of univalent mathematics. available at http://unimath.org. doi:10.5281/zenodo.
 10849216.
- John Wiegley. Category theory 1.0.0. https://github.com/jwiegley/category-theory/, 2022.