

Levels Merging in the Latent Class Model

Christophe Biernacki

▶ To cite this version:

Christophe Biernacki. Levels Merging in the Latent Class Model. CFE-CMStatistics 2023, Dec 2023, Berlin (Germany), Germany. hal-04370783

HAL Id: hal-04370783 https://inria.hal.science/hal-04370783

Submitted on 3 Jan 2024

HAL is a multi-disciplinary open access archive for the deposit and dissemination of scientific research documents, whether they are published or not. The documents may come from teaching and research institutions in France or abroad, or from public or private research centers.

L'archive ouverte pluridisciplinaire **HAL**, est destinée au dépôt et à la diffusion de documents scientifiques de niveau recherche, publiés ou non, émanant des établissements d'enseignement et de recherche français ou étrangers, des laboratoires publics ou privés.



Levels Merging in the Latent Class Model

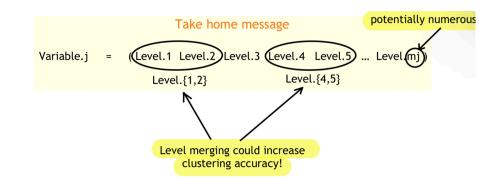
C. Biernacki

CFE-CMStatistics 2023, December 16-18 2023, Berlin (Germany)









Outline

- 1 HD data clustering: explored and less explored cases
- 2 Our proposal: Latent Class Model by Levels Merging (LCM-LM)
- 3 Early numerical experiments
- 4 Concluding remarks

Variety of high dimensional (HD) situations

Let a data set $\mathbf{x} = (\mathbf{x}_1, \dots, \mathbf{x}_n) \in \mathcal{X}^d$.

Well explored HD cases essentially rely on $d \rightarrow |$ "HD-d"

- Marketing: $d \sim 10^2$ (any kind of variables)
- microarray gene expression: $d \sim 10^2 10^4$
- Text mining $d \sim 10^4$ (count or categorical data)
- SNP data: $d \sim 10^6$
- Curves: depends on discretization but can be very high
-

A less explored HD case: numerous levels for categorical data... \rightarrow "HD- m_j "

- Categorical data case: the jth variable has m_i response levels
- An underestimated HD case: some m_i s can be large
- Ex: professional social categories ($m_j \sim 30$), US states ($m_j \sim 50$), French departments ($m_j \sim 100$), medical nomenclature ($m_j \sim 1000$)...

HD issues in clustering

- Cluster analysis is one of the main data analysis method. It aims at estimating a K groups partition $\mathbf{z} = (\mathbf{z}_1, \dots, \mathbf{z}_n)$ of a data set $\mathbf{x} = (\mathbf{x}_1, \dots, \mathbf{x}_n) \in \mathcal{X}^d$
- Model-based clustering allows to reformulate cluster analysis as a well-posed estimation problem both for the partition z and for the number K of groups [McLachlan and Basford, 88]
- Model-based clustering has led practical successes, even in the challenging HD-d case [Biernacki and Maugis, 17]
- But less works on model-based clustering dedicated to the $HD-m_j$ case

Have now a look at

- Classical model-based clustering for HD-d methods
- The need of model-based clustering for HD-m; methods

The general trade-off bias/variance as a guideline

The fundamental statistical principle

Always minimize an error err between truth (z) and estimate (\hat{z})

■ Gap between true (z) and model-based (\mathcal{Z}_p) partitions:

$$\mathbf{z}^* = \arg\min_{\tilde{\mathbf{z}} \in \mathcal{Z}_{p}} \mathsf{err}(\mathbf{z}, \tilde{\mathbf{z}})$$

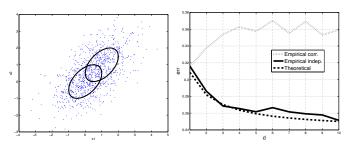
- Estimation $\hat{\mathbf{z}}$ of \mathbf{z}^* in \mathcal{Z}_p : any relevant method (bias, consistency, efficiency...)
- Fundamental decomposition of the observed error $err(z, \hat{z})$:

$$\begin{split} \mathsf{err}(\mathsf{z}, \hat{\mathsf{z}}) &= \left\{\mathsf{err}(\mathsf{z}, \mathsf{z}^*) - \mathsf{err}(\mathsf{z}, \mathsf{z})\right\} + \left\{\mathsf{err}(\mathsf{z}, \hat{\mathsf{z}}) - \mathsf{err}(\mathsf{z}, \mathsf{z}^*)\right\} \\ &= \left\{\mathsf{bias}\right\} + \left\{\mathsf{variance}\right\} \\ &= \left\{\mathsf{error\ of\ approximation}\right\} + \left\{\mathsf{error\ of\ estimation}\right\} \end{split}$$

A two-component *d*-variate Gaussian mixture with intra-dependency:

$$\pi_1 = \pi_2 = rac{1}{2}, \quad extsf{X}_1 | extsf{z}_{11} = 1 \sim extsf{N}_d(extsf{0}, oldsymbol{\Sigma}), \quad extsf{X}_1 | extsf{z}_{12} = 1 \sim extsf{N}_d(extsf{1}, oldsymbol{\Sigma})$$

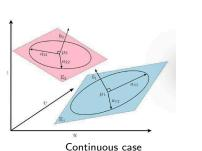
- Each variable provides equal and own separation information
- Theoretical error decreases when d grows: $\text{err}_{theo} = \Phi(-\|\mu_2 \mu_1\|_{\Sigma^{-1}}/2)$
- Empirical error rate with the (true) intra-correlated model worse with d
- Empirical error rate with the (false) intra-independent model better with d!



Other classical ways for reducing variance in HD-d

■ Dimension reduction

- In non-canonical space (PCA-like typically): Gaussian mixture of factor analysers [Ghahramani and Hinton, 97], [McLachlan et al., 03], [McNicholas and Murphy, 10], HD Gaussian models [Bouveyron et al., 07]
- In the canonical space (variable selection): Gaussian "variable selection" [Raftery and Dean, 06], [Maugis et al., 09a], [Maugis et al., 09b], [Sedki et al., 14]
- Model parsimony (constraints on model parameters): previous example, co-clustering [Govaert, 2011], [Biernacki et al., 23]



Categorical case

■ When \mathcal{X} corresponds to d categorical variables (frequent situation), the jth one having m_j response levels,the standard latent class model (LCM, [Goodman, 74]) is used

$$\mathsf{p}(\mathsf{x}_i; oldsymbol{ heta}) = \sum_{k=1}^K \pi_k \prod_{j=1}^d \prod_{h=1}^{m_j} (lpha_k^{jh})^{\mathsf{x}_i^{jh}}, \quad ext{where } oldsymbol{ heta} = (oldsymbol{\pi}, oldsymbol{lpha}), oldsymbol{\pi} = (\pi_k), oldsymbol{lpha} = (oldsymbol{lpha}_k)$$

■ When some m_i s are large another kind of dimensionality curse appears

The standard latent class model is affected by such a curse of dimension paradigm since the number of free parameters if equal to $K-1+K\sum_{i=1}^d(m_i-1)$

Outline

- 2 Our proposal: Latent Class Model by Levels Merging (LCM-LM)

[Lebret et al., 15] proposes four parsimonious versions of LCM. They correspond to an extension of the parameterization of Bernoulli distributions used by [Celeux and Govaert, 91] for clustering and also by [Aitchinson and Aitken, 76] for kernel discriminant analysis.

The basic idea is

$$\boldsymbol{\alpha}_k^j = (\alpha_k^{j1}, \dots, \alpha_k^{jm_j}) = (\beta_k^j, \dots, \beta_k^j, \gamma_k^j, \beta_k^j, \dots, \beta_k^j) \quad \text{with} \quad \gamma_k^j > \beta_k^j.$$

Since $\sum_{h=1}^{m_j} \alpha_k^{jh} = 1$, then $(m_j-1)\beta_k^j + \gamma_k^j = 1$ and, thus, $\beta_k^j = (1-\gamma_k^j)/(m_j-1)$.

It leads to a very parsimonious (only K-1+Kd parameters) but poor flexible model. We propose to extend this idea by a level partitioning (here an example with 3 level clusters)

$$\alpha_{k}^{j} = (\alpha_{k}^{j1}, \alpha_{k}^{j2}, \alpha_{k}^{j3}, \alpha_{k}^{j4}, \alpha_{k}^{j5}) = (\beta_{k}^{j1}, \beta_{k}^{j2}, \beta_{k}^{j1}, \beta_{k}^{j3}, \beta_{k}^{j2})$$

- Idea: constrain some levels to share the same parameter value (level partitionning)
- Notation: for each variable j, L_j clusters of levels $\mathbf{w}_j = (\mathbf{w}_i^1, \dots, \mathbf{w}_i^{m_j})$
- New model LCM-LM (Latent Class Model by Levels Merging): from the full level clustering $\mathbf{w} = (\mathbf{w}_1, \dots, \mathbf{w}_d)$, the new LCM is defined by

$$p(\mathbf{x}_{i}|\mathbf{w};\vartheta) = \sum_{k=1}^{K} \pi_{k} \prod_{j=1}^{d} \prod_{\ell=1}^{L_{j}} \left(\frac{\beta_{k}^{j\ell}}{\sum_{h=1}^{m_{j}} w_{j}^{h\ell}} \right)^{\sum_{h=1}^{m_{j}} w_{j}^{h\ell} \chi_{i}^{jh}}$$

with
$$\boldsymbol{\beta}=(eta_1,\ldots,eta_K)$$
, $\boldsymbol{\beta}_k=(eta_k^{j\ell};j=1,\ldots,d;\ell=1,\ldots,L_j)$ and $\boldsymbol{\vartheta}=(\boldsymbol{\pi},\boldsymbol{\beta})$

■ An interesting extreme case: if $L_j = 1$ then LCM-LM acts as a variable selection (no effect of variable j on the clustering)

LCM-LM is parsimonious with regards to the number of levels since its number of parameters is equal to $K-1+K\sum_{i=1}^d (L_i-1)$

Parameter estimation

Hint

Possible to reformulating the log-likelihood of LCM-LM as a classical LCM...

- LCM-LM \Leftrightarrow LCM with the following new data $\mathbf{y_w} = (\mathbf{y_{w,1}}, \dots, \mathbf{y_{w,n}})$, and where $\mathbf{y_{w,i}} = (y_{w,i}^{j\ell}; j=1,\dots,d; \ell=1,\dots,L_j)$ with $y_{w,i}^{j\ell} = \sum_{h=1}^{m_j} w_j^{h\ell} x_i^{jh}$
- Parameter estimation: $L(\vartheta|\mathbf{w};\mathbf{x}) = L(\vartheta;\mathbf{y_w}) + c_{\mathbf{w}}$, where

$$c_{\mathbf{w}} = -\sum_{i=1}^{n} \sum_{j=1}^{d} \sum_{\ell=1}^{L_{j}} y_{\mathbf{w},i}^{j\ell} \ln \left(\sum_{h=1}^{m_{j}} w_{j}^{h\ell} \right)$$

is a constant with regards to the parameter artheta

■ Since $c_{\mathbf{w}}$ is independent of ϑ then use a classical LCM EM

Related EM algorithm

As a consequence of the preceeding remark, estimating ϑ can be performed by any classical EM algorithm [Dempster et al., 77] for LCM implemented in any classical existing package (for instance Rmixmod [Lebret et al., 15] or RMixtComp¹).

Starting from $\vartheta^0 = (\pi^0, \beta^0)$, iteration r > 0 of this EM is expressed as:

E step: Conditional probability that individual i arose from cluster k

$$t_{ik}(\boldsymbol{\vartheta}^r) = \frac{\pi_k^r p(\mathbf{y}_{\mathbf{w},i}; \boldsymbol{\beta}_k^r)}{p(\mathbf{y}_{\mathbf{w},i}; \boldsymbol{\vartheta}^r)}.$$

M step: Updating the mixture parameter estimates by maximizing the expected complete log-likelihood

$$\pi_k^{r+1} = \frac{\sum_i t_{ik}(\vartheta^r)}{n} \quad \text{and} \quad (\beta_k^{j\ell})^{r+1} = \frac{\sum_{i=1}^n t_{ik}(\vartheta^r) y_{\mathbf{w},i}^{j\ell}}{\sum_{i=1}^n t_{ik}(\vartheta^r)}.$$

The stopping rule can rely on a plateau of the log-likelihood (equally $L(\vartheta; y_w)$ or $L(\vartheta|\mathbf{w};\mathbf{x}))$ or a given iteration number. Several runs should be performed also from different starting parameters for avoiding local maxima traps.

¹https://cran.r-project.org/web/packages/RMixtComp/index.html



ICL criterion [Biernacki et al., 00], [Biernacki et al., 11]: just written as a penalization of the classical LCM ICL

$$\boxed{\mathsf{ICL}^{\mathsf{LCM-LM}}_{\mathbf{w}} = \mathsf{In}\, \mathsf{p}(\mathbf{x}, \hat{\mathbf{z}}_{\mathbf{w}} | \mathbf{w}) = \mathsf{ICL}^{\mathsf{LCM}}_{\mathbf{w}} + \underbrace{c_{\mathbf{w}}}_{}}$$

where $ICL_{\mathbf{w}}^{LCM}$ is the ICL criterion for LCM. This latter is classically defined as follows

$$\begin{split} \mathrm{ICL}_{\mathbf{w}}^{\mathrm{LCM}} &= \sum_{k=1}^K \sum_{j=1}^d \left\{ \sum_{\ell=1}^{L_j} \ln \Gamma \left(\hat{n}_{\mathbf{w},k}^{j\ell} + \frac{1}{2} \right) - \ln \Gamma (\hat{n}_{\mathbf{w},k} + \frac{L_j}{2}) \right\} - \ln \Gamma (n + \frac{K}{2}) + \ln \Gamma (\frac{K}{2}) \\ &+ \mathcal{K} \sum_{j=1}^d \left\{ \ln \Gamma (\frac{L_j}{2}) - L_j \ln \Gamma (\frac{1}{2}) \right\} + \sum_{k=1}^K \ln \Gamma (\hat{n}_{\mathbf{w},k} + \frac{1}{2}) - \mathcal{K} \ln \Gamma (\frac{1}{2}), \end{split}$$

where
$$\hat{n}_{\mathbf{w},k} = \#\{i: \hat{z}_{\mathbf{w},ik} = 1\}$$
 and $\hat{n}_{\mathbf{w},k}^{j\ell} = \#\{i: \hat{z}_{\mathbf{w},ik} = 1, y_{\mathbf{w},i}^{j\ell} = 1\}.$

As a consequence, the ICL_{w}^{LCM-LM} is itself easily calculated also.

Model selection: MICL criterion

MICL criterion (Maximum Integrated Complete-data Likelihood) [Marbac and Sedki, 15] is a variant of ICL avoiding multiple parameter estimation

$$\mathsf{MICL}^{\mathsf{LCM-LM}}_{\boldsymbol{w}} = \ln p(\boldsymbol{x}, \boldsymbol{z}^*_{\boldsymbol{w}} | \boldsymbol{w}) \quad \text{with} \quad \boldsymbol{z}^*_{\boldsymbol{w}} = \arg \max_{\boldsymbol{z} \in \mathcal{Z}} \ln p(\boldsymbol{x}, \boldsymbol{z} | \boldsymbol{w}).$$

Then, the model \mathbf{w}^* maximizing MICL $_{\mathbf{w}}^{\text{CM-LM}}$ is retained: $\mathbf{w}^* = \arg\max_{\mathbf{w} \in \mathcal{W}} \text{MICL}_{\mathbf{w}}$. Finally a specific two step algorithm derived from [Marbac and Sedki, 15] can be used for performing this optimization (not implemented yet).

We do not detail this algorithm here but the idea is the following. Starting from a value \mathbf{w}^0 uniformly sampled in the corresponding space and then a value \mathbf{z}^0 being deduced from the MAP rule of the associated maximum likelihood estimate, iteration s>0 of the algorithm is composed by the following two steps:

```
Partition step Fix \mathbf{z}^{s+1} such that \ln p(\mathbf{x}, \mathbf{z}^{s+1} | \mathbf{w}^s) \ge \ln p(\mathbf{x}, \mathbf{z}^s | \mathbf{w}^s).

Model step Fix \mathbf{w}^{s+1} such that \ln p(\mathbf{x}, \mathbf{z}^{s+1} | \mathbf{w}^{s+1}) \ge \ln p(\mathbf{x}, \mathbf{z}^{s+1} | \mathbf{w}^s).
```

Outline

- 3 Early numerical experiments

Prostate cancer data: description

- Individuals: 506 patients on the basis of petrial variates alone for the prostate cancer clinical trial data of [Byar and Green, 80], described by four categorical variables with various numbers of levels: performance rating (so-called PF, with 4 levels), cardiovascular disease history (HX, 2 levels), electrocardiogram code (EKG, 7 levels) and bone metastases (BM, 2 levels). There exists two stages of the desease (Stage 3 and Stage 4).
- Some missing data: 62 missing values ($\approx 1\%$)

We forget the classes (Stages of the desease) for performing clustering

Prostate cancer data: I CM-I M vs I CM

Early numerical experiments

- EM-like package: RMixtcomp² for LCM categorical data and also dealing with missing values
- Levels' distribution: we see below the frequency of each level for all these variables (missing values are denoted by a "?" and appear below as a level, but mathematical speaking it is not a level obviously)

PF	HX		EKG	BM
?: 4	?: 4	1	:168	?: 4
1:450	1:289	5	:150	1:420
2: 37	2:213	6	: 75	2: 82
3: 13		3	: 51	
4: 2		4	: 26	
		2	: 23	
		(Other)): 13	

- LCM-LM proposal: since level 4 of variable PF is under-represented (only 2 individuals), we propose to merge it with level 3 of the same variable
- \blacksquare Results with K=2: great improvement both in ICL and error values

	LCM	LCM-LM
ICL	-1728.4	-1618.4
error	49.2%	28.8%

²https://cran.r-project.org/web/packages/RMixtComp/index.html



Outline

- 1 HD data clustering: explored and less explored cases
- 2 Our proposal: Latent Class Model by Levels Merging (LCM-LM)

- 3 Early numerical experiments
- 4 Concluding remarks

Conclusion

- Very promizing preliminary numerical results
- Need to still implement MICL
- Extend simultaneously to high dimension both for the number of variables and the number of levels (merge co-clustering and LCM-LM?)