

Exploring the Potential of Artificial Intelligence in Individualized Cognitive Training: a Systematic Review

Maxime Adolphe, Marion Pech, Masataka Sawayama, Denis Maurel,

Alexandra Delmas, Pierre-Yves Oudeyer, Hélène Sauzéon

▶ To cite this version:

Maxime Adolphe, Marion Pech, Masataka Sawayama, Denis Maurel, Alexandra Delmas, et al.. Exploring the Potential of Artificial Intelligence in Individualized Cognitive Training: a Systematic Review. 2023. hal-04363997

HAL Id: hal-04363997 https://inria.hal.science/hal-04363997

Preprint submitted on 26 Dec 2023

HAL is a multi-disciplinary open access archive for the deposit and dissemination of scientific research documents, whether they are published or not. The documents may come from teaching and research institutions in France or abroad, or from public or private research centers. L'archive ouverte pluridisciplinaire **HAL**, est destinée au dépôt et à la diffusion de documents scientifiques de niveau recherche, publiés ou non, émanant des établissements d'enseignement et de recherche français ou étrangers, des laboratoires publics ou privés.



Distributed under a Creative Commons Attribution 4.0 International License

ADOLPHE Maxime (b) https://orcid.org/0000-0002-9100-9355 SAUZEON Hélène (b) https://orcid.org/0000-0001-5781-9891

Exploring the Potential of Artificial Intelligence in Individualized Cognitive Training: a Systematic Review

Maxime ADOLPHE^{*1,2,3}, Marion PECH¹, Masataka SAWAYAMA⁴, Denis MAUREL²,

Alexandra DELMAS², Pierre-Yves OUDEYER¹, and Hélène SAUZEON^{*1,3}

¹Inria, Bordeaux-Sud-Ouest, France

²onepoint, Begles, France

³Bordeaux Population Health, Bordeaux, France

⁴Graduate School of Information Science and Technology, University of Tokyo, Tokyo, Japan

Author Note

Abstract

To tackle the challenge of responders heterogeneity, Cognitive Training (CT) research currently leverages AI Techniques for providing individualized curriculum rather than one-size-fits-all designs of curriculum. Our systematic review explored these new generations of adaptive methods in computerized CT and analyzed their outcomes in terms of learning mechanics (intra-training performance) and effectiveness (near, far and everyday life transfer effects of CT). A search up to June 2023 with multiple databases selected 19 computerized CT studies using AI techniques for individualized training. After outlining the AI-based individualization approach, this work analyzed CT setting (content, dose, etc), targeted population, intra-training performance tracking, and pre-post-CT effects. Half of selected studies employed a macro-adaptive approach mostly for multiple-cognitive domain training while the other half used a micro-adaptive approach with various techniques, especially for single-cognitive domain training. Two studies emphasized the favorable influence on CT effectiveness, while five underscored its capacity to enhance the training experience by boosting motivation, engagement, and offering diverse learning pathways. Methodological differences across studies and weaknesses in their design (no control group, small sample, etc.) were observed. Despite promising results in this new research avenue, more research is needed to fully understand and empirically support individualized techniques in cognitive training.

Public significance statement

In this systematic review, we shed light on the emerging use of AI in cognitive training, highlighting its transformative potential in the realm of cognitive rehabilitation and enhancement research. We underscore AI's ability to provide individualized and motivational training solutions, while emphasizing the ongoing necessity for methodological refinement to guarantee their effectiveness.

Keywords: Cognitive Training (CT), Artificial Intelligence (AI), Inter-individual variability, Individualized CT, CT mechanics, CT effectiveness

Introduction

The repetitive and prolonged practice of specific cognitive activities, more often called "Cognitive Training" (CT), is an umbrella concept with multiple dimensions and multiple issues. First of all, in the field of aging or neurocognitive rehabilitation, the hope of finding non-drug and non-invasive interventions is a path to be favored in first-line clinical care. Indeed, the presence of neurocognitive disorders or declines has a major impact on the comfort of life of the persons, and can lead to a decrease in autonomy, or even a slide towards a pathological condition (Depp, Harmell, and Jeste (2014)). Thus, many researchers have mobilized their workforce in the design of training or cognitive rehabilitation programs for older adults, for Mild Cognitive Impairment (MCI) patients (Zhang et al. (2019) : Covle, Travnor, and Solowij (2015); Reijnders, van Heugten, and van Boxtel (2013); Silva et al. (2022)), Alzheimer's patients (Clare and Woods (2003); Hill et al. (2017); Kallio, Öhman, Kautiainen, Hietanen, and Pitkälä (2017)), Parkinson's patients (Johansson, Folkerts, Hammarström, Kalbe, and Leavy (2023); Leung et al. (2015)), or any patient with Acquired Brain Injury (ABI) (García-Rudolph and Gibert (2014); Hallock et al. (2016)). Second, outside of these health issues, research on CT is growing to meet the needs of performance enhancement in certain activities: sports performance (Harris, Wilson, and Vine (2018)), academic performance (Wollesen, Janssen, Müller, and Voelcker-Rehage (2022)) or even professional performance (Lucia, Bianco, Boccacci, and Di Russo (2021); Vartanian, Coady, and Blackler (2016)). Lastly, alongside the difficulties related to the restoration and enhancement of performance, CT constitutes a fundamental realm of exploration encompassing the study of learning mechanisms, their evolution, and their neural associations (Turnbull, Seitz, Tadin, and Lin (2022)). Given the expansive nature of CT, which cover a diverse range of cognitive skills, interventions, as well as social and commercial implications, an open letter written by 70 researchers in 2014 brought attention to the challenge of inadequate compelling evidence in this complex and multifaceted field. In 2016, a response from 111 researchers acknowledged areas needing improvement while emphasizing the continued promise of various research directions. Subsequently, despite ongoing debate fueled by studies both supporting (Jaeggi, Buschkuehl, Jonides, and Shah (2011), Lampit, Hallock, and Valenzuela (2014)) and challenging (Melby-Lervåg and Hulme (2013); Sala (2017); Simons et al. (2016)) CT, research in this domain

has witnessed heightened activity. Notably, the volume of publications on PubMed in 2016 surpassed the cumulative studies conducted in preceding years (Harvey, McGurk, Mahncke, and Wykes (2018)), indicating a surge in scholarly interest and engagement. In the perspective of contributing to the improvement of this field, our Systematic Review (SR) explores adaptive methods of customizing the training program to each individual. This addresses the central challenge of managing the diversity in response to CT, which encompasses both inter-individual and intra-individual variability.

As described in Karbach, Könen, and Spengler (2017), Katz, Jones, Shah, Buschkuehl, and Jaeggi (2016) and Guve, De Simoni, and von Bastian (2017), prior cognitive performance, age, and education is a non exhaustive set of factors that influence the magnitude of the impact of the interventions. The compensation effect (greater CT-related improvement of participants with lower prior performance (Jaeggi, Buschkuehl, Jonides, and Perrig (2008), Zinke et al. (2014))) and the magnification effect (greater CT-related improvement of participants with higher prior performance) are observed in many studies (Fu, Kessels, and Maes (2020); Karbach et al. (2017); Lövdén, Brehmer, Li, and Lindenberger (2012)). Thus, in order to maximize the likelihood of program response, many interventions proposed adapting the difficulty and content to participants. This adaptation can be implemented manually, before or during the program, by the designer or the health professional (Kelly et al. (2014)). Utilizing prior knowledge of the participant's progression and performance during training, these methods can also be implemented automatically (e.g. Pedullà et al. (2016)). Classically, automatic approaches are based on a staircase procedure where the difficulty increases if the participant successfully completes several activities in a row and decreases otherwise (Klingberg (2010); von Bastian and Eschen (2016)). Originating in the field of psychophysics (Dixon and Mood (1948), Cecala (2016) and Treutwein (1995)), the use of staircase strategies for training has the advantage of bringing the participant to his maximum capacity and pushing him to exceed it. However, even if these so-called "adaptive" procedures are easy to deploy in computerized CT systems, they lack flexibility and responsiveness in their ability to individualize the procedure. First, they do not take account the whole learning trajectory followed by the participant (only some of the previous activities are considered for the calculation of the future activity) (Singh et al. (2022), Zini,

Le Piane, and Gaspari (2022)). This suggests that a participant who has temporarily dropped to a lower level of difficulty due to factors such as fatigue or inattention, will be presented with the same task as another participant who has reached their true limit of learning, and will have to invest an equivalent amount of time to regain their previous maximum level. Secondly, this strategy poses challenges in managing a substantial number of parameters concurrently as it becomes complex to infer the progression of difficulty when multiple parameters are altered simultaneously (Edwards et al. (2005)). Thirdly, staircase strategies result in a limit around which participants oscillate until improvement is observed. As a consequence, since participants consistently encounter similar stimuli near the threshold, this pattern can generate a perception of repetition that may be demotivating, discouraging, and not conducive to effective training. While certain programs (NeuroTracker (n.d.)) have suggested incorporating adaptive steps to update task difficulty, they still exhibit limited parameter involvement in controlling the difficulty. Consequently, the training activities' space remains underutilized for the learner, restricting the range of learning opportunities for progress. Finally, the inflexible structure inherent in the unique trajectory design dictated by the staircase strategy obstructs the integration of the abundant knowledge and theories available from diverse fields like education sciences and psychology. For instance, a notable drawback is its inability to accommodate various signals from learners, such as physiological measurements (EMG, EEG), posture, or interaction data (like clicks), which can be valuable for tailoring the choice of educational activities and gaining insights into how learners react to the curriculum they receive. Considering the limitations outlined above, this systematic review aims to emphasize novel approaches for tailoring interventions to individual participants' needs. Thus, the interventions incorporated into this review will be labeled as "Individualized Computerized CT," contrasting them with the majority of self-proclaimed "Adaptive Computerized CT" to support the aspiration of providing genuine personalization to each participant.

Beneath the inquiry into the variability of CT responses lies the fundamental question of how to assess the effectiveness of these interventions. Traditionally, CT effectiveness is evaluated in terms of the extent of impact with a short-term spectrum corresponding to local effectiveness (improvement in performance on tasks similar to those trained, i.e., near effect) and a broad spectrum corresponding to global effectiveness (improvement in performance on tasks not similar to those trained but involving common cognitive mechanisms and functions, i.e., far effect). This range of impact is expressed in terms of Near and Far transfer (NFT) (von Bastian et al. (2022)). The NFT effects are generally assessed using cognitive batteries (Adolphe et al. (2022), Stevvers and Schafer (2020), Gronwall (1977), Tombaugh (2006), Willis et al. (2006)) and allow the evolution of the participant's performance after training to be quantified. Research in this domain frequently concludes after establishing efficacy, without delving into the ecological transfer of training i.e the practical influence of training on real-life tasks (Simons et al. (2016)). This gray area can be attributed by the fact that the ecological validity of CT is difficult to objectify, except with the use of assessments with a more ecological content or questionnaires in which participants are asked to self-report the improvements perceived in real life. These tasks or questionnaires often have methodological limitations (ecological content validity, and subjective bias (Schmiedek (2016))). In addition to these considerations of effectiveness measures, many SRs or reviews raise weaknesses in the level of evidence provided by the studies (e.g., von Bastian et al. (2022)). These weaknesses are related to the study design (i.e presence of a control group (Boot, Simons, Stothart, and Stutts (2013)), randomization of group assignment, blindness of researchers and participants, sample size, etc.) (von Bastian et al. (2022)) and the design of the interventions (nature and type of training task, dosage, etc.) (Lampit et al. (2014)). Echoing the reproducibility crisis of science, it is observed that some studies showed significant effects of CT, while others are unable to reproduce these results. Among the salient factors identified, the lack of standardization of the content used is highlighted by recent SRs (Pergher et al. (2020)). Consequently, this review will give particular attention to the methodological decisions and the resulting conclusions, striving to provide a thorough depiction of the field's status.

To the best of our knowledge, no SR has been proposed to identify the new generation of individualized CT and to analyze their impact in terms of near or far effectiveness. We therefore propose in the present work to focus on interventions proposing more flexible strategies allowing for a better individualization of content. We are particularly interested in CT proposing either automatic individualization of multimedia content or of the difficulty of the task. To be included in this review, the strategies must allow the intervention to be adapted to the individual or to a representative group and must make it possible to produce personalized and optimized learning trajectories for each learner. Hence, this criterion for inclusion implies the utilization of automation strategies spanning different levels of intelligence, notably those grounded in artificial intelligence.

Research question

The current systematic review of the literature first asked what individualization strategies exist into computerized CT tools (sections descriptive results, Q1-Q2). Secondly, it questioned the motivations of researchers to produce this type of strategy, i.e., specific individualization goals targeted by the strategy (section Q1-Q2). Finally, it examined the effectiveness of the included studies in light of the quality of the evidence provided, i.e., study design and statistical power (sections Q3, Q4, Q5). The ultimate aim was therefore to establish an inventory of existing flexible adaptive strategies and their level of maturity to serve the field of CT.

Background

The development of adaptive methods in CT is mainly fed by two main research fields, i.e., the field of computerized CT and the field of intelligent tutoring systems (ITS) even if the contribution of the latter one is larger to those of the former (see for reviews, Vandewaetere, Desmet, and Clarebout (2011), Mousavinasab et al. (2021)).

Insights from adaptive computerized CT research

This line of research has mainly contributed to exploring staircase methods for CT. Often, these methods consisted of the execution of graded exercises, whose difficulty increases gradually according to a set of predefined rules, considering the results the trainees achieve. Frequently, predefined rules are derived from expert knowledge. For instance, the exercises are typically structured hierarchically according to difficulty levels, and the progression between levels is primarily determined by predefined thresholds, often set at 70% of correct answers for each level of exercises. Hence, the staircase methods consist of a unique trajectory design of CT program, involving that all trainees follow a single path although at different speeds or with a different number of attempts. Several computerized CT systems for various CT purposes are based on this design of program personalization (Neri et al. (2021)), such as Brainer (Brainer (n.d.)), Neurotracker®(Vater, Gray, and Holcombe (2021)), RehaCom®. (RehaCom (n.d.)), CogniPlus®. (CogniPlus (n.d.)), HappyNeuron Pro®. (Happyneuron (n.d.)), Erica (Erica (n.d.)), the Padua Rehabilitation Tool (PRT) Cardullo (2017)), MS Rehab (Gaspari, Zini, and Stecchi (2020)), Cogni-Track (Tacchino et al. (2015)) and CogniFit Personal Coach® (CogniFit (n.d.)). In the majority of investigations that have contrasted adaptive strategies of this design with conventional approaches, a consistent finding has been the enhanced CT outcomes associated with adaptive strategies (as evidenced by studies like Klingberg (2010); Pedullà et al. (2016); Peretz et al. (2011))). Nevertheless, contrasting results have emerged in certain studies, exemplified by von Bastian and Eschen (2016), which did not detect any advantages under adaptive conditions. Notably, this particular study implemented adaptive adjustments between sessions rather than within the same session, which may account for the disparity in outcomes.

From a more distant standpoint, recent SR highlighted the promising findings from CT studies comparing gamified contents to non-gamified ones as a result of the critical role of trainee 's motivation and engagement in the individualization of CT (Lumsden, Edwards, Lawrence, Coyle, and Munafò (2016), Vermeir, White, Johnson, Crombez, and Ryckeghem (2020)). Taken together, these overall results supported the added value of personalization of CT for fostering their outcomes. However, as mentioned above, the staircase methods have some limitations and are not really adaptive due to its single trajectory design, i.e., the system adapts the CT in the same manner for all trainees instead to specifically adapt the program to the trainee performance by creating a specific path into the program. Due to this strong limitation, most of existing computerized CT systems (e.g., HappyNeuron Pro®, Erica, MS-Rehab®) include a manual calibration for defining the initial level of exercise at the beginning of the CT and the successive tweaks of difficulty level across the CT (often done by the clinicians). However, as the trained tasks involve a significant number of parameters to determine the level of difficulty, manual calibrations become increasingly complex and numerous.

Insights from ITS research

Educational sciences have widely contributed to demonstrate that factors intrinsic to the learner (such as prior knowledge, emotional load, mental load or motivation) and extrinsic factors (such as all the variables related to the instructional design), are mediators of the efficiency of the learning functions. By nature, the effectiveness of CT is no exception to this observation and responds to similar factors. Hence, it seems natural to ask how effective instructional methods from the educational sciences can be transferred to the field of CT, and more particularly those providing an individualization of learning. Learning theories indicate that learning requires an appropriately sized "mismatch" – a gap between the cognitive capacity and the requirements of the external task that the cognitive system must adapt to in order to improve performance (Lövdén, Bäckman, Lindenberger, Schaefer, and Schmiedek (2010)). As a result, the evidence-based assets of individualized learning over one-size-fits-all educational approaches are today well documented (Deunk, Doolaard, Smalle-Jacobse, and Bosker (2015), Iterbeke, De Witte, and Schelfhout (2021)). ITS offers a framework for the automated creation of curricula tailored to individual students. While there are multiple methods available to enrich and personalize educational content with ITS for each learner, the majority of systems are organized around three primary components (Vandewaetere et al. (2011)). Firstly, there is the aspect of adapting to the instructional source, which refers to what the system will tailor, including aspects like the learner's learning style ((Sun, Joy, and Griffiths (2007), Bunderson and Martinez (2000))), existing knowledge (Koedinger and Corbett (2006)), or preferences (Ray and Belden (2007)). Secondly, there is the target of adaptive instruction, specifying what aspects will undergo adaptation. This could involve the content of the instruction (Sun et al. (2007)) or the manner of presentation (Milne, Cook, Shiu, and McFadven (1997)). Thirdly, the adaptive component functions as the intermediary, creating a pathway between the first two components. It dictates how to adapt a target to a source, which can be achieved through diverse methods. This last component, also called the tutoring module, is the engine generating a curriculum of training activities for learners in ITS. Adaptive feedback, hint, and recommendation-generating, navigation of the learning path, and presenting adaptive educational content constitute the core of this component (Carter and Blank (2013)). The contents' adapting to the learner's needs is the most relevant tutoring dimension of ITS for the individualization purpose into a CT program. In order to tailor content to individual learners, numerous ITS draw from the concepts of the zone of proximal development (ZPD) (Vygotsky and Cole (1978)) and the state of Flow (Csikszentmihalyi (2000)). These concepts are closely tied to the Goldilocks effect (Seitz (2018), Jonge, Tabbers,

Pecher, and Zeelenberg (2012)), wherein learning is optimal in tasks that strike a balance between simplicity and excessive challenge. Following them, many ITS aim to offer the learner pedagogical activities that are neither too difficult nor too easy with regard to their abilities, so that they can be engaged and progress in their acquisitions without being anxious or bored during the process. ITS can also suggest activities that may be challenging for the learner to solve independently, but become manageable with the assistance of hints or guidance from the teacher. According to this ZPD principle, the tutoring component classically integrates a performance threshold principle for exercise difficulty shift (often chosen around 70%) to maintain an average optimal learning trajectory (Seitz (2018)). Several signals or performance dimensions can be used to guide the generation of a curriculum: some ITS are interested in using an optimal emotional level (Khadimallah, Abdelkefi, and Kallel (2020)) or learning progress (Clement, Roy, Oudeyer, and Lopes (2013), Ma, Adesope, Nesbit, and Liu (2014)) or both (Oudeyer, Kaplan, and Hafner (2007)).

Sorting Keys of AI techniques for content adapting to learner's capabilities

On a macroscopic scale, the adaptability of Intelligent Tutoring Systems (ITS) can be categorized into two primary design approaches for managing learning curricula (Bartolomé, Castañeda, and Adell (2018)). The first approach, known as the "linear design" which we prefer to label as the "unique trajectory design" within this review, encompasses all learners pursuing a singular route, albeit at varying paces or with distinct numbers of attempts. Such a design is similar to the staircase methods used in the field of CT. The second approach, termed the "branched-paths design" empowers each learner to pursue a unique path tailored to their individual needs. In this review, we opt to refer to it as the "Individualized" procedure. Consequently, this leads to diverse learning trajectories across learners, encompassing linear, non-linear (leaps and backtracking), or hybrid paths, thereby rendering "branched-paths designs" as truly personalized learning environments.

Moving on the mesoscopic scale, as described in figure 1, the adaptability of content can manifest across various tiers: at the level of selecting activity types within the training called macro-adaptive learning or by manipulating the parameters of activities presented at each time step called micro-adaptive learning (Law, Kickmeier-Rust, Albert, and Holzinger (2008)). Finally at microscopic scale, various AI techniques have been used for the implementation of the content adapting to the learner's needs. They can be broadly categorized into four main families of AI techniques employed individually or in combination (Chang et al. (2020), Mousavinasab et al. (2021)):

- Condition-action rules-based reasoning traditionally refers to rule-based decisions (if X, then Y) that determined the outcome of adaptive instruction. Rules are set by the instructor prior to the learning process (e.g., rule-based expert system or semantic rule-based reasoning). In the context of CT, this category would encompass the staircase procedure as introduced previously.
- Probabilistic modeling and Bayesian networks refer to a set of techniques that rely on graphical model to encode probabilistic relationships between variables of interest. A key advantage of using them is that their structure is ideal for combining prior knowledge, which is often in causal form, with observed data. Into an ITS, prior knowledge consists of a stereotyped model based on the learner's goals, tasks, and interests, while observed data is extracted from the interaction between the learner and the environment. Bayesian techniques can also be used when data is missing, a common problem in the learning sciences.
- Machine learning techniques involve the use of algorithms and statistical models to enable computer systems to learn from data and improve their performance on a task without being explicitly programmed (see Badillo et al. (2020) for an introduction). In the context of ITS, machine learning techniques can be used to individualize the learning experience for each student by leveraging data collected during interactions with the system. The strategies can operate in two different modes: one is an incremental approach, where the model evolves during direct interactions with users, and the other is an offline method, which includes data collection, model development without real-time interaction, and its application to learners thereafter. They can be divided into several subfields:
 - Data mining refer to a set of techniques used to extract insights and knowledge from large datasets such as student interactions with the system or demographic data.

These techniques involve analyzing the data to identify patterns and relationships that can be used to personalize the learning experience for each student. The extracted features can then be combined with decision-making modules to adapt the learning path and provide targeted support and guidance to the student. One example of a widely used data mining technique in ITS is clustering (García-Rudolph and Gibert (2014)). This method enables the identification of different groups of students based on their learning profile, needs, and preferences. By clustering students, ITS can create tailored learning paths that address the specific needs of each group, leading to more effective and efficient learning outcomes.

- Artificial neural networks and deep learning (DL) techniques are a set of techniques inspired by the structure and function of the human brain and are designed to learn from large datasets of student interactions with the system. In ITS, they can be used to model student behavior and performance, predict future outcomes, and adapt the learning experience to the individual needs of each student.
- Reinforcement learning (RL) is a type of machine learning in which an agent learns to make decisions in an environment by receiving feedback in the form of rewards or punishments. In the context of ITS, the RL agent can serve as an instructor and receive a reward based on the effectiveness of its pedagogical approach towards the student (see Doroudi, Aleven, and Brunskill (2019) for a review). Numerous algorithms have been developed to tackle this challenge. One common strategy involves maintaining a tabular record of how effective a specific pedagogical activity is, quantified by the cumulative rewards it garners, when employed with a student possessing a particular skill level. Through an iterative process of proposing various activities, the agent seeks to determine the optimal actions that maximize its overall reward (see Q-learning algorithm in Zini et al. (2022) for an example). Another approach to address this challenge draws an analogy to a casino scenario featuring multiple slot machines. Within this metaphor, critical questions center on the selection of the most effective 'slot machines,' their optimal utilization frequency, and the establishment of a suitable sequence. In the educational context, these metaphorical 'slot machines' represent

different pedagogical activities, and their success is gauged by the extent of knowledge acquisition by the student. To tackle the 'exploration-exploitation dilemma' inherent in this context, various techniques are employed such as multi-armed bandit algorithms (see Clement et al. (2013) for an example).

- Natural language processing focuses on the interaction between computers and humans through natural language, including tasks such as text classification, sentiment analysis, and machine translation. ITS can use techniques such as text classification and sentiment analysis to understand students' written or spoken responses, enabling individualized feedback (see Nye, Graesser, and Hu (2014) for a review).
- Evolutionary algorithms are a family of optimization algorithms that are inspired by the process of natural selection and evolution to solve complex problems. By treating the potential solutions as a population of individuals possessing diverse traits, these algorithms employ a fitness function in conjunction with an evolutionary process to deduce the optimal solution (see Pillay (2020) for a review). In the ITS literature, these techniques have been employed in various ways such as learner performance prediction or design of learning environments.

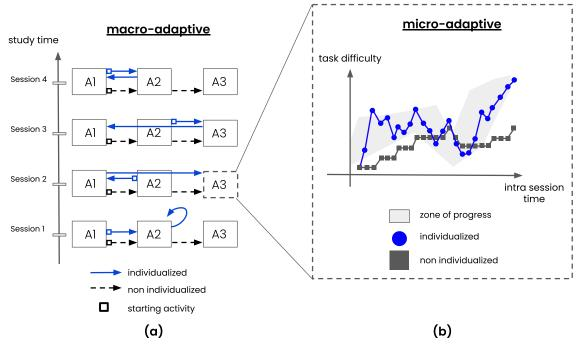


Figure 1

(a): Macro-adaptive strategy exemplified by two trajectories within a CT program (unique trajectory or individualized design) spanning sessions 1 to 4, each session offering three potential cognitive tasks (A1 to A3). Arrows depict task order for each session. Non individualized trajectory always propose same order A1, A2 and A3 while individualized path adapts the trajectory according to training objectives. (b): Micro-adaptive strategy demonstrated by two trajectories of task difficulty adjustments specifically for task A3 during session 2. The non-individualized trajectory relies on a staircase approach that falls short of identifying the optimal zone of progress when contrasted with the individualized procedure, which proves to be a more suitable fit.

Evaluation of AI techniques

The evaluation methods of individualized techniques into ITS are of two kinds, either formal or empirical (for review; see Soofi and Ahmed (2019)). Formal validations consist essentially in testing the system with simulations using learners' models for assessing the ITS behaviors in order to compare two or several AI techniques. Empirical validations are multiple-ways in terms of expected outcomes or study designs. The judgment criteria can be qualitative (i.e., experts or learners' feedback, learner experience questionnaires, etc.) or quantitative (i.e., learning performance, level of activities performed, etc.), or both. They can be based only on training phase (interaction data) or include pre- and post-training measurement, or both. Ensuring the validity of scientific research, whether validated formally or empirically, hinges upon the accessibility of both the dataset and the employed model. It is worth noting that a notable factor contributing to the reproducibility crisis is the limited access to comprehensive research materials. The study design varies from feasibility or pilot study (e.g. prototype testing with few users) to Randomized Controlled Trial (large sample of individuals, control group, pre-and post-training measurement). The gold standard for evidence-based adaptive ITS is to compare it with a control condition often consisting of unique trajectory design (e.g. staircase procedure) on qualitative and quantitative measurements taking place before, during and after the training and providing insights on NFT effects of the training.

Operationalized research questions

Pertaining to the central inquiry of this work - "Do the emerging generations of individualized strategies hold promise for computer-based cognitive training?" - five specific operational research questions were formulated as follows:

- Q1. What AI Techniques have been employed in computerized CT, and what are the underlying research motivations driving their utilization?
- Q2. What are the domains of CT for which adaptive techniques have been designed?
- Q3. What populations are targeted and what are the characteristics of the CT settings?
- Q4. How effective are they in empirical CT studies? What effects are reported (NFT learning

effects)? Are the effects dependent on characteristics of CT settings?

Q5. What Type of validation have been conducted for these new generations of computerized CT?

Material and method

A pre-established protocol was formulated and officially registered with PROSPERO (registration number: *masked during review process*). The checklist of the Preferred Reporting Items for Systematic Reviews and Meta-Analyses (PRISMA) was applied to guide the systematic review process (PRISMA). The COVIDENCE tool was also used to manage and organize the work.

Databases and Search query

The initial database searches were conducted between February and April 2023 using the following electronic databases to conduct the study: PsycInfo, Medline, ETHOS, EMBASE, IBSS, PubMed, IEEE Xplore, ACM Digital Li-brary, Springer, Taylor Francis, Scopus, Education Resources Information Center (ERIC), ScienceDirect/Elsevier and EBSCO. In addition to the database searches, a hand search of relevant journals and gray literature were also conducted to ensure all relevant works were included in the review. According to the research question, we used the following query: TITLE-ABS-KEY ("Cognitive training") AND ALL ("Machine Learning" OR "reinforcement learning" OR "personalized*" OR "individualized" OR "intelligent tutoring system") AND NOT TITLE-ABS-KEY("Transcranial direct current stimulation").

Eligibility criteria

In this SR, we included all computerized CT studying individualized training that allows for differentiated learning paths in terms of content (type of exercises). No restrictions were set regarding the publication date, but the included studies had to be in English. Furthermore, no age or population criterion was used. Table 1 presents details of inclusion and exclusion criteria. Screening and selection method

The screening phase was conducted on articles until February 2023. In total, 5073 papers were found, as presented in Figure 2. All duplicates were removed, which reduced the results to 3574. Papers were selected through an iterative process of filtering. According to our search

Table 1

Inclusion and exclusion criteria

Inclusion criteria	Exclusion criteria
The adaptive procedure relies on individual training performance and/or training experience.	The personalization only consists in satisfying user preference (e.g visual features, content type, gaming component) without adapting the learning path (e.g Quaglini et al. (2009))
The adaptive procedure is being tested on a dataset of CT, and the strategy is thoroughly described.	The adaptive procedure adheres to a "unique trajectory design" (e.g similar to staircase algorithms [Faria et al. (2019)])
Machine learning techniques are used to predict participants' behavior (adherence, success, emotional state, skill level) or to directly compute the optimal next activity	The adaptive procedure is not detailed (e.g Hardy et al. (2015))
Machine learning techniques are used on training data from CT results, ECG, EEG, MRI, fMRI, wearable sensor data, and longitudinal training experience measures.	The intervention involves a form of neuromodulation (e.g., tDCS)
Neurofeedback and machine learning techniques are used for individualized programs	Intelligent techniques are used as tools for a better outcome analysis (e.g., effect size analysis) (e.g Vladisauskas et al. (2022))
Individualized techniques encompass both online strategies (where the participant engages while the model is developed) and offline strategies (involving data collection to build the model with no access to data during interactions)	Not a CT (e.g Kim et al. (2018))
English writing	Non-peer-reviewed papers, opinion pieces, or abstract conference papers

strategy (inclusion/exclusion criteria), studies were first filtered on titles and abstracts resulting in 71 articles to go through to the next stage of full-article review. All the screening process was carefully evaluated by two authors. When there was uncertainty or disagreement among the reviewers, consensus was reached through discussion. If no consensus was found, a third review was designed for the final decision. The full-text review of the remaining papers results in 17 papers with 19 studies included for the systematic review. The main reasons for the exclusions are reported in the PRISMA flowchart (Figure 2).

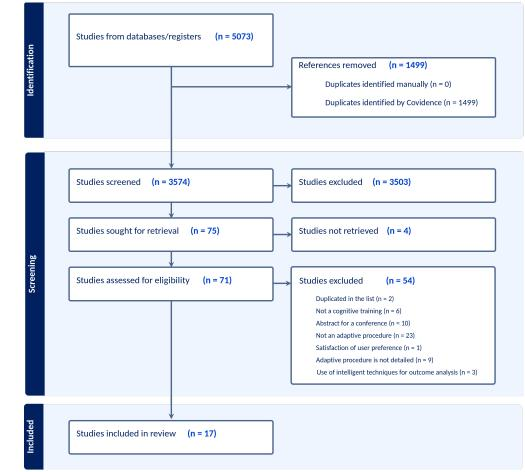


Figure 2

PRISMA Flow chart

Data extraction

To answer our five research questions, four coding sheets were developed for extracting the searched information. To address Q1 and Q2, information regarding the AI approach (macro-, micro-adaptive or both) and the AI techniques used, as well as the targeted cognitive domains of CT were collected in (Table 2). For the AI techniques, 8 families were distinguished : condition-action rules-based reasoning, probabilistic models or bayesian networks (e.g Kalman Filters (KF), Hidden Markov Models (HMM)), data mining (e.g Regression, Clustering), neural networks or deep learning (e.g multi-layered perceptron (MLP), convolutional neural networks (CNN), Long Short Term Memory (LSTM)), reinforcement learning (e.g Q-learning, Actor-critic), natural language processing, evolutionary algorithms and recommendation systems. Regarding cognitive domains, global CTs (multiple cognitive domains) were distinguished from specific CTs addressing a single cognitive domain. We used the categorization of cognitive functions traditionally used in psychology, as follows: perception (visual, auditory, spatial, etc.), attention (selective, sustained, divided components), learning and memory (working, semantic, episodic, procedural), language (production and understanding), executive functions (inhibition, updating, and cognitive flexibility) and reasoning and problem solving (categorization, generalization, deductive and inductive inference, predictive and evaluative judgment).

For response to Q3, Table 3 aimed to collect descriptive data for each selected study in terms of population included, sample size, characteristics of CT design (content, dose, location). In addition, this sheet was also dedicated to Q4 as it relates to the effectiveness of AI based individualized computerized CTs according to several judgment criteria (intra-training performance, pre/post training effect, near/far effect, etc) (Table 3). In order to address Q4, we also developed a meticulously crafted scale to assess the presence of significant features that contribute to substantiating the effectiveness of the intervention. Indeed, as elucidated in (Green et al. (2019)), CT interventions must incorporate significant supplementary elements to demonstrate their effectiveness. Therefore, the proposed scale assigns a rating ranging from 0 to 3 for various dimensions, including information related to dosage and location, intra-training performance measures, subjective evaluation, pre-post comparisons, quality of the cognitive evaluation employed, and follow-up assessment. By summing the scores for all items, each study was assigned a grade ranging from 0 to 11.

Finally, Tables 4 and A1 collected information for a SIGN analysis (Harbour and Miller

(2001)) to assess the quality of study design in the field of individualized computerized CT. The SIGN ratings estimates the strength of available evidence provided by a study, based on the methodological design and the evaluation of possible biases. Regarding study designs, we considered various options as outlined in the SIGN guidelines. We included experimental studies, both with and without a comparison group. Studies with comparisons were classified into three possible variations: cluster randomized controlled trials, where randomization occurs at the group level; individual randomized controlled trials, where randomization occurs at the individual level; and non-randomized controlled trials, which involve no randomization. We also considered feasibility studies that proposed a descriptive framework. Some of these studies were supported by secondary data analysis and utilize existing datasets to extract valuable information to propose a descriptive framework. It is important to note that the objective of our SR is to provide an overview of the current state of the art and the level of maturity of individualized CT. Consequently, our criteria for study inclusion and exclusion were not restricted to particular research designs; in other words, we did not constrain the incorporation of studies with lower maturity, such as those lacking comparative analyses.

For each included controlled trial, we employed the SIGN methodology checklist, which presents a grading system ranging from 0 (not applicable) to 3 (well covered) for various items including participant assignment strategy, randomization, measurement types and validity, among others (see appendix A). This assessment resulted in a final grade that evaluates the extent to which the study was conducted to minimize bias, with grades of (++) indicating high quality, (+) indicating acceptable quality, (-) indicating low quality, and (- -) indicating unacceptable quality. The SIGN methodology proves to be a highly efficient rating system for assessing the quality of methodologies used in the included studies. Therefore, to compare the results of the SIGN analysis with the scores on our specifically designed scale, Table 4 displays a comparison between the SIGN risk of bias assessment, our customized evaluation of intervention quality, and the conclusions made by the authors.

Table 2

Overall descriptive results, AI techniques and Cognitive domains of CT for the selected studies.

Study	Date	Title	AI approach and AI Techniques	Cognitive domain of CT	Study design	Population Type	Sample Size
García-	2014	A data mining approach	Macro-adaptive learning	Multiple domains	Non-randomised	Clinical sam-	n=327
Rudolph and		to identify cognitive Neu-	Decision tree objectives:	Attention, memory, lan-	controlled trial	ple	
Gibert (2014)		roRehabilitation Range in	Prediction of the optimal	guage, executive functions		-	
		Traumatic Brain Injury	neurorehabilitation range				
		patients					
Fermé,	2020	AI-Rehab: A Framework	Micro and macro adaptive	Multiple domains	Feasibility study	NA	NA
Bermúdez i		for AI Driven Neuroreha-	Data mining and belief re-	Attention, Memory (se-	(study protocol)		
Badia, Sirsat,		bilitation Training - The	vision engines objectives:	mantic, episodic), language			
and Almeida		Profiling Challenge	Participant profiling	(understanding), reason-			
(2020)				ing (categorization) and			
				problem-solving (maze,			
				navigation task).			
Xu et al.	2018	Personalized Serious	Macro adaptive	Multiple domains	Individual ran-	Non clinical	n=26
(2018)		Games for Cognitive Inter-	Deep learning and cluster-	Attention, memory, visuo-	domized trial	sample	
		vention with Lifelog Visual	ing techniques Personaliza-	spatial and executive func-	(crossover study)		
		Analytics	tion of game content with	tions			
			lifelog visual content				
NA = Not Appl	icable					Continued or	n next pa

Study	Date	Title	AI approach and AI Techniques	Cognitive domain of CT	Study design	Population Type	Sample Size
Reidy, Chan,	2020	Facial Electromyography-	Micro adaptive	Multiple domains	Non-randomised	Non clinical	n=6
Nduka, and	-0-0	based Adaptive Virtual	Data mining and machine	Memory (episodic), exec-	controlled trial	sample	
Gunes (2020)		Reality Gaming for Cogni-	learning EMG data prepro-	utive and problem-solving	(crossover study)	Sample	
Guiles (2020)		tive Training	cessing and affect classifi-	functions	(crossover study)		
		tive manning	_	Tunctions			
			cation				
Kitakoshi,	2015	Cognitive Training Sys-	Micro adaptive	Specific domain	Non-randomised	Non clinical	n=6
,	2015		-	*			n=0
Hanada,		tem for Dementia Preven-	Reinforcement learning	Memory (episodic)	controlled trial	sample	
Iwata, and		tion Using Memory Game	(bucket brigade algorithm)		(crossover study)		
Suzuki (2015)		Based on the Concept of	Difficulty level adjustment				
		Human-Agent Interaction	and break offering system				
Kitakoshi,	2020	A Study on Coordination	Micro adaptive	Specific domain	Non-randomised	Non clinical	n=5
Suzuki, and		of Exercise Difficulty in	Reinforcement learning	Memory (episodic)	controlled trial	sample	
Suzuki (2020)		Cognitive Training System	(bucket brigade algorithm)		(crossover study)		
		for Older Adults, study-1	Difficulty level adjustment				
Kitakoshi et	2020	A Study on Coordination	Micro adaptive	Specific domain	Non-randomised	Non clinical	n=5
al. (2020)		of Exercise Difficulty in	Reinforcement learning	Memory (episodic)	controlled trial	sample	
		Cognitive Training System	(bucket brigade algorithm)		(crossover study)		
		for Older Adults - study-2	Difficulty level adjustment				
		······································					

\mathbf{Study}	Date	Title	AI approach and AI	Cognitive domain of CT	Study design	Population	Sample
			Techniques			Туре	Size
Rathnayaka	2021	Cognitive Rehabilita-	Micro adaptive	Multiple domains	Non-randomised	Clinical sam-	n=56
et al. (2021)		tion based Personalized	Reinforcement learning	Attention, memory, lan-	controlled trial	ple	
		Solution for Dementia PA-	(Q-learning) Difficulty	guage, executive functions			
		tients using Reinforcement	level adjustment				
		Learning					
Shen and Xu	2020	Research on children's	Macro adaptive	Multiple domains	Individual ran-	Non clinical	n=30
(2021)		cognitive development for	Recommendation system	Attention, memory, lan-	domized con-	sample	
		learning disabilities using	(collaborative filtering)	guage, executive function	trolled trial		
		recommendation method	Proposition of a curricu-	(flexibility), reasoning			
			lum based on the similarity				
			between children perfor-				
			mances and preferences				
Sandeep,	2020	Application of Machine	Micro adaptive	Specific domain	Feasibility study	Non clinical	n=262
Shelton, Pa-		Learning Models for	Machine learning and	(Working) Memory	(framework	sample	(Dataset)
hor, Jaeggi,		Tracking Participant Skills	deep learning (Hidden		description -		
and Seitz		in Cognitive Training -	Markov Model, Kalman		secondary data		
(2020)		study-1	filters, LSTM) Prediction		analysis)		
			of performance evolution				
			through training				
NA = Not App	licable					Continued of	n next page

Study	Date	Title	AI approach and AI Techniques	Cognitive domain of CT	Study design	Population Type	Sample Size
Sandeep et al.	2020	Application of Machine	Micro adaptive		Feasibility study	Non clinical	n=177
(2020)		Learning Models for	Machine learning and	(Working) Memory	(framework	sample	(Dataset)
		Tracking Participant Skills	deep learning (Hidden		description +		
		in Cognitive Training -	Markov Model, Kalman		secondary data		
		study-2	filters, LSTM) Prediction		analysis)		
			of performance evolution				
			through training				
Wilms (2011)	2011	Using artificial intelligence	Micro adaptive	Specific domain	Non-comparative	Clinical sam-	n=1
		to control and adapt level	Reinforcement learning	(Visual) Attention	Study (case	ple	
		of difficulty in computed-	(Actor-critic method)		study)		
		based cognitive therapy	Difficulty level adjustment				
Solana et al.	2014	Intelligent Therapy Assis-	Macro adaptive	Multiple domains	Non-randomized	Clinical sam-	n=582
(2014)		tant (ITA) for cognitive	Clustering Definition of a	Attention, memory, execu-	controlled trial	ple	
		rehabilitation in patients	cognitive impairment pro-	tive functions			
		with acquired brain injury	file				
Zini et al.	2022	Adaptive cognitive train-	Micro adaptive	Specific domain	Individual ran-	Non clinical	n=20
(2022)		ing with reinforcement	Reinforcement learning	(Working) memory	domized con-	sample	
		learning	(Q-learning) Difficulty		trolled trial		
			level adjustment				

Study	Date	Title	AI approach and AI Techniques	Cognitive domain of CT	Study design	Population Type	Sample Size
Zebda, Manca, and Paternò (2022)	2022	Towards Adaptation of Humanoid Robot Be- haviour in Serious Game Scenarios using Reinforce- ment Learning	Micro adaptive Reinforcement learning (Q-learning) Robot's be- havior personalization	Specific domain Attention (visual attention and working memory)	Non-randomised controlled trial (crossover study)	Non clinical sample	n=3
Eun, Kim, and Kim (2022)	2022	Development and Evalua- tion of an Artificial In- telligence–Based Cognitive Exercise Game: A Pilot Study	Micro adaptive Deep learning (LSTM) Dif- ficulty level adjustment	Multi domain : Physical training and cognitive train- ing (attention, logic, re- sponse time, memory)	Non-comparative Study	Non clinical sample	n=37
Tsiakas, Abu- jelala, and Makedon (2018)	2018	Task Engagement as Per- sonalization Feedback for Socially-Assistive Robots and Cognitive Training	Micro adaptiveReinforcementlearning(Q-learning)Difficultylevel adjustment	Specific domain Working memory and se- quencing	Feasibility study (framework description - secondary data analysis)	Non clinical sample	n=69 (Dataset)

Study	Date	Title	AI approach and AI	Cognitive domain of CT	Study design	Population	Sample
			Techniques			Туре	Size
Book, Jank,	2022	Individualised comput-	Micro adaptive	Multiple domains	Feasibility study	Clinical sam-	n=100
Pendergrass,		erised cognitive training	Machine learning (logis-	Information processing	(study protocol)	ple	(Objec-
and Graessel		for community-dwelling	tic regression) Prediction	speed Speed memory span			tive)
(2022)		people with mild cognitive	of performance evolution	Short term memory Logical			
		impairment: study proto-	through training	reasoning			
		col of a completely virtual,					
		randomised, controlled					
		trial					
Singh et al.	2022	Deep learning-based pre-	Micro adaptive	Multiple domains	Feasibility study	Non clinical	n=18
(2022)		dictions of older adults' ad-	Deep learning (CNN,	Memory Attention Spatial	(framework	sample	(Dataset)
		herence to cognitive train-	LSTM) Adherence predic-	processing, Task-switching,	description, sec-		
		ing to support training ef-	tion	Reasoning, Problem-solving	ondary data		
		ficacy			analysis)		

Table 3

Sample characteristics and characteristics of CT setup for the selected studies.

Population	Content	Dosage	Location and training	Post and intra training subjec-	Pre- post	Cognitive Mea-	Follow-	Max
				training subjec-	post			Max
					post	surement (near,	up	= 11
			performance	tive experience	com-	far effect (NFT)		
			measures		pari-	and everyday life		
					son	transfer)		
BI and TBI	Multi-domain	Duration : ND	No	No	Yes	NFT: Standard-	No	2
articipants	PREVIRNEC sys-	Frequency : ND			(+1)	ized NAB (28		
	tem : rehabilitation	Location : Home				tasks covering		
	tasks (attention,					language, atten-		
	memory, executive					tion, memory,		
	functions, language)					learning and		
	- 115 tasks					executive func-		
						tions) - source		
						ND (+1)		
ar	rticipants	rticipants PREVIRNEC sys- tem : rehabilitation tasks (attention, memory, executive functions, language) - 115 tasks	rticipants PREVIRNEC sys- tem : rehabilitation Location : Home tasks (attention, memory, executive functions, language) - 115 tasks	rticipants PREVIRNEC sys- tem : rehabilitation tasks (attention, memory, executive functions, language)	rticipants PREVIRNEC sys- tem : rehabilitation tasks (attention, memory, executive functions, language) - 115 tasks	rticipants PREVIRNEC sys- tem : rehabilitation tasks (attention, memory, executive functions, language) - 115 tasks (115 tasks) (+1)	PREVIRNEC sys- tem : rehabilitation tasks (attention, memory, executive functions, language) - 115 tasksFrequency : ND Location : Home(+1)ized NAB (28 tasks covering language, atten- tion, memory, learning and executive func- tions) - source	PREVIRNEC sys- tem : rehabilitation tasks (attention, memory, executive functions, language) - 115 tasksFrequency : ND Location : Home(+1)ized NAB (28 tasks covering language, atten- tion, memory, learning and executive func- tions) - source

		CT fea	atures	Within - CT	measurements	СТ е	effectiveness assess	ment	Note
Study	Population	Content	Dosage	Location	Post and intra	Pre-	Cognitive Mea-	Follow-	Max
				and training	training subjec-	post	surement (near,	up	= 11
				performance	tive experience	com-	far and every-		
				measures		pari-	day life transfer		
						son	(NFT))		
Fermé et	NONE	Multi-domain	Duration : ND	NA	NA	Yes	NFT: MoCA	NA	NA
al. (2020)		5 modules about	Frequency : ND				(short-term		
(Study		knowledge (memory	Location : Home				memory, exec-		
protocol)		of stories, cancel-					utive functions,		
		lation, questions of					visuospatial		
		general knowledge,					abilities, lan-		
		image pairs), com-					guage, attention,		
		prehension (associa-					concentration,		
		tion, categorization),					working memory,		
		application (mazes,					temporal and		
		navigation); analysis					spatial orienta-		
		(visual memory,					tion)		
		word search); evalua-							
		tion (comprehension							
		of contexts) - no							
		task							
ND = Not	Documented ; N	A = Not Applicable; NA	B = Neuropsychologics	al Assessment Ba	ttery		Contin	ued on ne	xt page

		CT fea	atures	Within - CT	measurements	СТ е	effectiveness assess	ment	Note
Study	Population	Content	Dosage	Location	Post and intra	Pre-	Cognitive Mea-	Follow-	Max
				and training	training subjec-	post	surement (near,	up	= 11
				performance	tive experience	com-	far and every-		
				measures		pari-	day life transfer		
						son	(NFT))		
Xu et al.	older adults	Multi-domain	Duration : 2 weeks	Yes (user ad-	Hand-made	Yes	NFT: MoCA	No	7
(2018)	free of mental	Puzzle games (mem-	Frequency : 10 mn	herence and	questionnaires -	(+1)	(short-term		
	disease / de-	ory, attention, speed,	/ per week (with 4	preference)	(elicited enjoy-		memory, exec-		
	mentia / MCI	visuo-spatial and ex-	specific games)	(+1)	ment, content		utive functions,		
	(age=63.7)	ecutive functions) - 8	Location : Home		and gaming		visuospatial		
		tasks	(+2)		mechanism		abilities, lan-		
					preference, per-		guage, attention,		
					ceived difficulty		concentration,		
					and attention		working memory,		
					level) (+1)		temporal and		
							spatial orienta-		
							tion) (+2)		
ND = Not	Documented ; NA	A = Not Applicable; NA	B = Neuropsychologics	al Assessment Ba	ttery		Contin	ued on ne	xt page

 Table 3: continued from previous page

27

		CT fea	tures	Within - CT	measurements	$CT \in$	effectiveness assess	\mathbf{ment}	Not
Study	Population	Content	Dosage	Location	Post and intra	Pre-	Cognitive Mea-	Follow-	Max
				and training	training subjec-	post	surement (near,	up	= 1
				performance	tive experience	com-	far and every-		
				measures		pari-	day life transfer		
						son	(NFT))		
Reidy et	older adults	Multi-domain	Duration : 30 mn	No	Standardized	Yes	NFT: Standard-	No	6
al. (2020)	free of mental	Virtual Reality	Frequency : 2 ses-		questionnaire	(+1)	ized NAB (spatial		
	disease /	based tasks: virtual	sions of 15 minutes		- gaming		memory, percep-		
1	dementia /	supermarket (work-	per day		experience		tion, atten-		
	MCI (age=60	ing memory) and	Location : labora-		questionnaire		tion/orientation,		
	to 100)	multi-room museum	tory (+2)		(immersion,		memory, flu-		
		(episodic memory)			engagement,		ency, language) -		
		tasks - 2 tasks			flow) (+2)		source ND (+1)		
Kitakoshi	older adults	Specific domain	Duration: 6 weeks	Yes (learning	Hand-made	No	No	No	4
et al.		Memory game - 1	Frequency: at least	path and	questionnaires				
(2015)		task	5 min on partic-	self-selected	- (enjoyment,				
			ipants behalf - 2	dosage) $(+1)$	motivation,				
			weeks per condition		perceived diffi-				
			Location : Home		culty) (+1)				
			(+2)						

		Table 3: contin	ued from previ	ous page				
	CT fea	tures	Within - CT	measurements	CT e	effectiveness assess	ment	Note
Population	Content	Dosage	Location and training performance measures	Post and intra training subjec- tive experience	Pre- post com- pari- son	Cognitive Mea- surement (near, far and every- day life transfer (NFT))	Follow- up	Max = 11
older adults (age=79.2)	Specific domain Memory game - 1 task	Duration: 2 weeks Frequency: 10 min per day Location : Home (+2)	Yes (learning path) (+1)	Hand-made questionnaires - (motivation and engagement) (+1)	No	No	No	4
older adults (age=79.2)	Specific domain Memory game - 1 task	Duration: 2 weeks Frequency: 10 min per day Location : Home (+2)	Yes (learning path and self-selected dosage) (+1)	Hand-made questionnaires - (motivation and engagement) (+1)	No	No	No	4
a adults with dementia	Multi-domain D-care (attention and concentration, executive functions, language and mem- ory skills) - 4 tasks	Duration : 1 month Frequency : ND Location : ND	Yes (learning path) (+1)	No	No	No	No	1
	older adults (age=79.2) older adults (age=79.2)	PopulationContentolder adults (age=79.2)Specific domain Memory game - 1 taskolder adults (age=79.2)Specific domain Memory game - 1 taskolder adults (age=79.2)Specific domain Memory game - 1 taskadults with dementiaMulti-domain D-care (attention and concentration, executive functions, language and mem-	PopulationContentDosageolder adultsSpecific domain (age=79.2)Duration: 2 weeksolder adultsSpecific domain (age=79.2)Duration: 2 weeksolder adultsMemory game - 1 taskFrequency: 10 min per day Location : Home (+2)older adultsSpecific domain (age=79.2)Duration: 2 weeks Frequency: 10 min per day Location : Home (+2)older adultsSpecific domain Memory game - 1 taskDuration: 2 weeks Frequency: 10 min per day Location : Home (+2)older adults withMulti-domain D-care (attention and concentration, executive functions, language and mem-Duration : 1 month	PopulationContentDosageLocation and training performance measuresolder adultsSpecific domain (age=79.2)Duration: 2 weeks Memory game - 1 taskDuration: 2 weeks Frequency: 10 min per day Location : Home (+2)Yes (learning path) (+1)older adultsSpecific domain taskDuration: 2 weeks Frequency: 10 min per day Location : Home (+2)Yes (learning path) (+1)older adultsSpecific domain taskDuration: 2 weeks Frequency: 10 min per day Location : Home (+2)Yes (learning path and self-selected dosage) (+1)adultsMulti-domain D-care (attention and concentration, executive functions, language and mem-Duration: 1 month Frequency: ND Location : NDYes (learning path) (+1)	PopulationContentDosageLocation and training performance measuresPost and intra training subjec- tive experienceolder adults (age=79.2)Specific domain taskDuration: 2 weeks Frequency: 10 min per day Location : Home (+2)Yes (learning path) (+1)Hand-made questionnaires - (motivation and engagement) (+1)older adults (age=79.2)Specific domain Memory game - 1 taskDuration: 2 weeks Frequency: 10 min per day Location : Home (+2)Yes (learning path and self-selectedHand-made questionnaires - (motivation and engagement) (+1)older adults (age=79.2)Specific domain Memory game - 1 taskDuration: 2 weeks Frequency: 10 min per day Location : Home (+2)Yes (learning path and self-selectedHand-made questionnaires - (motivation and engagement) (+1)adults dementiaMulti-domain D-care (attention and concentration, executive functions, language and mem-Duration: 1 month Frequency: NDYes (learning path) (+1)No	CT featuresWithin - CT measurementsCT ePopulationContentDosageLocationPost and intra training subjec- performance measuresPre- training subjec- post tive experiencepost oodolder adults (age=79.2)Specific domain taskDuration: 2 weeks per day Location : Home (+2)Yes (learning path) (+1)Hand-made questionnaires - (motivation and engagement) (+1)Noolder adults (age=79.2)Specific domain memory game - 1 taskDuration: 2 weeks per day Location : Home (+2)Yes (learning path and duestionnaires - (motivation and engagement) (+1)Noolder adults (age=79.2)Specific domain Memory game - 1 taskDuration: 2 weeks Frequency: 10 min per day Location : Home (+2)Yes (learning path and dusage) (+1)Noolder adults (age=79.2)Multi-domain Duration : 1 month D-care (attention and concentration, executive functions, language and mem-Duration : 1 month Frequency: ND path) (+1)No	CT feturesWithin - CT measurementsCT effectiveness assessPopulationContentDosageLocation and training performance measuresPost and intra training subjec- tive experience oonPre- far and every- pari- day life transfer sonCognitive Mea- surement (near, tive experience oonolder adultsSpecific domain taskDuration: 2 weeks per day Location : Home (+2)Yes (learning path) (+1)Hand-made engagement) (+1)NoNoolder adultsSpecific domain taskDuration: 2 weeks per day Location : Home (+2)Yes (learning path and questionnaires - (motivation and engagement) (+1)NoNoolder adultsSpecific domain taskDuration: 2 weeks per day Location : Home (+2)Yes (learning path and questionnaires - self-selected (motivation and taskNoNoolder adultsSpecific domain per day Location : Home (+2)Duration: 1 month (+2)Yes (learning path) (+1)NoNoadults with dementiaMulti-domain D-care (attention and concentration, executive functions, language and mem-Duration : 1 month Frequency : ND Location : NDYes (learning path) (+1)NoNo	CT fexturesWithin - CT measurementsCT effectiveness assessmentPopulationContentDosageLocation and training performance measuresPost and intra training subjec- tive experiencePre- post com- far and every- day life transfer sonCognitive Mea- surement (near, upFollow- upolder adultsSpecific domain Memory game - 1 taskDuration: 2 weeks Per day Location : Home (+2)Yes (learning path (+1)Hand-made questionnaires - (motivation and engagement) (+1)NoNoNoolder adultsSpecific domain taskDuration: 2 weeks Per day Location : Home (+2)Yes (learning path and self-selected (motivation and engagement) (+1)NoNoNoolder adultsSpecific domain taskDuration: 2 weeks Prequency: 10 min per day Location : Home (+2)Yes (learning path and engagement) (+1)Hand-made questionnaires - (motivation and engagement) (+1)NoNoNoadults with dementiaMulti-domain D-care (attention and concentration, executive functions, language and mem-Duration: 1 month Prequency: ND Location : NDYes (learning path (+1)NoNoNoi adults with dementiaMulti-domain D-care (attention and concentration, executive functions, language and mem-Duration: 1 month Prequency: ND Location : NDYes (learning path (+1)NoNoNoNoNoNoNoNoNoNoNoNo

		CT fea	tures	Within - CT	measurements	СТ е	effectiveness assess	ment	Note
Study	Population	Content	Dosage	Location	Post and intra	Pre-	Cognitive Mea-	Follow-	Max
				and training	training subjec-	post	surement (near,	up	= 11
				performance	tive experience	com-	far and every-		
				measures		pari-	day life transfer		
						son	(NFT))		
Shen and	children	Multi-domain	Duration: 2 weeks	No	No	Yes	NFT: Wechsler	No	5
Xu (2021)	(age=10 to	CogDaily (speed,	Frequency: about			(+1)	Memory Scale		
	11)	memory, attention,	15 min per day				(processing speed		
		flexibility, logic	Location: Labora-				and memory)		
		training) - 17 tasks	tory (+2)				(+2)		
Sandeep	Young adults	Specific domain	Duration : 8-10	NA	NA	NA	NA	NA	NA
et al.	(age=19.87)	N-back training (days						
(2020)		"Tapback", "Recall"	Frequency: 16 to 20						
(Data		and "Recollect the	sessions of 20 min						
collec-		study") - 3 tasks	with 2 sessions per						
tion)			day including a 10						
			min break between						
			sequential sessions						
			Location: Home						
ND = Not	Documented ; NA	A = Not Applicable; NA	B = Neuropsychologica	al Assessment Ba	ttery		Contin	ued on ne	xt pag

		CT fea	atures	Within - CT	measurements	СТ е	effectiveness assess	ment	Note
Study	Population	Content	Dosage	Location	Post and intra	Pre-	Cognitive Mea-	Follow-	Max
				and training	training subjec-	post	surement (near,	up	= 11
				performance	tive experience	com-	far and every-		
				measures		pari-	day life transfer		
						son	(NFT))		
Sandeep	Young adults	Specific domain	Duration : 8-10	NA	NA	NA	NA	NA	NA
et al.	(age=19.79)	N-back training (days						
(2020)		"Tapback", "Recall"	Frequency : 16 to						
(Data		and "Recollect the	20 sessions of 20						
collec-		study") - 3 tasks	min with 2 ses-						
tion)			sions per day in-						
			cluding a 10 min						
			break between se-						
			quential sessions						
			Location: Home						
Wilms	young adult	Specific domain	Duration: 3 weeks	Yes (learning	No	No	No	No	3
(2011)	with ABI	VisATT (letter span	Frequency: 30 min	path) (+1)	110	110		110	
(2011)	(age=53)	and vision detection	session per day						
	(age=33)	speed) - 1 task	Location: Home						
		speed) - 1 task							
			(+2)						

			A
\mathbf{ss}	ment	Note	SAS
-	Follow-	Max	TEN
,	up	= 11	MAC
-			FIC
r			RE
			VII
-	No	5	WE
-			OF
-			E
			DIV
)			/ID
			A SYSTEMATIC REVIEW OF INDIVIDUALIZED COGNITIVE TRAINING
			IZI
			ED
			CO
-	Yes -	F	GN
-		5	ITT
	only		VE
5	for		ΤF
)	near		AI
)	effect		
	(trained		NG

		CT fea	tures	Within - CT	measurements	CT effectiveness assessment			Note
Study	Population	Content	Dosage	Location	Post and intra	Pre-	Cognitive Mea-	Follow-	Max
				and training	training subjec-	post	surement (near,	up	= 11
				performance	tive experience	com-	far and every-		
				measures		pari-	day life transfer		
						son	(NFT))		
Solana et	adults with	Multi-domain	Duration : 4 to 7	Yes (learning	No	Yes	NFT: Standard-	No	5
al. (2014)	cognitive de-	Guttman Neuro	months	path compari-		(+1)	ized NAB (atten-		
	cline (ABI)	Personal Trainer	Frequency : 2- 3	son) (+1)			tion, memory, ex-		
		(GNPT, PRE-	sessions of 1 hour				ecutive functions)		
		VIRNEC 2) (at-	per week with a				- source ND (+1)		
		tention, memory,	number of total						
		executive functions)	session of 60						
		- 95 tasks	Location: Home						
			(+2)						
Zini et al.	young adults	Specific domain	Duration : ND	Yes (learning	No	Yes	NFT: PASAT	Yes -	5
(2022)		MS-rehab: (alter-	Frequency: 20	path) (+1)		(+1)	(processing	only	
		nating attention and	types of exercise				speed, working	for	
		working memory) - 1	per session				memory, sus-	near	
		task	Location: Home				tained attention)	effect	
			(+1)				(+2)	(trained	
								task)	
ND = Not	Documented ; NA	A = Not Applicable; NA	B = Neuropsychologica	al Assessment Ba	ttery		Contin	ued on ne	xt page

Table 3: continued	from	previous	page
--------------------	------	----------	------

		CT fea	tures	Within - CT	measurements	CT e	effectiveness assess	ment	Note
Study	Population	Content	Dosage	Location	Post and intra	Pre-	Cognitive Mea-	Follow-	Max
				and training	training subjec-	post	surement (near,	up	= 11
				performance	tive experience	com-	far and every-		
				measures		pari-	day life transfer		
						son	(NFT))		
Zebda et	young adults	Specific domain	Duration : 1 day	No	Handmade	No	No	No	3
al. (2022)		cooking game (vi-	Frequency : 45 min-		questionnaires				
		sual attention, work-	utes,		- user engage-				
		ing memory) - 1 task	Location : Labora-		ment (semi-				
			tory, (+2)		structured				
					interview about				
					perceived differ-				
					ences between				
					conditions, like-				
					ability, positive				
					and negative				
					aspects) (+1)				
Eun et al.	older adults	Multi-domain	Duration: 8 weeks	Yes (intra-	Hand-made	Yes	No	No	4
(2022)	(60 to 80 and	4 modules (attention,	Frequency: no limit	training	questionnaires	(+1)			
	over)	logic, response time	and ND	performance)	- satisfaction				
	,	and memory) - 6	Location : Labora-	(+1)	(engagement,				
		tasks	tory (+1)		fun, subjective				
					performance)				
					(+1)				
ND = Not	Documented : NA	A = Not Applicable; NA	B = Neuropsychologica	al Assessment Ba	tterv	1	Contin	ued on ne	xt pag

	AS
ote	YST
ax	ΓEI
11	MА
	TIC
	ATIC REV
	ΈV
	VIEV
ł	V OF INDIVIDUALIZ
	Ę
	DI
	VII
	'nDC
	ALI
	[ZE
	ZED (
	CO
) COGNITIN
age	TIV
	~
	Ц Ц
	'E TRAININ
	Í
	\mathcal{G}

	CT features V		Within - CT	measurements	СТ е	Note			
Study	Population	Content	Dosage	Location	Post and intra	Pre-	Cognitive Mea-	Follow-	Max
				and training	training subjec-	post	surement (near,	up	= 11
				performance	tive experience	com-	far and every-		
				measures		pari-	day life transfer		
						son	(NFT))		
Tsiakas et	young (under-	Specific domain	Duration: ND	NA	NA	NA	NA	NA	NA
al. (2018)	graduate and	NIH Toolbox Cog-	Frequency: Data						
	graduate stu-	nition Battery	collection - 20 min-						
	dents)	(Working Memory	utes (including a						
		test with socially as-	post session user						
		sistive robots-based	survey)						
		approaches) - 1 task	Location: Labora-						
			tory						
ND = Not	Documented ; NA	A = Not Applicable; NA	B = Neuropsychologica	al Assessment Ba	ttery		Contin	ued on ne	xt page

		CT fea	Within - CT	Within - CT measurements CT effective				Not	
Study	Population	Content	Dosage	Location	Post and intra	Pre-	Cognitive Mea-	Follow-	Maz
				and training	training subjec-	post	surement (near,	up	= 1
				performance	tive experience	com-	far and every-		
				measures		pari-	day life transfer		
						son	(NFT))		
Book et	Mild Cogni-	Multi-domain	Study protocol:	No	Standardized	No	No	No	NA
al. (2022)	tive Impair-	MAKSCog (at-	Duration : 6		questionnaire				
(Study	ment (MCI)	tention, executive	months and open		- User En-				
protocol)		function, perceptual-	phase in which		gagement				
		motor, executive	participants can		questionnaire				
		functions, perceptual	freely continue to		(attractiveness,				
		motor, language) -	use the CCTs		perspicuity,				
		10 tasks	Frequency : at least		efficiency, de-				
			30 min per day, 3		pendability,				
			days a week		stimulation				
			Location : Home		and novelty				
					of software),				
					Hand-made				
					questionnaire of				
					usability				
ND = Not	Documented ; NA	A = Not Applicable; NA	B = Neuropsychologica	al Assessment Ba	ttery		Contin	ued on ne	xt pa

		CT fea	Within - CT	measurements	СТ е	CT effectiveness assessment			
Study	Population	Content	Dosage	Location	Post and intra	Pre-	Cognitive Mea-	Follow-	Max
				and training	training subjec-	post	surement (near,	up	= 11
				performance	tive experience	com-	far and every-		
				measures		pari-	day life transfer		
						son	(NFT))		
Singh et	older adults	Multi-domain	Duration : first pe-	Data collec-	Data collection	NA	NA	NA	NA
al. (2022)	mean age 72.6	The Mind Fron-	riod of 12 weeks (5	tion - Yes	- Hand-made				
		tiers cognitive	days out of 7) and	(learning	questionnaires				
		training (Working	second period of 6	path)	- (technical				
		memory updating,	weeks		competence,				
		switching, dual N	Frequency : Data		subjective				
		Back, TowerOfLon-	collection - 45 min-		cognition, per-				
		don, PipeMania,	utes a day for phase		ceived benefits)				
		FigureWeights Visu-	1, no limit for phase						
		alSpatial) - 7 tasks	2						
			Location: Home						
ND = Not	Documented ; NA	A = Not Applicable; NA	B = Neuropsychologica	al Assessment Ba	ttery				

Results

Descriptive results

The systematic review processed seventeen papers including nineteen studies (12 in journals and 7 in proceedings articles) that have been published from 2011 to 2022 (Table 2). Almost 70% (n=13) of included papers were published during the last three years demonstrating the relatively low maturity of the field. Six studies are not empirical in nature and provide from either a study protocol (n=2, Fermé et al. (2020) and Book et al. (2022)) or a feasibility study (formal validation) evaluating new methods on existing datasets (n=4, Sandeep et al. (2020), Singh et al. (2022) and Tsiakas et al. (2018)). According to the SIGN methodology for study design (Harbour and Miller (2001)), eleven used a controlled trial (n=8 non-randomised controlled trial and n=3 Individual randomized controlled trial) and two proposed either a case study (Wilms (2011)) or a non-comparative study (Eun et al. (2022)). All the controlled trials included an active control group, either using a between-subject or within-subject design. During the intervention, the participants engaged in the same training as the intervention group, but without any adaptive procedure. It is noteworthy that none of the studies included passive control conditions where no intervention was implemented. Among the total of nineteen studies, approximately 70% (n=13) aimed to assess CT with non-clinical samples, while the remaining 30% (n=6) had a rehabilitative objective and investigated clinical samples. When assessing the research conducted on actual populations, the average sample size was 85, and the median sample size was 20. Nevertheless, within the three studies with the largest participant pools, (García-Rudolph and Gibert (2014)) presented two cohorts consisting of n=123 and n=327individuals. Notably, the individualized CT was exclusively examined in a subgroup of n=10participants within the treatment condition. Factoring in this information, the mean sample size adjusted to 60, with the median sample size reduced to 10.

Q1 & Q2. What Type of AI Techniques have been used in the field of computerized CT? What are the Subject/Domains of CT for which adaptive techniques have been designed?



Main results:

- A quarter of the included strategies employed a macro-adaptive approach, all of which were for multi-domain cognitive training.
- The majority of papers presented micro-adaptive procedures, either for predicting the next optimal learning activity directly or for extracting patterns to inform optimal pedagogical decisions.
- Half of the micro-adaptive procedures targeted a single, cross-cutting cognitive function, while the remaining half employed a multi-domain approach.

Among the nineteen papers examined, only 26% of them (n=5) put forth the utilization of a macro-adaptive procedure to customize the intervention. For example, (García-Rudolph and Gibert (2014)) aimed to improve the understanding of optimal learning objectives. Specifically they used visual annotated plans and decision trees techniques to identify the range of difficulty known as the "neurorehabilitation range" (NRR). Other approaches suggested tailoring the entire curriculum in advance through a recommendation system that leveraged participant similarities (Xu et al. (2018)) or by employing clustering techniques to identify cognitive profiles (Shen and Xu (2021)). Another proposal involved directly customizing the visual content of cognitive activities by utilizing automatic extraction of relevant images from daily visual logs (Xu et al. (2018)).

The 74% (n=14) of remaining papers used a micro-adaptive approach with different strategies. These studies can be broadly categorized into two groups. The first category encompasses eight studies that primarily concentrated on directly predicting the next optimal activity by tailoring the difficulty level or the game content. Reinforcement learning methods were commonly used, with three different algorithms employed: Q-learning (n=4), Bucket brigade (n=3), and Actor-critic (n=1). Additionally, Eun et al. (2022) proposed a method utilizing deep

learning, particularly Long Short-Term Memory (LSTM). The second category comprises six intelligent methods designed to extract valuable information from collected data, facilitating the generation of optimal pedagogical decisions. In all studies within this category, the choice of the next activity is based on expert hand-designed heuristics or algorithms. It is worth noting that among the studies in this category, four of them are feasibility studies without evaluating a real population. One approach aims to predict participants' performance on the next activities based on their previous trajectory. For this purpose, (Sandeep et al. (2020)) proposed Bayesian techniques such as hidden Markov models and Kalman filters, as well as deep learning utilizing LSTM. Another strategy involved employing machine learning techniques, specifically logistic regression, to predict participant performance (Book et al. (2022)). In addition, (Singh et al. (2022)) utilized deep learning algorithms (LSTM and CNN) directly to infer the probability of dropout in the next activities. Finally, (Reidy et al. (2020)) suggested using deep learning techniques to extract useful information from EMG data.

As demonstrated by figure 3, half of the studies (n=10) adopted a multiple cognitive domain approach for designing the CT. Among the nine studies focusing on single domain; the targeted functions were attention (Wilms (2011)) or working memory (Sandeep et al. (2020), Zini et al. (2022)), i.e., cognitive functions that are seen as cross-cutting to many other cognitive functions or activities, and are therefore expected in a CT to improve a large number of cognitive domains. It is noteworthy that studies using specific domain training used mostly a micro-adaptive approach with RL techniques. Consequently, these observations indicate that micro-adaptive strategies are preferred for the single cognitive domain CTs while macro-adaptive strategies are preferred for CTs with multiple cognitive domains.

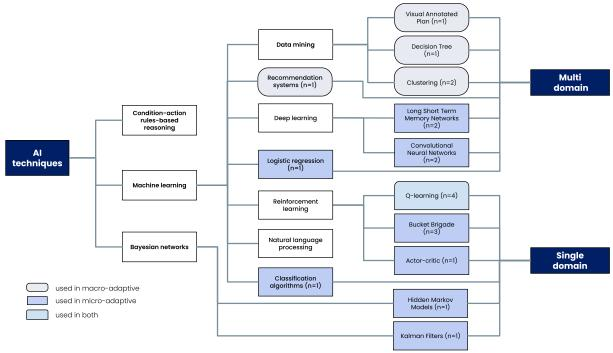


Figure 3

Distribution of AI techniques depending on type of CT studied (multi or single domain)

Q3. What populations are targeted and what are the characteristics of the CT design?

 \mathbf{O}

Main results:

- The majority of studies involved non-clinical adult populations.
- Experimental designs varied widely, with many conducted remotely, and no clear patterns emerged regarding intervention duration, frequency, or assessment strategies.

Among the thirteen studies with non clinical samples, twelve of them included adults (n=7 with older adults and n=5 with young adults) for whom specific domain CTs (n=7) were performed rather than multiple-domain ones (n=4). The only study including children performed a multiple-domains CT (Table 3). Among the six studies with a rehabilitative purpose, three of them included young adults with acquired brain injury (ABI) or traumatic brain injuries (TBI), two of them involved older adults with dementia or mild cognitive impairment (MCI). For these

two types of clinical samples, the multiple-cognitive domains approach has been widely used (80%, n=4). The remaining study (Fermé et al. (2020)) proposed a general framework that is agnostic to a specific population. Taken together, the selected studies mirrors well the two distinct literature, where CTs are often single-domain by targeting a cross-cutting function (attention, working memory) (e.g., Harvey et al. (2018)), and cognitive rehabilitation programs are rather multiple-domains, as this intervention design has been shown to be more clinically effective than single domain interventions (e.g., Cicerone et al. (2019), Nguyen, Murphy, and Andrews (2019)). In relation to the CT settings outlined in Table 3, the majority of interventions were carried out remotely at participants' homes (n=9), while others took place in laboratory settings (n=4), and information was not provided for (n=2) cases. The time duration of the CT varied significantly, ranging from lengthy periods of seven months to brief sessions of only thirty minutes. However, the most commonly reported duration was two weeks (n=4), and in some studies, information regarding the duration was not available (n=4). Among the studies that documented the CT dose (n=10), there was substantial variation observed, with session duration ranging from five minutes to one hour per day. Cumulative sessions encompassed a wide range, from 30 minutes (n=1) to over 600 minutes (n=3), often with intermediate duration averaging around 140 to 215 minutes or 2 hours and 30 minutes to 3 hours and 30 minutes (n=5). A total of 48% of the studies (n=9)intended to document the training effect throughout the experiment using objective measures of performance or participants' subjective experiences related to the intervention. Regarding the assessment of participants' subjective experiences (n=8), the majority of studies (n=6) relied on manual evaluations (non standardized measurements). The subjective evaluations were related to several dimensions such as engagement, game preferences, motivation or perceived difficulty. In

(n=6) studies, pre- and post-intervention comparisons of cognitive performance were conducted.

Q4. How effective are they in empirical CT studies? What effects are reported (NFT and everyday life transfer effects)? Are the effects dependent on the CT design (content, dose, location) and the targeted sample?

Main results:

- In one study, no distinctions were found between groups in pre-post assessments, highlighting that an automated individualized procedure exhibited equivalent efficacy to a manual approach.
- Two studies exhibited more substantial cognitive enhancements in post-test measurements, specifically in near-transfer measures.
- Several studies utilized non-comparative or cross-over designs, making it challenging to differentiate the training's impact in pre-post assessments.
- Five studies exhibited varying learning trajectories through intra-training measures, while six showed subjective differences in motivation, engagement, and play frequency between individualized and control groups.

Multiple dimensions were considered to present the effectiveness of empirical CT studies. Firstly, out of the seven studies that aimed to evaluate the progression of cognitive performance using pre-post assessments, three interventions (Eun et al. (2022); Reidy et al. (2020); Xu et al. (2018)) employed either a crossover or a non comparative design, making it challenging to distinguish the impact of the control procedure from the individualized approach on cognitive performance. In the other hand, no significant differences in cognitive enhancement were found between the intervention and control groups in Solana et al. (2014), indicating that the automated procedure's effectiveness matches that of the manual approach across a comprehensive neuropsychological assessment battery. Futhermore, by ensuring group homogeneity during the pre-test, both Shen and Xu (2021) and Zini et al. (2022) demonstrated that the personalized approach resulted in more pronounced cognitive changes concerning measures of near transfer. Zini et al. (2022) also conducted a follow-up evaluation on the trained task but were not able to see any difference in performance between groups. Furthermore, García-Rudolph and Gibert (2014) observed a significant improvement of performance for a small subset of participants treated with an optimal difficulty level. It is noteworthy that the 3 interventions showing significant changes were all using different CT programs (multi and single domain, different dosage, laboratory and at home based, population of healthy young adults, children and ABI patients...) and different cognitive evaluations.

Another aspect leveraged to assess the impact of the proposed intervention was to observe quantitative intra-training measures. First, two studies (Rathnayaka et al. (2021), Wilms (2011)), presented an increase in the performance on the trained task as a proxy for cognitive evolution. Then other authors showed how the individualized procedures affected the learning path proposed. Kitakoshi et al. (2015, 2020); Solana et al. (2014) performed a comparative analysis of the learning trajectories of the non-adaptive control group and the treatment group, revealing notable differences in the patterns of learning. Moreover, analysis of quantitative intra-training observations revealed differences in the schedule of activity proposed: Xu et al. (2018) showed a significant increase in the self-management of playing frequency with the individualized game compared to the non personalized but no significant difference in intensity (average sessions length). Additionally, Zini et al. (2022) demonstrated a significant disparity in the number of episodes played, indicating that the individualized procedure facilitated greater cognitive improvement in a shorter period of time.

To gain insights into the impact of the intervention, subjective measures were also employed. Firstly, Reidy et al. (2020) utilized the Game Experience Questionnaire (IJsselsteijn, de Kort, and Poels (2013)) demonstrating that the individualized procedure positively influenced the participants' sense of competence. The intervention also led to a better-suited level of difficulty, as evidenced by an increase in flow and a decrease in the feeling of challenge. Then Eun et al. (2022) showcased various positive impacts of individualized CT. Participants reported an improvement in subjective health condition and overall quality of life. Moreover, there was a reduction in certain items of the Geriatric Depression Scale Short Form (GDSSF-K, Lesher and Berryhill (1994)) and a positive change in the Mini-Mental State Examination (MMSE, Tombaugh and McIntyre (1992)). It is worth noting that these results were not compared with an active control trial. Additionally, three other studies utilized custom-made questionnaires to assess subjective performance. Xu et al. (2018) found that participants using the individualized procedure experienced higher enjoyment, which was further substantiated by qualitative feedback obtained through interviews. Kitakoshi et al. (2015) revealed that the individualized intervention fostered greater motivation to use the system and maintained a suitable difficulty level. Furthermore, Zebda et al. (2022) interviews indicated that the individualized procedure was perceived as more stimulating and engaging.

Q5. What Type of Validation have been conducted for these new generations of computerized CT?

\bigcirc

Main results:

- In accordance with SIGN ratings, two studies were rated as (++), five as (+), four as (-), and eight as (- -).
- The mean score on the customized scale was 4.1 out of 11.
- Increased scores on the customized scale corresponded to higher ratings on the SIGN rating scale.

Based on the SIGN rating, it was found that out of the nineteen studies examined, only 2 received the highest score (++) (Shen and Xu (2021), Zini et al. (2022)). Five studies received an acceptable score (+). Within this group, two randomized controlled trials (García-Rudolph and Gibert (2014), Solana et al. (2014)) focused on clinical samples, and the reason for not receiving a (++) grade was due to issues related to participant randomization and blinding. The remaining three studies (Xu et al. (2018), Reidy et al. (2020), Kitakoshi et al. (2015)) received a (+) grade primarily because of their implementation of a crossover design.

Among the 19 studies, four studies received a (-) score. Two of these studies (Kitakoshi et al. (2020)) utilized a crossover design but lacked important information in their reports (see Appendix A), while the other two studies (Wilms (2011), Zebda et al. (2022)) did not include any control group. Additionally, eight studies received a (- -) score. Six of these studies were either proposing a study protocol or conducting a feasibility study. The remaining two interventions (Rathnayaka et al. (2021), Eun et al. (2022)) were assigned a (- -) score due to the absence of a

control group and a lack of important information (see Appendix A).

Studies that obtained a (++) score achieved an average score of 5 on the customized scale, while studies with a (+) score had an average score of 4.8. For studies receiving a (-) score, the average score was 3.5, and for studies with a (-) score, the average score was 2.5 (whenever applicable). These findings emphasize a noticeable correlation between risk evaluations and the number of standards fulfilled in CT research. Furthermore, the results demonstrate that the majority of studies (n=12) did not meet the acceptable criterion of the SIGN methodology (+), and none of the studies fulfilled all the standards outlined by the customized scale. The average score across all studies was 4.1.

Table 4

Risks of bias, proof level rating and authors conclusions.

Study	How	well	Is the over-	Note on	Summarise the authors' conclusions. Add any comments on your own
	was	\mathbf{the}	all effect	the custom	assessment of the study, and the extent to which it answers your question
	study	done	due to the	scale	and mention any areas of uncertainty raised above.
	to min	imize	study inter-		
	bias?		vention?		
García-	+		No	2	The authors introduced two methods for identifying neurorehabilitation (NRR) in
Rudolph					patient samples. Both methods prioritize difficulty level and dosage to enhance reha-
and Gib-					bilitation effects. Clinical validation on a limited sample $(n=10)$ favors the sectorized
ert (2014)					annotated plan strategy for optimal difficulty targeting.
Fermé et			Not applica-	Not applica-	The authors proposed a framework to personalize the treatment of a cognitive reha-
al. (2020)			ble	ble	bilitation tool. Their framework involves determining participants' cognitive profiles
					and employing a belief revision system for continuous cognitive level updates. This
					strategy aims to sustain an ideal difficulty level and motivation, yielding optimal re-
					habilitation outcomes.
	1				Continued on next page

Study	How well	Is the over-	Note on	Summarise the authors' work and conclusions. Add any comments on
	was the	all effect	the custom	your own assessment of the study, and the extent to which it answers
	study done	due to the	scale	your question and mention any areas of uncertainty raised above.
	to minimize	study inter-		
	bias?	vention?		
Xu et al.	+	Yes	7	The authors proposed an individualized serious game for cognitive training by em-
(2018)				ploying a daily life recording strategy and intelligent techniques to incorporate visual
				lifelogs into training. The results indicate moderate effects on user adherence (signifi-
				cant difference in playing frequency on a Wilocoxon signed-rank test, p=0.049, Hedge
				g=0.39) and engagement (significant difference on paired t-test, $t(25) = 3.410$,p =
				0.001) in favor of the personalized strategy. However, cognitive improvements were
				not observed (p=0.691) (paired t-test, $t(25)=-0.5$, p=0.691). While this marks a
				promising step towards optimal content individualization, the crossover design pre-
				vents efficacy assessment for cognitive improvement.
Reidy et	+	Yes	6	The authors proposed a VR based CT and used intelligent strategies to automatically
al. (2020)				extract and classify affects from EMG data. Qualitative feedback analysis suggests
				that the individualized condition enhances feelings of competency and appropriate
				challenge. However, the study's limited sample size and crossover design preclude
				assessing cognitive improvement efficacy.
				Continued on next page

Table 4 – continued from previous page

Study	How well	Is the over-	Note on	Summarise the authors' work and conclusions. Add any comments on
	was the	all effect	the custom	your own assessment of the study, and the extent to which it answers
	study done	due to the	scale	your question and mention any areas of uncertainty raised above.
	to minimize	study inter-		
	bias?	vention?		
Kitakoshi	+	No	4	The authors assessed the impact of a difficulty adjustment reinforcement learning
et al.				algorithm (DA) and a break offering system (DABO). revealed higher enjoyment in
(2015)				the control condition and greater motivation in the DABO condition. Questionnaires
				indicated the DA algorithm offered suitable difficulty for most participants. Learning
				path analysis indicated appropriate difficulty levels in the DA condition. Nonetheless,
				the study's small sample size and crossover design hindered efficacy assessment for
				cognitive improvement.
Kitakoshi	-	No	4	The authors proposed a personalized CT of memory through reinforcement learning.
et al.				A preliminary study assessing the impact of 2 structures of the activity space (9 dif-
(2020)				ficulty vs 13 difficulty levels) favored a lower number of difficulty levels. Interviews
				revealed inter-subject variability in optimal activity space perception, suggesting fur-
				ther investigation (study 2 below).
Kitakoshi	-	No	4	The authors proposed individualized memory CT through reinforcement learning,
et al.				comparing low-number (9) and high-number (13) difficulty level activity structures.
(2020)				Questionnaire analysis indicated that the high-number condition required less effort
				and allowed longer play sessions. Learning path and success rate analysis indicated
				high-number difficulty levels was better suited for difficulty adjustment algorithms.
				However, limited sample size and crossover design impeded assessing cognitive im-
				provement efficacy.
	1		1	Continued on next page

Table 4 – continued from previous page

Study	How well	Is the over-	Note on	Summarise the authors' work and conclusions. Add any comments on
	was the	all effect	the custom	your own assessment of the study, and the extent to which it answers
	study done	due to the	scale	your question and mention any areas of uncertainty raised above.
	to minimize	study inter-		
	bias?	vention?		
Rathnayaka		No	1	The authors proposed an individualized cognitive rehabilitation based on a reinforce-
et al.				ment learning algorithm (Q-learning). The intervention group exhibited performance
(2021)				improvement across all proposed cognitive activities. Notably, the study lacks infor-
				mation about cognitive performance, subjective questionnaires, or inter-group com-
				parisons.
Shen and	++	Yes	5	The authors proposed a recommendation algorithm for personalized cognitive train-
Xu (2021)				ing. Pre-test comparisons in cognitive performance showed no difference between
				groups (independent t-test, $t(15)=1.4$, $p>0.05$ for processing speed and $t(15)=-1.02$,
				p=0.32 for memory quotient). Post-test cognitive performance analysis revealed im-
				provements only for the intervention group in processing speed (paired sampled t-test,
				t(15)=-2.62, p=0.02) and in memory quotient ($t(15)=-2.60$, p=0.02).
Sandeep		Not applica-	Not applica-	The authors aimed to compare machine learning algorithms (Hidden Markov Models
et al.		ble	ble	(HMM), Kalman filter (KF), and Long Short Term Memory (LSTM)) for predicting
(2020)				participant skill levels. Using data from a cognitive training intervention with the
				Recall game, history-driven HMM demonstrated better fit than HMM with a universal
				transition matrix (RMSE=5.6%). Both HMM-based models effectively predicted skill
				levels. KF and LSTM estimated performance and skill levels but with weaker accuracy
				(RMSE= 18.83% and 9.34% respectively).
		1	1	Continued on next page
				10

Table 4 – continued from previous page

49

Study	How well was the study done to minimize bias?	Is the over- all effect due to the study inter- vention?	Note on the custom scale	Summarise the authors' work and conclusions. Add any comments on your own assessment of the study, and the extent to which it answers your question and mention any areas of uncertainty raised above.
Sandeep et al. (2020)		Not applica- ble	Not applica- ble	The authors aimed to compare machine learning algorithms (HMM, KF, and LSTM) for predicting participant skill levels. The dataset included diverse learning trajectories from a Recollect cognitive training intervention. HMM with a universal transition matrix displayed better fit (test RMSE=12.54%) than history-driven HMM. Both HMM-based models effectively predicted skill levels. Study results differed from Study 1, revealing sensitivity to algorithm choice during initial data generation (difficulty adjustment procedure during initial intervention). KF and LSTM estimated performance and skill levels with less accuracy (RMSE=31.52% and 18.77% respectively).
Wilms (2011)	-	No	3	The author introduced a difficulty-adjusting reinforcement learning algorithm (actor- critic) for cognitive training. While the algorithm adapted difficulty levels, the study design precluded drawing conclusions about the approach's effectiveness.
Solana et al. (2014)	+	Yes	5	The authors presented a clustering-recommendation strategy for individualized cog- nitive rehabilitation sequences. Comparisons of selected tasks and difficulty levels chosen by the intelligent strategy and the manual planning showed significant differ- ences ($p<0.001$). No cognitive improvement disparities were observed between the two planning methods ($p=0.34$).
		1	1	Continued on next page

Table 4 – continued from previous page

50

Study	How well	Is the over-	Note on	Summarise the authors' work and conclusions. Add any comments on
	was the	all effect	the custom	your own assessment of the study, and the extent to which it answers
	study done	due to the	scale	your question and mention any areas of uncertainty raised above.
	to minimize	study inter-		
	bias?	vention?		
Zini et al.	++	Yes	5	A reinforcement learning algorithm (SARSA) was proposed for individualized cog-
(2022)				nitive training. Results showed that participants started with homogeneous pre-test
				scores (2 tailed Ttest, $\mathbf{p}=0.42)$ and both groups improved after training (2-tailed
				paired T-test, $p = 1.7$ 105 for group intervention and $p = 0.02$ for group control).
				Intervention participants using the RL algorithm showed greater cognitive improve-
				ment than control group (2-tailed T-test, $p = 4104$). Learning trajectories indicated
				no significant success rate differences (2-tailed T-test, $p = 0.56$). On all trained tasks,
				the intervention group completed fewer activities on average than the control group.
				Follow-up evaluations demonstrated no between-group performance differences (task
				1: p=0.33, task 2: p=0.06). An additional experiment with a modified RL algorithm
				(fine-tuned policy) showed no cognitive improvement differences but required fewer
				activities.
Zebda et	-	No	3	The authors proposed individualized cognitive training via robot interactions using
al. (2022)			-	reinforcement learning (Q-learning). Multiple case studies highlighted participants'
(_0)				successful identification of the adaptive condition, with semi-structured interviews
				emphasizing participant enjoyment.
				Continued on next page

Table 4 – continued from previous page

Study	How well	Is the over-	Note on	Summarise the authors' work and conclusions. Add any comments on
	was the	all effect	the custom	your own assessment of the study, and the extent to which it answers
	study done	due to the	scale	your question and mention any areas of uncertainty raised above.
	to minimize	study inter-		
	bias?	vention?		
Eun et al.		No	4	This study introduced individualized cognitive training based on participant skill
(2022)				levels, utilizing a LSTM model for dynamic difficulty adjustment. The intervention
				group exhibited improved quality of life, certain geriatric depression test components,
				and mini-mental status examination results. Pre-post cognitive performance compar-
				ison showed significant improvement in all cognitive activities (except one) (repeated
				measure ANOVA, t= 2.76 p= 0.006 for memory training, t= 5.94 , p= 0.00 for vision
				adaptation, $t=10.4$, $p=0,000$ for icon training, $t=5.423$ $p=0.000$ for graph training).
				The study design did not allow for separating the personalized procedure's impact
				from the training program itself.
Tsiakas et		Not applica-	Not applica-	The authors introduced socially assistive robots for cognitive training (CT), which
al. (2018)		ble	ble	tailor learning by monitoring task engagement and performance. Their approach
				involves modeling artificial participants, training reinforcement learning (RL) models,
				and assessing them in a virtual environment. Results indicate RL models effectively
				generate distinct policies for various user profiles.
Book et al.		Not applica-	Not applica-	This study suggests an individualized cognitive training design based on performance
(2022)		ble	ble	prediction through logistic regression. However, no data is provided to support the
				proposal (study protocol).
				Continued on next page

Table 4 – continued from previous page

Study	How well	Is the over-	Note on	Summarise the authors' work and conclusions. Add any comments on
	was the	all effect	the custom	your own assessment of the study, and the extent to which it answers
	study done	due to the	scale	your question and mention any areas of uncertainty raised above.
	to minimize	study inter-		
	bias?	vention?		
Singh et		Not applica-	Not applica-	The authors presented data augmentation techniques and deep-learning strategies
al. (2022)		ble	ble	(CNN, LSTM, CNN-LSTM) for predicting adherence to cognitive training. Model
				fitting showed successful training and prediction on the dataset, with approximately
				75% accuracy, AUC, and F-score.

Discussion

This SR explored the wide array of AI techniques employed to enhance individualized CT. To begin with, the deployment of macro-adaptive strategies, which may draw from participant resemblances or the formation of cognitive profiles, facilitates the utilization of existing knowledge in the development of individualized schedules for cognitive tasks. These approaches proves particularly valuable when implementing multi-domain CT, especially when multiple cognitive processes are involved in numerous activities. As evidenced in various cognitive rehabilitation studies (García-Rudolph and Gibert (2014), Fermé et al. (2020)), health professionals often face challenges in selecting the most suitable sequence of activities. Consequently, employing macro-adaptive strategies that can leverage data from large cohorts presents a promising avenue for developing effective interventions. Furthermore, as suggested by (Singh et al. (2022)), these methods offer insights into the mechanisms underlying improvements and adherence to the interventions. Nevertheless, macro-adaptive procedures, by their inherent nature, do not entail direct adaptation of the content and difficulty levels of individual tasks. Instead, they yield more intricate outcomes that require comprehensive analysis. Consequently, given the still exploratory state of the field, the majority of studies reviewed here have focused on tailoring single or a few training tasks using a micro-adaptive approach. Micro-adaptive procedures propose to use previous interaction with the user to personalize the learning trajectory. Most modern AI techniques leverage collected data from the training path and thus fits particularly well with the CT paradigm where many short episodes are played. While this task may appear less challenging than planning a complete curriculum in advance, it requires data-efficient strategies to identify and suggest activities with appropriate dynamics for tailoring the path to each participant's needs. As a result, many studies employing deep learning or machine learning techniques are still undergoing formal validation and are currently in the feasibility study stage, being tested solely on previous data and not yet evaluated on real participants (Singh et al. (2022)). Reinforcement learning paradigm, where the artificial teacher, or system, proposes activities based on the participant's previous interactions looks like a particularly good fit for that purpose but also has its limitations: to enhance data efficiency, most strategies rely on tabular approaches, which in turn restrict the number of parameters available for adaptation. Moreover, for several studies of

this SR, a two-stage time consuming strategy is commonly employed where a first teacher policy is being trained on a group of participants and is then fine-tuned for each participant (e.g., Zini et al. (2022)). Finally, a third family of strategies based on recommendation algorithms show promise but also require sufficient pre-collected data to achieve efficiency in personalizing the training experience.

Additionally, it is noteworthy to observe that most micro-adaptive strategies propose a personalization based on the difficulty of the cognitive tasks. As proposed by Vygotsky and Cole (1978), Csikszentmihalyi (2000), Ryan and Deci (2017), the key idea is to propose an optimal difficulty in order to foster training gains and motivation and is tightly connected with the optimal cognitive challenge (Lövdén et al. (2010)). For that purpose, while many studies primarily focus on choosing the correct parameter set, certain approaches suggest modifying the content according to participants' visual cues. This alternative approach to customizing training harmonizes effectively with Mayer's Cognitive Theory of Multimedia Learning and his personalization principle (Mayer (2017)). Along this line of customization, the adaptation of interactions through assistive robots (Zebda et al. (2022)), chatbots (Kitakoshi et al. (2015)) or virtual reality (Reidy et al. (2020)) is likely to be another key factor for participant engagement. In this direction, it is conceivable that recent advancements with large language models will enable better dialogic adaptation, potentially impacting motivation and engagement (Abdelghani et al. (2023)). However the issue of reproducibility becomes increasingly significant when incorporating complex data-driven strategies. Ensuring the transferability of models and reproducibility of experiments raises a challenge in the absence of provided code or dataset accessibility across the included papers. This lack of transparency is of growing criticality for research reproducibility. Consequently, the field of AI frequently encounters a black box scenario, which hampers reproducibility efforts. In the context of CT and its human stakes, it is important to understand the methods used to individualize the training path for each trainer, and if these are not sufficiently transparent, they must at least be traced or documented as predictors of targeted intra-training mechanics.

The findings of the present SR highlighted the current state of individualized CT as a field with relatively low maturity. Following the recommendation put forth by Green et al. (2019), there exists an urgent requirement to clarify the objectives of each study within the CT community. To achieve this, Green et al. (2019) proposed a distinction among several categories: feasibility, aimed at "testing the viability of a particular paradigm or project"; mechanistic, focused on "identifying the mechanism(s) of action of a behavioral intervention for cognitive enhancement"; efficacy, with the goal of "validating an intervention as the primary cause of cognitive improvements beyond any placebo or expectation-related effects"; and effectiveness, concerned with evaluating whether a given intervention "achieves the desired and predicted positive impact, often involving real-world outcomes". Notably, none of the studies encompassed in this review employed such terminology, yet it becomes obvious that the majority of interventions are currently positioned at the feasibility or mechanistic study stages. This observation is reinforced by the predominant focus of these interventions on non-clinical populations, specifically targeting young adults. Moreover, it is essential to note that very few studies adhered to the gold standard of Randomized Controlled Trials (RCTs). While RCTs have certain limitations, such as the need for stable, long-term interventions spanning several years to establish robust scientific evidence, they remain a crucial benchmark for evaluating interventions (Mohr et al. (2015)).

Specifically in the context of individualized interventions, mere observation of favorable and definitive outcomes arising from an individualization algorithm in the context of pre-post training effects is insufficient. What is imperative is the ability to elucidate its impact on the active cognitive mechanisms underpinning the training process, and subsequently, to establish a coherent connection between these mechanisms and the resultant effectiveness. A deep understanding of the causal relationships existing between the behaviors governing individualization and the intricate mechanics of training, as well as their collective impact on training effectiveness, stands as an essential foundation for the advancement of these emerging computerized cognitive therapies. To attain this level of understanding, the incorporation of judicious supplementary evaluations holds utmost significance. These assessments should aim to gain a comprehensive understanding of algorithm behavior, allowing researchers to gauge the effectiveness and adaptability of the indivualized interventions. Moreover, the integration of subjective questionnaires can help evaluate participants' motivation and engagement levels, providing valuable insights into their experiences and receptiveness to the intervention. Such subjective metrics also possess the potential to shed light on how the customization of training can serve as an efficient mechanism for enhancing participants commitment to the program, thereby potentially mitigating the unfortunate phenomenon of attrition, which regrettably tends to manifest, particularly among older adults or clinical cohorts, who nonetheless manifest a demonstrable necessity for the training regimen (Depp et al. (2014)).

The field of individualized CT, as depicted in this SR, mirrors the broader literature on CT, which is characterized by methodological and empirical weaknesses in assessing intervention effectiveness leading to controversy among experts (Allaire et al. (2014)). This review highlights significant heterogeneity in methods, cognitive domains, dosage, and study populations, aligning with findings from other studies appealing for a greater compliance with more rigorous methodological standards. Unlike prior meta-analyses that presented mixed results regarding the dose-dependency of training effects in CT (e.g at least 10 sessions for Kelly et al. (2014) or 3 or fewer sessions in Lampit et al. (2014)), our study does not provide evidence supporting a particular direction. Additionally, while previous studies (e.g., Nguyen et al. (2019)) have indicated that multi-component training may exhibit greater efficacy compared to single-component training, half of the investigations included in this review primarily concentrate on attention or working memory functions. The emphasis on these functions is justified by their crucial cross-cutting role in everyday activities and their vulnerability to impairment in various cognitive pathologies (Depp et al. (2014)). Lastly, as emphasized in several systematic reviews (Harvey et al. (2018); Lampit et al. (2014), and the reanalysis of 2018 Webb, Loh, Lampit, Bateman, and Birney (2018)), the definition of a suitable cognitive battery that assesses NFT and ecological transfer significantly influences the measured outcomes and the conclusions drawn. Notably, improvements in certain cognitive domains might not manifest when assessed using different cognitive tasks (see Webb et al. (2018)). Furthermore, it's essential to keep in mind that enhancements observed in a specific cognitive domain do not necessarily guarantee true transfer, as evidenced by the case of verbal memory training and its effects on neuropsychological tests (Harvey et al. (2018)). The studies included in this review underscore the substantial diversity in assessment methods and the limited availability of approaches to evaluate broader ecological

transfer.

Conclusion

The present systematic review puts forth a range of potential methodologies to better address interindividual differences and offers captivating prospects for the future development of the field. The hypothesis of heightened engagement and motivation found support in the limited number of studies that investigated this aspect. Further investigations are necessary to validate whether AI strategies can truly empower each participant's cognitive potential, and then ensure CT benefits for all. Although additional research endeavors adhering rigorously to methodological standards are still required, the first results appear promising. In line with this drive for progress, a notable observation emerged during the course of this systematic review: the number of included papers nearly doubled, particularly in the year 2022. This indicates a growing interest in individualized cognitive training and underscores the optimistic outlook for the field's future.

Acknowledgements

First, we express our gratitude to onepoint, especially Erwan Le Bronec, for the financial support to the R&D department, which supported us to carry out this work. Additionally, we acknowledge partial funding from the ANRT (French National Agency for Research Technology) and the French Region of New Aquitaine (Contract ESR2020-23 - Systèmes numériques personnalisés pour l'entraînement de l'attention)

Appendix

Appendix - SIGN rating table

For the evaluation of potential bias within each controlled trial incorporated in this comprehensive review, we initially employed the Cochrane checklist to ascertain the underlying study design of each individual study. Subsequently, with regard to each dimension outlined in Table A1, a grading scale ranging from 0 (not applicable) to 3 (adequately addressed) was employed to assign scores. In instances where specific criteria were not explicitly stated, a grade of 1 was attributed. In situations involving crossover studies, a score of 2 was designated for the criterion pertaining to participant similarity between the control and intervention groups. Furthermore, for studies utilizing a crossover design, a score of 2 was ascribed to the concealment method criterion. In cases where researchers employed handcrafted questionnaires despite the existence of standardized alternatives, the assigned grade was automatically reduced by 1. The ultimate assessment presented in this table is established through the following categorizations: studies scoring 0 criteria as poorly addressed are denoted as (++), while those with 1 to 3 criteria marked as poorly addressed receive a rating of (+). Conversely, studies where more than 3 criteria are deemed inadequately addressed are indicated as (-), and non-comparative studies are indicated with (--).

Table A1

Risks of bias, proof level rating and authors conclusions.

Study		teRandomized		Double	Homogene		Standard,	Percentage			Grade
	and	assign-	conceal-	blind al-	between	ference is	valid and	of	to treat	multi-	
	clearly	ment to	ment	location	groups	treatment	reliable	dropouts	analysis	sites	
	focused	treatment	method				measures			com-	
	question	group								parison	
García-	3	1	2	1	3	3	3	2	3	0	+
Rudolph											
and											
Gibert											
(2014)											
Xu	3	3	3	1	1	3	2	2	3	0	+
et al.											
(2018)											
Reidy	2	2	3	1	1	3	2	2	3	0	+
et al.											
(2020)											
Kitakosh	i 2	2	3	1	1	3	2	2	3	0	-
et al.											
(2020)											
Kitakosh	i 2	2	1	1	1	3	2	2	3	0	+
et al.											
(2015)											
Continued on next pa											ext page

Study	Appropria	teRandomized	Adequate	Double	Homogene	itØnly dif-	Standard,	Percentage	Intention	Valid	Grade
	and	assign-	conceal-	blind al-	between	ference is	valid and	of	to treat	multi-	
	clearly	ment to	ment	location	groups	treatment	reliable	dropouts	analysis	sites	
	focused	treatment	method				measures			com-	
	question	group								parison	
Shen	3	3	3	3	3	2	2	2	3	0	++
and											
Xu											
(2021)											
Solana	3	1	3	1	3	3	3	2	3	0	+
et al.											
(2014)											
Zini	3	3	3	3	3	3	2	2	3	0	++
et al.											
(2022)											
Zebda	3	2	2	1	1	3	1	2	3	0	-
et al.											
(2022)											

Table A1 – continued from previous page

References

- Abdelghani, R., Wang, Y.-H., Yuan, X., Wang, T., Lucas, P., Sauzéon, H., & Oudeyer, P.-Y. (2023, June). GPT-3-Driven Pedagogical Agents to Train Children's Curious
 Question-Asking Skills. International Journal of Artificial Intelligence in Education.
 Retrieved 2023-08-22, from https://doi.org/10.1007/s40593-023-00340-7 doi: 10.1007/s40593-023-00340-7
- Adolphe, M., Sawayama, M., Maurel, D., Delmas, A., Oudeyer, P.-Y., & Sauzéon, H. (2022, June). An Open-Source Cognitive Test Battery to Assess Human Attention and Memory. *Frontiers in Psychology*, 13, 880375. Retrieved 2023-06-26, from https://www.ncbi.nlm.nih.gov/pmc/articles/PMC9231481/ doi: 10.3389/fpsyg.2022.880375
- Allaire, J. C., Bäckman, L., Balota, D. A., Bavelier, D., Bjork, R., Bower, G. H., & Zelinski, E. (2014). A consensus on the brain training industry from the scientific community. Retrieved from https://longevity.stanford.edu/ a-consensus-on-the-brain-training-industry-from-the-scientific-community-2/ (Max planck institute for human development and stanford center on longevity.)
- Badillo, S., Banfai, B., Birzele, F., Davydov, I. I., Hutchinson, L., Kam-Thong, T., ... Zhang,
 J. D. (2020). An Introduction to Machine Learning. *Clinical Pharmacology & Therapeutics*, 107(4), 871-885. Retrieved 2023-08-11, from
 https://onlinelibrary.wiley.com/doi/abs/10.1002/cpt.1796 (_eprint: https://onlinelibrary.wiley.com/doi/pdf/10.1002/cpt.1796) doi: 10.1002/cpt.1796
- Bartolomé, A., Castañeda, L., & Adell, J. (2018). Personalisation in educational technology: The absence of underlying pedagogies. International Journal of Educational Technology in Higher Education, 15(1), 1–17. (Publisher: SpringerOpen)
- Book, S., Jank, M., Pendergrass, A., & Graessel, E. (2022, May). Individualised computerised cognitive training for community-dwelling people with mild cognitive impairment: study protocol of a completely virtual, randomised, controlled trial. *Trials*, 23(1), 371. Retrieved 2023-06-26, from https://doi.org/10.1186/s13063-022-06152-9 doi: 10.1186/s13063-022-06152-9

- Boot, W. R., Simons, D. J., Stothart, C., & Stutts, C. (2013). The pervasive problem with placebos in psychology: Why active control groups are not sufficient to rule out placebo effects. *Perspectives on psychological science*, 8(4), 445–454. (Publisher: Sage Publications Sage CA: Los Angeles, CA)
- Brainer. (n.d.). Brainer | Riabilitazione Cognitiva. Retrieved 2023-06-26, from https://www.brainer.it/
- Bunderson, C. V., & Martinez, M. (2000). Building interactive World Wide Web (Web) learning environments to match and support individual learning differences. *Journal of Interactive Learning Research*, 11(2), 163–195. (Publisher: Association for the Advancement of Computing in Education (AACE))
- Cardullo, S. (2017). New frontiers in neuropsychology. The Padua Rehabilitation Tool: a new software for rehabilitation using touch-screen technology.(Publisher: Università degli studi di Padova)
- Carter, E., & Blank, G. D. (2013). An Intelligent Tutoring System to Teach Debugging. In
 D. Hutchison et al. (Eds.), (Vol. 7926, pp. 872–875). Berlin, Heidelberg: Springer Berlin
 Heidelberg. Retrieved 2023-07-27, from
 http://link.springer.com/10.1007/978-3-642-39112-5_134 (Book Title: Artificial
 Intelligence in Education Series Title: Lecture Notes in Computer Science) doi:
 10.1007/978-3-642-39112-5_134
- Cecala, A. L. (2016, April). Psychophysics: A Practical Introduction (2nd Ed.). Journal of Undergraduate Neuroscience Education, 15(1), R21. Retrieved 2023-08-22, from https://www.ncbi.nlm.nih.gov/pmc/articles/PMC5105982/
- Chang, M., D'Aniello, G., Gaeta, M., Orciuoli, F., Sampson, D., & Simonelli, C. (2020). Building ontology-driven tutoring models for intelligent tutoring systems using data mining. *IEEE Access*, 8, 48151–48162. (Publisher: IEEE)
- Cicerone, K. D., Goldin, Y., Ganci, K., Rosenbaum, A., Wethe, J. V., Langenbahn, D. M., ... Harley, J. P. (2019, August). Evidence-Based Cognitive Rehabilitation: Systematic Review of the Literature From 2009 Through 2014. Archives of Physical Medicine and Rehabilitation, 100(8), 1515–1533. Retrieved 2023-06-29, from

https://www.sciencedirect.com/science/article/pii/S0003999319301947 doi: 10.1016/j.apmr.2019.02.011

Clare, L., & Woods, B. (2003). Cognitive rehabilitation and cognitive training for early-stage Alzheimer's disease and vascular dementia. *Cochrane Database of Systematic Reviews*(4). Retrieved 2023-07-27, from

https://www.cochranelibrary.com/cdsr/doi/10.1002/14651858.CD003260/abstract (Publisher: John Wiley & Sons, Ltd) doi: 10.1002/14651858.CD003260

- Clement, B., Roy, D., Oudeyer, P.-Y., & Lopes, M. (2013). Multi-armed bandits for intelligent tutoring systems. arXiv preprint arXiv:1310.3174.
- CogniFit. (n.d.). CogniFit : Entraînement cérébral La santé mentale simplifiée. Retrieved 2023-06-26, from https://www.cognifit.com/fr
- CogniPlus. (n.d.). CogniPlus entraînement cognitif de SCHUHFRIED. Retrieved 2023-06-26, from https://www.schuhfried.com/fr/cogniplus/
- Coyle, H., Traynor, V., & Solowij, N. (2015, April). Computerized and Virtual Reality Cognitive Training for Individuals at High Risk of Cognitive Decline: Systematic Review of the Literature. The American Journal of Geriatric Psychiatry, 23(4), 335–359. Retrieved 2023-07-27, from

https://www.sciencedirect.com/science/article/pii/S1064748114001390 doi: 10.1016/j.jagp.2014.04.009

- Csikszentmihalyi, M. (2000). Beyond boredom and anxiety. Jossey-bass.
- Depp, C. A., Harmell, A. L., & Jeste, D. (2014, October). Strategies for Successful Aging: A Research Update. *Current psychiatry reports*, 16(10), 476. Retrieved 2023-08-11, from https://www.ncbi.nlm.nih.gov/pmc/articles/PMC4207365/ doi: 10.1007/s11920-014-0476-6
- Deunk, M. I., Doolaard, S., Smalle-Jacobse, A., & Bosker, R. J. (2015). Differentiation within and across classrooms: A systematic review of studies into the cognitive effects of differentiation practices. GION onderwijs/onderzoek, Rijksuniversiteit Groningen.
- Dixon, W. J., & Mood, A. M. (1948, March). A Method for Obtaining and Analyzing Sensitivity Data. Journal of the American Statistical Association, 43(241), 109–126. Retrieved

2023-08-22, from

https://www.tandfonline.com/doi/abs/10.1080/01621459.1948.10483254 (Publisher: Taylor & Francis _eprint:

 $\label{eq:https://www.tandfonline.com/doi/pdf/10.1080/01621459.1948.10483254) \ \mbox{doi:} 10.1080/01621459.1948.10483254$

- Doroudi, S., Aleven, V., & Brunskill, E. (2019, December). Where's the Reward? International Journal of Artificial Intelligence in Education, 29(4), 568–620. Retrieved 2023-08-11, from https://doi.org/10.1007/s40593-019-00187-x doi: 10.1007/s40593-019-00187-x
- Edwards, J. D., Wadley, V. G., Vance, D. E., Wood, K., Roenker, D. L., & Ball, K. K. (2005, May). The impact of speed of processing training on cognitive and everyday performance. *Aging & Mental Health*, 9(3), 262–271. Retrieved 2023-08-11, from https://doi.org/10.1080/13607860412331336788 (Publisher: Routledge __eprint: https://doi.org/10.1080/13607860412331336788) doi: 10.1080/13607860412331336788
- Erica. (n.d.). Erica. Retrieved 2023-06-26, from https://erica.giuntipsy.com/
- Eun, S.-J., Kim, E. J., & Kim, J. Y. (2022, September). Development and Evaluation of an Artificial Intelligence-Based Cognitive Exercise Game: A Pilot Study. *Journal of Environmental and Public Health*, 2022, e4403976. Retrieved 2023-06-30, from https://www.hindawi.com/journals/jeph/2022/4403976/ (Publisher: Hindawi) doi: 10.1155/2022/4403976
- Faria, A. L., Paulino, T., & Badia, S. B. i. (2019, July). Comparing adaptive cognitive training in virtual reality and paper-pencil in a sample of stroke patients. In 2019 International Conference on Virtual Rehabilitation (ICVR) (pp. 1–7). (ISSN: 2331-9569) doi: 10.1109/ICVR46560.2019.8994746
- Fermé, E., Bermúdez i Badia, S., Sirsat, M., & Almeida, Y. (2020). Ai-rehab: A framework for ai driven neurorehabilitation training-the profiling challenge. In Proceedings of the 13th International Joint Conference on Biomedical Engineering Systems and Technologies, Valletta, Malta (pp. 845–853).
- Fu, L., Kessels, R. P. C., & Maes, J. H. R. (2020, November). The effect of cognitive training in older adults: be aware of CRUNCH. Aging, Neuropsychology, and Cognition, 27(6),

949-962. Retrieved 2023-06-26, from https://doi.org/10.1080/13825585.2019.1708251
(Publisher: Routledge __eprint: https://doi.org/10.1080/13825585.2019.1708251) doi:
10.1080/13825585.2019.1708251

- García-Rudolph, A., & Gibert, K. (2014). A data mining approach to identify cognitive NeuroRehabilitation Range in Traumatic Brain Injury patients. *Expert systems with* applications, 41(11), 5238–5251. (Publisher: Elsevier)
- Gaspari, M., Zini, F., & Stecchi, S. (2020). Enhancing cognitive rehabilitation in multiple sclerosis with a disease-specific tool. *Disability and Rehabilitation: Assistive Technology*, 1–14. (Publisher: Taylor & Francis)
- Green, C. S., Bavelier, D., Kramer, A. F., Vinogradov, S., Ansorge, U., Ball, K. K., & Witt, C. M. (2019). Improving methodological standards in behavioral interventions for cognitive enhancement. *Journal of Cognitive Enhancement*, 3(1), 2–29. (Publisher: Springer Science and Business Media LLC)
- Gronwall, D. M. A. (1977). Paced auditory serial-addition task: a measure of recovery from concussion. *Perceptual and motor skills*, 44(2), 367–373. (Publisher: SAGE Publications Sage CA: Los Angeles, CA)
- Guye, S., De Simoni, C., & von Bastian, C. C. (2017, December). Do Individual Differences Predict Change in Cognitive Training Performance? A Latent Growth Curve Modeling Approach. Journal of Cognitive Enhancement, 1(4), 374–393. Retrieved 2023-08-09, from https://doi.org/10.1007/s41465-017-0049-9 doi: 10.1007/s41465-017-0049-9
- Hallock, H., Collins, D., Lampit, A., Deol, K., Fleming, J., & Valenzuela, M. (2016). Cognitive Training for Post-Acute Traumatic Brain Injury: A Systematic Review and Meta-Analysis. *Frontiers in Human Neuroscience*, 10. Retrieved 2023-07-27, from https://www.frontiersin.org/articles/10.3389/fnhum.2016.00537
- Happyneuron. (n.d.). Happyneuron @ la maison : envoi d'activités de rééducation aux patient. Retrieved 2023-06-26, from https://www.happyneuronpro.com/orthophonie/alamaison/therapeute/
- Harbour, R., & Miller, J. (2001, August). A new system for grading recommendations in evidence based guidelines. BMJ (Clinical research ed.), 323(7308), 334–336. doi:

10.1136/bmj.323.7308.334

- Hardy, S., Reuter, C., Göbel, S., Steinmetz, R., Baller, G., Kalbe, E., ... Fathi, M. (2015).
 NeuroCare—Personalization and Adaptation of Digital Training Programs for Mild
 Cognitive Impairments. In R. Wichert & H. Klausing (Eds.), Ambient Assisted Living: 7.
 AAL-Kongress 2014 Berlin, Germany, January 21-22, 2014 (pp. 53-63). Cham: Springer
 International Publishing. Retrieved 2023-08-11, from
 https://doi.org/10.1007/978-3-319-11866-6_4_doi: 10.1007/978-3-319-11866-6_4_doi:
- Harris, D. J., Wilson, M. R., & Vine, S. J. (2018). A Systematic Review of Commercial Cognitive Training Devices: Implications for Use in Sport. Frontiers in Psychology, 9. Retrieved 2023-06-23, from https://www.frontiersin.org/articles/10.3389/fpsyg.2018.00709
- Harvey, P. D., McGurk, S. R., Mahncke, H., & Wykes, T. (2018). Controversies in computerized cognitive training. *Biological Psychiatry: Cognitive Neuroscience and Neuroimaging*, 3(11), 907–915. (Publisher: Elsevier)
- Hill, N. T., Mowszowski, L., Naismith, S. L., Chadwick, V. L., Valenzuela, M., & Lampit, A. (2017, April). Computerized Cognitive Training in Older Adults With Mild Cognitive Impairment or Dementia: A Systematic Review and Meta-Analysis. American Journal of Psychiatry, 174(4), 329–340. Retrieved 2023-06-20, from https://ajp.psychiatryonline.org/doi/full/10.1176/appi.ajp.2016.16030360

(Publisher: American Psychiatric Publishing) doi: 10.1176/appi.ajp.2016.16030360

- IJsselsteijn, W., de Kort, Y., & Poels, K. (2013). The Game Experience Questionnaire. Eindhoven: Technische Universiteit Eindhoven.
- Iterbeke, K., De Witte, K., & Schelfhout, W. (2021). The effects of computer-assisted adaptive instruction and elaborated feedback on learning outcomes. A randomized control trial. *Computers in Human Behavior*, 120, 106666. (Publisher: Elsevier)
- Jaeggi, S. M., Buschkuehl, M., Jonides, J., & Perrig, W. J. (2008, May). Improving fluid intelligence with training on working memory. *Proceedings of the National Academy of Sciences*, 105(19), 6829–6833. Retrieved 2023-08-22, from https://www.pnas.org/doi/10.1073/pnas.0801268105 (Publisher: Proceedings of the National Academy of Sciences) doi: 10.1073/pnas.0801268105

- Jaeggi, S. M., Buschkuehl, M., Jonides, J., & Shah, P. (2011, June). Short- and long-term benefits of cognitive training. *Proceedings of the National Academy of Sciences*, 108(25), 10081–10086. Retrieved 2023-08-23, from https://www.pnas.org/doi/abs/10.1073/pnas.1103228108 (Publisher: Proceedings of the National Academy of Sciences) doi: 10.1073/pnas.1103228108
- Johansson, H., Folkerts, A.-K., Hammarström, I., Kalbe, E., & Leavy, B. (2023, June). Effects of motor-cognitive training on dual-task performance in people with Parkinson's disease: a systematic review and meta-analysis. *Journal of Neurology*, 270(6), 2890–2907. doi: 10.1007/s00415-023-11610-8
- Jonge, M., Tabbers, H., Pecher, D., & Zeelenberg, R. (2012, March). The Effect of Study Time Distribution on Learning and Retention: A Goldilocks Principle for Presentation Rate. Journal of experimental psychology. Learning, memory, and cognition, 38, 405–12. doi: 10.1037/a0025897
- Kallio, E.-L., Öhman, H., Kautiainen, H., Hietanen, M., & Pitkälä, K. (2017, January). Cognitive Training Interventions for Patients with Alzheimer's Disease: A Systematic Review. Journal of Alzheimer's Disease, 56(4), 1349–1372. Retrieved 2023-07-27, from https://content.iospress.com/articles/journal-of-alzheimers-disease/jad160810 (Publisher: IOS Press) doi: 10.3233/JAD-160810
- Karbach, J., Könen, T., & Spengler, M. (2017, December). Who Benefits the Most? Individual Differences in the Transfer of Executive Control Training Across the Lifespan. Journal of Cognitive Enhancement, 1(4), 394–405. Retrieved 2023-07-06, from https://doi.org/10.1007/s41465-017-0054-z doi: 10.1007/s41465-017-0054-z

Katz, B., Jones, M. R., Shah, P., Buschkuehl, M., & Jaeggi, S. M. (2016). Individual Differences and Motivational Effects. In T. Strobach & J. Karbach (Eds.), *Cognitive Training: An Overview of Features and Applications* (pp. 157–166). Cham: Springer International Publishing. Retrieved 2023-08-09, from https://doi.org/10.1007/978-3-319-42662-4 15 doi: 10.1007/978-3-319-42662-4 15

Kelly, M. E., Loughrey, D., Lawlor, B. A., Robertson, I. H., Walsh, C., & Brennan, S. (2014, May). The impact of cognitive training and mental stimulation on cognitive and everyday functioning of healthy older adults: A systematic review and meta-analysis. Ageing
Research Reviews, 15, 28-43. Retrieved 2023-06-26, from
https://www.sciencedirect.com/science/article/pii/S1568163714000208 doi:
10.1016/j.arr.2014.02.004

- Khadimallah, R., Abdelkefi, M., & Kallel, I. (2020, December). Emotion Regulation in Intelligent Tutoring Systems: A Systematic Literature Review. In 2020 IEEE International Conference on Teaching, Assessment, and Learning for Engineering (TALE) (pp. 363–370). (ISSN: 2470-6698) doi: 10.1109/TALE48869.2020.9368372
- Kim, J. J., Kim, Y.-J., Lee, H.-M., Lee, S.-H., & Chung, S.-T. (2018). Personalized Recommendation System for Efficient Integrated Cognitive Rehabilitation Training Based on Bigdata. In C. Stephanidis (Ed.), *HCI International 2018 – Posters' Extended Abstracts* (pp. 32–39). Cham: Springer International Publishing. doi: 10.1007/978-3-319-92279-9_4
- Kitakoshi, D., Hanada, R., Iwata, K., & Suzuki, M. (2015). Cognitive training system for dementia prevention using memory game based on the concept of human-agent interaction. *Journal of Advanced Computational Intelligence and Intelligent Informatics*, 19(6), 727–737. (Publisher: Fuji Technology Press Ltd.)
- Kitakoshi, D., Suzuki, K., & Suzuki, M. (2020). A Study on Coordination of Exercise Difficulty in Cognitive Training System for Older Adults. In 2020 Joint 11th International Conference on Soft Computing and Intelligent Systems and 21st International Symposium on Advanced Intelligent Systems (SCIS-ISIS) (pp. 1–6). IEEE.
- Klingberg, T. (2010, July). Training and plasticity of working memory. Trends in Cognitive Sciences, 14(7), 317–324. doi: 10.1016/j.tics.2010.05.002
- Koedinger, K. R., & Corbett, A. (2006). Cognitive tutors: Technology bringing learning sciences to the classroom. na.
- Lampit, A., Hallock, H., & Valenzuela, M. (2014). Computerized cognitive training in cognitively healthy older adults: a systematic review and meta-analysis of effect modifiers. *PLoS medicine*, 11(11), e1001756. (Publisher: Public Library of Science)
- Law, E. L.-C., Kickmeier-Rust, M. D., Albert, D., & Holzinger, A. (2008). Challenges in the Development and Evaluation of Immersive Digital Educational Games. In A. Holzinger

(Ed.), HCI and Usability for Education and Work (pp. 19–30). Berlin, Heidelberg: Springer.doi: 10.1007/978-3-540-89350-9_2

Lesher, E. L., & Berryhill, J. S. (1994). Validation of the geriatric depression scale-short form among inpatients. *Journal of Clinical Psychology*, 50(2), 256–260. Retrieved 2023-08-11, from https://onlinelibrary.wiley.com/doi/abs/10.1002/ 1097-4679%28199403%2950%3A2%3C256%3A%3AAID-JCLP2270500218%3E3.0.C0%3B2-E (_eprint: https://onlinelibrary.wiley.com/doi/pdf/10.1002/1097-4679%28199403%2950%3A2%3C256%3A%3AAID-JCLP2270500218%3E3.0.CO%3B2-E) doi: 10.1002/1097-4679(199403)50:2<256::AID-JCLP2270500218>3.0.CO;2-E

- Leung, I. H., Walton, C. C., Hallock, H., Lewis, S. J., Valenzuela, M., & Lampit, A. (2015). Cognitive training in Parkinson disease: a systematic review and meta-analysis. *Neurology*, 85(21), 1843–1851. (Publisher: AAN Enterprises)
- Lucia, S., Bianco, V., Boccacci, L., & Di Russo, F. (2021, December). Effects of a Cognitive-Motor Training on Anticipatory Brain Functions and Sport Performance in Semi-Elite Basketball Players. Brain Sciences, 12(1), 68. doi: 10.3390/brainsci12010068
- Lumsden, J., Edwards, E. A., Lawrence, N. S., Coyle, D., & Munafò, M. R. (2016, July).
 Gamification of Cognitive Assessment and Cognitive Training: A Systematic Review of Applications and Efficacy. JMIR Serious Games, 4(2), e5888. Retrieved 2023-06-27, from https://games.jmir.org/2016/2/e11 (Company: JMIR Serious Games Distributor: JMIR Serious Games Institution: JMIR Serious Games Label: JMIR Serious Games Publisher: JMIR Publications Inc., Toronto, Canada) doi: 10.2196/games.5888
- Lövdén, M., Brehmer, Y., Li, S.-C., & Lindenberger, U. (2012). Training-induced compensation versus magnification of individual differences in memory performance. *Frontiers in human neuroscience*, 6, 141. (Publisher: Frontiers Media SA)
- Lövdén, M., Bäckman, L., Lindenberger, U., Schaefer, S., & Schmiedek, F. (2010, July). A theoretical framework for the study of adult cognitive plasticity. *Psychological Bulletin*, 136(4), 659–676. doi: 10.1037/a0020080
- Ma, W., Adesope, O. O., Nesbit, J. C., & Liu, Q. (2014). Intelligent tutoring systems and learning outcomes: A meta-analysis. *Journal of Educational Psychology*, 106(4), 901–918.

(Place: US Publisher: American Psychological Association) doi: 10.1037/a0037123

Mayer, R. (2017). Using multimedia for e-learning. Journal of Computer Assisted Learning, 33(5), 403-423. Retrieved 2023-08-11, from https://onlinelibrary.wiley.com/doi/abs/10.1111/jcal.12197 (_eprint:

 $https://onlinelibrary.wiley.com/doi/pdf/10.1111/jcal.12197) \ doi: \ 10.1111/jcal.12197$

- Melby-Lervåg, M., & Hulme, C. (2013). Is working memory training effective? A meta-analytic review. Developmental Psychology, 49(2), 270–291. (Place: US Publisher: American Psychological Association) doi: 10.1037/a0028228
- Milne, S., Cook, J., Shiu, E., & McFadyen, A. (1997). Adapting to learner attributes:
 Experiments using an adaptive tutoring system. *Educational psychology*, 17(1-2), 141–155.
 (Publisher: Taylor & Francis)
- Mohr, D. C., Schueller, S. M., Riley, W. T., Brown, C. H., Cuijpers, P., Duan, N., ... Cheung, K. (2015, July). Trials of Intervention Principles: Evaluation Methods for Evolving Behavioral Intervention Technologies. Journal of Medical Internet Research, 17(7), e4391. Retrieved 2023-07-17, from https://www.jmir.org/2015/7/e166 (Company: Journal of Medical Internet Research Distributor: Journal of Medical Internet Research Institution: Journal of Medical Internet Research Publisher: JMIR Publications Inc., Toronto, Canada) doi: 10.2196/jmir.4391
- Mousavinasab, E., Zarifsanaiey, N., R. Niakan Kalhori, S., Rakhshan, M., Keikha, L., & Ghazi Saeedi, M. (2021). Intelligent tutoring systems: a systematic review of characteristics, applications, and evaluation methods. *Interactive Learning Environments*, 29(1), 142–163. (Publisher: Taylor & Francis)
- Neri, F., Smeralda, C. L., Momi, D., Sprugnoli, G., Menardi, A., Ferrone, S., ... Santarnecchi, E. (2021). Personalized Adaptive Training Improves Performance at a Professional First-Person Shooter Action Videogame. *Frontiers in Psychology*, 12. Retrieved 2023-06-26, from https://www.frontiersin.org/articles/10.3389/fpsyg.2021.598410
- NeuroTracker. (n.d.). NeuroTracker / #1 Cognitive Training System in the World. Retrieved 2023-06-26, from https://www.neurotrackerx.com/

Nguyen, L., Murphy, K., & Andrews, G. (2019). Immediate and long-term efficacy of executive

functions cognitive training in older adults: A systematic review and meta-analysis. *Psychological bulletin*, 145(7), 698. (Publisher: American Psychological Association)

- Nye, B. D., Graesser, A. C., & Hu, X. (2014, December). AutoTutor and Family: A Review of 17 Years of Natural Language Tutoring. International Journal of Artificial Intelligence in Education, 24(4), 427–469. Retrieved 2023-08-23, from https://doi.org/10.1007/s40593-014-0029-5 doi: 10.1007/s40593-014-0029-5
- Oudeyer, P.-Y., Kaplan, F., & Hafner, V. V. (2007, April). Intrinsic Motivation Systems for Autonomous Mental Development. *IEEE Transactions on Evolutionary Computation*, 11(2), 265–286. (Conference Name: IEEE Transactions on Evolutionary Computation) doi: 10.1109/TEVC.2006.890271
- Pedullà, L., Brichetto, G., Tacchino, A., Vassallo, C., Zaratin, P., Battaglia, M. A., ... Bove, M. (2016). Adaptive vs. non-adaptive cognitive training by means of a personalized App: a randomized trial in people with multiple sclerosis. *Journal of neuroengineering and rehabilitation*, 13(1), 1–10. (Publisher: BioMed Central)
- Peretz, C., Korczyn, A. D., Shatil, E., Aharonson, V., Birnboim, S., & Giladi, N. (2011). Computer-based, personalized cognitive training versus classical computer games: a randomized double-blind prospective trial of cognitive stimulation. *Neuroepidemiology*, 36(2), 91–99. doi: 10.1159/000323950
- Pergher, V., Alizadeh Shalchy, M., Pahor, A., Van Hulle, M., Jaeggi, S., & Seitz, A. (2020, March). Divergent Research Methods Limit Understanding of Working Memory Training. *Journal of Cognitive Enhancement*, 4. doi: 10.1007/s41465-019-00134-7
- Pillay, N. (2020, June). The impact of genetic programming in education. Genetic Programming and Evolvable Machines, 21(1-2), 87–97. Retrieved 2023-07-27, from http://link.springer.com/10.1007/s10710-019-09362-4 doi: 10.1007/s10710-019-09362-4
- Quaglini, S., Panzarasa, S., Giorgiani, T., Zucchella, C., Bartolo, M., Sinforiani, E., & Sandrini, G. (2009). Ontology-Based Personalization and Modulation of Computerized Cognitive Exercises. In C. Combi, Y. Shahar, & A. Abu-Hanna (Eds.), Artificial Intelligence in Medicine (pp. 240–244). Berlin, Heidelberg: Springer. doi: 10.1007/978-3-642-02976-9_34

- Rathnayaka, M., Watawala, W., Manamendra, M. G., Silva, S., Kasthurirathna, D., & Jayalath, T. (2021). Cognitive Rehabilitation based Personalized Solution for Dementia Patients using Reinforcement Learning. In 2021 IEEE International Systems Conference (SysCon) (pp. 1–6). IEEE.
- Ray, R. D., & Belden, N. (2007). Teaching college level content and reading comprehension skills simultaneously via an artificially intelligent adaptive computerized instructional system. *The Psychological Record*, 57, 201–218. (Publisher: Springer)
- RehaCom. (n.d.). RehaCom Cognitive Therapy | HASOMED GmbH. Retrieved 2023-06-26, from https://hasomed.de/en/products/rehacom/
- Reidy, L., Chan, D., Nduka, C., & Gunes, H. (2020). Facial electromyography-based adaptive virtual reality gaming for cognitive training. In *Proceedings of the 2020 International Conference on Multimodal Interaction* (pp. 174–183).
- Reijnders, J., van Heugten, C., & van Boxtel, M. (2013). Cognitive interventions in healthy older adults and people with mild cognitive impairment: a systematic review. Ageing research reviews, 12(1), 263–275. (Publisher: Elsevier)
- Ryan, R. M., & Deci, E. L. (2017). Self-Determination Theory: Basic Psychological Needs in Motivation, Development, and Wellness. Guilford Publications. (Google-Books-ID: Bc_DDAAAQBAJ)
- Sala, G. (2017). Once Upon a Time There Was Far Transfer (Doctoral dissertation). Retrieved 2023-08-23, from https://www.semanticscholar.org/paper/Once-Upon-a-Time-There -Was-Far-Transfer-Sala/40ddc1c44dd875206e6959a8e17664da1a11cc56
- Sandeep, S., Shelton, C. R., Pahor, A., Jaeggi, S. M., & Seitz, A. R. (2020). Application of machine learning models for tracking participant skills in cognitive training. *Frontiers in Psychology*, 11, 1532. (Publisher: Frontiers Media SA)
- Schmiedek, F. (2016). Methods and Designs. In T. Strobach & J. Karbach (Eds.), Cognitive Training: An Overview of Features and Applications (pp. 9–18). Cham: Springer International Publishing. Retrieved 2023-08-11, from https://doi.org/10.1007/978-3-319-42662-4_2 doi: 10.1007/978-3-319-42662-4_2

Seitz, A. R. (2018, March). A New Framework of Design and Continuous Evaluation to Improve

Brain Training. Journal of Cognitive Enhancement, 2(1), 78-87. Retrieved 2023-06-29, from https://doi.org/10.1007/s41465-017-0058-8 doi: 10.1007/s41465-017-0058-8

- Shen, X., & Xu, C. (2021). Research on children's cognitive development for learning disabilities using recommendation method. *Concurrency and Computation: Practice and Experience*, 33(9), e6097. (Publisher: Wiley Online Library)
- Silva, T., Bratkauskas, J., Barbosa, M., Silva, G., Zumkeller, M., Moraes, L., ... Brucki, S.
 (2022, April). Long-term studies in cognitive training for older adults: a systematic review.
 Dementia & Neuropsychologia, 16. doi: 10.1590/1980-5764-dn-2021-0064
- Simons, D. J., Boot, W. R., Charness, N., Gathercole, S. E., Chabris, C. F., Hambrick, D. Z., & Stine-Morrow, E. A. L. (2016, October). Do "Brain-Training" Programs Work? *Psychological Science in the Public Interest*, 17(3), 103–186. Retrieved 2023-06-23, from https://doi.org/10.1177/1529100616661983 (Publisher: SAGE Publications Inc) doi: 10.1177/1529100616661983
- Singh, A., Chakraborty, S., He, Z., Tian, S., Zhang, S., Lustria, M. L. A., ... Boot, W. R. (2022). Deep learning-based predictions of older adults' adherence to cognitive training to support training efficacy. *Frontiers in Psychology*, 13. Retrieved 2023-06-30, from https://www.frontiersin.org/articles/10.3389/fpsyg.2022.980778
- Solana, J., Cáceres, C., García-Molina, A., Chausa, P., Opisso, E., Roig-Rovira, T., ... Gómez,
 E. J. (2014). Intelligent Therapy Assistant (ITA) for cognitive rehabilitation in patients with acquired brain injury. *BMC medical informatics and decision making*, 14, 1–13. (Publisher: Springer)
- Soofi, A. A., & Ahmed, M. U. (2019). A systematic review of domains, techniques, delivery modes and validation methods for intelligent tutoring systems. *International Journal of Advanced Computer Science and Applications*, 10(3). (Publisher: Science and Information (SAI) Organization Limited)
- Steyvers, M., & Schafer, R. J. (2020). Inferring latent learning factors in large-scale cognitive training data. Nature Human Behaviour, 4(11), 1145–1155. (Publisher: Nature Publishing Group UK London)

Sun, S., Joy, M., & Griffiths, N. (2007). The use of learning objects and learning styles in a

multi-agent education system. Journal of Interactive Learning Research, 18(3), 381–398. (Publisher: Association for the Advancement of Computing in Education (AACE))

- Tacchino, A., Pedullà, L., Bonzano, L., Vassallo, C., Battaglia, M. A., Mancardi, G., ...
 Brichetto, G. (2015, August). A New App for At-Home Cognitive Training: Description and Pilot Testing on Patients with Multiple Sclerosis. JMIR mHealth and uHealth, 3(3), e4269. Retrieved 2023-06-26, from https://mhealth.jmir.org/2015/3/e85 (Company: JMIR mHealth and uHealth Distributor: JMIR mHealth and uHealth Institution: JMIR mHealth and uHealth Label: JMIR mHealth and uHealth Publisher: JMIR Publications Inc., Toronto, Canada) doi: 10.2196/mhealth.4269
- Tombaugh, T. N. (2006, January). A comprehensive review of the Paced Auditory Serial Addition Test (PASAT). Archives of Clinical Neuropsychology, 21(1), 53-76. Retrieved 2023-06-26, from https://doi.org/10.1016/j.acn.2005.07.006 doi: 10.1016/j.acn.2005.07.006

Tombaugh, T. N., & McIntyre, N. J. (1992). The Mini-Mental State Examination: A Comprehensive Review. Journal of the American Geriatrics Society, 40(9), 922-935. Retrieved 2023-08-11, from https://onlinelibrary.wiley.com/doi/abs/10.1111/j.1532-5415.1992.tb01992.x (_eprint: https://onlinelibrary.wiley.com/doi/pdf/10.1111/j.1532-5415.1992.tb01992.x) doi: 10.1111/j.1532-5415.1992.tb01992.x

- Treutwein, B. (1995). Adaptive psychophysical procedures. Vision research, 35(17), 2503–2522. (Publisher: Elsevier)
- Tsiakas, K., Abujelala, M., & Makedon, F. (2018, June). Task Engagement as Personalization
 Feedback for Socially-Assistive Robots and Cognitive Training. *Technologies*, 6(2), 49.
 Retrieved 2023-06-30, from https://www.mdpi.com/2227-7080/6/2/49 (Number: 2
 Publisher: Multidisciplinary Digital Publishing Institute) doi: 10.3390/technologies6020049
- Turnbull, A., Seitz, A., Tadin, D., & Lin, F. V. (2022). Unifying framework for cognitive training interventions in brain aging. Ageing Research Reviews, 101724. (Publisher: Elsevier)
- Vandewaetere, M., Desmet, P., & Clarebout, G. (2011). The contribution of learner characteristics in the development of computer-based adaptive learning environments.

Computers in Human Behavior, 27(1), 118–130. (Publisher: Elsevier)

- Vartanian, O., Coady, L., & Blackler, K. (2016, June). 3D Multiple Object Tracking Boosts Working Memory Span: Implications for Cognitive Training in Military Populations. *Military Psychology*, 28(5), 353–360. Retrieved 2023-06-23, from https://doi.org/10.1037/mil0000125 (Publisher: Routledge __eprint: https://doi.org/10.1037/mil0000125) doi: 10.1037/mil0000125
- Vater, C., Gray, R., & Holcombe, A. O. (2021). A critical systematic review of the Neurotracker perceptual-cognitive training tool. *Psychonomic bulletin & review*, 1–26. (Publisher: Springer)
- Vermeir, J. F., White, M. J., Johnson, D., Crombez, G., & Ryckeghem, D. M. L. V. (2020, August). The Effects of Gamification on Computerized Cognitive Training: Systematic Review and Meta-Analysis. JMIR Serious Games, 8(3), e18644. Retrieved 2023-07-27, from https://games.jmir.org/2020/3/e18644 (Company: JMIR Serious Games Distributor: JMIR Serious Games Institution: JMIR Serious Games Label: JMIR Serious Games Publisher: JMIR Publications Inc., Toronto, Canada) doi: 10.2196/18644
- Vladisauskas, M., Belloli, L. M. L., Fernández Slezak, D., & Goldin, A. P. (2022, March). A Machine Learning Approach to Personalize Computerized Cognitive Training Interventions. *Frontiers in Artificial Intelligence*, 5, 788605. Retrieved 2023-07-27, from https://www.frontiersin.org/articles/10.3389/frai.2022.788605/full doi: 10.3389/frai.2022.788605
- von Bastian, C. C., Belleville, S., Udale, R. C., Reinhartz, A., Essounni, M., & Strobach, T. (2022, January). Mechanisms underlying training-induced cognitive change. Nature Reviews Psychology, 1(1), 30-41. Retrieved 2023-06-26, from https://www.nature.com/articles/s44159-021-00001-3 (Number: 1 Publisher: Nature Publishing Group) doi: 10.1038/s44159-021-00001-3
- von Bastian, C. C., & Eschen, A. (2016, March). Does working memory training have to be adaptive? *Psychological Research*, 80(2), 181–194. doi: 10.1007/s00426-015-0655-z
- Vygotsky, L. S., & Cole, M. (1978). Mind in society: Development of higher psychological processes. Harvard university press.

- Webb, S. L., Loh, V., Lampit, A., Bateman, J. E., & Birney, D. P. (2018, June). Meta-Analysis of the Effects of Computerized Cognitive Training on Executive Functions: a Cross-Disciplinary Taxonomy for Classifying Outcome Cognitive Factors. *Neuropsychology Review*, 28(2), 232–250. Retrieved 2023-08-11, from https://doi.org/10.1007/s11065-018-9374-8 doi: 10.1007/s11065-018-9374-8
- Willis, S. L., Tennstedt, S. L., Marsiske, M., Ball, K., Elias, J., Koepke, K. M., ... ACTIVE
 Study Group, f. t. (2006, December). Long-term Effects of Cognitive Training on Everyday
 Functional Outcomes in Older Adults. JAMA, 296(23), 2805–2814. Retrieved 2023-07-06,
 from https://doi.org/10.1001/jama.296.23.2805
 doi: 10.1001/jama.296.23.2805
- Wilms, I. (2011). Using artificial intelligence to control and adapt level of difficulty in computer based, cognitive therapy–an explorative study. J. Cyberther. Rehabil, 4(3), 387–396.
- Wollesen, B., Janssen, T. I., Müller, H., & Voelcker-Rehage, C. (2022, April). Effects of cognitive-motor dual task training on cognitive and physical performance in healthy children and adolescents: A scoping review. Acta Psychologica, 224, 103498. doi: 10.1016/j.actpsy.2022.103498
- Xu, Q., Subbaraju, V., Cheong, C. H., Wang, A., Kang, K., Bashir, M., ... Lim, J.-H. (2018).
 Personalized serious games for cognitive intervention with lifelog visual analytics. In Proceedings of the 26th ACM international conference on Multimedia (pp. 328–336).
- Zebda, E., Manca, M., & Paternò, F. (2022). Document Towards adaptation of humanoid robot behaviour in serious game scenarios using reinforcement learning.. Retrieved 2023-06-30, from https://openportal.isti.cnr.it/doc?id=people____:: 361e469effa025f8b2481ded331245b0
- Zhang, H., Huntley, J., Bhome, R., Holmes, B., Cahill, J., Gould, R. L., ... Howard, R. (2019, August). Effect of computerised cognitive training on cognitive outcomes in mild cognitive impairment: a systematic review and meta-analysis. *BMJ Open*, 9(8), e027062. Retrieved 2023-06-26, from https://bmjopen.bmj.com/content/9/8/e027062 (Publisher: British Medical Journal Publishing Group Section: Mental health) doi: 10.1136/bmjopen-2018-027062

Zini, F., Le Piane, F., & Gaspari, M. (2022). Adaptive Cognitive Training with Reinforcement

Learning. ACM Transactions on Interactive Intelligent Systems (TiiS), 12(1), 1–29. (Publisher: ACM New York, NY)

Zinke, K., Zeintl, M., Rose, N. S., Putzmann, J., Pydde, A., & Kliegel, M. (2014, January).
Working memory training and transfer in older adults: effects of age, baseline performance, and training gains. *Developmental Psychology*, 50(1), 304–315. doi: 10.1037/a0032982