

Understanding and Querying Data Regardless of the Data Model

Ioana Manolescu

▶ To cite this version:

Ioana Manolescu. Understanding and Querying Data Regardless of the Data Model. VLDB Summer School 2023, Jul 2023, Cluj-Napoca, Romania. 2023. hal-04190926

HAL Id: hal-04190926 https://inria.hal.science/hal-04190926

Submitted on 30 Aug 2023

HAL is a multi-disciplinary open access archive for the deposit and dissemination of scientific research documents, whether they are published or not. The documents may come from teaching and research institutions in France or abroad, or from public or private research centers. L'archive ouverte pluridisciplinaire **HAL**, est destinée au dépôt et à la diffusion de documents scientifiques de niveau recherche, publiés ou non, émanant des établissements d'enseignement et de recherche français ou étrangers, des laboratoires publics ou privés.



Understanding and Querying Data Regardless of the Data Model

Ioana Manolescu, Inria and Institut Polytechnique de Paris, France



Leveraging Heterogeneous Data

- Motivation: Data Heterogeneity
- ESTOCADA: Heterogeneous Polystore Performance Through Views
 - How database geeks conquer heterogeneity
- ABSTRA: Understanding Data of Any Data Model
 - How absolute newbies conquer heterogeneity

- Motivation: Data Heterogeneity
- ESTOCADA: Heterogeneous Polystore Performance Through Views
 - How database geeks conquer heterogeneity
- ABSTRA: Understanding Data of Any Data Model
 - How absolute newbies conquer heterogeneity



- Motivation: Data Heterogeneity
- ESTOCADA: Heterogeneous Polystore Performance Through Views
 - How database geeks conquer heterogeneity
- ABSTRA: Understanding Data of Any Data Model
 - How absolute newbies conquer heterogeneity





- Motivation: Data Heterogeneity
- View-Based Data Integration
- STOCADA: Heterogeneous Polystore Performance Through Views
 - How database geeks conquer heterogeneity
- ABSTRA: Understanding Data of Any Data Model
 - How absolute newbies conquer heterogeneity





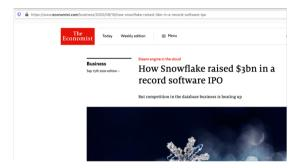
Part I

Motivation: Heterogeneous Data

Motivation: large-scale data management

Data management: a billion \$ market

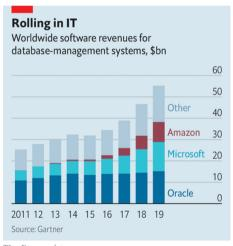
- Industry, trade, telecom, health, government, social, ...
- Data publishing, sharing, reusing



Motivation: large-scale data management

Data management: a billion \$ market

- Industry, trade, telecom, health, government, social, ...
- Data publishing, sharing, reusing



The Economist

Motivation: large-scale data management

Data management: a billion \$ market

- Industry, trade, telecom, health, government, social, ...
- Data publishing & sharing

Data heterogeneity

- Different data formats: relational, XML, JSON, RDF, property graphs, ...
- Replace but also frequently co-exist with other models

Data model heterogeneity: relational, XML

Relational model (also CSV): tables

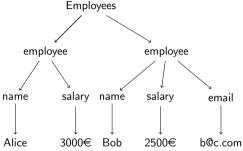
Employees

ID	name	salary
1	Alice	3000
2	Bob	2500

Query language: SQL (ISO Standard)

Most of the world's DB \$

Tree-structured models: **XML** trees



Query languages: XPath, XQuery, XSLT Great for: Web (XHTML), structured documents: finance, chemistry... medieval (TEI)





Data model heterogeneity: relational, XML

Relational model (also CSV): tables

Employees

ID	name	salary
1	Alice	3000
2	Bob	2500

Query language: SQL (ISO Standard)

Most of the world's DB \$

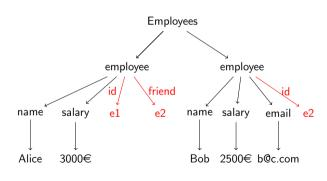
Tree-structured models: XML trees

```
<Employees>
  <employee> <name>Alice</name>
     <salary>3000€</salary>
  </employee>
  <employee> <name>Bob</name>
     <salary>2500€</salary>
     <email>b@c.com</email>
  </employee>
</Employees>
```

XML documents: not always trees

1. XML elements may have attributes

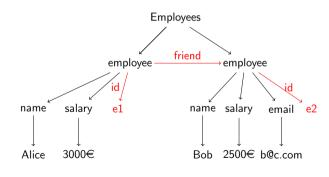
```
<Employees>
  <employee id="e1" friend="e2">
     <name>Alice</name>
     <salary>3000€</salary>
  </employee>
  <employee id="e2">
     <name>Bob</name>
     <salary>2500€</salary>
     <email>b@c.com</email>
  </employee>
</Employees>
```



XML documents: not always trees

2. An schema (Document Type Description or XML Schema) may state that id is a PK, and id is a FK

```
<Employees>
  <employee id="e1" friend="e2">
     <name>Alice</name>
     <salary>3000€</salary>
  </employee>
  <employee id="e2">
     <name>Bob</name>
     <salary>2500€</salary>
     <email>b@c.com</email>
  </employee>
</Employees>
```



Data model heterogeneity: JSON

Tree-structured model

```
[
    {"id": "1", "name": "Alice",
    "salary": "3000",
    "promoted": ["01/2020", "06/2022"]},
    {"id": "2", "name": "Bob",
    "salary": "2500"},
]
```



JavaScript Object Notation

Compact format for heterogeneous tree-structured data

Some confusion in the use of [] vs. {}

Key-value pairs are simplified JSON (maps only)

Among the simplest imaginable data models. No order. No schema, no query language. Put/get API.

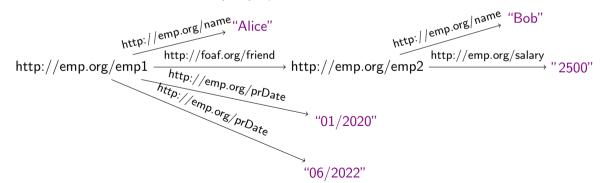


Very good for: (very) large, potentially heterogenous, tables, e.g., GoogleTables.

Data model heterogeneity: RDF graphs

RDF: Resource Description Framework, World Wide Web (W3C) standard (like XML, XPath, XQuery, etc.)

Resources identified by International Resource Identifiers (IRIs, previously URIs) Resources described by properties (IRIs) w/ atomic values. A value can be an IRI or a literal.



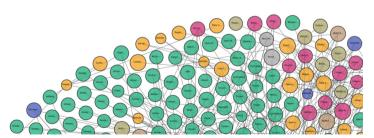
RDF graphs

RDF: Resource Description Framework, World Wide Web (W3C) standard Self-describing, unordered, semistructured

Best practice for sharing data, thus very present in the Open Data movement Query language: SPARQL

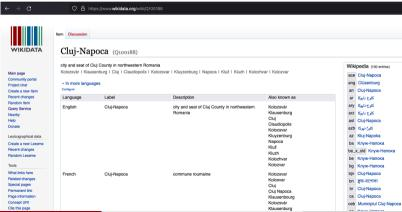
The Linked Open Data Cloud





RDF graphs

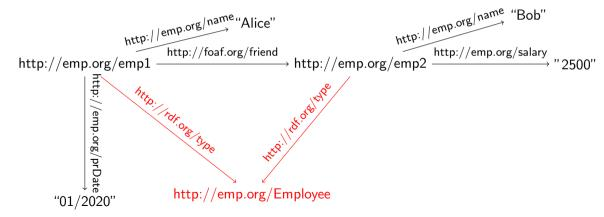
Best practice for sharing data, thus very present in the Open Data movement Used in knowledge graphs, e.g., DBPedia, Yago, WikiData E.g., Cluj is https://www.wikidata.org/wiki/Q100188



Adding meaning to RDF graph: types

They are optional

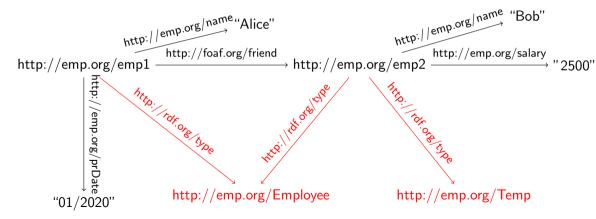
A resource can have zero or more types which can be related or not



Adding meaning to RDF graphs: types

They are optional

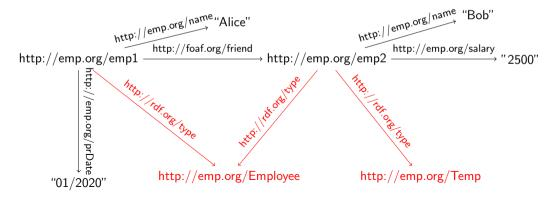
A resource can have zero or more types which can be related or not



Adding meaning to RDF graphs: ontologies

Optional, allow describing how types and properties are related. Simplest examples:

- http://emp.org/Temp is a subclass of http://emp.org/Employee'
- any resource having a http://emp.org/salary is an http://emp.org/Employee



Property graphs

Unlike RDF nodes, PG nodes contain their attributes.

Nodes can have zero or more labels. Relationships can also have attributes.

Industry first (Neo4J), then research, then (painfully, now) standards [11]



Data model heterogeneity: wrap-up

Models and strengths:

```
Tables CSV, relational (most mature; most regular ⇒ optimization)
```

Trees JSON, XML, K-V: Web content, structured documents, data exchange

Graphs RDF: Open Data; PGs: latest iteration of heterogeneous databases

Data model heterogeneity: wrap-up

Models and strengths:

Tables CSV, relational (most mature; most regular ⇒ optimization)

Trees JSON, XML, K-V: Web content, structured documents, data exchange

Graphs RDF: Open Data; PGs: latest iteration of heterogeneous databases

Support:

	Tables	XML	JSON	KV	RDF	PGs
Relational databases	√	✓	√	√	✓	√
XML databases		✓				
JSON databases			✓	√		
KV stores				√		
RDF databases					✓	√
PG databases					√	√

Data model heterogeneity: support (https://db-engines.com)

419 systems	in	ranking,	July	2023
-------------	----	----------	------	------

	Rank				Score		
Jul 2023	Jun 2023	Jul 2022	DBMS	Database Model	Jul 2023	Jun 2023	Jul 2022
1.	1.	1.	Oracle 🚹	Relational, Multi-model 🔟	1256.01	+24.54	-24.28
2.	2.	2.	MySQL	Relational, Multi-model 🛍	1150.35	-13.59	-44.53
3.	3.	3.	Microsoft SQL Server 11	Relational, Multi-model 🛍	921.60	-8.47	-20.53
4.	4.	4.	PostgreSQL []	Relational, Multi-model 🛍	617.83	+5.01	+1.96
5.	5.	5.	MongoDB 🚻	Document, Multi-model 👔	435.49	+10.13	-37.49
6.	6.	6.	Redis #	Key-value, Multi-model 🔟	163.76	-3.59	-9.86
7.	7.	7.	IBM Db2	Relational, Multi-model 🛍	139.81	-5.07	-21.40
8.	8.	8.	Elasticsearch	Search engine, Multi-model 👔	139.59	-4.16	-14.74
9.	9.	9.	Microsoft Access	Relational	130.72	-3.73	-14.37
10.	10.	10.	SQLite	Relational	130.20	-1.02	-6.48
11.	11.	1 3.	Snowflake 🖽	Relational	117.69	+3.55	+18.53
12.	12.	4 11.	Cassandra 🖽	Wide column	106.53	-2.03	-7.88
13.	13.	4 12.	MariaDB 🚹	Relational, Multi-model 📵	96.10	-1.21	-16.42
14.	14.	14.	Splunk	Search engine	87.12	-2.34	-11.09
15.	1 6.	15.	Microsoft Azure SQL Database	Relational, Multi-model 🛍	78.96	-0.01	-5.94
16.	4 15.	16.	Amazon DynamoDB 🚹	Multi-model 👔	78.81	-1.10	-5.13
17.	17.	17.	Hive	Relational	72.87	-2.65	-6.61
18.	18.	1 22.	Databricks	Multi-model 🔞	68.47	+2.65	+17.25
19.	19.	4 18.	Teradata	Relational, Multi-model 🛐	60.25	-2.39	-10.67
20.	20.	1 24.	Google BigQuery []	Relational	55.42	+0.78	+6.53
21.	21.	↑ 23.	FileMaker	Relational	53.32	-1.06	+2.12
22.	22.	4 19.	Neo4j 🔠	Graph	52.06	-0.71	-6.36

Short realist's answer:

It didn't happen so far!



Short realist's answer:

It didn't happen so far! Reality has its own way of casting votes.

Short realist's answer:

It didn't happen so far! Reality has its own way of casting votes.

In more details:

Short realist's answer:

It didn't happen so far! Reality has its own way of casting votes.

In more details:

Existing system It is hard/expensive/cumbersome to change the back-end database on which an organization runs.

Short realist's answer:

It didn't happen so far! Reality has its own way of casting votes.

In more details:

Existing system It is hard/expensive/cumbersome to change the back-end database on which an organization runs.

Existing data Specific datasets that we need to work with come in specific formats due to industry or company standards.

Short realist's answer:

It didn't happen so far! Reality has its own way of casting votes.

In more details:

Existing system It is hard/expensive/cumbersome to change the back-end database on which an organization runs.

Existing data Specific datasets that we need to work with come in specific formats due to industry or company standards.

Data doesn't die It is organizationally very hard to accept data deletion [16].

Short realist's answer:

It didn't happen so far! Reality has its own way of casting votes.

In more details:

Existing system It is hard/expensive/cumbersome to change the back-end database on which an organization runs.

Existing data Specific datasets that we need to work with come in specific formats due to industry or company standards.

Data doesn't die It is organizationally very hard to accept data deletion [16].

Migration is a pain Model conversion may lose some features, needs to invent others, is error-prone, leads to spaghetti systems.

Short realist's answer:

It didn't happen so far! Reality has its own way of casting votes.

In more details:

Existing system It is hard/expensive/cumbersome to change the back-end database on which an organization runs.

Existing data Specific datasets that we need to work with come in specific formats due to industry or company standards.

Data doesn't die It is organizationally very hard to accept data deletion [16].

Migration is a pain Model conversion may lose some features, needs to invent others, is error-prone, leads to spaghetti systems.

Variety has merit It makes sense to experiment with new systems, especially if/when they have better performance for specific tasks. We'll hear more about this.

Data heterogeneity: how to live with it?

Data integration: leverage data from several stores (sources)

- Sources may have different data models
- Sources may have different schemas (or no schema at all)
- Sources may have different query processing capabilities
- An individual source may be distributed

Main questions to be addressed in data integration systems

- What unified schema/interface do users get?
- How do we automatically process queries over this schema?
- How do we do so efficiently, taking best advantage of the available computation capabilities?

Part II

View-Based Data Integration

Views in Relational Databases

Relation Named set (or bags, in SQL) of tuples data!

Query First-order logic formula (or SQL query): computes some answers from the data.

View Named query.

- Virtual view: associates a name to a query. It can then be queried.
- Materialized view: the query result is computed and stored on disk. It can be used like any other table.

Schema A set of relations and/or views.

Virtual views in SQL

Base table:

Hotel

city	street	name	descr	price
Paris	Odéon	Flora	"Historic"	200
Bastia	Corniche	Hippocampe	"Modern"	175

View definition:

create view ParisHotels as select street, name, price from Hotel where city='Paris' and price < 210

Then:

select name from ParisHotels

returns:

name Flora

View allow defining another (possibly virtual) schema based on an existing schema.

View allow defining another (possibly virtual) schema based on an existing schema.

Very useful to integrate heterogeneous data sources

View allow defining another (possibly virtual) schema based on an existing schema. Very useful to integrate heterogeneous data sources

Data integration system

- A set of data sources, each with: data model, query language, and schema (also called <u>source</u> schemas).
- A mediator with its own DM, QL and global schema
- Queries are asked against the global schema
- Wrappers interface the sources to the mediator's model

(sources+mediator)

Query Mediator
Q schema

Source 1 ... Source n

schema

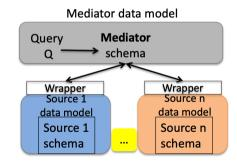
Common data model

schema

View allow defining another (possibly virtual) schema based on an existing schema. Very useful to integrate heterogeneous data sources

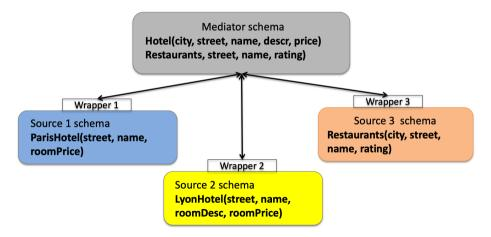
Data integration system

- A set of data sources, each with: data model, query language, and schema (also called <u>source</u> schemas).
- A mediator with its own DM, QL and global schema
- Queries are asked against the global schema
- Wrappers interface the sources to the mediator's model



Connecting the source schemas to the global schema

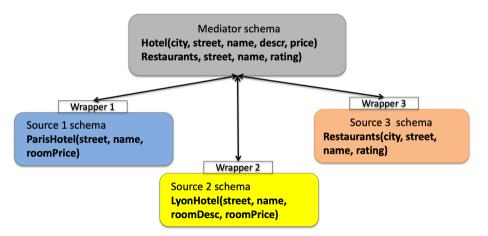
Sample scenario:



Connecting the source schemas to the global schema

Data only exists in the sources.

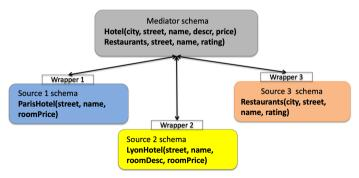
Applications can only query the global schema.



Connecting the source schemas to the global schema

How to specify the relation between

- The global schema accessible to applications, and...
- the source schemas reflecting the data...
- so that a query over the global schema can be **automatically translated** into a query over the source schemas ?



Connecting the source schemas to the global schema: Global-as-View (GAV)

Source 1	s1:ParisHotels(street, name, roomPrice)		
Source 2	s2:LyonHotel(street, name, roomDesc, roomPrice)		
Source 3	s3:Restaurant(city, street, name, rating)		
Global	Hotel(city, street, name, descr, price), Restaurant(city, street, name, rating)		

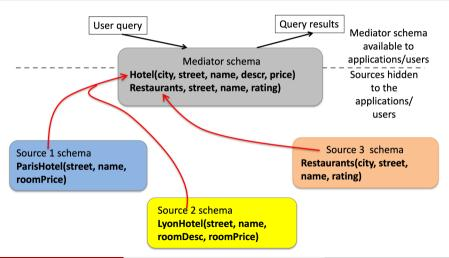
Defining Hotel as a view over the source schemas:

```
define view Hotel as select 'Paris' as city, street, name, null as descr, roomPrice as price from s1:ParisHotels union all select 'Lyon' as city, street, name, roomDesc as descr, price from s2:LyonHotel
```

Defining Restaurant as a view over the source schemas:

define view Restaurant as select * from s3:Restaurant

Connecting the source schemas to the global schema: Global-as-View (GAV)



```
define view Hotel as select 'Paris' as city, street, name, null as descr, roomPrice as price from s1:ParisHotels union all select 'Lyon' as city, street, name, roomDesc as descr, price from s2:LyonHotel
```

select * from Hotel where city='Paris' and price < 200	becomes:
select * from (select 'Paris' as city union select 'Lyon' as city)	
where city='Paris' and price < 200	which becomes:
select * from (select 'Paris' as city) where city='Paris' and price < 200	which becomes:
select * from s1:ParisHotels where price < 200	Source-only!

```
define view Hotel as select 'Paris' as city, street, name, null as descr, roomPrice as price from s1:ParisHotels union all select 'Lyon' as city, street, name, roomDesc as descr, price from s2:LyonHotel
```

define view Restaurant as select * from s3:Restaurant

```
select h.street, r.rating from Hotel h, Restaurant r
where h.city=r.city and r.city='Lyon' and h.street=r.street and h.price<200 becomes:
select h.street, r.rating
from (select 'Paris' as city... from s1:ParisHotels union all select 'Lyon' as
city... from s2:LyonHotel) h, (select * from s3:Restaurant) r
where h.city=r.city and r.city='Lyon' and h.street=r.street and h.price<200 which becomes:
```

where r.city='Lyon' and h.price<200 and h.street=r.street

```
define view Hotel as select 'Paris' as city, street, name, null as descr, roomPrice as price from s1:ParisHotels union all select 'Lyon' as city, street, name, roomDesc as descr, price from s2:LyonHotel

define view Restaurant as select * from s3:Restaurant
```

```
select h.street,r.rating
from (select ... from s2:LyonHotel) h, s3:Restaurant r
where r.city='Lyon' and h.street=r.street and h.price<200 which becomes:
select h.street, r.rating from s2:LyonHotel h, s3.Restaurant r
```

```
select h.street, r.rating from Hotel h, Restaurant r where h.city=r.city and r.city='Lyon' and h.street=r.street and h.price<200 has become: select h.street, r.rating from s2:LyonHotel h, s3.Restaurant r where r.city='Lyon' and h.price<200 and h.street=r.street
```

Query:

```
select h.street, r.rating from Hotel h, Restaurant r
where h.city=r.city and r.city='Lyon' and h.street=r.street and h.price<200 has become:
select h.street, r.rating from s2:LyonHotel h, s3.Restaurant r
where r.city='Lyon' and h.price<200 and h.street=r.street
```

How do we process this?

- s2 evaluates: select h.street from s2:LyonHotel h where h.price<200
- s3 evaluates: select r.rating, r.street from s3.Restaurant r where r.city='Lyon'
- Mediator joins the results, applies final projection

Concluding remarks on global-as-view (GAV)

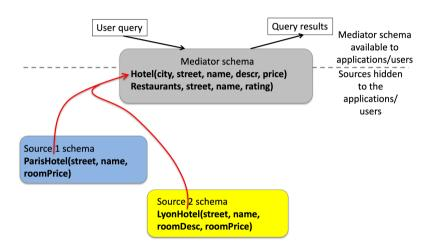
Query processing = view unfolding

- Just like querying views in a database
- Heuristic: push as many operators (select, project, join; navigate...) on the sources as possible

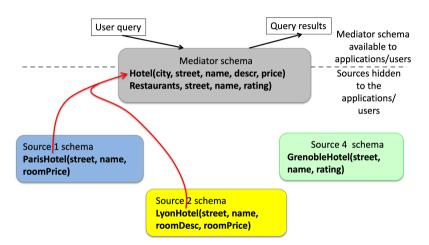
Weakness: source changes impact the global schema

- The global schema may need to change as parts of it may become invalid (undefined)
- As a consequence, applications may need to be rewritten!

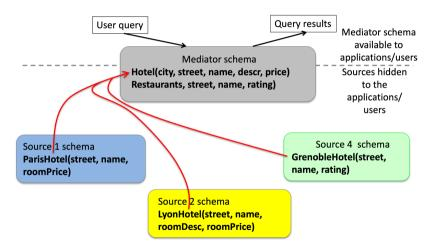
Global-as-view: adding a new source



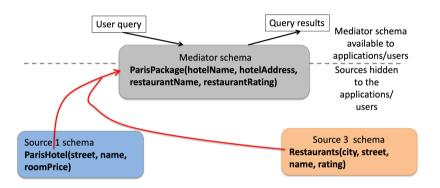
Global-as-view: Adding a new source



Global-as-view: adding a new source

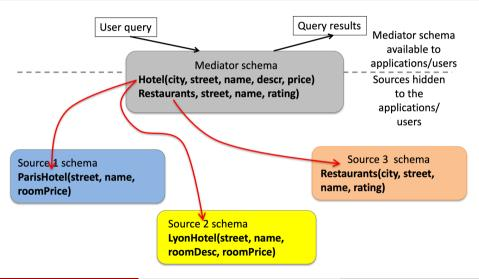


Global-as-view: removing a source



- If Source3.Restaurant withdraws, the ParisPackage relation in the global schema becomes empty.
- Applications cannot even access Source1. ParisHotels, even though it is still available.

Connecting the source schemas to the global schema: Local-as-view (LAV)



Connecting the source schemas to the global schema: Local-as-view (LAV)

```
s1:ParisHotel(street, name, roomPrice)
```

s2:LyonHotel(street, name, roomDesc, roomPrice)

s3:Restaurant(city, street, name, rating)

Global: Hotel(city, street, name, descr, price), Restaurant(city, street, name, rating)

Defining the sources as views over the global schema:

define view s1:ParisHotels as	select street, name, price as roomPrice from Hotel	
	where city='Paris'	
define view s2:LyonHotel as	select street, name, descr as roomDesc, price as roomPrice	
	from Hotel where city='Lyon'	
define view s3:Restaurant as	select * from Restaurant	

GAV and LAV have different expressive power

Some GAV scenarios cannot be expressed in LAV

```
create view ParisPackage as select ph.name as hotelName, ph.street as hotelAddress, r.name as restaurantName, r.rating as restaurantRating from s1:ParisHotel ph, s3:Restaurants r where r.city='Paris' and r.street=ph.street
```

- Only (hotel, restaurant) pairs that are on the same street in Paris
- Not expressible in LAV which describes each source individually w.r.t. the global schema, not in correlation with data from other sources

GAV and LAV have different expressive power

Some LAV scenarios cannot be expressed in GAV

- s3:MHotel(city, street, name, price) only has data about Marseille hotels
- s4:WHotel(city, street, name price) has only data about Wien hotels
- Hotel is defined as:
 - select * from MHotel union all select * from WHotel
- A query about hotels in Rome will also be sent to s3 and s4, although it will bring no results

Query processing in Local-as-View (LAV)

```
define view s1:ParisHotels as select street, name, price as roomPrice from Hotel where city='Paris' define view s2:LyonHotel as select street, name, descr as roomDesc, price as roomPrice from Hotel where city='Lyon' define view s3:Restaurant as select * from Restaurant
```

```
select h.street, h.price, r.rating
from Hotel h, Restaurant r
where r.city=h.city and h.street=r.street
```

Query processing in Local-as-View (LAV)

```
define view s1:ParisHotels as... from Hotel where city='Paris' define view s2:LyonHotel as... from Hotel where city='Lyon' define view s3:Restaurant as select * from Restaurant
```

Rewriting of the query using the views:

```
select h1.street, h1.price, r3.rating from s1:ParisHotels h1, s3:Restaurant r3 where h1.city=h3.city and h1.street=r3.street union all select h2.street, h2.price, r3.rating from s2:LyonHotels h2, s3:Restaurant r3 where h2.city=h3.city and h2.street=r3.street
```

Query processing in Local-as-View (LAV)

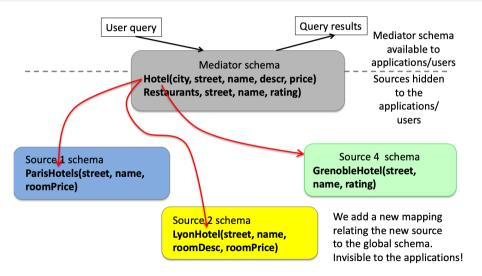
```
define view s1:ParisHotels as... from Hotel where city='Paris' define view s2:LyonHotel as... from Hotel where city='Lyon' define view s3:Restaurant as select * from Restaurant
```

Rewriting of the query using the views:

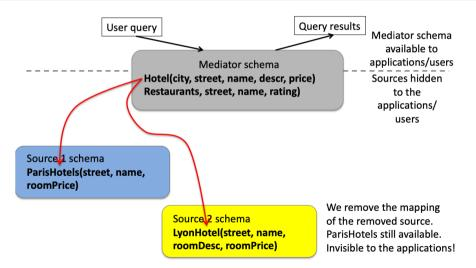
```
select h1.street, h1.price, r3.rating from s1:ParisHotels h1, s3:Restaurant r3 where h1.city=h3.city and h1.street=r3.street union all select h2.street, h2.price, r3.rating from s1:ParisHotels h2, s3:Restaurant r3 where h2.city=h3.city and h2.street=r3.street
```

How do we find this? It's more complicated NP-hard problem [14] in the size of views + query

Local-as-View: adding a new source



Local-as-View: removing a source



Concluding remarks on Local-as-View

Query processing: finding the query rewriting is significantly more complex

- NP-hard in the size of views + query, but...
- These are many orders of magnitude smaller than the data
- Practical algorithms have been proposed, in particular using chase and back-chase [15], improved since [2, 4], within ESTOCADA (see next)

The connection between sources and global schema is much more robust

- Sources can be added and/or removed with no impact on global schema
- Thus, no impact on applications.

Applicability to (any) distributed data management scenario

Views capture logical relationship between stored data collections and/or global schema (if any)

- Horizontal & vertical partitioning of a relation are just particular cases
 - Store FR sale in Paris, RO sale data in Cluj
 - Store current orders in Berlin, order history in Dublin
- Key-based distribution is just a particular case
 - Store on node i the records such that h(k) = i

Integrity Constraints: express human knowledge about a domain.

• *IC*: "Every restaurant has a sanitary license".

View	Query	Rewriting
"All restaurants"	"All restaurants with a license"	?

Integrity Constraints: express human knowledge about a domain.

• *IC*: "Every restaurant has a sanitary license".

View	Query	Rewriting
"All restaurants"	"All restaurants with a license"	?

• Without IC, the view may return wrong answers (restaurants without a license)!

Integrity Constraints: express human knowledge about a domain.

• *IC*: "Every restaurant has a sanitary license".

View	Query	Rewriting
"All restaurants"	"All restaurants with a license"	?

- Without IC, the view may return wrong answers (restaurants without a license)!
- Knowing IC, the view is a perfect rewriting.

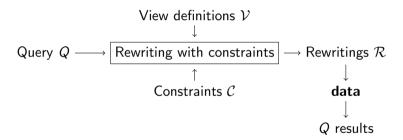
Integrity Constraints: express human knowledge about a domain.

• IC: "Every restaurant has a sanitary license".

View	Query	Rewriting
"All restaurants"	"All restaurants with a license"	?

- Without IC, the view may return wrong answers (restaurants without a license)!
- Knowing IC, the view is a perfect rewriting.
- How do we find this? Provenance-Aware Chase & Backchase [15], LAV style

Rewriting with integrity constraints using an algorithm such as PACB [15]



Part III

ESTOCADA: View-Based Rewriting for Polystores

Joint work with: Rana Al-Otaibi (UCSD, now Microsoft Research), Alin Deutsch (UCSD),

Bogdan Cautis (U. Paris-Saclay), D. Bursztyn, S. Zampetakis (Inria)

Polystores: modern heterogeneous Big Data management systems

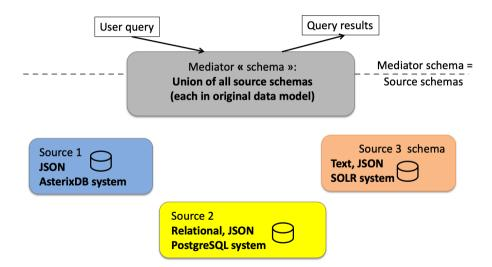
- A set of data stores, each supporting one or several data models
 - PostgreSQL supports relational, XML, JSON
- Each store can evaluate queries in some language / dialect
- Each store may have better performance on some operations
 - SOLR extremely good at full-text search; no ⋈
 - PostgreSQL good at σ , π , \bowtie , grouping; some JSON, XML querying
 - Redis good at key-value look-up; no ⋈

Polystores: modern heterogeneous Big Data management systems

- A set of data stores, each supporting one or several data models
 - PostgreSQL supports relational, XML, JSON
- Each store can evaluate queries in some language / dialect
- Each store may have better performance on some operations
 - SOLR extremely good at full-text search; no ⋈
 - PostgreSQL good at σ , π , \bowtie , grouping; some JSON, XML querying
 - Redis good at key-value look-up; no ⋈

ESTOCADA [2, 3, 4]: How to leverage the best performance available in the system?

Connecting the source schemas to the global schema: ESTOCADA



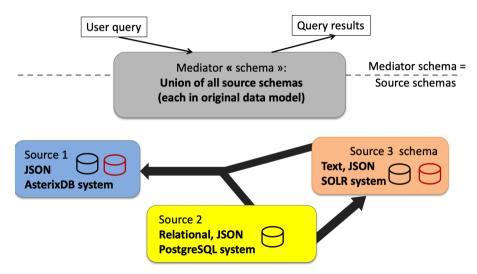
Polystores: modern heterogeneous Big Data management systems

- A set of data stores, each supporting one or several data models
 - PostgreSQL supports relational, XML, JSON
- Each store can evaluate queries in some language / dialect

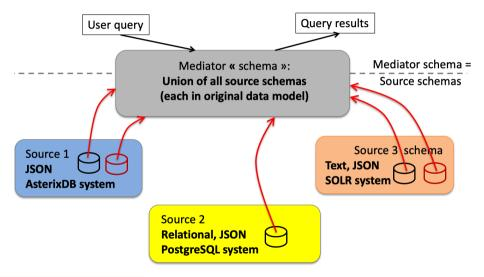
ESTOCADA [2, 3]: How to leverage the best performance across all stores?

- Move (migrate) data from one store to another, since they all cooperate
 - Materialize, in one store, view(s) over data from other store(s)

Connecting the source schemas to the global schema: ESTOCADA



Connecting the source schemas to the global schema: ESTOCADA (LAV)



Polystores: modern heterogeneous Big Data management systems

- A set of data stores, each supporting one or several data models
 - PostgreSQL supports relational, XML, JSON
- Each store can evaluate queries in some language(s)/dialects

ESTOCADA [2, 3]: How to leverage the best performance across all stores?

- 1 Move (migrate) data from one store to another, since they all cooperate
 - Materialize, in one store, view(s) over data from other store(s)

How to write views and gueries across data models?

```
Query Block Trees (QBT) cross-model query language: select from some data model(s),
return in another data model
View V_1:
FOR AJ: { SELECT M. patientID AS patientID,
                 A.admissionID AS admissionID.
                 A.report AS report
               MIMIC M. M. admissions A}
RETURN SJ:{"patientID":patientID.
            "admissionID":admissionID.
            "report": report }
View V_2:
FOR AJ: { SELECT
                 M.patientID AS patientID,
                 A.admissionID AS admissionID.
                 A admissionLoc AS admissionLoc
                 A.admissionTime AS admissionTime
                MIMIC M, M.admissions A}
RETURN PR:{patientID.admissionID.
            admissionLoc.admissionTime }
```

- A I. AsterixDB's JSON query language
- SJ: SOLR's JSON query language
- PR: PostgreSQL SQL
- ... add your own!
- QBT resembles CloudMDSQL [17] + nesting

How to write views and gueries across data models?

```
Query Block Trees (QBT) cross-model query language: select from some data model(s),
return in another data model
View V_1:
FOR AJ: { SELECT M. patientID AS patientID,
                 A.admissionID AS admissionID,
                 A.report AS report
               MIMIC M. M. admissions A}
RETURN SJ:{"patientID":patientID.
            "admissionID":admissionID.
            "report": report }
View V_2:
FOR AJ: { SELECT M. patientID AS patientID,
                 A.admissionID AS admissionID.
                 A admissionLoc AS admissionLoc
                 A.admissionTime AS admissionTime
                MIMIC M, M.admissions A}
RETURN PR:{patientID.admissionID.
            admissionLoc.admissionTime }
```

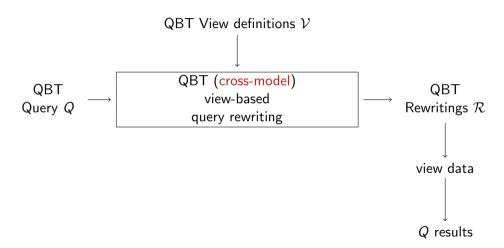
One QBT block: FOR ... RETURN ...

- One QBT block: FOR RETURN
- QBTs can be arbitrarily nested

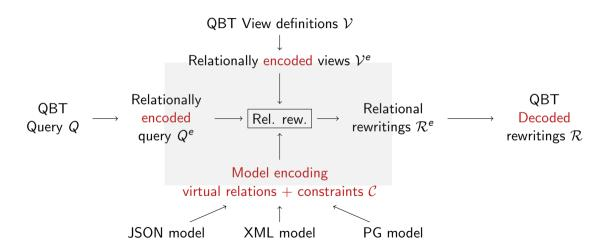
Sample query against JSON data originally stored in AsterixDB

```
How to rewrite it using PostgreSQL and SOLR views?
FOR AJ: {SELECT M.patientID AS patientID,
               A.admissionLoc AS admissionID,
               A.admissionTime AS admissionTime,
               P.drug AS drug
        FROM LABITEM L. MIMIC M. M. admissions A.
               A.labevents LE, A.prescriptions P
        WHERE L.itemID=LE.labItemID AND
               L.category='blood' AND L.flag ='abnormal' AND
               P.drugtype='additive' AND
               contains(report, 'coronary artery')}
RETURN AJ: { "patientID": patientID, "drug": drug,
           "admissionLoc":admissionLoc.
           "admissionTime":admissionTime}
```

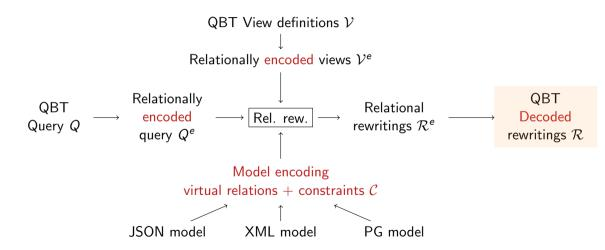
ESTOCADA view-based query rewriting problem



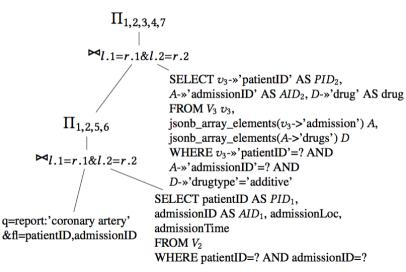
ESTOCADA view-based rewriting approach



ESTOCADA view-based rewriting approach

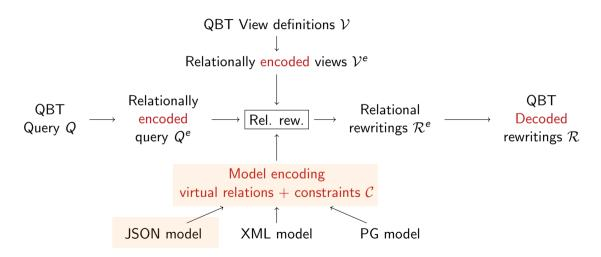


Our target: QBT decoded rewriting ${\cal R}$



- Each leaf is a source query
- Top ⋈, Π evaluated by a mediator [10]

ESTOCADA view-based rewriting approach



Encoding the JSON data model in ESTOCADA

Virtual Relational Encoding of JSON (VREJ) schema and integrity constraints

Constraints:

Describing the data:

$$Collection_J(name, id)$$

 $Child_J(pld, cld, key, type)$

Needed for modelling:

$$Eq_J(x,y)$$

 $Value_J(x,y)$

$$Collection_J(n,x) \wedge Collection_J(n,y) \rightarrow x = y$$
 (1)

$$Child_J(p, c_1, k, t) \wedge Child_J(p, c_2, k, t) \rightarrow c_1 = c_2$$
 (2)

$$Eq_J(x,y) \rightarrow Eq_J(y,x)$$
 (3)

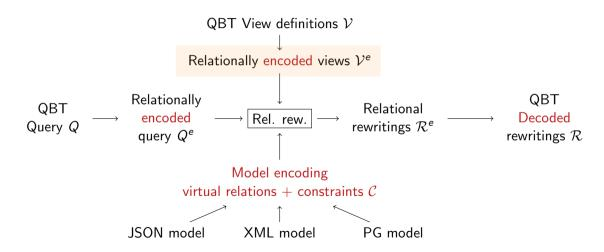
$$Eq_J(x,y) \wedge Eq_J(y,z) \rightarrow Eq_J(x,z)$$
 (4)

$$Eq_J(p,p') \wedge Child_J(p,c,k,t) \rightarrow$$

$$\exists c' \ Eq_J(c,c') \land Child_J(p',c',k,t)$$
 (5)

$$Value_J(i, v_1) \wedge Value_J(i, v_2) \rightarrow v_1 = v_2$$
 (6)

ESTOCADA view-based rewriting approach



Relational encoding of cross-model view V_2

```
View V_2:
              FOR AJ: { SELECT M. patientID AS patientID,
                                 A.admissionID AS admissionID,
                                 A.admissionLoc AS admissionLoc
                                 A.admissionTime AS admissionTime
                                MIMIC M. M. admissions A}
              RETURN PR:{patientID.admissionID.
                           admissionLoc, admissionTime }
MIMIC(M),
Child (M, patientID," patientID", "o").
                                                           "o": object (or map) type
Child (M,A," admissions"," o"),
Child<sub>1</sub>(A,admissionID,"admissionID","o"),
Child (A.admissionLoc, "admissionLoc", "o"),
Child<sub>1</sub>(A,admissionTime,"admissionTime","o"),
Child _{I}(A, report, "reports", "o") \rightarrow
V_2(patientID.admissionID.admissionLoc.admissionTime)
```

Sample experimental benefits [2]

Dataset: Medical Information Mart for Intensive Care (MIMIC-III), real-life, JSON (46 GB) **Query**: for the patients with "coronary artery" issues, and abnormal blood test results, find the date/time of admission, their previous location (e.g., emergency room, clinic referral), and the drugs of type "additive" prescribed

Single-system (JSON) evaluation

AsterixDB	SparkSQL	MongoDB	PostgreSQL JSON
25 min	> 60 min	16 min	12.6 min

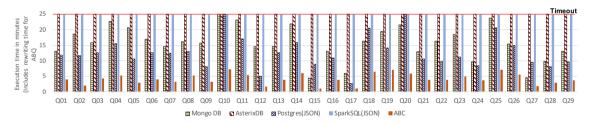
Materialized views:

- V_1 (SOLR): IDs of patients and their hospital admission data, caregivers' reports, notes on the patients' stay

 full-text search for "coronary artery"
- ullet V₂ (Postgres): patients metadata, hospital admission information (admission time and patients' location) great join algos
- V_3 (Postgres JSON): drugs prescribed for each patient with "abnormal blood" test results

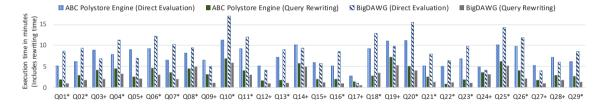
Execution using mat. views filter(V_1) $\bowtie V_3 \bowtie V_2$: 5.7 min

Query speed-up: comparison with single-store [2]



ESTOCADA: Relational and JSON views in Postgres, JSON views in SOLR

Query speed-up: comparison with BigDawg [12] polystore



ESTOCADA wrap-up

- In any setting, materialized views have the biggest potential for performance improvement
- In a polystore setting, unequal source capabilities and performance further motivate moving (or copying) parts of the data across sources
- Rewrite a query into a QBT over one or more sources and/or view, distribute computation across sources
- Efficient rewriting w/formal guarantees distinguishing from comparable systems, e.g., [1]
- The same benefits extend to mixed RA $(\sigma, join, \pi)$ LA $(+, \times, ^T, \ldots)$ workloads DB/ML [3, 4].
- Demo in Docker instance at: https://gitlab.inria.fr/cedar/estocada-public/-/tree/master/ estocada-MDD-tutorial
- Automatic recommendation of materialized views ongoing

Part IV

ABSTRA: Abstracting Data of Any Model

Joint work with Nelly Barret (Inria), Prajna Upadhyay (Inria, now IIT Khanpur)

I was born in communist Romania, then a dictatorship. Estimated victims 1945-1989: 500.000 to 2M (https://ro.wikipedia.org/wiki/Rom%C3%A2nia_comunist%C4%83)

I was born in communist Romania, then a dictatorship. Estimated victims 1945-1989: 500.000 to 2M (https://ro.wikipedia.org/wiki/Rom%C3%A2nia_comunist%C4%83)

Fall of communism in Romania: 1142 dead, 3138 wounded. No one has been tried / convicted for that.



I was born in communist Romania, then a dictatorship. Estimated victims 1945-1989: 500.000 to 2M (https://ro.wikipedia.org/wiki/Rom%C3%A2nia_comunist%C4%83)

Fall of communism in Romania: 1142 dead, 3138 wounded. No one has been tried / convicted for that.

Functional free press is an important ingredient for democracy

- To debate and express dissent
- To analyze and expose society's functioning



I was born in communist Romania, then a dictatorship. Estimated victims 1945-1989: 500.000 to 2M (https://ro.wikipedia.org/wiki/Rom%C3%A2nia_comunist%C4%83)

Fall of communism in Romania: 1142 dead, 3138 wounded. No one has been tried / convicted for that.

Functional free press is an important ingredient for democracy

- To debate and express dissent
- To analyze and expose society's functioning

Overall, low IT use/literacy in newsrooms

- Writers, not geeks
- Yet data skills needed more than ever


Research projects with Le Monde, radiofrance since 2015





Data analysis needs for journalism

- The application domain follows the topic of interest: news cycle, or investigation topic.
- Journalists use whatever data they can get their hands on. Different data models! (All that we discussed + text, Office, etc.)



- Journalists are familiar with text and documents > spreadsheet ≫ anything else
- Data producers often uncollaborative ⇒ documentation, schema missing

Data analysis needs for journalism

- The application domain follows the topic of interest: news cycle, or investigation topic.
- Journalists use whatever data they can get their hands on. Different data models! (All that we discussed + text, Office, etc.)



- Journalists are familiar with text and documents > spreadsheet ≫ anything else
- Data producers often uncollaborative ⇒ documentation, schema missing
- Data understanding conditions even the earliest stages of journalistic work!

Focus on (semi)structured data formats: RDBs, CSV, JSON, XML, RDF, PGs, ...

Core principles

Do not expose data model details.

Focus on (semi)structured data formats: RDBs, CSV, JSON, XML, RDF, PGs, ...

Core principles

- Do not expose data model details.
- Any application dataset (tabular/RDB, tree- or graph-oriented) contains some entities connected by some relationships. Find and (graphically) show these!

Focus on (semi)structured data formats: RDBs, CSV, JSON, XML, RDF, PGs, ...

Core principles

- Do not expose data model details.
- Any application dataset (tabular/RDB, tree- or graph-oriented) contains some entities connected by some relationships. Find and (graphically) show these!
 - Entities may have nested structure

Focus on (semi)structured data formats: RDBs, CSV, JSON, XML, RDF, PGs, ...

Core principles

- 1 Do not expose data model details.
- Any application dataset (tabular/RDB, tree- or graph-oriented) contains some entities connected by some relationships. Find and (graphically) show these!
 - Entities may have nested structure
- Set users control on how much information they want.

ABSTRA project [7, 8, 9]. Code and (many) examples:

https://team.inria.fr/cedar/projects/abstra/

Sample abstraction of an XMark XML document



Application benchmark: online auctions site

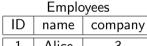
3M nodes, 80 different labels, on 124 labeled paths

Dataset abstraction stages

- Turn any dataset into a graph
 - Based on ConnectionLens [5, 6]
 - Addition of extracted entity nodes
- Summarize the graph: equivalent nodes grouped in collections
- Identify (nested) entities:
 - Select some collections as entity roots
 - Determine each entity's boundaries
- Classify entities: assign a human-understandable name
- 6 Identify relationships between entities

Relational data conversion into graph

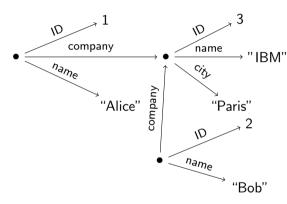
Relational model (also CSV): tables



1 Alice 3 2 Bob 3

Companies

ID	name	city
3	IBM	Paris



XML, JSON, RDF: direct translation; PGs: similar to relational + nodes for relationships

Normalized graph: make all edges unlabeled

Reverse each data model's guidelines for representing "similar things":

Relations all nodes representing tuples of the same table

Reverse each data model's guidelines for representing "similar things":

Relations all nodes representing tuples of the same table

CSV all nodes representing rows

Reverse each data model's guidelines for representing "similar things":

Relations all nodes representing tuples of the same table

CSV all nodes representing rows

XML all XML elements w/ same name

Reverse each data model's guidelines for representing "similar things":

Relations all nodes representing tuples of the same table

CSV all nodes representing rows

XML all XML elements w/ same name

JSON all nodes on the same path from the root

Reverse each data model's guidelines for representing "similar things":

Relations all nodes representing tuples of the same table

CSV all nodes representing rows

XML all XML elements w/ same name

JSON all nodes on the same path from the root

RDF (i) typed nodes are equivalent if they have the same set of types; (ii) untyped nodes are grouped according to a flexible notion of property cliques [13]

Reverse each data model's guidelines for representing "similar things":

Relations all nodes representing tuples of the same table

CSV all nodes representing rows

XML all XML elements w/ same name

JSON all nodes on the same path from the root

- RDF (i) typed nodes are equivalent if they have the same set of types; (ii) untyped nodes are grouped according to a flexible notion of property cliques [13]
- PGs (i) nodes with the same label set are equivalent; (ii) relationship nodes corresponding to relationships of the same type are equivalent

Reverse each data model's guidelines for representing "similar things":

Relations all nodes representing tuples of the same table

CSV all nodes representing rows

XML all XML elements w/ same name

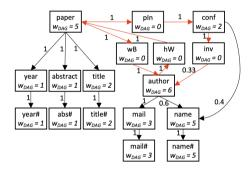
JSON all nodes on the same path from the root

- RDF (i) typed nodes are equivalent if they have the same set of types; (ii) untyped nodes are grouped according to a flexible notion of property cliques [13]
- PGs (i) nodes with the same label set are equivalent; (ii) relationship nodes corresponding to relationships of the same type are equivalent

And: for all $x_1 \equiv x_2$ and label a, if $x_1 \stackrel{a}{\to} y_1, x_2 \stackrel{a}{\to} y_2$ and y_1, y_2 are leaves, then $y_1 \equiv y_2$.

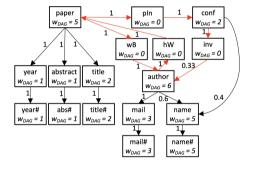
Graph summarization result: collection graph

Each set of equivalent nodes is a collection; collections make up the collections graph



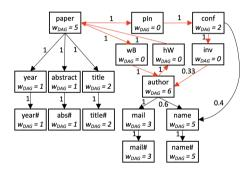
Red edges belong to cycles year# is the collection of values of the nodes in the year collection

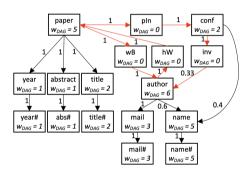
Selecting entities and their boundaries



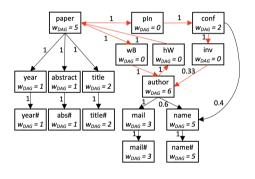
We need to:

- Select some collections as entity roots;
- For each selected entity root, determine which other collections are in its boundary
- Until we identify k entities and/or f% of the data is reflected in the returned entities.

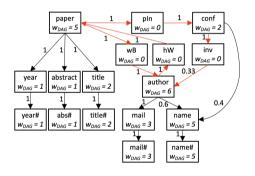




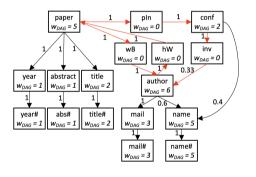
Must contain more than one node




- Must contain more than one node
- The more attributes, the better



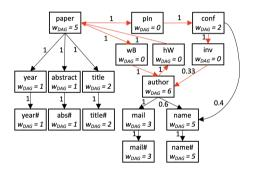
- Must contain more than one node
- The more attributes, the better
- The more descendant attributes, the better
 - \Rightarrow backward data weight propagation



- Must contain more than one node
- The more attributes, the better
- The more descendant attributes, the better
 ⇒ backward data weight propagation
- More general: compute PageRank on the inverse collection graph: nodes with many descendant attributes are favored

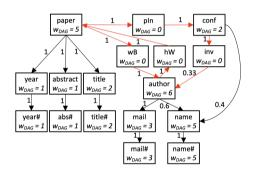


- Must contain more than one node
- The more attributes, the better
- The more descendant attributes, the better
 ⇒ backward data weight propagation
- More general: compute PageRank on the inverse collection graph: nodes with many descendant attributes are favored
- Pick the highest-rank collection as the root of the next selected entity

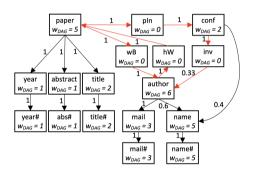


- Must contain more than one node
- The more attributes, the better
- The more descendant attributes, the better
 ⇒ backward data weight propagation
- More general: compute PageRank on the inverse collection graph: nodes with many descendant attributes are favored
- Pick the highest-rank collection as the root of the next selected entity

Assume paper is selected.

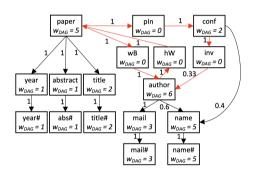


In the boundary of the entity rooted in c, we include any other collection c^\prime




In the boundary of the entity rooted in c, we include any other collection c^\prime

• Such that there is a path $c \rightsquigarrow c'$ with no in-cycle edges



In the boundary of the entity rooted in c, we include any other collection c'

- Such that there is a path $c \rightsquigarrow c'$ with no in-cycle edges
- And along this path, each edge $c_i \rightarrow c_j$ satisfies:
 - Each node in c_i as at most one child in c_j;
 and/or
 - At least x% of the nodes in c_j have a parent in c_i .

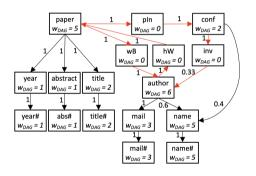


In the boundary of the entity rooted in c, we include any other collection c'

- Such that there is a path $c \rightsquigarrow c'$ with no in-cycle edges
- And along this path, each edge $c_i \rightarrow c_j$ satisfies:
 - Each node in c_i as at most one child in c_j;
 and/or
 - At least x% of the nodes in c_j have a parent in c_i .

The **paper** entity includes: year, abstract, title (allowing in-cycle edges: all the collections)

Selecting the entities

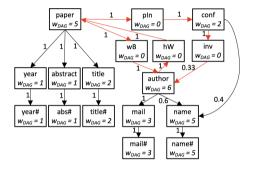


repeat

- Compute PageRank on collection graph
- Highest-rank node \rightarrow root of next entity e
- Assign other collections in e's boundary
- Update the collection graph:
 - remove e's root + outgoing edges
 - remove every collection in e's boundary that contributed only to it
 - reduce the weights of the other collections in e's boundary

 $\underline{\text{until}}\ k$ entities selected and/or f% of the data is reflected

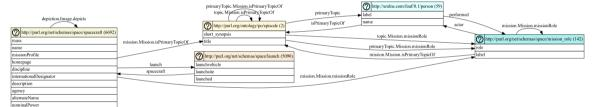
Finding the relationships



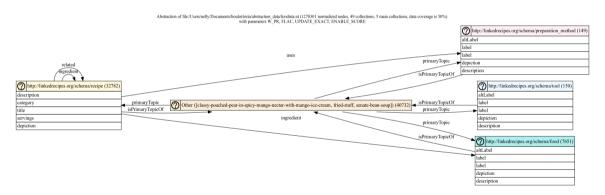
- For each c_1 , root of entity e_1
 - For each path $c_1 \rightsquigarrow c_2$ where c_2 is the root of e_2
 - ullet Create a relationship $e_1
 ightarrow e_2$ with the labels on the path

Abstraction of NASA RDF graph

Abstraction of file/Users/nelly/Documents/boulot/inria/abstraction-work/../data-CL/rd/inasa.nt (156465 normalized nodes, 61 collections, 5 main collections, data coverage is 89%)
with parameters W. PR. FLAC LIPDATE EXACT ENABLE SCORE



Abstraction of Foodista RDF graph



General Conclusion

- Data heterogeneity is here to stay.
 - Each model is particularly good for some things... and many applications need several of these
 - Relational leads to most efficient evaluation but is rigid.
 - Nested formats, e.g., JSON, much more flexible.
- Many systems support several models, but not with the same performance
 - Your full-text search predicate could kill you
 - JSON index available at 1st but not at 2nd nesting level...
 - Poor RDF reasoning support in IBM DB2
 - "Export" Spark computations in Java streams, etc.
- ESTOCADA: View-based rewriting allows to deploy data fragments where they are most efficiently processed
- ABSTRA: Beyond the heterogeneity, find entities and relationships in application datasets.

References I

- [1] Divy Agrawal, Sanjay Chawla, Bertty Contreras-Rojas, Ahmed K. Elmagarmid, Yasser Idris, Zoi Kaoudi, Sebastian Kruse, Ji Lucas, Essam Mansour, Mourad Ouzzani, Paolo Papotti, Jorge-Arnulfo Quiané-Ruiz, Nan Tang, Saravanan Thirumuruganathan, and Anis Troudi.
 RHEEM: enabling cross-platform data processing may the big data be with you!
 PVLDB, 2018.
- [2] Rana Alotaibi, Damian Bursztyn, Alin Deutsch, Ioana Manolescu, and Stamatis Zampetakis. Towards Scalable Hybrid Stores: Constraint-Based Rewriting to the Rescue. In SIGMOD, June 2019.
- [3] Rana Alotaibi, Bogdan Cautis, Alin Deutsch, Moustafa Latrache, Ioana Manolescu, and Yifei Yang. ESTOCADA: towards scalable polystore systems. Proc. VLDB Endow., 13(12):2949–2952, 2020.
- [4] Rana Alotaibi, Bogdan Cautis, Alin Deutsch, and Ioana Manolescu. HADAD: A lightweight approach for optimizing hybrid complex analytics queries. In <u>SIGMOD</u>, pages 23–35. ACM, 2021.
- [5] Angelos Anadiotis, Oana Balalau, Théo Bouganim, et al. Empowering investigative journalism with graph-based heterogeneous data management. IEEE DEBull., 2021.
- [6] Angelos Anadiotis, Oana Balalau, Catarina Conceicao, et al. Graph integration of structured, semistructured and unstructured data for data journalism. Inf. Systems, 104, 2022.

References II

- [7] Nelly Barret, Antoine Gauquier, Jia Jean Law, and Ioana Manolescu.
 Pathways: entity-focused exploration of heterogeneous data graphs (demonstration).
 In ESWC, 2023.
- [8] Nelly Barret, Ioana Manolescu, and Prajna Upadhyay.Abstra: toward generic abstractions for data of any model (demonstration). In CIKM, 2022.
- [9] Nelly Barret, Ioana Manolescu, and Prajna Upadhyay. Computing generic abstractions from application datasets. In EDBT, 2024.
- [10] Raphaël Bonaque, Tien Duc Cao, Bogdan Cautis, François Goasdoué, Javier Letelier, Ioana Manolescu, Oscar Mendoza, Swen Ribeiro, Xavier Tannier, and Michaël Thomazo.

Mixed-instance querying: a lightweight integration architecture for data journalism.

In VLDB, September 2016.

- [11] Alin Deutsch, Nadime Francis, Alastair Green, Keith Hare, Bei Li, Leonid Libkin, et al. Graph pattern matching in GQL and SQL/PGQ. In SIGMOD, 2022.
- [12] J. Duggan, A. J. Elmore, M. Stonebraker, M. Balazinska, B. Howe, J. Kepner, S. Madden, D. Maier, T. Mattson, and S. B. Zdonik. The BigDAWG polystore system. SIGMOD, 2015.

References III

- [13] François Goasdoué, Pawel Guzewicz, and Ioana Manolescu. RDF graph summarization for first-sight structure discovery. The VLDB Journal, 29(5), April 2020.
- [14] Alon Y. Halevy. Answering queries using views: A survey. The VLDB Journal, 10(4), December 2001.
- [15] Ioana Ileana, Bogdan Cautis, Alin Deutsch, and Yannis Katsis. Complete yet practical search for minimal query reformulations under constraints. In SIGMOD, 2014.
- [16] Martin L. Kersten and Lefteris Sidirourgos. A database system with amnesia. In CIDR. www.cidrdb.org, 2017.
- [17] Boyan Kolev, Patrick Valduriez, Carlyna Bondiombouy, Ricardo Jiménez-Peris, Raquel Pau, and José Pereira. Cloudmdsql: querying heterogeneous cloud data stores with a common language. Distributed and parallel databases, 2016.