

Random Neural Networks and applications Gerardo Rubino

▶ To cite this version:

Gerardo Rubino. Random Neural Networks and applications. Doctoral. Engineering School, Montevideo, Uruguay. 2022. hal-03901350

HAL Id: hal-03901350 https://inria.hal.science/hal-03901350

Submitted on 15 Dec 2022

HAL is a multi-disciplinary open access archive for the deposit and dissemination of scientific research documents, whether they are published or not. The documents may come from teaching and research institutions in France or abroad, or from public or private research centers. L'archive ouverte pluridisciplinaire **HAL**, est destinée au dépôt et à la diffusion de documents scientifiques de niveau recherche, publiés ou non, émanant des établissements d'enseignement et de recherche français ou étrangers, des laboratoires publics ou privés.

Random Neural Networks and applications

G. Rubino

INRIA Rennes, France

Nov 2022

G. Rubino (INRIA Rennes, France)

RNNs & applications

Nov 2022 1/50

イロト イヨト イヨト イヨト

Outline

- $1 \mathsf{RNNs}$
- 2 Queuing origins
- 3 An application to QoE analysis
- 4 Extension in the Reservoir Computing class
- 5 Some references

G. Rubino (INRIA Rennes, France)

RNNs & applications

Nov 2022 2 / 50

▲□▶ ▲□▶ ▲ □▶ ▲ □▶ ▲ □ ● ● ● ●

1 — RNNs

Outline

- $1 \mathsf{RNNs}$
- 2 Queuing origins
- 3 An application to QoE analysis
- 4 Extension in the Reservoir Computing class
- 5 Some references

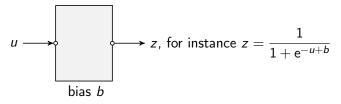
G. Rubino (INRIA Rennes, France)

RNNs & applications

Nov 2022 3 / 50

1 — RNNs Classic artificial neurons

• A "classic artificial neuron" can be identified with its activation function, that is, can be seen as a real function of a real variable.



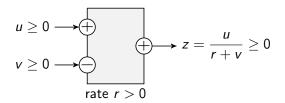
- We consider *b* as a parameter of the function/neuron.
- There are many different activation functions used in practice: $z = \tanh(u b), \ z = 1(u \ge b), \ z = (x b)^+$ (ReLU), ...
- Then, we build Neural Network by interconnecting these functions using real weights...

G. Rubino (INRIA Rennes, France)

Nov 2022 4 / 50

Random Neurons

 A Random Neuron is a parametric positive real function of two real positive variables or "ports", one called the "positive port", the other one being the "negative port".



- We see r > 0, the *rate* of the neuron, as a parameter.
- There are variants of this model. The main one is $z = \min(u/(r+v), 1)$ (the original one).
- Inventor: Erol Gelenbe, Imperial College, in the late 80s.
- Observe that there is nothing random here.

G. Rubino (INRIA Rennes, France)

RNNs & applications

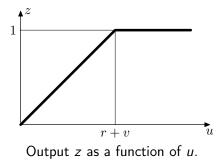
Nov 2022 5 / 50

(I) < ((()) < (()) < (()) < (()) < (()) < (()) < (()) < (()) < (()) < (()) < (()) < (()) < (()) < (()) < (()) < (()) < (()) < (()) < (()) < (()) < (()) < (()) < (()) < (()) < (()) < (()) < (()) < (()) < (()) < (()) < (()) < (()) < (()) < (()) < (()) < (()) < (()) < (()) < (()) < (()) < (()) < (()) < (()) < (()) < (()) < (()) < (()) < (()) < (()) < (()) < (()) < (()) < (()) < (()) < (()) < (()) < (()) < (()) < (()) < (()) < (()) < (()) < (()) < (()) < (()) < (()) < (()) < (()) < (()) < (()) < (()) < (()) < (()) < (()) < (()) < (()) < (()) < (()) < (()) < (()) < (()) < (()) < (()) < (()) < (()) < (()) < (()) < (()) < (()) < (()) < (()) < (()) < (()) < (()) < (()) < (()) < (()) < (()) < (()) < (()) < (()) < (()) < (()) < (()) < (()) < (()) < (()) < (()) < (()) < (()) < (()) < (()) < (()) < (()) < (()) < (()) < (()) < (()) < (()) < (()) < (()) < (()) < (()) < (()) < (()) < (()) < (()) < (()) < (()) < (()) < (()) < (()) < (()) < (()) < (()) < (()) < (()) < (()) < (()) < (()) < (()) < (()) < (()) < (()) < (()) < (()) < (()) < (()) < (()) < (()) < (()) < (()) < (()) < (()) < (()) < (()) < (()) < (()) < (()) < (()) < (()) < (()) < (()) < (()) < (()) < (()) < (()) < (()) < (()) < (()) < (()) < (()) < (()) < (()) < (()) < (()) < (()) < (()) < (()) < (()) < (()) < (()) < (()) < (()) < (()) < (()) < (()) < (()) < (()) < (()) < (()) < (()) < (()) < (()) < (()) < (()) < (()) < (()) < (()) < (()) < (()) < (()) < (()) < (()) < (()) < (()) < (()) < (()) < (()) < (()) < (()) < (()) < (()) < (()) < (()) < (()) < (()) < (()) < (()) < (()) < (()) < (()) < (()) < (()) < (()) < (()) < (()) < (()) < (()) < (()) < (()) < (()) < (()) < (()) < (()) < (()) < (()) < (()) < (()) < (()) < (()) < (()) < (()) < (()) < (()) < (()) < (()) < (()) < (()) < (()) < (()) < (()) < (()) < (()) < (()) < (()) < (()) < (()) < (()) < (()) < (()) < (()) < (()) < (()) < (()) < (()) < (()) < (()) < (()) < (()) < (()) < (()) < (()) < (()) < (()) < (()) < (()) < (()) < (()) < (()) < (()) < (()) < (()) < (()) < (()) < (()) < (()) < (()) < (()) < (()) < (()) <

Output z as a function of u

We illustrate here the obtained behavior in the case of

 $z = \min(u/(r+v), 1).$



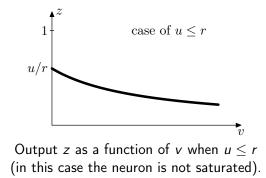
G. Rubino (INRIA Rennes, France)

RNNs & applications

Nov 2022 6 / 50

イロン イロン イヨン イヨン

Output z as a function of v when $u \leq r$



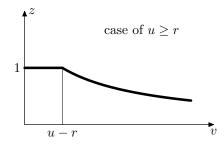
G. Rubino (INRIA Rennes, France)

RNNs & applications

Nov 2022 7 / 50

イロト イポト イヨト イヨト

Output z as a function of v when $u \ge r$



Output z as a function of v when $u \ge r$; see that as far as $v \le u - r$, the neuron is saturated.

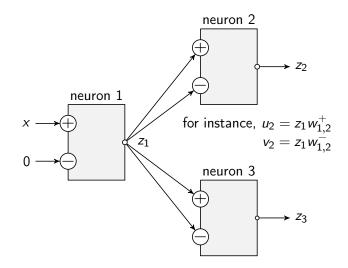
G. Rubino (INRIA Rennes, France)

RNNs & applications

· ▲ ≣ ▶ ≣ ∽ ९. Nov 2022 8/50

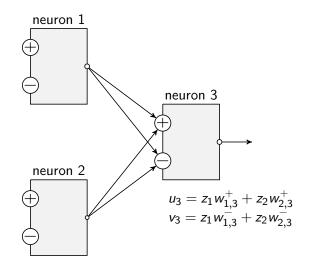
< ロ > < 同 > < 回 > < 回 > < 回 > < 回 > < 回 > < 回 > < 回 > < 回 > < 回 > < 回 > < 回 > < 回 > < 回 > < 回 > < 回 > < 回 > < 回 > < 回 > < 回 > < 回 > < 回 > < 回 > < 回 > < 回 > < 回 > < 回 > < 回 > < 回 > < 回 > < 回 > < 回 > < 回 > < 回 > < 回 > < 回 > < 回 > < 回 > < 回 > < 回 > < 回 > < 回 > < 回 > < 回 > < 回 > < 回 > < 回 > < 回 > < 回 > < 回 > < 回 > < 回 > < 回 > < 回 > < 回 > < 回 > < 回 > < 回 > < 回 > < 回 > < 回 > < 回 > < 回 > < 回 > < 回 > < 回 > < 回 > < 回 > < 回 > < 回 > < 回 > < 回 > < 回 > < 回 > < 回 > < 回 > < 回 > < 回 > < 回 > < 回 > < 回 > < 回 > < 回 > < 回 > < 回 > < 回 > < 回 > < 回 > < 回 > < 回 > < 回 > < 回 > < 回 > < 回 > < 回 > < 回 > < 回 > < 回 > < 回 > < 回 > < 回 > < 回 > < 回 > < 回 > < 回 > < 回 > < 回 > < 回 > < 回 > < 回 > < 回 > < 回 > < 回 > < 回 > < 回 > < 回 > < 回 > < 回 > < 回 > < 回 > < 回 > < 回 > < 回 > < 回 > < 回 > < 回 > < 回 > < 回 > < 回 > < 回 > < 回 > < 回 > < 回 > < 回 > < 回 > < 回 > < 回 > < 回 > < 回 > < 回 > < 回 > < 回 > < 回 > < 回 > < 回 > < 回 > < 回 > < 回 > < 回 > < 回 > < 回 > < 回 > < 回 > < 回 > < 回 > < 回 > < 回 > < 回 > < 回 > < 回 > < 回 > < 回 > < 回 > < 回 > < 回 > < 回 > < 回 > < 回 > < 回 > < 回 > < 回 > < 回 > < 回 > < 回 > < 回 > < 回 > < 回 > < 回 > < 回 > < 回 > < 回 > < 回 > < 回 > < 回 > < 回 > < 回 > < 回 > < 回 > < 回 > < 回 > < 回 > < 回 > < 回 > < 回 > < 回 > < 回 > < 回 > < 回 > < 回 > < 回 > < 回 > < 回 > < □ > < □ > < □ > < □ > < □ > < □ > < □ > < □ > < □ > < □ > < □ > < □ > < □ > < □ > < □ > < □ > < □ > < □ > < □ > < □ > < □ > < □ > < □ > < □ > < □ > < □ > < □ > < □ > < □ > < □ > < □ > < □ > < □ > < □ > < □ > < □ > < □ > < □ > < □ > < □ > < □ > < □ > < □ > < □ > < □ > < □ > < □ > < □ > < □ > < □ > < □ > < □ > < □ > < □ > < □ > < □ > < □ > < □ > < □ > < □ > < □ > < □ > < □ > < □ > < □ > < □ > < □ > < □ > < □ > < □ > < □ > < □ > < □ > < □ > < □ > < □ > < □ > < □ > < □ > < □ > < □ > < □ > < □ > < □ > < □ > < □ > < □ > < □ > < □ > < □ > < □ > < □ > < □ > < □ > < □ > < □ > < □ > < □ > < □ > < □ > < □ > < □ > < □ > < □ > < □ > < □ > < □ > < □ > < □ > < □ > < □ > < □ > < □ > < □ > < □ > < □ > < □ > < □ > < □ > < □ > < □ > < □ > < □ > < □ > < □ > < □ > < □ > < □ > < □ > < □ > < □ > < □ > < □ > < □ > < □ > < □ > < □ > < □ >

A Random Neural Network (RNN) is a set of interconnected RNs. The connections are (multiplicatively) weighted by nonnegative reals.



(a)

Jonctions at input ports are additive:



G. Rubino (INRIA Rennes, France)

RNNs & applications

Nov 2022 10 / 50

◆□▶ ◆□▶ ◆ □▶ ◆ □▶ ● □ ● のへで



Possible restriction

- This model comes from queuing theory.
- Because of the queuing origin of the RNN tool, in order to respect the standard interpretation of the model, we must have

for each neuron
$$i$$
, $\sum_{j} \left(w^+_{i,j} + w^-_{i,j}
ight) = r_i.$

- This is a constraint to be respected in order to keep the queueing interpretation (and thus, to access all the theory and algorithms associated with).
- The same reason explains the use of z = min(u/(r + v), 1)r instead of z = u/(r + v) (see below).

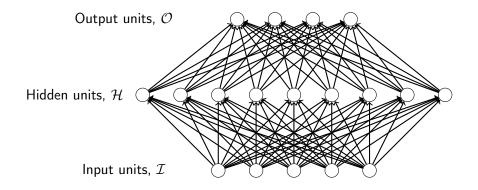
G. Rubino (INRIA Rennes, France)

Nov 2022 11 / 50

1 — RNNs

The general 3-layer Random Neural Network

A very used particular architecture:



G. Rubino (INRIA Rennes, France)

RNNs & applications

Nov 2022 12 / 50

(a)

- Assume the negative ports of input neurons aren't used. Assume a single output neuron, so, a scalar network output. Assume stability.
- Call x_i the signal arriving at the positive port of input neuron *i*. Then, we can explicitly write the network output as a function of the inputs.

$$z_{o} = \frac{\sum_{h \in \mathcal{H}} \frac{\sum_{i \in \mathcal{I}} \frac{x_{i}}{r_{i}} w_{i,h}^{+}}{r_{h} + \sum_{i \in \mathcal{I}} \frac{x_{i}}{r_{i}} w_{i,h}^{-}} w_{h,o}^{+}}{r_{o} + \sum_{h \in \mathcal{H}} \frac{\sum_{i \in \mathcal{I}} \frac{x_{i}}{r_{i}} w_{i,h}^{+}}{r_{h} + \sum_{i \in \mathcal{I}} \frac{x_{i}}{r_{i}} w_{i,h}^{-}} w_{h,o}^{-}}$$

• This shows that the output is a rational function of the input. This allows many treatments. Also, for learning, costs (errors) are rational functions of weights, leading to many advantages over other forms.

G. Rubino (INRIA Rennes, France)

RNNs & applications

イロト 不得 トイヨト イヨト 二日

Outline

- $1 \mathsf{RNNs}$
- 2 -Queuing origins
- 3 An application to QoE analysis
- 4 Extension in the Reservoir Computing class
- 5 Some references

G. Rubino (INRIA Rennes, France)

RNNs & applications

Nov 2022 14 / 50

Origin of the model



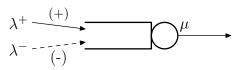
Consider the M/M/1 model, with arrival rate λ and service rate μ . The queue is stable iff $\lambda < \mu$; in that case, the steady state distribution (π_n) is given by $\pi_n = (1 - \rho)\rho^n$, $n \in \mathbb{N}$, where the number $\rho = \lambda/\mu = 1 - \pi_0$ is the utilization factor, or load, of the system:

- $\rho = \Pr($ in equilibrium, the system is busy); if $\lambda \ge \mu$, then we have that $\Pr($ there exists $t < \infty$ such that after t, system is always busy) = 1.
- See then that the load of the queue at infinity, ρ , satisfies

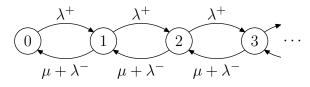
$$ho = \min\{rac{\lambda}{\mu}, 1\}.$$

G. Rubino (INRIA Rennes, France)

A G-queue



A basic G-queue: positive (standard) customers arrive with rate λ^+ ; negative ones arrive with rate λ^- ; both arrival processes are Poisson; the service rate is μ . To understand the semantics, see the graph below, associated with this model.



We have stability $\iff \lambda^+ < \mu + \lambda^-$, and if it holds, then $\rho = \frac{\lambda^+}{\mu + \lambda^-}$.

G. Rubino (INRIA Rennes, France)

RNNs & applications

Nov 2022 16 / 50

イロト 不得下 イヨト イヨト 二日

Proof of the relationship between G-queues and Random Neurons

- Assume stability and equilibrium.
- Let T_i^+ be the mean input flow of positive customers in equilibrium, T_i^- that of negative ones, and T_o^+ and T_o^- the corresponding mean output flows.
- We have $T_i^+ = \lambda^+$ and $T_i^- = \lambda^-$. Then, using the mean flow conservation law for positive customers $T_i^+ = T_o^+$, we have

$$\lambda^{+}=\mu\rho+\lambda^{-}\rho,$$

with ρ the server occupation probability (always in equilibrium), also called the system's load, leading to

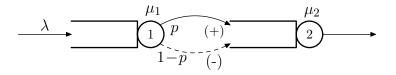
$$ho = rac{\lambda^+}{\mu + \lambda^-}.$$

G. Rubino (INRIA Rennes, France)

RNNs & applications

Nov 2022 17 / 50

From G-queues to G-networks



A tandem: first queue is an M/M/1; when leaving the first node, with probability p customers go to a second queue as positive ones, and with probability 1 - p as negative signals; service rate at queue i is μ_i , i = 1, 2.

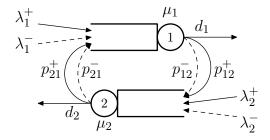
Here, theory says, for instance, that stability happens $\iff \lambda < \mu_1, \mu_2$, and in that case, if $X_i = 1$ (queue *i* is busy at infinity), i = 1, 2, we have, for j, k = 0, 1,

$$\Pr(\text{ at infinity, } X_1 = j, X_2 = k) = \rho_1^j \rho_2^k.$$

G. Rubino (INRIA Rennes, France)

イロト 不得下 イヨト イヨト 二日

A recurrent G-network



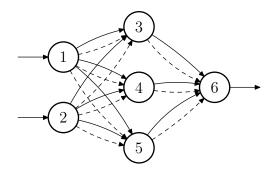
A general recurrent G-network with two nodes. We denote by d_i the probability of leaving the network after a service at queue *i*.

G. Rubino (INRIA Rennes, France)

RNNs & applications

Nov 2022 19 / 50

A 3-layer structure



The graph of a 3-layer RNN of the (2,3,1) type (as before, dashed arrows correspond to flows of negative customers/signals).

G. Rubino (INRIA Rennes, France)

RNNs & applications

Nov 2022 20 / 50

< ロト < 同ト < ヨト < ヨト

On the weights of a RNN

- Think queueing; then, when a customers leaves queue *i* (necessarily a positive customer), it goes to queue *j* as a positive customer with some fixed probability p⁺_{i,j}, and as a negative customer with some fixed probability p⁻_{i,j}
- Then, the mean throughput (the frequency) of the flow of positive customers (of spikes) from *i* to *j* is r_ip⁺_{i,j} =: w⁺_{i,j}, and of negative ones is r_ip⁻_{i,j} =: w⁻_{i,j}.
- So, the weights here (the things that *learn* are the mean speed at which signals between neurons move. This actually also hold for "hulid" neurons.
- Since for any neuron *i* in the network, we must have $\sum_{j} (p_{i,j}^+ + p_{i,j}^-) = 1$ (add a queue/neuron 0 representing the network's environment), we deduce that $\sum_{j} (w_{i,j}^+ + w_{i,j}^-) = r_i$

G. Rubino (INRIA Rennes, France)

▲ロト ▲圖ト ▲画ト ▲画ト 三直 - のへで

Some current projects at INRIA

Currently, we are working on the development of a tool implementing these RNN models, and adding some new possibilities:

- sensitivity analysis: basically, $\partial y_j / \partial x_i$, where x_i is the *i*th input and y_j is the *j*th output;
- inverting the RNN mapping when the output is a scalar: basically, if we denote $y = v(\vec{x})$ where \vec{x} is the vector input to the network and y is the real output, then we look for the subset $v^{-1}(y \ge y_0)$, that is, the set of input leading to the fact that the output is at least y_0 .

G. Rubino (INRIA Rennes, France)

RNNs & applications

Nov 2022 22 / 50

Outline

- $1 \mathsf{RNNs}$
- 2 Queuing origins
- 3 An application to QoE analysis

4 — Extension in the Reservoir Computing class

5 — Some references

G. Rubino (INRIA Rennes, France)

RNNs & applications

Nov 2022 23 / 50

▲ロト ▲圖ト ▲画ト ▲画ト 三直 - のへで

Context

- Consider any kind of application or service centered on transporting audio and/or video signals over the Internet.
- The media can be sent one-way (e.g., a video streaming service) or two-ways (e.g., an IP-telephony application).
- For many reasons (compression techniques used, congestion in the network – leading to delays, or to losses, external perturbation agents such as interferences in some networking technologies, etc.) transmission can suffer from content degradation.

G. Rubino (INRIA Rennes, France)

イロト 不得 トイヨト イヨト 二日

Perceptual quality

- Perceptual quality refers to the (subjective) perception (the view, the feeling) the user has on the "value" of this media transmission system, on the quality of what she receives, on the impact of the degradations due to the transmission over the network.
- Two main characteristics:
 - It is, by definition, a subjective concept.
 - It lacks a formal definition.
- Critical problem (solved): how to measure it? How to measure it automatically?

G. Rubino (INRIA Rennes, France)

イロト イポト イヨト イヨト 二日

Subjective testing

- Subjective testing is the standard way of measuring perceived quality.
- A panel of appropriately chosen human observers is built, and a set of media sequences is shown to the panel members.
- Following specific rules (absolute rating, comparisons...) the observers say how they perceive the quality of the sequences.
- In case of interactive applications, observers can work by pairs, or in some cases, interact with a robot.

G. Rubino (INRIA Rennes, France)

Subjective testing

- The result is a table M where component $M_{h,\sigma}$ is the value given by human h to sequence σ .
- A statistical procedure is then followed to filter these results in order to remove outliers.
- At the end, if the set of surviving observers is S, the quality of sequence σ , its *MOS* (Mean Opinion Score) value is

$$MOS(\sigma) = \frac{1}{|S|} \sum_{h \in S} M_{h,\sigma}.$$

• The procedure is surprisingly robust: with the same set of sequences but a different panel, the same subjective test gives results extremely close to the first one: if μ_{σ} and μ'_{σ} are the MOS values of sequence σ in both panels, the number $\sum_{\sigma} (\mu_{\sigma} - \mu'_{\sigma})^2$ is pretty "small".

G. Rubino (INRIA Rennes, France)

イロト 不得下 イヨト イヨト 二日

Subjective testing (cont.)

- For each type of media, there are norms specifying how to perform the corresponding subjective test. A reference here is the production of the ITU (International Telecommunication Union).
- For instance, some norms ask users to watch video sequences potentially degraded by some noisy effect, and rate them from 1 to 5 according to the following table:

MOS score	description
5	degradation imperceptible
4	degradation perceptible but not annoying
3	degradation slightly annoying
2	degradation annoying
1	degradation very annoying

G. Rubino (INRIA Rennes, France)

RNNs & applications

Nov 2022 28 / 50

Objective testing

- Objective testing means evaluating the perceived quality automatically, without using any panel of users.
- To give an example, consider video sequences. Some objective testing methods (coming from the coding area) are based on the PNSR (Peak Signal To Noise Ratio) of two images A and B:
 - for instance, assume the two images are composed of *M* rows and *N* columns of 8-bits pixels (monochrome case).
 - The MSE (Mean Squared Error) between the two images is

$$\mathsf{MSE}(A,B) = \frac{1}{MN} \sum_{i=1}^{M} \sum_{j=1}^{N} \left(A_{i,j} - B_{i,j} \right)^2 \in [0..255^2].$$

• The PSNR between the two images is defined only if they are different (MSE \neq 0) and its value (in dB) is

$$PSNR_{dB}(A, B) = 10 \log_{10} \left(\frac{255^2}{MSE(A, B)} \right).$$

G. Rubino (INRIA Rennes, France)

RNNs & applications

Nov 2022 29 / 50

Problems with PSNR approach

Noise in the sky



G. Rubino (INRIA Rennes, France)

RNNs & applications

Nov 2022 30 / 50

・ロト ・母ト ・ヨト ・ヨト

Problems with PSNR approach...

Same amount of noise in the grass



G. Rubino (INRIA Rennes, France)

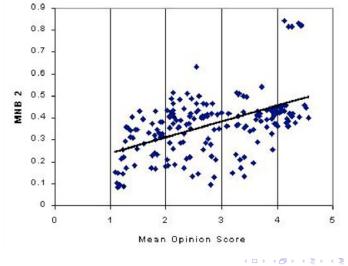
RNNs & applications

Nov 2022 31 / 50

イロト イヨト イヨト イヨト

Example in audio

Bad correlation between an objective metric and subjective tests in audio.



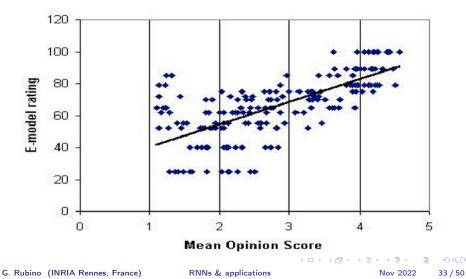
G. Rubino (INRIA Rennes, France)

RNNs & applications

Nov 2022 32 / 50

Example in VoIP

Bad correlation between an objective metric and subjective tests in Voice over IP.



PSQA: Pseudo Subjective Quality Assessment

- In the Dionysos team we promote our solution called PSQA to all the initial problems and many more, for all types of media considered, and for both one-way and two-ways communications.
- PSQA is a metric with no reference, automatic, (so far, "optimally") accurate, and it works in real time if necessary or useful.
- PSQA is network-dependent and application-dependent.
- It is a parametric approach (a "black-box" approach), mapping QoS parameters and source-based parameters into perceptual quality (into a MOS value).

G. Rubino (INRIA Rennes, France)

PSQA (cont.)

- The mapping is based on supervised learning.
- We explored different tools for this supervised learning task, including the ToolBox of Matlab.
- The winner was the RNN model.

G. Rubino (INRIA Rennes, France)

イロト 不得下 イヨト イヨト 二日

How PSQA works

• First of all, we select

- (i) measurable QoS metrics characterizing the state of the network (logically speaking, instantaneous measures), and assumed, a priori, to have an impact on the Perceptual Quality,
- (ii) and metrics related to the channel or to the source, again, expected to have impact on the PQ.
- Example in video: (i) the instantaneous packet loss rate *LR*, (ii) the Bit Rate *BR* and the Frame Rate *FR*.
- Example in VoIP: (i) the instantaneous packet loss rate *LR*, the average size of a burst of loss packets *MLBS*, (ii) the Bit Rate *BR* and the Offset of the FEC (Forward Error Correction) *OFEC*.

G. Rubino (INRIA Rennes, France)

- Let $\vec{x} = (x_1, \dots, x_n)$ denote the vector whose components are the *n* chosen metrics. We call it configuration.
- Configurations live in some product space $S_1 \times \cdots \times S_n$.
- Our postulate: PQ depends only on \vec{x} (when "things go well") and not on signal content.
- We select a few short signals (following standards) representative of the application or service target, $\sigma_1, \ldots, \sigma_K$.
- We build a pretty small set of K configurations (K = 100, 200, ...) by a mix of random sampling and quasi-Monte Carlo (or weak discrepancy sequences). Call them γ₁,..., γ_K.
- Last, we build a platform allowing to send signals σ_i through a simulated or deployed network where we can simultaneously control all components of the configurations.

G. Rubino (INRIA Rennes, France)

RNNs & applications

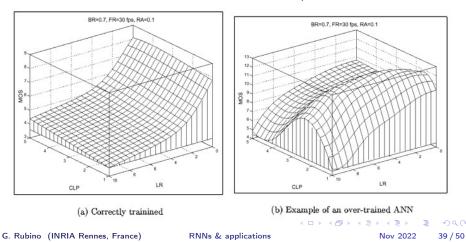
Nov 2022 37 / 50

- Then we send different original σ_i using the platform, when the configuration is $\vec{\gamma}_j$ using one configuration at a time, and obtain a possibly degraded sequence σ'_j . We show it to a panel of humans and we obtain its PQs Q_j .
- We thus obtain a set of K sequences, with variable but known PQ (MOS values) coming from subjective testing sessions, and for each, we know which configuration was used to obtain it.
- Then, we use a RNN (a G-network), of the classical feedforward type with 3 layers, to learn the mapping from configurations to PQ (a mapping from QoSדchannel state" to MOS values). Data: the *M* pairs $(\vec{\gamma}_j, Q_j)$.
- In the example of video, we obtain a function v(LR, BR, FR). In the VoIP example, we obtain a function v(LR, MLBS, BR, OFEC).

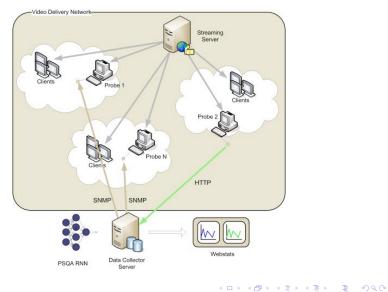
G. Rubino (INRIA Rennes, France)

Why using RNNs in PSQA project?

Because of the favorable comparison with standard software (at the time of the beginning, several years ago). An example: with the same data and the same neural network size, on the left, PSQA, and on the right, Matlab (an old version of the ToolBox on learning techniques).



Auditing the network with PSQA



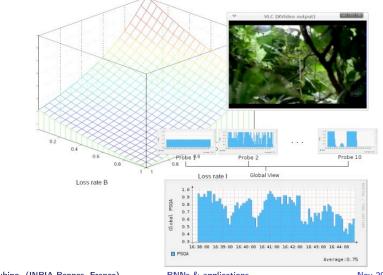
G. Rubino (INRIA Rennes, France)

RNNs & applications

Nov 2022 40 / 50

Auditing the network with PSQA (cont.)

A "graphical" overview:



G. Rubino (INRIA Rennes, France)

RNNs & applications

Nov 2022 41 / 50 4 — Extension in the Reservoir Computing class

Outline

- $1 \mathsf{RNNs}$
- 2 Queuing origins
- 3 An application to QoE analysis
- 4 Extension in the Reservoir Computing class
- 5 Some references

G. Rubino (INRIA Rennes, France)

RNNs & applications

Nov 2022 42 / 50

Reservoir Computing

- The idea was to develop models that use the potential for *memorization* of recurrent neural networks without the difficulties in the training process of these networks.
- They appeared at the beginning of the 2000s, and are known today under the name of *Reservoir Computing* (RC) paradigm.
- The two most popular RC models are
 - the Echo State Network (ESN) (H. Jaeger, "The echo state approach to analysing and training recurrent neural networks", German National Research Centre for Information Technology, Tech. Rep. 148, 2001);
 - and the Liquid State Machine (LSM) (W. Maass, "Liquid state machines: Motivation, theory, and applications," in Computability in Context: Computation and Logic in the Real World, Imperial College Press, 2010, pp. 275-296).

G. Rubino (INRIA Rennes, France)

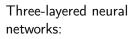
Nov 2022 43 / 50

4 — Extension in the Reservoir Computing class

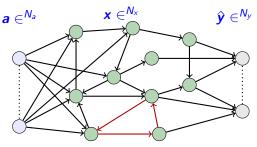
Echo State Networks (ESNs)

The main representative of the family. It has

- a first recurrent part called *reservoir*, with fixed weights,
- and a second supervised learning part called *readout*.



- Input layer
- Hidden layer
- Output layer



The learning process is restricted to the output weights (readout).

G. Rubino (INRIA Rennes, France)

RNNs & applications

Nov 2022 44 / 50

イロト イポト イヨト イヨト

Our Echo State Queueing Networks (ESQNs)

- Echo State Queueing Networks: applying the RC idea to a RNN. Joint work with S. Basterrech (Univ. of Prague).
- Three sets of neurones, a recurrent topology "in the middle". Discrete time.
- Input at time t, $\mathbf{a}(t) = (a_1(t), \dots, a_{N_a}(t))$: $\rho_u(t) = a_u(t)/r_u$, (in general, we take $a_u(t) < r_u$), for $u \in 1..N_a$.

• For all reservoir units $u = N_a + 1, \dots, N_a + N_x$,

$$\rho_{u}(t) = \frac{\sum_{v=1}^{N_{a}} \frac{a_{v}(t)}{r_{v}} w_{v,u}^{+} + \sum_{v=N_{a}+1}^{N_{a}+N_{x}} \rho_{v}(t-1) w_{v,u}^{+}}{r_{u} + \sum_{v=1}^{N_{a}} \frac{a_{v}(t)}{r_{v}} w_{v,u}^{-} + \sum_{v=N_{a}+1}^{N_{a}+N_{x}} \rho_{v}(t-1) w_{v,u}^{-}}$$

G. Rubino (INRIA Rennes, France)

RNNs & applications

Nov 2022 45 / 50

4 — Extension in the Reservoir Computing class

- The input space in then projected into a new "larger" space.
- We compute a linear regression from the projected space to the output space.
- Thus, the network output $\hat{y}(t) = (\hat{y}_1(t), \dots, \hat{y}_{N_b}(t))$ is computed for any $m \in 1..N_b$:

$$y_m(t) = w_{m,0}^{\text{out}} + \sum_{i=1+N_a}^{N_a+N_x} w_{m,i}^{\text{out}} \rho_i(t).$$

- Learning process: the output weights w_*^{out} can be computed using any (fast) procedure, for instance, Least Mean Square algorithms.
- Remark: we can replace this simple structure by, for instance, a classical feedforward 3-level RNN.

G. Rubino (INRIA Rennes, France)

RNNs & applications

Nov 2022 46 / 50

5 — Some references

Outline

- $1 \mathsf{RNNs}$
- 2 Queuing origins
- 3 An application to QoE analysis
- 4 Extension in the Reservoir Computing class

5 — Some references

G. Rubino (INRIA Rennes, France)

RNNs & applications

Nov 2022 47 / 50

▲ロト ▲圖ト ▲画ト ▲画ト 三直 - のへで

5 — Some references

• About the RNN model and the PSQA tool:

"Quantifying the Quality of Audio and Video Transmissions over the Internet: The PSQA Approach", G. Rubino, in Design and Operations of Communication Networks: A Review of Wired and Wireless Modelling and Management Challenges, edited by J. Barria, Imperial College Press, 2005. See the references in the paper describing the model by its creator.

 Practical aspects of our uses of RNN in learning: "Evaluating Users' Satisfaction in Packet Networks Using Random Neural Networks", G. Rubino, P. Tirilly and M. Varela, Springer-Verlag Lecture Notes in Computer Science, no. 4132, 2006.

G. Rubino (INRIA Rennes, France)

イロト イポト イヨト イヨト 二日

• An example of application of PSQA:

"Controlling Multimedia QoS in the Future Home Network Using the PSQA Metric", J.-M. Bonnin, G. Rubino and M. Varela, in The Computer Journal, 49(2):137–155, 2006.

 On the design of a P2P streaming network based on PSQA: "A robust P2P streaming architecture and its application to a high quality live-video service", H. Cancela, F. Robledo Amoza, P. Rodríguez-Bocca, G. Rubino and A. Sabiguero, in Electronic Notes in Discrete Mathematics 30: 219–224, 2008,

plus another paper with a demo,

"Automatic Quality of Experience Measuring on Video Delivering Networks", D. De Vera, P. Rodríguez-Bocca and G. Rubino, in SIGMETRICS Performance Evaluation Review, Vol. 36, Issue 2, associated with a demonstration at Sigmetrics'08 awarded with the Best Demonstration Prize.

G. Rubino (INRIA Rennes, France)

RNNs & applications

Nov 2022 49 / 50

- An example of improvement on the initial RNN tool: "Levenberg-Marquardt Training Algorithms for Random Neural Networks", S. Basterrech, S. Mohammed, G. Rubino and M. Soliman, in The Computer Journal, Vol. 54, N. 1, 125–135, 2011.
- An example of extension of the initial RNN tool: "Echo State Queueing Networks: a combination of Reservoir Computing and Random Neural Networks", S. Basterrech and G. Rubino, in Probability in the Engineering and Informational Sciences, Vol. 31, No. 4, pp. 1–16, 2017.

G. Rubino (INRIA Rennes, France)

RNNs & applications

Nov 2022 50 / 50