

A semantics of K into Dedukti

Amélie Ledein, Valentin Blot, Catherine Dubois

▶ To cite this version:

Amélie Ledein, Valentin Blot, Catherine Dubois. A semantics of K into Dedukti. 28th International Conference on Types for Proofs and Programs (TYPES 2022), Jun 2022, Nantes, France. 10.4230/LIPIcs.TYPES.2022.23. hal-03895834v1

HAL Id: hal-03895834 https://inria.hal.science/hal-03895834v1

Submitted on 13 Dec 2022 (v1), last revised 8 Dec 2023 (v2)

HAL is a multi-disciplinary open access archive for the deposit and dissemination of scientific research documents, whether they are published or not. The documents may come from teaching and research institutions in France or abroad, or from public or private research centers. L'archive ouverte pluridisciplinaire **HAL**, est destinée au dépôt et à la diffusion de documents scientifiques de niveau recherche, publiés ou non, émanant des établissements d'enseignement et de recherche français ou étrangers, des laboratoires publics ou privés.



Distributed under a Creative Commons Attribution 4.0 International License

A semantics of \mathbb{K} into Dedukti

Amélie Ledein 🖂 🏠 💿

Valentin Blot 🖂 🏠

Université Paris-Saclay, Inria, CNRS, ENS Paris-Saclay, Laboratoire Méthodes Formelles, France

Université Paris-Saclay, Inria, CNRS, ENS Paris-Saclay, Laboratoire Méthodes Formelles, France

Catherine Dubois 🖂 🏠 回

ENSIIE, IP Paris, Samovar, France

Abstract

 \mathbb{K} is a semantical framework for formally describing the semantics of programming languages thanks to a BNF grammar and rewriting rules on configurations. It is also an environment that offers various tools to help programming with the languages specified in the formalism. For example, it is possible to execute programs thanks to the generated interpreter, or to check some properties of them thanks to the provided automatic theorem prover called the KPROVER. \mathbbm{K} is based on MATCHING LOGIC, a first-order logic with an application between formulas and a fixed-point, extended with symbols to encode equality, typing and rewriting. This specific MATCHING LOGIC theory is called KORE.

DEDUKTI is a logical framework having for main goal the interoperability of proofs between different formal proof tools. Several translators to DEDUKTI exist or are under development, in order to automatically translate formalizations written, for instance, in COQ or PVS. DEDUKTI is based on the $\lambda \Pi$ -calculus modulo theory, a λ -calculus with dependent types and extended with a primitive notion of computation defined by rewriting rules. The flexibility of this logical framework allows to encode many theories ranging from first-order logic to the Calculus of Constructions.

In this article, we present a paper formalization of the translation from K semantics into KORE, and a paper formalization and an automatic translation tool, called KAMELO, from KORE to DEDUKTI in order to execute programs in DEDUKTI.

2012 ACM Subject Classification Theory of computation \rightarrow Operational semantics

Keywords and phrases Programming language, Semantics, Rewriting, Logical framework, Type theory.

Digital Object Identifier 10.4230/LIPIcs.TYPES.2022.23

Funding Amélie Ledein: Digicosme and EuroProofNet.

Acknowledgements We want to thank the K team, especially Andrei Arusoaie, Xiaohong Chen, Denisa Diaconescu, Everett Hildenbrandt, Zhengyao Lin, Dorel Lucanu, Ana Pantilie and Traian-Florin Serbanuta for their prompt responses to our many questions.

1 Introduction

The main objective of formal methods is to obtain greater confidence in programs. But before verifying a program, it must be written in a programming language whose syntax and semantics we must know precisely. Therefore, we must first have a formalization of the semantics of the programming language used to write the program we wish to verify. Several tools make it possible to write formal semantics such as CENTAUR [8], ASF+SDF [23], OTT [21], SAIL [5], LEM [18] or K [20, 4]. In this article, we are only interested in the latter, since there are currently a large number of programming language semantics written in \mathbb{K} such as JAVA [7], C [14] or JAVASCRIPT [19].

 \mathbb{K} is a semantical framework which offers many facilities for writing a semantics, such as attributes to specify evaluation strategies. Once the semantics of a language \mathcal{L} has been specified, K allows to execute a program \mathcal{P} written in \mathcal{L} but also the possibility of verifying



© Amélie Ledein, Valentin Blot and Catherine Dubois: licensed under Creative Commons License CC-BY 4.0

42nd Conference on Very Important Topics (CVIT 2016). Editors: John Q. Open and Joan R. Access; Article No. 23; pp. 23:1–23:22

Leibniz International Proceedings in Informatics

LIPICS Schloss Dagstuhl – Leibniz-Zentrum für Informatik, Dagstuhl Publishing, Germany

23:2 A semantics of \mathbb{K} into Dedukti

some properties - expressed in the form of reachability properties - on the program \mathcal{P} using the automatic theorem prover KPROVER [22]. As it is possible to automatically translate K semantics into a MATCHING LOGIC theory named KORE, the particularity of the K framework is to see any semantics \mathcal{S} of a programming language \mathcal{L} as a logical theory $\Gamma^{\mathcal{L}}$. That's the reason we look at the translation of K into DEDUKTI, which is a logical framework based on $\lambda \Pi$ -CALCULUS MODULO THEORY having for main goal the interoperability of proofs between different formal proof tools.

In this article, we are more particularly interested in the translation towards DEDUKTI of any semantics S of a programming language \mathcal{L} written in \mathbb{K} in order to execute in DEDUKTI programs written in \mathcal{L} . Our first contribution is a paper formalization of the translation from \mathbb{K} semantics into KORE. As no article has been yet published on this translation, this contribution was elaborated by reverse engineering on KORE files as well as thanks to discussions with the \mathbb{K} team. Independently, we formalize transformations similar to what was done in IsaK [16, 17], which is a formalization in ISABELLE – but not based on KORE – of the static and dynamic semantics of \mathbb{K} . In addition, the second contribution is a paper formalization and an automatic tool, called KAMELO, from KORE to DEDUKTI in order to execute programs in DEDUKTI. The general overview of the translation pipeline presented in this article is available on Figure 1.

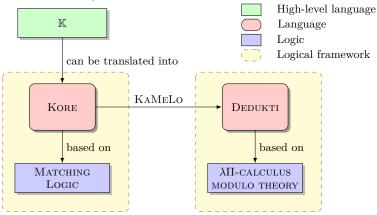


Figure 1 Overview of the translation pipeline presented in this article

In the long-term, the translation from \mathbb{K} to DEDUKTI would make it possible to execute a program \mathcal{P} written with the formalized language \mathcal{L} within DEDUKTI, verify the proofs established by the KPROVER, or even make this proof with DEDUKTI if the KPROVER has failed, and also formally check meta-properties on the language \mathcal{L} . This long-term goal can be seen as a new pipeline for program verification, which is parametrized by a programming language and leaves the user free to choose the proof assistant they wish.

This article is structured as follows: first, we explain how to write a \mathbb{K} semantics (Section 2). Then, we present a mathematical structure \mathcal{M} to abstract \mathbb{K} , in order to formalize some internal transformations that \mathbb{K} does on an semantics (Section 3). Thanks to the mathematical structure \mathcal{M} , we formalize a computational translation \mathcal{T} into $\lambda \Pi$ -CALCULUS MODULO THEORY (Section 4). Finally, we present our implementation of \mathcal{T} (Section 5).

In the following, the keywords of a language or what is native in a language will be distinguished by color. The language of DEDUKTI will be distinguished by a blue color, the language of \mathbb{K} by an orange color and the language of KORE by a red color. These facilitate reading, but are not necessary for understanding.

A. Ledein, V. Blot and C. Dubois

2 What is the \mathbb{K} framework?

This section introduces the \mathbb{K} framework by explaining how to write a semantics using a small example, and then by presenting the diversity of \mathbb{K} features. This section ends with the \mathbb{K} grammar that we consider in the rest of this article.

2.1 A first \mathbb{K} semantics

In this subsection, we show an example, based on booleans and two lazy symbols, to illustrate how to write a semantics in \mathbb{K} . As usual, the first step to formalize a semantics is to define the syntax and then the semantics associated to the syntax.

2.1.1 Define the syntax of a language

Defining the syntax of a language in \mathbb{K} is similar to writing a *BNF grammar*. This is done in the module LAZY-SYNTAX (Figure 2 - lines 1 to 9) with the definition of booleans and two lazy symbols. A terminal symbol will be written between quotes, as for example "||", and anything else in **bold** will therefore be a non-terminal symbol. In order to make the syntax parseable, it is possible to use *attributes*, i.e. keywords between square brackets, allowing to specify the associativity (left, right, non-assoc) or to add parentheses to the language (bracket). We explain as we go along the other attributes.

```
module LAZY-SYNTAX
\mathbf{2}
            syntax MyBool ::= "true"
                                                       constructor ]
3
                               false'
                                                     [ constructor ]
            syntax KResult ::= MvBool
4
5
            syntax BExp ::= MyBool
6
               BExp "|| BExp
                                                     [ left, function ]
               BExp "&&" BExp
7
                                                       left, constructor, strict(1) ]
8
                "(" BExp ")"
                                                     [ bracket ]
9
     endmodule
10
11
    module LAZY
           imports LAZY-SYNTAX
12
13
            configuration <k> $PGM : BExp </k>
           rule false || B \Rightarrow B
14
15
            rule true || _ => true
16
17
            rule true && B \implies B
18
           rule false && _ => false
19
     endmodule
```

Figure 2 Syntax and semantics of booleans and two lazy symbols

Moreover, \mathbb{K} supports extended BNF (EBNF) thanks to List, which corresponds to the EBNF operator "*", and NeList, which corresponds to the EBNF operator "+".

2.1.2 Define the semantics associated to the syntax

The main ingredients for defining the semantics associated with each element of the syntax are *configurations* and *rewriting rules*. Some attributes are also useful to define other aspects of the semantics such as evaluation strategies. The semantics of a computational lazy disjunction, noted ||, and of a semantical lazy conjunction, noted &&, is defined in the module LAZY (Figure 2 - lines 11 to 19), which imports the syntax module (imports).

23:4 A semantics of \mathbb{K} into Dedukti

2.1.2.1 Configurations

A configuration models the state of the program and is composed of several *cells*. For example, the configuration $\langle \langle x = 10; \rangle_k \langle x \mapsto 0 \rangle_{env} \rangle$ is composed of two cells, one labelled by k containing the program to be executed, the other labelled by *env* containing the current values of the variables. In the example on Figure 2, the configuration contains only the cell k (line 13). The configuration variable **\$PGM** will contain the parsed program given by the user.

2.1.2.2 Rewriting rules

A K rewriting rule is of the 1st order, and can be conditional, noted rule $LHS \Rightarrow RHS$ requires *Cond*, or unconditional, noted rule $LHS \Rightarrow RHS$. Moreover, a K rewriting rule can be non-linear, and the variables in the left-hand side (*LHS*) can be omitted using a wildcard (_) when they are not used in the right-hand side (*RHS*), as in the rule on line 15 or 18 (Figure 2). Finally, K supports partial rewriting modulo ACUI, i.e. associativity (assoc), commutativity (comm), identity (unit) and idempotence (idem).

As any symbol is either a constructor symbol (constructor) or a function symbol (function), any \mathbb{K} rewriting rule applies to a configuration or to a part of a configuration. Intuitively, a function symbol and its associated rules correspond to computational content, whereas a constructor symbol and its associated rules correspond to language semantics. This distinction affects the completion of rewriting rules by \mathbb{K} as illustrated more precisely in the next paragraph.

2.1.2.3 Evaluation strategies

To define an evaluation strategy, i.e. specifying the order in which the sub-expressions are evaluated, it is possible to use *contexts* (context) as is conventionally done, but also *context templates* (context alias), which allow contexts to be generated automatically rather than systematically writing similar contexts.

There are also two attributes for defining an evaluation strategy: strict defines nondeterministic strategies and seqstrict defines deterministic strategies from left to right by default. It is also possible to restrict the list of sub-expressions that must be evaluated by giving a list of numbers as done in Figure 2. Indeed, the attribute strict(1) forces the evaluation of the first argument of the symbol &&, and then it is possible to apply one of the rules on line 17 or 18. To use these attributes, the user needs to define the sort KResult, which allows to distinguish final values from expressions thanks to typing. For instance, the line 4 (Figure 2) specifies that a final value is either false or true.

Whichever way an evaluation strategy is defined, it is translated using K computations and *freezers*. A K computation is a potentially nested list of computations to be performed sequentially and built with the constructors . and \frown , whereas a freezer is a symbol which encapsulates the part of the computation that shouldn't yet be modified, i.e. the tail of the K computation, while waiting for the head of the K computation to be evaluated. This mechanism is inspired by evaluation contexts [25] and by continuations v \frown C.

The rewriting rules generated by strict(1) (Rules n°1 and n°2, with the attributes heat and cool) as well as an example of an execution are detailed in Figure 3. Freezers are noted ($*_{sym}^{nb}$ arg) where sym is a symbol, nb the number of the argument whose value we expect, and arg the list of other arguments. As the symbol && has the attribute constructor, the rules on lines 17 and 18 (Figure 2) are respectively translated by K into the rules n°3 and n°4 (Figure 3). In contrast, as the symbol || has the attribute function, K does not transform the rules on lines 14 and 15 (Figure 2).

A. Ledein, V. Blot and C. Dubois

```
1. rule \langle E_1 \&\& E_2 \frown S \rangle_k \implies \langle E_1 \frown (\circledast_{kk}^1 E_2) \frown S \rangle_k requires \neg (isKResult E_1) [ heat ]

2. rule \langle E_1 \frown (\circledast_{kk}^1 E_2) \frown S \rangle_k \implies \langle E_1 \&\& E_2 \frown S \rangle_k requires isKResult E_1 [ cool ]

3. rule \langle true \&\& B \frown S \rangle_k \implies \langle B \frown S \rangle_k

4. rule \langle false \&\& \_ \frown S \rangle_k \implies \langle false \frown S \rangle_k

\langle (true \&\& false) \&\& (true \&\& true) \frown . \rangle_k

\hookrightarrow_1 \langle (true \&\& false) \frown (\circledast_{kk}^1 (true \&\& true)) \frown . \rangle_k

\hookrightarrow_3 \langle false \frown (\circledast_{kk}^1 (true \&\& true)) \frown . \rangle_k

\hookrightarrow_4 \langle false \frown . \rangle_k
```



The translation of the attribute **strict(1)** into rewriting rules is similar in the case of attributes **strict** and **seqstrict**.

In this article, a rewriting rule that has a constructor symbol as its head is called *semantical*, and a rewriting rule that has a function symbol as its head is called *computational*. The attributes **assoc**, **comm**, **unit** and **idem** generate equations, named *equational rules*. A rewriting rule with the attribute **heat** or **cool** is called an *evaluation strategy rule*.

2.2 Additional features

The previous subsection illustrated the main \mathbb{K} features. However, there are many other features, which come from attributes or the \mathbb{K} standard library, in order to bring more precision to a semantics.

2.2.1 Definable features thanks to the attributes

 \mathbb{K} has about 70 attributes. \mathbb{K} papers mentioned very few of them and the documentation is not exhaustive and complete. However, many features require the use of attributes. We present here the list of attributes on Figure 4 that we hope to be as exhaustive as possible.

About importation.	$\mathcal{A}_{library}$		{ hook }
	$\mathcal{A}_{visibility}$	\triangleq	<pre>{ public, private }</pre>
	$\mathcal{A}_{backend}$	≜	<pre>{ symbolic, concrete, kast, kore }</pre>
About parsing.	$\mathcal{A}_{parsing}$	≜	<pre>{ left, right, non-assoc, prefer, avoid, applyPriority }</pre>
	\mathcal{A}_{sort}	\triangleq	<pre>{ token, locations, hook }</pre>
	\mathcal{A}_{token}	≜	<pre>{ prefer, prec(nb), hook }</pre>
About printing.	$\mathcal{A}_{printing}$	≜	{ color, colors, symbol, klabel, bracketLabel,
			<pre>format, latex, unused }</pre>
About symbol.	\mathcal{A}_{family}	≜	<pre>{ constructor, function, token, bracket, macro }</pre>
	$\mathcal{A}_{property}$	≜	<pre>{ injective, total, freshGenerator, binder }</pre>
	$\mathcal{A}_{strategy}$	≜	<pre>{ strict, seqstrict, result, hybrid }</pre>
About cell.	$\mathcal{A}_{structure}$	≜	{ multiplicity= {"+" "*" }, type=" (sort)" }
	$\mathcal{A}_{console}$	≜	$\{ \texttt{exit="} \langle \texttt{sort} \rangle \texttt{", stream= } \texttt{"stdin"} \texttt{"stdout"} \texttt{"stderr"} \} \}$
About rewriting.	\mathcal{A}_{modulo}	≜	<pre>{ assoc, comm, unit, idem }</pre>
	\mathcal{A}_{rule}	≜	{ heat, cool,
			<pre>priority(nb), owise, anywhere, unboundVariables }</pre>
About proof.	$\mathcal{A}_{ ext{KProver}}$	≜	{ symbolic, concrete, all-path, one-path, simplification,
			<pre>trusted, smtlib, smt-lemma, smt-hook, memo }</pre>

Figure 4 The exhaustive list of K attributes

23:6 A semantics of \mathbb{K} into Dedukti

About importation. What comes from the K standard library, briefly presented in Section 2.2.2, has the attribute hook. Furthermore, we can specify the visibility of a module or an import $(\mathcal{A}_{visibility})$ or that a module is only useful for some backends $(\mathcal{A}_{backend})$.

About parsing. The user can precise constraints about parsing such as the associativity of symbols (left, right, non-assoc) but also to reject cases of parsing ambiguity (prefer, avoid, applyPriority). Moreover, it is possible to type a part of the AST by declaring particular identifiers (token) that can be used later in the semantics. The precedence of a token is given by the attribute prec(nb). Sorts with the attribute token are only composed of symbols with the attribute function or token, and only these sorts can be composed of token symbols. Finally, K is able to insert file, line and column meta-data into the parse tree on a subtree of type s when parsing, when the sort s has the attribute locations.

About printing. There are also some attributes to change colors of printing in the console (color, colors), the names (symbol, klabel, bracketLabel) and the printing (format) of the symbols and to define a latex name (latex). Moreover, K will warn the user if a symbol is declared but not used in any of the rules. The user can disable this warning by adding the attribute unused to the concerned symbol or cell.

About symbol. Compare to one definable with the the attributes strict and seqstrict (Section 2.1.2.3), it possible to develop more complex strategies thanks to the attributes result and hybrid, such as being able to consider lists of values as being values.

A symbol can be (1) a constructor, (2) a function, (3) a token, (4) a bracket or (5) a macro (\mathcal{A}_{family}) . Functions can be defined as injective (injective) or total (total, formerly called functional). Moreover, it is possible to request K to generate fresh values and used them with fresh variables ! Var (freshGenerator) and also to define binder (binder).

About cell. The user can choose if a cell is optional or not (multiplicity="?"), or can appear several times (multiplicity="*"). By this way, the user defines a set of cells, which the type can be defined as List, Set or Map thanks to the attribute type. Moreover, each cell can have a console exit value (exit) or can print on the standard stream (stream).

About rewriting. In the theory of rewriting, the rewriting rules are applied in any order but \mathbb{K} allows to associate a priority to each rule (priority(*nb*)) or to indicate that a rule applies only if no other can apply (owise). Moreover, the attribute anywhere can be used to prevent \mathbb{K} from automatically completing the configuration in a rewriting rule. Finally, it is also possible to allow variables to be unbound by the left-hand side of a rewriting rule thanks to the attribute unboundVariables or with unbound variables ?Var.

The semantics of most of these attributes are specified in the rest of this article.

2.2.2 Definable features thanks to the \mathbb{K} standard library.

The K standard library is composed of the following files: prelude.md is imported into any K definition and containing only two lines which import the following two files, domains.md which defines several usual data structures such as Bytes, Array, Map, Set, List, Bool, Int, String and Float, kast.md which corresponds to the syntax of K, rat.md is an implementation of the rational integers, substitution.md is an implementation allowing substitution (required by the attribute binder), unification.md is an implementation allowing unification, ffi.md which allows C functions to be called and json.md which allows JSON files to be read. The three following symbols are also defined: . : K [constructor], \cap : KItem \rightarrow K \rightarrow K [constructor] and inj : \forall (From, To : K), From \rightarrow To. We abstract the content of the K standard library by the sets Sort_{lib}, Rel_{lib} Sym_{lib} and R_{lib}.

2.3 A K grammar

The K grammar that we consider in this article is available on Figure 6. A K file can contain several modules (module/endmodule). It is possible to import files into another file (requires or require) or to import one or more modules into another module (imports or import). Additionally, each attribute is associated to a module (\mathcal{A}_{module}), a sort (\mathcal{A}_{sort}), a symbol (\mathcal{A}_{symbol}), a cell (\mathcal{A}_{cell}), a rewriting rule (\mathcal{A}_{rule}), a context ($\mathcal{A}_{context}$) or a context alias ($\mathcal{A}_{context-alias}$). Moreover, the configuration variable begins by \$ such as \$PGM, the fresh variable begins by ! and the unbound variable in rewriting rule begins by ?. Finally, there are three cast operators noted :, :: and :>.

The K grammar on Figure 6 is almost complete. In order to not make it too heavy, we have omitted a part of the syntax which allows to declare the precedence, the associativity and the priority of symbols since this is only useful for the generation of the K parser extended with the user-defined language \mathcal{L} (Figure 5).

In addition, we consider that the attributes related to symbolic execution $(\mathcal{A}_{\text{KPROVER}})$ have been deleted as well as the following syntactic sugar:

```
syntax BExp ::= MyBool | BExp "&&" BExp is syntactic sugar for
```

syntax BExp ::= MyBool

syntax BExp ::= BExp "&&" BExp.

We do not take into account either the syntax ... and the fact that the rewriting arrow => can be nested since Li and Gunter [16] explain that this syntax is ambiguous syntactic sugar. We assume that all these syntactic sugars are deleted by the black box "Desugar" (Figure 5).

In this article, we only consider a \mathbb{K} semantics if \mathbb{K} accepts it as well as the \mathbb{K} grammar (Figure 6) – after deleting a part of the syntax and some syntactic sugars.

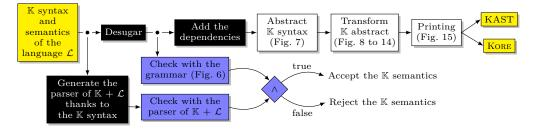


Figure 5 Overview of the translation from K semantics, under condition

We just explained the two first black boxes on Figure 5. Other boxes are explained (black one) or formalized (white one) in the next section.

3 Abstracting the \mathbb{K} framework

This section presents a mathematical structure \mathcal{M} to abstract the syntax of \mathbb{K} . After the presentation of the structure \mathcal{M} as well as the translation of the \mathbb{K} syntax into the structure \mathcal{M} , we present various transformations of the structure \mathcal{M} which correspond to the static semantics of \mathbb{K} . To present this work, we start with the output of the black box "Add the dependencies" (Figure 5) which recursively replaces each require command with the contents of these files, and then recursively replaces each import command with the contents of the module that must be imported. We consider that the output of the black box is a single module whose name corresponds to the name of the main initial semantics file. At this stage, the following attributes have finished influencing the transformation: hook, $\mathcal{A}_{visibility}$, $\mathcal{A}_{backend}$, not-lr1, $\mathcal{A}_{parsing}$, token, \mathcal{A}_{token} , locations, $\mathcal{A}_{printing}$ and $\mathcal{A}_{\text{KPROVER}}$.

```
(carac)
                                                     a-zA-Z | 0-9 | - | _ ]
                                        ::=
\langle \mathbf{int} \rangle
                                        ::=
                                                  [ 1-9 ][ 0-9 ]*
\langle \mathbf{string} \rangle
                                        ::=
                                                    " \langle carac \rangle^* "
\langle name-module \rangle
                                                    \langle carac \rangle +
                                        ::=
                                                    \langle carac \rangle +
(symbol)
                                        ::=
\langle str-of-reg-expr \rangle
                                                   a regular expression between quotes
                                        ::=
                                                    (require | requires ) " (carac)+ [.k |.md] "
\langle require \rangle
                                        ::=
                                                    (import | imports) [ public | private ]? (name-module)
(import)
                                        ::=
\langle \mathbf{sort} \rangle
                                                    [A-Z \#] \langle carac \rangle^*
                                        ::=
                                                   syntax (\text{sort}) ([token | locations | \mathcal{A}_{sort} ])?
(sort-syntax)
                                        ::=
                                          syntax (sort) ::= (sort) ([token])?
\langle \mathbf{terminal} \rangle
                                                    \langle string \rangle
                                        ::=
\langle non-terminal \rangle
                                                   \langle \mathbf{sort} \rangle
                                        ::=
                                                   \langle \mathbf{terminal} \rangle \mid \langle \mathbf{non-terminal} \rangle
\langle syntax-item \rangle
                                        ::=
\langle separator \rangle
                                                   \langle string \rangle
                                        ::=
                                                    \frac{\left\{ \left( \text{sort} \right)^+ \right\}}{\left[ \left( \text{sort} \right)^+ \right]^2} \left( \frac{\left( \text{sort} \right)^*}{\left( \text{sort} \right)^*} \right) \left[ \left| \mathcal{A}_{symbol} \right|^* \right] 
\langle syntax \rangle
                                        ::=
                                                    syntax [ \{ (sort)^+ \} ]? (sort) ::= (syntax-item) + [ A_{symbol} ]* ]
                                          \operatorname{syntax} \operatorname{\langle sort} ::= r \operatorname{\langle str-of-reg-expr} [ \{ \operatorname{token} \} \cup | \mathcal{A}_{token} | , ]
                                                    syntax (sort) ::= List \{ (sort), (separator) \}
                                                   syntax (sort) ::= NeList \{ (sort), (separator) \}
                                                   $[A-Z]+
\langle config-variable \rangle
                                       ::=
                                                    \langle symbol \rangle \mid \langle config-variable \rangle
(initial-value)
                                        ::=
                                                    <\langle \mathbf{name}\rangle \left| \mathcal{A}_{cell} \right| \stackrel{*}{,} > \langle \mathbf{initial-value}\rangle \left[ : \langle \mathbf{sort} \rangle \right]? < / \langle \mathbf{name} \rangle >
\langle cell \rangle
                                        ::=
                                                    \langle \text{(name)} | \mathcal{A}_{cell} | > \langle \text{cell} \rangle + \langle \text{(name)} \rangle
                                         \langle configuration \rangle
                                                   configuration \langle cell \rangle +
                                        ::=
                                                   [?] [A-Z] \langle carac \rangle^*
\langle variable \rangle
                                        ::=
                                                   \langle \text{(variable)} | \langle \text{symbol} \rangle \rangle : \langle \text{sort} \rangle | :: \langle \text{sort} \rangle ]?
\langle \mathbf{pattern} \rangle
                                        ::=
                                                   { \langle pattern \rangle +  } :> \langle sort \rangle
                                         rule \langle \text{pattern} \rangle + \Rightarrow \langle \text{pattern} \rangle + [\text{requires} \langle \text{pattern} \rangle + ]? [ \mathcal{A}_{rule} ]^* ]
\langle \mathbf{rule} \rangle
                                        ::=
                                                   context \langle pattern \rangle + [requires \langle pattern \rangle + ]? ([|\mathcal{A}_{context}|^+])?
(\mathbf{context})
                                        ::=
\langle \mathbf{context-alias} \rangle
                                                    context alias [\langle carac \rangle + ]: \langle pattern \rangle + ([ | A_{context-alias} | ])?
                                        ::=
\langle \mathbf{sentence} \rangle
                                        ::=
                                                    \langle \mathbf{sort-syntax} \rangle \mid \langle \mathbf{syntax} \rangle
                                                    \langle \mathbf{configuration} \rangle \mid \langle \mathbf{rule} \rangle
                                                    \langle \mathbf{context} \rangle \mid \langle \mathbf{context-alias} \rangle
                                                   module \langle name-module \rangle ( [ | \mathcal{A}_{module} | ] ) ?
\langle module \rangle
                                        ::=
                                                                 (import)^*
                                                                  (\text{sentence})^*
                                                    endmodule
\langle \mathbf{file} \rangle
                                                    \langle \mathbf{require} \rangle^* \langle \mathbf{module} \rangle^*
                                        ::=
                                          \underline{\triangleq}
  where
                                                    \mathcal{A}_{visibility} \cup \mathcal{A}_{backend} \cup \{ \texttt{not-lr1} \}
                   \mathcal{A}_{module}
                                          \Delta
                                                    \mathcal{A}_{parsing} \cup \mathcal{A}_{family} \cup \mathcal{A}_{property} \cup \mathcal{A}_{strategy} \cup \mathcal{A}_{modulo} \cup \mathcal{A}_{printing} \cup \mathcal{A}_{visibility}
                    \mathcal{A}_{symbol}
                                          \underline{\triangleq}
                                                    \mathcal{A}_{structure} \cup \mathcal{A}_{console} \cup \{ \text{unused="", color=} \langle \text{string} \rangle \}
                         \mathcal{A}_{cell}
                                          \underline{\Delta}
                                                    { result }
                   \mathcal{A}_{context}
                                          \underline{\Delta}
                                                    { result, context }
         \mathcal{A}_{context-alias}
```

Figure 6 The considered \mathbb{K} grammar, where X is any subset of X

3.1 An abstract view of \mathbb{K}

To abstract a \mathbb{K} file, we use the 7-uplet $\mathcal{M} \triangleq (Sort, Rel, Sym, Config, \mathcal{R}, Context, Context_{alias})$, where Sort is the set of sorts, Rel is the set of subtyping relations, Sym is the set of symbols, Config is the set of configurations, \mathcal{R} is the set of rewriting rules, Context is the set of contexts and Context_{alias} is the set of contexts alias. Figure 7 shows the translation of the \mathbb{K} syntax to the abstract structure \mathcal{M} . Syntactic declarations can create sorts, relations between two sorts, or symbols. As \mathbb{K} allows mixfix notations, we translate them into prefix notations such as || syntax Exp ::= "if" Bool "then" Exp "else" Exp || = || syntax Exp ::= if-then-else(Bool, Exp, Exp) ||. Moreover, a configuration declaration generates a list of trees l. Section 3.2 shows that l is transformed into a single tree. Finally, any unconditional rewriting rules can be seen as a conditional rule with the condition "true".

```
( [Attr])? || = Sort \leftarrow \{ s \}
 syntax s
 \begin{array}{l} \| \text{ syntax } s_1 ::= s_2 \left( [Attr] \right)? \| = \mathcal{S}ort \leftarrow \{ s_1 ; s_2 \}; \mathcal{R}el \leftarrow \{ s_2 < s_1 \} \\ \| \text{ syntax } \{ \alpha_1, ..., \alpha_n \} \alpha ::= sym \left( s_1, ..., s_x \right) [Attr] \| = (n \ge 0 \text{ and } x \ge 0) \\ \mathcal{S}ort \leftarrow \{ \alpha ; s_1 ; ... ; s_x \} \setminus \{ \alpha_1, ..., \alpha_n \}; \mathcal{S}ym \leftarrow \{ sym : \forall \alpha_1, ..., \forall \alpha_n, s_1 \rightarrow ... \rightarrow s_x \rightarrow \alpha [Attr] \} \\ \end{array} 
|| syntax { \alpha_1, ..., \alpha_n } \alpha ::= i_1 ... i_x [ Attr ] || = (n \ge 0 \text{ and } x \ge 1)
       || syntax { \alpha_1, \, ..., \, \alpha_n } \alpha ::= t_1-...-t_n ( s_1, \, ..., \, s_x ) [ Attr ] ||
                                                                \triangleq \{ i_k \mid k \in [1; x] \text{ and } i_k \in \langle \mathbf{terminal} \rangle \}
             where t_i \in I_{terminal}
                            s_i \in I_{non-terminal} \triangleq \{ i_k \mid k \in [1; x] \text{ and } i_k \in \langle \text{non-terminal} \rangle \}
|| \texttt{syntax} \ s \ ::= \texttt{r} \ \langle \texttt{str-of-reg-expr} \rangle \ [ \ Attr \ ] \ || = Sort \leftarrow \{ \ s \ \}
\begin{array}{l} || \text{ syntax } s_1 ::= \texttt{List} \quad \{ s_2, sep \} || = \mathcal{S}ort \leftarrow \{ s_1 ; s_2 \} \\ || \text{ syntax } s_1 ::= \texttt{NeList} \ \{ s_2, sep \} || = \mathcal{S}ort \leftarrow \{ s_1 ; s_2 \} \end{array}
\begin{aligned} || \begin{array}{l} \text{configuration } cell_1 \ \dots \ cell_n \ || &= Config \leftarrow (|| \ cell_1 \ ||_{\text{rec}} \ ; \ \dots \ ; || \ cell_n \ ||_{\text{rec}}), \text{ with } n \geq 1 \\ || < C > v \ : \ s < / C > ||_{\text{rec}} &= [C]_s(v) \\ \end{aligned} 
\begin{aligned} \| &< C > v : s </ C > \|_{\text{rec}} = [C]_s(v) & \text{(If } s \text{ isn't given, we} \\ \| &< C > cell_1 \dots cell_n </ C > \|_{\text{rec}} = c </ C > (\| cell_1 \|_{\text{rec}}, \dots, \| cell_n \|_{\text{rec}}) \end{aligned}
                                                                                                                   = \mathcal{R} \leftarrow (LHS \stackrel{\mathsf{true}}{\hookrightarrow} RHS \ [Attr])
|| rule LHS => RHS [ Attr ] ||
|| \mathbf{rule} \ LHS \Rightarrow RHS \ \mathbf{requires} \ Cond \ [Attr ] \ || = \mathcal{R} \leftarrow (LHS \xrightarrow{Cond} RHS \ [Attr])
\parallel \texttt{context} \ C \ (\texttt{[Attr]})? \parallel
                                                                                                             = Context \leftarrow (C, true, Attr)
    context C requires Cond ([ Attr ])? ||
                                                                                                           = Context \leftarrow (C, Cond, Attr)
 || context alias [label]: CA ([Attr])? || = Context_{alias} \leftarrow (label, CA, Attr)
```

Figure 7 From K syntax to 7-uplet, where $X \leftarrow data$ is the set X with the new element data

From the obtained mathematical structure \mathcal{M} , the following subsection explains the internal transformations made by \mathbb{K} .

3.2 Compilation of a K semantics

This subsection formalizes the transformations on the previous mathematical structure \mathcal{M} which correspond to the static semantics of \mathbb{K} . We assume that initially $Sort = Sort_{lib}$, $\mathcal{R}el = \mathcal{R}el_{lib}, Sym = Sym_{lib}$ and $\mathcal{R} = \mathcal{R}_{lib}$ whereas Config, Context and $Context_{alias}$ are empty. The first transformation (Figure 8) has for goal to check the validity of a \mathbb{K} semantics.

Each symbol should be a *constructor*, a *function*, a *token*, a *bracket* or a *macro*. Regarding the attribute macro, the documentation is not precise enough. According to Li and Gunter [15], macros are subject to many errors when writing semantics, but in practice macros are always considered as syntactic sugar. The associated rewriting rules are used only once at the beginning of an evaluation of the input programs, to rewrite the syntactic sugar into another term. Macros can therefore be replaced by functions as they are not more expressive.

Moreover, a semantics must have only one configuration, and some attributes have precise restrictions.

$ (Sort, \mathcal{R}el, d)$	Sym, Conj	fig, I	$\mathcal{R}, Context, Context_{alias}) \parallel_{check-input} =$	
$(Sort, \mathcal{R}el,$	Sym', Con	nfig'	$(\mathcal{R}, \mathcal{C}ontext, \mathcal{C}ontext_{alias})$	
where				
	\mathcal{C}	$\underline{\Delta}$	$\{ s \in Sym \mid \text{if constructor} \in Attr(s) \}$	
	${\cal F}$	\triangleq	$\{ s \in Sym \mid \text{if function} \in Attr(s) \}$	
	${\mathcal T}$	$\underline{\Delta}$	$\{ s \in Sym \mid \text{if } token \in Attr(s) \}$	
	\mathcal{B}	\triangleq	$\{ s \in Sym \mid \text{if } \mathbf{bracket} \in Attr(s) \}$	
	\mathcal{M}	\triangleq	$\{ s \in Sym \mid \text{if macro} \in Attr(s) \}$	
	${\mathcal W}$		$\mathcal{S}ym \setminus (\mathcal{C} \ \cup \ \mathcal{F} \ \cup \ \mathcal{T} \ \cup \ \mathcal{B} \ \cup \ \mathcal{M})$	
	\mathcal{W}'	$\underline{\bigtriangleup}$	$\{ n: \forall \overrightarrow{v}, \overrightarrow{t} \to \alpha \ [Attr \cup \{ constructor \}] \mid n: \forall \overrightarrow{v}, \overrightarrow{t} \to \alpha \ [Attr] \in \mathcal{W} \}$	
	$\mathcal{S}ym'$	\triangleq	$\hat{\mathcal{C}} \cup \mathcal{F} \cup \mathcal{T} \cup \hat{\mathcal{B}} \cup \mathcal{M} \cup \mathcal{W}'$	
	Config'	\triangleq	$[k]_{K}(\$PGM)$ if $Config = \emptyset$; $Config$ if $card(Config) = 1$	
Constrain	ts:			
	The set { C, F, T, B, M, W } must be a partition of Sym .			
	Config is the empty set or a singleton, where each cell have a unique name.			
	For all $n: \forall \overrightarrow{v}, \overrightarrow{t} \to \alpha \; [Attr] \in \mathcal{F}, \{ \texttt{strict}, \texttt{seqstrict} \} \cap Attr = \emptyset.$			
	For all $n: \forall \overrightarrow{v}, \overrightarrow{t} \to \alpha \ [Attr] \in \mathcal{B}, \ \overrightarrow{v} = \overrightarrow{0} \ \text{and} \ \overrightarrow{t} = x \ \text{and} \ x = \alpha.$			

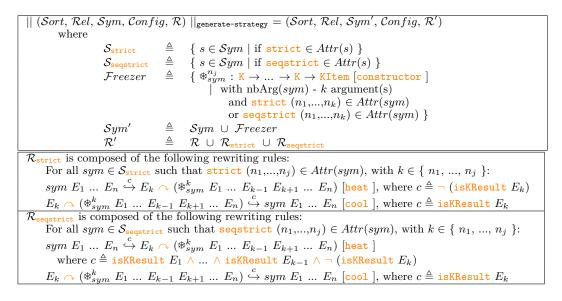
Figure 8 Formalization of the function || . ||check-input

Generate evaluation strategy rules thanks to contexts and contexts alias.

We have seen that to define evaluation strategies in \mathbb{K} , we can define contexts alias, contexts or use the attributes **strict** and **seqstrict**. We assume the existence of a function $|| \cdot ||_{delete-context-alias}$ that transforms a context alias into contexts as well as a function $|| \cdot ||_{delete-context}$ that transforms a context into rewriting rules. The lack of information in the documentation prevents us from formalising these two functions.

Generate evaluation strategy rules thanks to attributes.

We formalize on Figure 9 the rule generation from the attributes strict and seqstrict.



Constraint:

Every argument of the attribute strict or sequences should be in [1; arity(sym)].

Figure 9 Formalization of the function || . ||_{generate-strategy}

For example, the rules 1. and 2. (Figure 3) illustrated the formalization on Figure 9.

A. Ledein, V. Blot and C. Dubois

Encapsulate the configuration.

According to the grammar on Figure 6, a configuration is a list of finite branching trees. But \mathbb{K} encapsulates any configuration $[cell_1; ...; cell_n]$ as follows, where $GT \triangleq GeneratedTop$ and $GC \triangleq GeneratedCounter: <math>\langle GT \rangle (\langle T \rangle (cell_1, ..., cell_n), [GC]_{Int}(0))$. For instance, the initial configuration from Figure 2 becomes $\langle \langle \langle \$PGM : \mathbf{BExp} \rangle_k \rangle_T \langle 0 \rangle_{GC} \rangle_{GT}$. Thus, after this transformation, any configuration becomes a single finite branching tree.

Generate implicit cells.

Now that we have the entire configuration, we formalize the generation of all the implicit cells in the rewriting rules (Figure 10).

 $\begin{array}{l|l} |(\textit{Sort, Rel, Sym, Config, R}) ||_{\texttt{add-cell}} = (\textit{Sort, Rel, Sym, Config, R'}) \\ & \text{where} \\ & \mathcal{R}' \triangleq \{ || l \stackrel{c}{\hookrightarrow} r [Attr] ||_x | l \stackrel{c}{\hookrightarrow} r [Attr] \in \mathcal{R} \text{ and } x \triangleq \texttt{mgconf Config} \} \\ & \text{with} \quad \texttt{mgconf} (<\!\!C\!\!>(Cell_1, ..., Cell_n)) \triangleq <\!\!C\!\!>(\texttt{mgconf Cell}_1, ..., \texttt{mgconf Cell}_n) \\ & \texttt{mgconf} ([C]_s(v)) \triangleq [C]_s(f), \texttt{ where } f \texttt{ is a fresh variable} \\ & \text{with} \quad || l \stackrel{c}{\hookrightarrow} r [Attr] ||_x \triangleq l \stackrel{c}{\hookrightarrow} r [Attr], \texttt{ if the heading symbol of } l \texttt{ is a function symbol} \\ & l \stackrel{c}{\hookrightarrow} r [Attr], \texttt{ if anywhere } \in Attr \\ & \overline{l} \stackrel{x}{\hookrightarrow} \stackrel{c}{\to} \overline{r} \stackrel{x}{=} Atr] \underbrace{[C]_s(y)} \setminus \underbrace{[C]_s(y)} \texttt{ where } [C]_s(y) \texttt{ are the leaves appearing in } p \end{array}$

Figure 10 Formalization of the function || . ||add-cell

Thus, mgconf Config is $\langle \langle pgm \rangle_k \rangle_T \langle c \rangle_{GC} \rangle_{GT}$, where Config is the initial configuration of Figure 2, pgm and c are fresh variables. Moreover, the rule 4. from Figure 3 becomes: rule $\langle \langle false \&\& _ \frown S \rangle_k \rangle_T \langle c \rangle_{GC} \rangle_{GT} \Rightarrow \langle \langle false \frown S \rangle_k \rangle_T \langle c \rangle_{GC} \rangle_{GT}$.

Split the configuration.

Now we are ready to decompose the configuration into sorts and symbols. The generated rewriting rules are useful to complete the initial configuration with the value given by the user thanks to the configuration variable. The formalization is available on Figure 11, where $GT \triangleq$ GeneratedTop and $GC \triangleq$ GeneratedCounter.

```
|| (Sort, \mathcal{R}el, Sym, Config, \mathcal{R}) ||_{\texttt{split-config}} = (Sort', \mathcal{R}el, Sym', \mathcal{R}')
          where
                        \mathcal{S}ort'
                                                 Sort \cup \{ SortC \mid \langle C \rangle (c_1, ..., c_n) \in Config \}
                                         \Delta
                                                { C: \text{ Type } (<C>(c_1, ..., c_n)) [constructor] | <C>(c_1, ..., c_n) \in Config}
                        Sym_{cell}
                        Sym_{init}
                                         \Delta
                                                 { initC : SortC [function, initializer ] | \langle C \rangle (c_1, ..., c_n) \in Config}
                                         \underline{\bigtriangleup}
                                                 { getGCCell : SortGTCell \rightarrow SortGCCell [function ] }
                        Sym_{get}
                        Sym'
                                         \triangleq
                                                 Sym \cup Sym_{cell} \cup Sym_{init} \cup Sym_{get}
                                          ≙
                                                 { initC \hookrightarrow \langle C \rangle((GetInit c_1), ..., (GetInit c_n)) [initializer]
                        \mathcal{R}_{init}
                                                        | \langle C \rangle (c_1, ..., c_n) \in Config \}
                                          ≙
                        \mathcal{R}'
                                                \mathcal{R} \ \cup \ \mathcal{R}_{init} \ \cup \ \{ \ getGCCell(<\!GT>(X,V)) \hookrightarrow V \ \}
                        Type (\langle X \rangle (c_1, ..., c_n)) \triangleq \operatorname{RetType}(c_1) \to ... \to \operatorname{RetType}(c_n) \to \operatorname{Sort} X
           with
           with
                        RetType (\langle X \rangle (c_1, ..., c_n)) \triangleq \operatorname{Sort} X
                        RetType ([X]_s(v)) \triangleq s
                        GetInit (\langle X \rangle (c_1, ..., c_n)) \triangleq initX
           with
                        GetInit ( [X]_s(v) ) \triangleq v
```

Figure 11 Formalization of the function || . ||_{split-config}

For example, we obtained the symbol initK : SortK and the rule initK \hookrightarrow \$PGM as well as the symbols GT : SortT \to SortGC \to SortGT and T : SortK \to SortT.

TYPES 2022

23:12 A semantics of \mathbb{K} into Dedukti

Add implicit attributes.

Implicitly, every symbol with the attribute constructor has also the attributes total, formerly called functional, and injective, as formalized on Figure 12.

```
\begin{array}{c|c|c|c|c|c|c|c|} || & (Sort, \mathcal{R}el, \mathcal{S}ym, \mathcal{R}) & ||_{\texttt{add-attributes}} = (Sort, \mathcal{R}el, \mathcal{S}ym', \mathcal{R}) \\ & \text{where} \\ & & \mathcal{S}_{\texttt{constructor}} & \triangleq & \{ s \in \mathcal{S}ym \mid \texttt{if constructor} \in Attr(s) \} \\ & & \mathcal{S}_{\texttt{constructor}}' & \triangleq & \{ n : \forall \overrightarrow{v}, \overrightarrow{t} \to \alpha \; [Attr \cup \{\texttt{total}, \texttt{injective}\}] \\ & & \mid n : \forall \overrightarrow{v}, \overrightarrow{t} \to \alpha \; [Attr] \in \mathcal{S}_{\texttt{constructor}} \\ & & \mathcal{S}ym' & \triangleq & (\mathcal{S}ym \setminus \mathcal{S}_{\texttt{constructor}}) \; \cup \; \mathcal{S}_{\texttt{constructor}}' \end{array}
```

Figure 12 Formalization of the function || . ||add-attributes

Manage the fresh values.

Any fresh variable can be replaced by the value presents on the cell GeneratedCounterCell. For instance, rule $\langle \langle foo X \cap S \rangle_k \rangle_T \langle c \rangle_{GC} \rangle_{GT} \Rightarrow \langle \langle \langle !X \cap S \rangle_k \rangle_T \langle c \rangle_{GC} \rangle_{GT}$ becomes rule $\langle \langle foo X \cap S \rangle_k \rangle_T \langle c \rangle_{GC} \rangle_{GT} \Rightarrow \langle \langle \langle c \cap S \rangle_k \rangle_T \langle c + 1 \rangle_{GC} \rangle_{GT}$.

Add the typing symbols and extend the typing hierarchy.

Implicitly, every user-defined sort is a subsort of KItem. Moreover, \mathbb{K} generates projection symbols and predicate symbols such as isKResult, as shown on Figure 13.

$\left[\left\ \left(Sort, \mathcal{R}el, Sym, \mathcal{R} \right) \right\ _{\text{typing}} = \left(Sort, \mathcal{R}el', Sym', \mathcal{R}' \right) \right]$		
where		
$\mathcal{R}el'$	=	$\mathcal{R}el \ \cup \ \{s < \texttt{KItem} \mid s \in \mathcal{S}ort\}$
$\mathcal{F}_{projection}$		$\{ \texttt{proj}s : \texttt{K} \to s \ [\texttt{projection}, \ \texttt{function} \] \mid s \in \mathcal{S}ort \ \}$
$\mathcal{F}_{predicate}$	=	$\{ \texttt{is}s : \texttt{K} \rightarrow \texttt{Bool} \ [\texttt{predicate}, \texttt{function}, \texttt{functional} \] \mid s \in \mathcal{S}ort \ \}$
Sym'		$\mathcal{S}ym ~\cup~ \mathcal{F}_{projection} ~\cup~ \mathcal{F}_{predicate}$
$\mathcal{R}_{projection}$	=	$\{ s (\operatorname{inj}_t^{\operatorname{KItem}} X) \hookrightarrow X [\operatorname{projection}] \}$
		$ s \in \mathcal{F}_{projection}$ if t is the output type of s }
$\mathcal{R}_{predicate}$	=	$\{ s (\operatorname{inj}_t^{KItem} X) \hookrightarrow \operatorname{true} [] \mid s \in \mathcal{F}_{predicate} \text{ if } t \text{ is the output type of } s \}$
$\mathcal{R}_{pred-owise}$	=	$\{ s X \hookrightarrow \texttt{false} \ [\texttt{owise} \] \mid s \in \mathcal{F}_{predicate} \}$
\mathcal{R}'	=	$\mathcal{R} ~\cup~ \mathcal{R}_{projection} ~\cup~ \mathcal{R}_{predicate} ~\cup~ \mathcal{R}_{pred-owise}$

Figure 13 Formalization of the function || . ||_{typing}

Checking the coherence of the typing hierarchy.

We can construct a graph where the nodes are elements of Sort and the edges are modelled by the elements of Rel. We reject the semantics if the graph contains at least one cycle.

Add injections.

 \mathbb{K} adds also injections (inj) to get full well-typed terms. This step takes into account also the constraints of semantic casts (:), strict casts (::) and projection casts (:>).

Checking the constraints on the attribute binder.

The first argument of a symbol with the attribute **binder** must have the type KVar, which is a native \mathbb{K} sort. Then, to do a substitution, it is the responsibility of each backend to correctly implement the interface proposed by \mathbb{K} , i.e. the file substitution.md.

Checking the constraints on List and NeList.

It is not possible to add two or more List or/and NeList constructions at the same time to the same sort. So it is not allowed to write syntax Exp ::= List{Int,","} | List{Bool,","}.

Checking the constraints on the \mathbb{K} standard library.

The user cannot extend the \mathbb{K} standard library with constructor symbols, so the set $\{n: \forall \vec{v}, \vec{t} \rightarrow \alpha \; [Attr] \in Sym \; | \; \text{if constructor} \in Attr \; \text{and} \; \alpha \in Sort_{lib} \}$ should be empty. That's the reason we named a sort **MyBool** and not **Bool** on Figure 2.

Checking the constraints on rewriting rules.

Finally, each rewriting rule needs to respect the BNF on Figure 14 and the type of every condition must be boolean.

```
::=
                                  x \mid (\sigma \ a \ \dots \ a)
a
b
                                 x \mid (\sigma \ b \ \dots \ b) \mid (f \ b \ \dots \ b)
                     ::=
c
                     ::=
                                  f b \dots b
                                  \sigma \ a \ \dots \ a \hookrightarrow b \ | \ \sigma \ a \ \dots \ a \stackrel{c}{\hookrightarrow} b \ | \ f \ a \ \dots \ a \stackrel{c}{\hookrightarrow} b \ | \ f \ a \ \dots \ a \stackrel{c}{\hookrightarrow} b
rule
                     ··-=
   where
                     \sigma is a constructor symbol
                      f is a function symbol
                     x is a variable
```

Figure 14 Constraints on rewriting rules

We have just presented the various translations carried out internally by K. We do not claim that this list is exhaustive but it reflects our understanding of the translation from K to KORE. This paper formalization was elaborated by reverse engineering on KORE files as well as thanks to discussions with the K teams. It seems possible to print a (almost always valid) new K file after each transformation but this has not been implemented. Only the following attributes have not yet had an influence to the transformation: \mathcal{A}_{modulo} , { priority(), owise }, { multiplicity, type, exit, stream } and { injective, total }.

3.3 From \mathbb{K} to Kore

We present the translation from the abstraction of K into KORE (Figure 15). Thanks to the obtained quadruplet, we can translate a K semantics into a specific MATCHING LOGIC theory named KORE. Every red keyword can be translated into a MATCHING LOGIC pattern but this translation is beyond the scope of this article. The pattern φ_{sym} can take 3 different forms which correspond to the axioms of injectivity, non-overlap and exhaustivity of constructors.

```
|| (Sort, \mathcal{R}el, Sym, \mathcal{R}) ||_{KORE} =
                                                                                                                                                         for all s \in Sort \setminus Sort_{lib}
sort s\{\alpha_1,...,\alpha_n\} [ ]
hooked-sort s\{\alpha_1,...,\alpha_n\} [ ]
                                                                                                                                                         for all s \in Sort_{lib}
symbol sym\{\alpha_1,...,\alpha_n\}(\theta_1,...,\theta_m): \theta' [ Attr ]
                                                                                                                                                         for all sym \in Sym \setminus Sym_{lib}
hooked-symbol sym\{\alpha_1,...,\alpha_n\}(\theta_1,...,\theta_m): \hat{\theta'} [Attr]
                                                                                                                                                         for all sym \in Sym_{lib}
axiom {R} \exists {R}(x_2 : \theta_2,
     equals \{\theta_2, R\}(x_2: \theta_2, inj \{\theta_1, \theta_2\}(x_1: \theta_1))) [subsort (\theta_1, \theta_2)]
                                                                                                                                                         for all \theta_1 < \theta_2 \in \mathcal{R}el
axiom {R} \exists {R}(x: \theta, \equals {\theta, R}(x: \theta, sym x_1 \dots x_n)) [total]
                                                                                                                                                         for all sym \in \mathcal{S}_{total}
                                                                                                                                                         for all sym \in \mathcal{S}_{constructor}
axiom \{\alpha_1, ..., \alpha_n\} \varphi_{sym} [ constructor ]
 \begin{array}{c} \texttt{axiom} \{\texttt{R}\} \setminus \texttt{equals} \{\theta, \texttt{R}\} ( sym(sym(x_1 : \theta, x_2 : \theta), x_3 : \theta) \end{array} 
                                                    sym(x_1: \theta, sym(x_2: \theta, x_3: \theta))) [assoc]
                                                                                                                                                         for all sym \in S_{assoc}
\texttt{axiom } \{ \mathbf{R} \} \setminus \texttt{equals } \{ \theta, \mathbf{R} \} (sym(x_1 : \theta, x_2 : \theta), sym(x_2 : \theta, x_1 : \theta)) \ [ \texttt{comm } ]
                                                                                                                                                         for all sym \in \mathcal{S}_{comm}
 \begin{array}{l} \texttt{axiom} \{ \mathsf{R} \} \ \texttt{equals} \ \{ \theta, \, \mathsf{R} \} (sym(e, \, x : \, \theta), \, x : \, \theta) \ \texttt{[unit} \\ \texttt{axiom} \ \{ \mathsf{R} \} \ \texttt{equals} \ \{ \theta, \, \mathsf{R} \} (sym(x : \, \theta, \, e), \, x : \, \theta) \ \texttt{[unit} \\ \end{array} 
                                                                                                                                                         for all sym \in S_{unit}
axiom {R} \equals {\theta, R}(sym(x : \theta, x : \theta), x : \theta) [idem]
                                                                                                                                                         for all sym \in S_{idem}
                                                                                                                                                         for all l \stackrel{c}{\hookrightarrow} r \ [Attr] \in \mathcal{R}_{\texttt{function}}
axiom {R} \implies {R}(c, \equals {R, R}(l, r)) [ Attr ]
                                                                                                                                                         for all l \stackrel{c}{\hookrightarrow} r [Attr] \in \mathcal{R}_{\text{constructor}}
axiom \{R\} \setminus rewrites \{R\}(\setminus and \{R\}(c, l), r) [Attr]
      where S_a \triangleq \{ s \in Sym \mid \text{if } a \in Attr(s) \} and \mathcal{R}_a \triangleq \{ l \stackrel{c}{\hookrightarrow} r [Attr] \in \mathcal{R} \mid \text{if } a \in Attr(head(l)) \}
```

Figure 15 The printer to KORE

4 From the \mathbb{K} framework to the $\lambda \Pi$ -calculus modulo theory

This section presents $\lambda\Pi$ -CALCULUS MODULO THEORY and DEDUKTI, a logical framework based on it. Then, we formalize the translation from K to $\lambda\Pi$ -CALCULUS MODULO THEORY. This formalization is implemented as a tool written in OCAML, named KAMELO, which is presented in the next section.

4.1 $\lambda \Pi$ -calculus modulo theory

The $\lambda\Pi$ -CALCULUS MODULO THEORY, $\lambda\Pi \equiv_{\mathcal{T}}$ in short, is a logical framework, i.e. allowing to define theories, introduced by Cousineau and Dowek [11]. $\lambda\Pi \equiv_{\mathcal{T}}$ is an extension of the λ -calculus with dependent types and a primitive notion of computation defined thanks to rewriting rules [12]. The syntax as well as the typing rules that define the $\lambda\Pi \equiv_{\mathcal{T}}$ are available on Figure 16, where the typing judgment $\Gamma \vdash t : A$ means that the term t has type A under the context Γ . The specific typing judgment $\Gamma \vdash A : \mathbf{Type}$ indicates that A is a type under the context Γ . We also consider a signature Σ , and a set of higher-order rewriting rules \mathcal{R} . In this framework, any rewriting rule $l \hookrightarrow r \in \mathcal{R}$ verifies $FV(r) \subseteq FV(l)$, where FV(p) is the free variables of p, and the use of such a rewriting rule requires that any instantiations $l\sigma$ and $r\sigma$ of its left- and right-hand sides are well-typed with the same type ($\Gamma \vdash l\sigma : A$ and $\Gamma \vdash r\sigma : A$ for a certain type A).

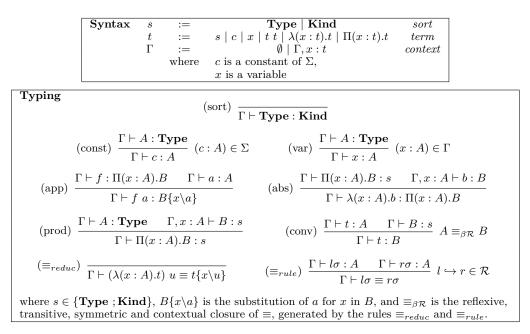


Figure 16 Syntax and typing of $\lambda \Pi \equiv_{\mathcal{T}}$ with a signature Σ and a rewriting system \mathcal{R}

Note that in the conversion rule (conv), the equivalence relation depends not only on the β -reduction but also on the rewriting system \mathcal{R} . Moreover, in order to have the decidability of the typing, the condition $A \equiv_{\beta \mathcal{R}} B$ in the rule (conv) must be decidable, which is ensured when the considered rewriting systems are convergent. Finally, contexts can contain ill-formed elements and the order of the elements does not matter. However, thanks to the rule (var), only well-formed elements in the context can be used when doing a proof. This presentation has been shown to be equivalent to the usual presentations in Dowek [13].

4.2 Dedukti

DEDUKTI [6, 1, 2] is a logical framework based on the $\lambda \Pi \equiv_{\mathcal{T}}$. Indeed, expressing the Calculus of Constructions in DEDUKTI is equivalent to defining it as a theory of the $\lambda \Pi \equiv_{\mathcal{T}}$. Several logics have been encoded in the common language DEDUKTI, which facilitates the interoperability of proofs such as the reuse of proofs from COQ in PVS. In this section, we only present the features available in DEDUKTI needed in this article.

4.2.1 Typing and symbols

The syntax of the $\lambda \Pi \equiv_{\mathcal{T}}$ is directly accessible in DEDUKTI: **TYPE** (**Kind**, not being accessible to the user but only inferred by the system), λ (abstraction), Π (dependent product). When the dependent product Π (x : A), B is in fact not dependent, i.e. when $x \notin FV(B)$, we write $A \to B$.

The signature is defined from symbols. If the declaration of a symbol is made with the keyword symbol alone, the symbol is said to be *defined*, without any particular property, whereas with the additional keyword constant, the symbol is said to be *constant* and can't be reduced by a rewriting rule.

4.2.2 Rewriting rules

A DEDUKTI rule is written rule $LHS \hookrightarrow RHS$ in which the free variables are noted x, y, etc. As \mathbb{K} , it is possible to use a wildcard (_) on the left-hand side when a free variable is not used in the right-hand side. DEDUKTI rules allow higher-order, can be non-linear and do not necessarily apply to the head of the term, but are not conditional.

4.3 Translation from \mathbb{K} abstract to $\lambda \Pi$ -calculus modulo theory

Section 3 presented an abstract version of \mathbb{K} : any \mathbb{K} file can thus be reduced to a set of sorts, subtyping relations, symbols and rewriting rules. Figure 17 presents the translation of these sets into $\lambda \Pi$ -CALCULUS MODULO THEORY.

```
\begin{aligned} \| (Sort, \mathcal{R}el, Sym, \mathcal{R}) \|_{\lambda \Pi \equiv_{\mathcal{T}}} &= \\ & \mathsf{K} : \mathbf{Type} \\ & s : \mathsf{K} \\ & n : \Pi(a_1 : \alpha_1), ..., \Pi(a_n : \alpha_n), \Pi(t_1 : \tau_1), ..., \Pi(t_n : \tau_n), \alpha \\ & for all \ s \in Sort \setminus \{\mathsf{K}\} \\ & for all \ n : \forall \overrightarrow{\alpha}, \overrightarrow{\tau} \to \alpha \ [Attr] \in Sym \\ & for all \ l \hookrightarrow r \in \mathcal{R}_{unconditional} \\ & \| \mathcal{R}_{conditional} \|_{(\mathsf{TRS})} \\ & \| (\mathcal{R}el, \ Sym, \ \mathcal{R}_{strategy}) \|_{\mathsf{strategy}} \end{aligned}
where \mathcal{R}_{unconditional} \triangleq \{ \ l \hookrightarrow r \ | \ l \stackrel{c}{\hookrightarrow} r \ [Attr] \in \mathcal{R} \ \text{if } c = \mathsf{true} \} \\ & \text{where } \mathcal{R}_{conditional} \triangleq \{ \ l \stackrel{c}{\hookrightarrow} r \ [Attr] \ | \ l \stackrel{c}{\hookrightarrow} r \ [Attr] \in \mathcal{R} \ \text{if } c \neq \mathsf{true} \ \text{and} \ \{ \ \mathsf{heat}, \ \mathsf{cool} \} \cap Attr = \emptyset \} \\ & \text{where } \mathcal{R}_{strategy} \triangleq \{ \ l \stackrel{c}{\hookrightarrow} r \ [Attr] \ | \ l \stackrel{c}{\hookrightarrow} r \ [Attr] \in \mathcal{R} \ \text{if heat} \in Attr \ \text{or cool} \in Attr \} \end{aligned}
```

Figure 17 From \mathbb{K} to $\lambda \Pi \equiv_{\mathcal{T}}$

Any sort becomes a symbol of type K, except the sort K itself, which has the type **Type**. Symbols and unconditional rules are unchanged and the set of rewriting rules obtained at the end of the translation $|| . ||_{\lambda \Pi \equiv \tau}$ is $\{ l \hookrightarrow r | \text{ for all } l \hookrightarrow r \in \mathcal{R}_{unconditional} \} \cup$ $|| \mathcal{R}_{conditional} ||_{CTRS} \cup || (\mathcal{R}el, Sym, \mathcal{R}_{strategy}) ||_{strategy}.$

The translation function $|| \cdot ||_{CTRS}$ is explained on Section 4.3.1 and the translation function $|| \cdot ||_{strategy}$ is explained on Section 4.3.2.

4.3.1 Translating conditional rewriting rules

In this section, we are interested in the translation of conditional rewriting rules. As it is not possible to define conditional rewriting rules in $\lambda \Pi \equiv_{\mathcal{T}}$, it is necessary to find an encoding of a conditional rewriting system (*CTRS*) into a non-conditional rewriting system (*TRS*).

4.3.1.1 From a CTRS to a TRS: Examples

We present two examples to illustre the encoding of a CTRS into a TRS.

An example without owise. Consider the following system:

(1) max $X Y \stackrel{c}{\hookrightarrow} Y$, where $c \triangleq X < Y$

(2) max $X Y \stackrel{c}{\hookrightarrow} X$, where $c \triangleq X \ge Y$.

The resulting encoding is available on Figure 18 as well as an execution.

(0)	$max \ X \ Y \hookrightarrow \flat max \ X \ Y \ \flat \ \flat$	$max \ 5 \ 3 \hookrightarrow_0 \flat max \ 5 \ 3 \ \flat \ \flat$
(1')	$\flat max \ X \ Y \ \flat \ C \hookrightarrow \flat max \ X \ Y \ (X < Y) \ C$	$\hookrightarrow_{1'} \flat max \ 5 \ 3 \ (5 < 3) \ \flat$
(1'')	$\flat max \ X \ Y \ true \ C \hookrightarrow Y$	$\hookrightarrow^* \flat max \ 5 \ 3 \ false \flat$
(2')	$\flat max \ X \ Y \ C \ \flat \hookrightarrow \flat max \ X \ Y \ C \ (X \ge Y)$	$\hookrightarrow_{2'} \flat max \ 5 \ 3 \ false \ (5 \ge 3)$
(2'')	$\flat max \ X \ Y \ C \ true \hookrightarrow X$	$\hookrightarrow^* \flat max \ 5 \ 3 \ false \ true \hookrightarrow_{2''} 5$

Figure 18 Rules generated with the variant of Viry's encoding (left) and an execution (right)

The general idea of the encoding, proposed in this section and initially proposed by Viry [24], is to add as many arguments as there are conditions for a symbol defined with conditional rules. The rule (0) rewrites a term whose heading symbol is max to a term using the corresponding extended version of arity 4, bmax here, where all boolean arguments are b, which indicate that the boolean arguments have not yet been initialised by a condition. Rules (1') and (2') initialize the conditions to be computed whereas rules (1'') and (2'') reduce the size of the term since one of the conditions has been evaluated to *true*. This encoding has the advantage of not fixing the order of evaluation of the conditions but increases the computation time by doubling the initial number of rules.

Contrary to Viry, we choose to extend the signature, as here with the symbol $\flat max$, rather than replacing each symbol of the signature by an equivalent symbol but with a greater arity. This choice makes it possible to follow the computations of the conditions and does not force us to translate the obtained normal forms.

An example with owise. The previous example can also be written more succinctly: max $X Y \xrightarrow{c} Y$, where $c \triangleq X < Y$

```
max \ X \ Y \hookrightarrow X \ [\texttt{owise}]
```

To encode the attribute **owise**, we have two possibilities: to implement an algorithm which determines the complementary condition or to consider that all conditions necessarily reduce to either **true** or **false**. According to the expressiveness of the conditions which can be written in \mathbb{K} (Figure 14), we add the following hypothesis: any function which constructs a boolean is a total function. Under this assumption, it is not required to compute the complementary condition as we can generate a rule where every boolean argument is *false*, as shown on Figure 19. This case is formalized in 5.(c) (Figure 20).

```
\begin{array}{cccc} (0) & max \; X \; Y \hookrightarrow \flat max \; X \; Y \; \flat \\ (1') & \flat max \; X \; Y \; \flat \hookrightarrow \flat max \; X \; Y \; (X < Y) \\ (1'') & \flat max \; X \; Y \; true \hookrightarrow Y \\ (2') & \flat max \; X \; Y \; false \hookrightarrow X \end{array}
```

Figure 19 Rules generated with the variant of Viry's encoding, when the attribute owise is used

A. Ledein, V. Blot and C. Dubois

Furthermore, \mathbb{K} accepts a set of unconditional rules with at least one rule having the attribute owise. We exclude this case because we cannot model "If no other rule applies", with a boolean condition. This is equivalent to the use of the attribute priority(nb), which we do not yet deal with.

4.3.1.2 From a CTRS to a TRS: Formalization

We present the translation, noted $|| \cdot ||_{CTRS}$ previously, as an algorithm on Figure 20. This translation takes as argument a set \mathfrak{R} of conditional rewriting rules $l \stackrel{\smile}{\hookrightarrow} r$ [Attr]. To avoid naming conflicts, we also assume that \flat is an unused symbol name and that it does not appear in the head of any symbol name.

According to Figure 10, we need to change the definition of the heading symbol of a rule. We note $head_{sk}$ the function which returns the heading symbol of the cell sk, for a given rule, without considering the symbols $., \, \bigcirc$ and inj. Now, we are able to define the function which returns the heading symbol of a rule:

 $head(l \stackrel{c}{\hookrightarrow} r [Attr]) = \begin{cases} head_{\langle \mathbf{k} \rangle}(l \stackrel{c}{\hookrightarrow} r) & \text{if the rule is a semantical rule and anywhere } \notin Attr\\ f & \text{otherwise, where } l \triangleq f \ a \ \dots \ a \ (\text{Figure 14}) \end{cases}$ We also define the set of rules noted \mathcal{C}_{σ} , which the rules share the same heading symbol σ ,

that is $\mathcal{C}_{\sigma} \triangleq \{ l \stackrel{c}{\hookrightarrow} r [Attr] \mid head \ (l \stackrel{c}{\hookrightarrow} r [Attr]) = \sigma \}.$

After constructing each set C_{σ} from \mathfrak{R} , we run the algorithm presented on Figure 20, for each \mathcal{C}_{σ} , where X is the number of conditional rules in \mathcal{C}_{σ} .

- 1. If X = 0, C_{σ} is unchanged and the algorithm stops. Otherwise, initialize *i* to 0 and go to 2.
- 2. Generate the most general left-hand side for a given symbol σ , noted mglhs_{σ}.
- **3.** Generate the extended symbol $\flat \sigma$ of type $T_1 \rightarrow ... \rightarrow T_{n-1} \rightarrow \flat \mathsf{Bool} \rightarrow ... \rightarrow \flat \mathsf{Bool} \rightarrow T_n$, with X argument(s) of type bBool, where bBool = Bool $\cup \{b\}$, and σ of type $T_1 \to ... \to T_n$.
- 4. Generate the substitution rule: $mglhs_{\sigma} \hookrightarrow mglhs_{\sigma} [update_{same}(\sigma, \flat \sigma, \flat)]_{\sigma}$
- **5.** For each rule $l \stackrel{c}{\hookrightarrow} r [Attr] \in \mathcal{C}_{\sigma}$:
 - a. If $c \neq \texttt{true}$ and $\texttt{owise} \notin Attr:$
 - \blacksquare Increment i by 1
 - Generate the initialization rule:
 - $l \ [\ update_{diff}(\sigma, \flat \sigma, \flat, i, _) \]_{\sigma} \hookrightarrow l \ [\ update_{diff}(\sigma, \flat \sigma, c, i, _) \]_{\sigma}$
 - Generate the reduction rule: $l \ [\ update_{diff}(\sigma, \flat \sigma, \texttt{true}, i, _) \]_{\sigma} \hookrightarrow r$
 - **b.** If c =true and owise $\notin Attr$:
 - = Generate the reduction rule: $l [update_{same}(\sigma, \flat \sigma, _)]_{\sigma} \hookrightarrow r$
 - c. If c =true and owise $\in Attr$:
 - Generate the reduction rule: $l [update_{same}(\sigma, \flat \sigma, \texttt{false})]_{\sigma} \hookrightarrow r$

where:

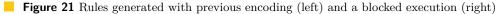
* $t_1[t_2]_{\sigma}$ means that we substitute t_2 for the subterm with the heading symbol σ in t_1 . * $arg_i(t)$ corresponds to the *i*-th argument of t and arity(t) to the number of arguments of t. * $mglhs_{\sigma} \triangleq (mgconf init-config) [[k]_{\kappa}(x) \setminus [k]_{\kappa}((inj_{RetType(\sigma)}^{KItem} \sigma f_1 \dots f_{arity(\sigma)}) \land L)], where$ *init-config* is the initial configuration, and f_i and L are fresh variables. $* update_{diff}(\sigma, \flat\sigma, s_1, i, s_2) = \flat\sigma \ x_1 \ \dots \ x_{arity(\sigma)+X} \ with \ x_j = \begin{cases} arg_j(\sigma) & \text{if } 1 \le j \le arity(\sigma) \\ s_1 & \text{if } j = arity(\sigma) + i \\ s_2 & \text{otherwise} \end{cases} \\ * update_{same}(\sigma, \flat\sigma, s) = \flat\sigma \ x_1 \ \dots \ x_{arity(\sigma)+X} \ with \ x_j = \begin{cases} arg_j(\sigma) & \text{if } 1 \le j \le arity(\sigma) \\ s_2 & \text{otherwise} \end{cases}$

Figure 20 Variant of Viry's encoding

4.3.2 Translating evaluation strategies

As we saw in Section 3.2, some conditional rewriting rules can be generated during the translation of K to KORE, as is the case for the evaluation strategies defined by the attributes **strict** and **seqstrict**. The rewriting rules generated by these attributes require the translation of the K computations, i.e. the symbols . and \frown , the freezers but also the predicate **isKResult**. However, these conditional rewriting rules are part of a known case where Viry's encoding is not confluent, notably because the order of application of some rewriting rules modifies the result of the condition, which can block the computation. Indeed, Figure 21 shows the translation of the rules of Figure 3 with Viry's encoding (on the right) and an example of a valid but blocked execution¹ (on the left).

1	$E1$ && $E2 \frown C \hookrightarrow$	$(true \&\& true) \&\& false \sim$.
	blue $E1 E2 \flat \frown C$	$\hookrightarrow_1 \flat \&\& (true \&\& true) false \flat \curvearrowright$.
2	b&& $E1 \ E2 \ \flat \curvearrowright C \hookrightarrow$	$\hookrightarrow_2 \flat \&\& (true \&\& true)$
	b&& $E1 \; E2 \; (not(\texttt{isKResult}\; E1)) \frown C$	false
3	ble $E1 E2 true \frown C \hookrightarrow E1 \frown (\circledast^1_{kk} E2) \frown C$	$(not(\texttt{isKResult} (true \&\& true))) \curvearrowright$.
4	$E1 \curvearrowright (*^1_{\&\&} E2) \curvearrowright C \hookrightarrow$	$\hookrightarrow^* \flat \&\& (true \&\& true) false true \curvearrowright$.
	$(\flat \circledast^1_{\&\&} \to 1 \to 2 \flat) \frown C$	$\hookrightarrow_3 (true \&\& true) \land (\circledast^1_{\&\&} false) \land$.
5	$(\flat \circledast^1_{\&\&} \to 1 \to 2 \flat) \frown C \hookrightarrow$	$\hookrightarrow_4 (\flat \circledast^1_{\&\&} (true \&\& true) false \flat) \curvearrowright$.
	$(lash lpha^1_{m{\&}m{\&}} ext{ E1 E2 (isKResult E1))} \curvearrowright C$	$\hookrightarrow_5 (\mathfrak{b} \otimes^1_{\mathfrak{kk}} (true \ \mathfrak{kk} \ true)$
6	$(rak{B})^1_{m{kk}}$ E1 E2 $true) \frown C \hookrightarrow$ E1 && E2 $\frown C$	false
7	true && $B \curvearrowright C \hookrightarrow B \curvearrowright C$	$(\texttt{isKResult}\;(true\;\texttt{\&\&}\;true))) \curvearrowright$.
8	$false$ && $_ \frown C \hookrightarrow false \frown C$	$\hookrightarrow^* (\flat \circledast^1_{\&\&} (true \&\& true) false false) \curvearrowright$.



Intuitively, these rules are used to ensure that E_1 is of a specific type in order to allow or not its evaluation. The idea of our new encoding is to specialize some terms, as E_1 , of the rules, i.e. to refine the pattern-matching to ensure the desired type. As example, the rule 2. on Figure 3 becomes $\langle (inj_{Bool}^{KItem} E_1) \cap (\circledast_{kk}^1 E_2) \cap S \rangle_k \hookrightarrow \langle (inj_{Bool}^{BExp} E_1) \&\& E_2 \cap S \rangle_k$, where we force E_1 to have the type Bool. Thus this rule can be used only if the term E_1 is a fully computed Boolean expression. The rule 1. on Figure 3 becomes only the rule $\langle (X_1 \&\& X_2) \&\& E_2 \cap S \rangle_k \hookrightarrow \langle (X_1 \&\& X_2) \cap (\circledast_{kk}^1 E_2) \cap S \rangle_k$ because there is only one constructor associated to **BExp** and no token symbol. Symbols with the attribute function or macro are not considered, because they are not allowed in the left-hand side of a rule, as well as with the attribute bracket, because they disappear during the compilation process of \mathbb{K} . The full formalization is available on Figure 22.

$[(\mathcal{R}el, \mathcal{S}ym,$	\mathcal{R}) $ _{stra}$	tegy :	$= \mathcal{R}'$
where	$\mathcal{S}ub$	\triangleq	$\{ \ s \mid s < \texttt{KResult} \in \mathcal{R}el \ \}$
	$\mathcal{R}_{\texttt{cool}}$	\triangleq	$\{ r \in \mathcal{R} \mid \texttt{cool} \in Attr(r) \}$
			$\{ (l \hookrightarrow r) [x \setminus \texttt{inj}_s^{\texttt{KItem}} x] \mid l \stackrel{c}{\hookrightarrow} r \in \mathcal{R}_{\texttt{cool}} \text{ where } c \triangleq (\texttt{isKResult } x), s \in \mathcal{S}ub \}$
	$\mathcal{R}_{\texttt{heat}}$	\triangleq	$\{ r \in \mathcal{R} \mid \texttt{heat} \in Attr(r) \}$
			$\{ \inf_{s}^{s_2} f \mid \text{where } f \text{ is a fresh variable and } s \in (\{ s \mid s < s_1 \in \mathcal{R}el\} \setminus \mathcal{S}ub) \}$
	$\mathcal{P}^{s_2}_{s_1}$	\triangleq	$\{ \operatorname{inj}_{s_1}^{s_2}(n\overrightarrow{f}) \mid \text{where } \overrightarrow{f} \text{ are fresh variables and } n : \forall \overrightarrow{v}, \overrightarrow{t} \to \alpha \ [Attr] \in Sym$
			$\text{if } \alpha = s_1 \text{ and } \{ \text{ constructor, token } \} \cap Attr \neq \emptyset \}$
	$\mathcal{R}'_{ t heat}$	≜	$\{ \ (l \hookrightarrow r) \ [\ x_1, \ldots \ , \ x_k \setminus \texttt{inj}_{s_1}^{\texttt{KItem}} \ x_1, \ldots \ , \ \texttt{inj}_{s_k}^{\texttt{KItem}} \ x_k \] \ [\ \texttt{inj}_{s_1}^{s_2} \ x \setminus t \]$
			$ l \stackrel{c}{\hookrightarrow} r \in \mathcal{R}_{\texttt{heat}} \text{ and } (s_1,, s_k) \in \mathcal{S}ub^k \text{ and } t \in (\mathcal{S}_{s_1}^{s_2} \cup \mathcal{P}_{s_1}^{s_2}),$
			where $c \triangleq (\texttt{isKResult } x_1 \land \dots \land \texttt{isKResult } x_k \land \neg (\texttt{isKResult } \texttt{inj}_{s_1}^{s_2} x) \}$
	\mathcal{R}'	\triangleq	$\mathcal{R} \setminus (\mathcal{R}_{\texttt{heat}} \ \cup \ \mathcal{R}_{\texttt{cool}}) \cup (\mathcal{R}'_{\texttt{heat}} \cup \mathcal{R}'_{\texttt{cool}})$

Figure 22 Specialization of the evaluation strategy rules

¹ It is also possible to obtain false.

4.3.3 Semantics preservation

The correctness of the translation is not formally proved in this article. Informally, our translation seeks to ensure that the program executed in the K framework and the program executed in DEDUKTI have the same behaviour. If the language described is deterministic, K and DEDUKTI compute the same value or give the same final state. If a language is non-deterministic, K allows to obtain all possible final configurations. In DEDUKTI, it is only possible to obtain one final configuration, because the algorithm is deterministic.

As previously, we assume that every condition is reducible into false or true. We also assume that the K semantics does not use the following attributes: no cell of the configuration has one of the attributes multiplicity, stream, type, exit, no evaluation strategy based on result or hybrid, and no rewriting rule has the attribute priority(), unboundVariables, assoc, comm, unit or idem. Lastly, we assume that, for a given symbol, among the associated computational rules, only one rule has the attribute owise.

The two following parts present the expected results, thanks to the function | . | which is defined inductively on Term(\mathbb{K}):

■ $|sym x_1 \dots x_n| \triangleq sym |x_1| \dots |x_n|$, if $sym \in \Sigma_{\text{DEDUKTI}}$, ■ $|x| \triangleq x$, where x is a variable

4.3.3.1 Correctness

▶ Conjecture 1. For every rewriting step $l \hookrightarrow r$ in \mathbb{K} , there is a derivation $|l| \hookrightarrow^* |r|$ in DEDUKTI.

▶ Corollary (From K to DEDUKTI). For every derivation $l \hookrightarrow^* r$ in K, there is a derivation $|l| \hookrightarrow^* |r|$ in DEDUKTI.

4.3.3.2 Completeness

We note $\mathcal{F}lat$ the set of every term which starts by \flat . We note $\mathcal{G}host$ the set of every term which has at least one symbol in $\mathcal{F}lat$.

▶ Lemma 1. |.|: $Term(\mathbb{K}) \rightarrow Term(Dedukti) \setminus Ghost is a bijection.$

We define the translation function $|| \cdot ||_{\text{K2DK}}$: Term $(\mathbb{K}) \to$ Term(DEDUKTI) such that $|| t ||_{\text{K2DK}} = | t |$ and the detranslation function $|| \cdot ||_{\text{DK2K}}$: Term $(\text{DEDUKTI}) \to$ Term (\mathbb{K}) such that $|| t ||_{\text{DK2K}} = \begin{cases} | t |^{-1} & \text{if } t \notin \mathcal{G}host \\ || t ||_{\text{forget}} & \text{if } t \in \mathcal{G}host \end{cases}$.

The function forget is defined inductively on Term(DEDUKTI):

- $|| sym x_1 ... x_n ||_{forget} \triangleq sym || x_1 ||_{forget} ... || x_n ||_{forget}, if sym \notin \mathcal{F}lat$
- $|| \flat sym \ x_1 \ \dots \ x_n \ ||_{\texttt{forget}} \triangleq sym \ || \ x_1 \ ||_{\texttt{forget}} \ \dots \ || \ x_i \ ||_{\texttt{forget}},$
 - if $\flat sym \in \mathcal{F}lat$, where $x_{i+1} \dots x_n$ are conditions
- $|| x ||_{\texttt{forget}} \triangleq x, \text{ where } x \text{ is a variable}$

▶ Conjecture 2 (From DEDUKTI to K). For every derivation $l \hookrightarrow^* r$ in DEDUKTI, there is a derivation $|| l ||_{DK2K} \hookrightarrow^* || r ||_{DK2K}$ in K if $l \notin Ghost$ and $r \notin Ghost$.

▶ Corollary (Preservation of confluence). If the rewriting system \mathcal{R} written in \mathbb{K} is confluent, then the translation of the rewriting system \mathcal{R} in DEDUKTI is confluent.

▶ Corollary (Preservation of termination). If the rewriting system \mathcal{R} written in \mathbb{K} is terminating, then the translation of the rewriting system \mathcal{R} in DEDUKTI is terminating.

The next section presents the implementation of the translations presented in this section.

23:20 A semantics of \mathbb{K} into Dedukti

5 Implementation and examples

This section focuses on the tool KAMELO [3], which allows to translate KORE into DEDUKTI.

5.1 KaMeLo in a nutshell

In practice, the formalizations presented in Section 3.2 as well as the printer to KORE (Figure 15) correspond to the command kompile implemented by the \mathbb{K} team. Like the krun command, also implemented by the \mathbb{K} team, KAMELO allows programs translated into KORE to be executed in DEDUKTI thanks to the \mathbb{K} semantics translated into KORE. KAMELO implements the translation formalized on Figure 20 and Figure 22.

Moreover, it is the responsibility of each backend to implement the K standard library and to support the appropriate attributes. The backend KAMELO does not support the attributes multiplicity, stream, type, exit, result, hybrid, priority(), unboundVariables, assoc, comm, unit and idem. The implementation of the K standard library in DEDUKTI is available on https://gitlab.com/semantiko/DK-BiblioteKo.

5.2 KaMeLo in action

From a semantics of 84 lines of an imperative language, it is possible to obtain a KORE file of 4 130 lines (18 sorts, 5 hooked sorts, 102 symbols, 78 hooked symbols and 552 axioms.). However, in order to execute a program, the axioms with the attributes subsort, total, constructor, assoc, comm, unit or idem do not need to be translated. The translation of this semantics in DEDUKTI has 723 lines (122 symbols and 122 rewriting rules).

To execute the following program which computes the PGCD of x and y decl x, y ; x = 20 ; y = 15 ;

```
while not( (y <= x) and (x <= y) ) do {
    if y < x
    then x = x - y ;
    else y = y - x ;
}</pre>
```

the command \$ krun -depth 0 -output kore PGCD.imp allows to translate the program in KORE. After translating it into DEDUKTI, the result is: <generatedTop> (<T> (<k> .) (<env> (inj y \mapsto inj 5) ; (inj x \mapsto inj 5))) (<generatedCounter> 0);. The source code of KAMELO [3] is joined by some tests as the one presented here.

6 Conclusion

This article presents a paper formalization of the translation from \mathbb{K} semantics into KORE and, a paper formalization and an automatic tool, called KAMELO, from KORE to DEDUKTI, in order to execute programs in DEDUKTI. There has already been a translation of a programming language in DEDUKTI [9, 10], but this is the first time a semantical framework has been translated into DEDUKTI.

This work needs to be extended to take into account the attributes priority()/owise, multiplicity/type and result/hybrid. The attributes assoc, comm, unit, idem and unboundVariables can theoretically not be translated in the general case.

The verification of proof objects generated by the KPROVER as well as the encoding of the theoretical foundations of \mathbb{K} into those of DEDUKTI, are not in the scope of this article and will be the subject of future work. The translation presented here is nevertheless necessary to run a program and will be reused for proof checking.

— References

- 1 GitHub of Dedukti. https://github.com/Deducteam/Dedukti.
- 2 GitHub of Dedukti v3. https://github.com/Deducteam/lambdapi.
- 3 GitLab of KaMeLo. https://gitlab.com/semantiko/kamelo.
- 4 Website of K. https://kframework.org/.
- 5 Website of Sail. https://www.cl.cam.ac.uk/~pes20/sail/.
- 6 Ali Assaf, Guillaume Burel, Raphal Cauderlier, David Delahaye, Gilles Dowek, Catherine Dubois, Frédéric Gilbert, Pierre Halmagrand, Olivier Hermant, and Ronan Saillard. Expressing theories in the λΠ-calculus modulo theory and in the Dedukti system. In TYPES: Types for Proofs and Programs, Novi SAd, Serbia, May 2016. URL: https://hal-mines-paristech.archives-ouvertes.fr/hal-01441751.
- 7 Denis Bogdănaş and Grigore Roşu. K-Java: A Complete Semantics of Java. In Proceedings of the 42nd Symposium on Principles of Programming Languages (POPL'15), pages 445–456. ACM, January 2015. doi:http://dx.doi.org/10.1145/2676726.2676982.
- 8 P. Borras, D. Clement, T. Despeyroux, Janet Bertot, G. Kahn, Bernard Lang, and Valérie Pascual. Centaur: The system. 24:14–24, 03 1989. doi:10.1145/64140.65005.
- 9 Raphaël Cauderlier and Catherine Dubois. ML Pattern-Matching, Recursion, and Rewriting: From FoCaLiZe to Dedukti. In ICTAC 2016 - 13th International Colloquium on Theoretical Aspects of Computing, volume 9965 of LNCS, pages 459-468, Taipei, Taiwan, October 2016. URL: https://hal.inria.fr/hal-01420638, doi:10.1007/978-3-319-46750-4_26.
- 10 Raphaël Cauderlier and Catherine Dubois. FoCaLiZe and Dedukti to the rescue for proof interoperability. In Mauricio Ayala-Rincón and César A. Muñoz, editors, *ITP 2017: International Conference on Interactive Theorem Proving*, number 10499, page 532, Brasília, Brazil, September 2017. URL: https://hal.inria.fr/hal-01592243, doi:10.1007/978-3-319-66107-0_9.
- 11 D. Cousineau and Gilles Dowek. Embedding Pure Type Systems in the Lambda-Pi-Calculus Modulo. In *TLCA*, 2007.
- 12 Nachum Dershowitz and Jean-Pierre Jouannaud. Rewrite systems. In Handbook of Theoretical Computer Science, Volume B: Formal Models and Semantics, pages 243–320, 1990.
- Gilles Dowek. Interacting Safely with an Unsafe Environment. CoRR, abs/2107.07662, 2021.
 URL: https://arxiv.org/abs/2107.07662, arXiv:2107.07662.
- 14 Chris Hathhorn, Chucky Ellison, and Grigore Roşu. Defining the Undefinedness of C. In Proceedings of the 36th ACM SIGPLAN Conference on Programming Language Design and Implementation (PLDI'15), pages 336-345. ACM, June 2015. doi:http://dx.doi.org/10. 1145/2813885.2737979.
- 15 Liyi Li and Elsa L. Gunter. IsaK: A Complete Semantics of K. Technical report, June 2018. URL: https://hdl.handle.net/2142/100116.
- 16 Liyi Li and Elsa L. Gunter. IsaK-static: A complete static semantics of K. In Formal Aspects of Component Software - 15th International Conference, FACS 2018, Proceedings, pages 196-215. Springer-Verlag Berlin Heidelberg, 2018. URL: https://experts. illinois.edu/en/publications/isak-static-a-complete-static-semantics-of-k, doi: 10.1007/978-3-030-02146-7_10.
- 17 Liyi Li and Elsa L. Gunter. A Complete Semantics of K and Its Translation to Isabelle. In Antonio Cerone and Peter Csaba Ölveczky, editors, *Theoretical Aspects of Computing – ICTAC 2021*, pages 152–171, Cham, 2021. Springer International Publishing.
- 18 Dominic Mulligan, Scott Owens, Kathryn Gray, Tom Ridge, and Peter Sewell. Lem: Reusable Engineering of Real-world Semantics. ACM SIGPLAN Notices, 49, 08 2014. doi:10.1145/ 2628136.2628143.
- 19 Daejun Park, Andrei Ştefănescu, and Grigore Roşu. KJS: A Complete Formal Semantics of JavaScript. In Proceedings of the 36th ACM SIGPLAN Conference on Programming Language Design and Implementation (PLDI'15), pages 346-356. ACM, June 2015. doi:http: //dx.doi.org/10.1145/2737924.2737991.

23:22 A semantics of \mathbb{K} into Dedukti

- 20 Grigore Roşu and Traian Florin Şerbănută. An overview of the K semantic framework. The Journal of Logic and Algebraic Programming, 79(6):397-434, August 2010. URL: https:// www.sciencedirect.com/science/article/pii/S1567832610000160, doi:10.1016/j.jlap. 2010.03.012.
- 21 Peter Sewell, Francesco Zappa Nardelli, Scott Owens, Gilles Peskine, Thomas Ridge, Susmit Sarkar, and Rok Strniša. Ott: Effective tool support for the working semanticist. *Journal of Functional Programming*, 20(1):71–122, 2010. doi:10.1017/S0956796809990293.
- 22 Andrei Stefănescu, Daejun Park, Shijiao Yuwen, Yilong Li, and Grigore Roşu. Semantics-based program verifiers for all languages. In *Proceedings of the 2016 ACM SIGPLAN International Conference on Object-Oriented Programming, Systems, Languages, and Applications*, pages 74–91, Amsterdam Netherlands, October 2016. ACM. URL: https://dl.acm.org/doi/10. 1145/2983990.2984027, doi:10.1145/2983990.2984027.
- 23 M. G. J. van den Brand, A. van Deursen, J. Heering, H. A. de Jong, M. de Jonge, T. Kuipers, P. Klint, L. Moonen, P. A. Olivier, J. Scheerder, J. J. Vinju, E. Visser, and J. Visser. The Asf+Sdf Meta-environment: A Component-Based Language Development Environment. In Reinhard Wilhelm, editor, *Compiler Construction*, pages 365–370, Berlin, Heidelberg, 2001. Springer Berlin Heidelberg. doi:10.1007/3-540-45306-7_26.
- 24 Patrick Viry. Elimination of Conditions. Journal of Symbolic Computation, 28(3):381-401, 1999. URL: https://www.sciencedirect.com/science/article/pii/S0747717199902882, doi:https://doi.org/10.1006/jsco.1999.0288.
- 25 A.K. Wright and M. Felleisen. A syntactic approach to type soundness. *Inf. Comput.*, 115(1):38–94, nov 1994. doi:10.1006/inco.1994.1093.