

HappyFeat, an interactive and efficient BCI Framework for clinical applications

Arthur Desbois, Tristan Venot, Marie-Constance Corsi, Fabrizio de Vico

Fallani

► To cite this version:

Arthur Desbois, Tristan Venot, Marie-Constance Corsi, Fabrizio de Vico Fallani. HappyFeat, an interactive and efficient BCI Framework for clinical applications. MetroXRAINE 2022 - IEEE International conference on metrology for extended reality, artificial intelligence and neural engineering, Oct 2022, Rome, Italy. hal-03842568

HAL Id: hal-03842568 https://inria.hal.science/hal-03842568

Submitted on 7 Nov 2022

HAL is a multi-disciplinary open access archive for the deposit and dissemination of scientific research documents, whether they are published or not. The documents may come from teaching and research institutions in France or abroad, or from public or private research centers. L'archive ouverte pluridisciplinaire **HAL**, est destinée au dépôt et à la diffusion de documents scientifiques de niveau recherche, publiés ou non, émanant des établissements d'enseignement et de recherche français ou étrangers, des laboratoires publics ou privés.

HappyFeat, an interactive and efficient BCI Framework for clinical applications

IEEE MetroXRaine Conference 2022 - Rome, Oct. 26th-28th

A. Desbois, T. Venot, M.-C. Corsi, F. De Vico Fallani



Sorbonne Université Institut du Cerveau - Paris Brain Institute - ICM CNRS, Inria, Inserm, AP-HP Hôpital de la Pitié Salpêtrière, F-75013, Paris, France

🗠 arthur.desbois@gmail.com 🌔 AsteroidShrub

ADesboisDev

Typical Motor Imagery (MI) experimental pipeline

1- EEG signal acquisition

Task!

2- Data Analysis: Feature Selection & Classifier Training

Training w/features: power spectrum, connectivity-based metrics... desynchronization btw. MI tasks

Crucial step! Error-prone!



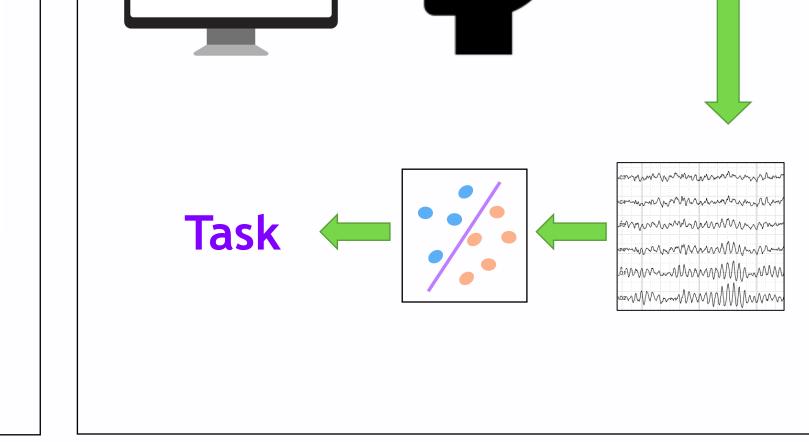


3- Classification on live data



Lots of manipulations and trial-and-error =

- risk of losing signal "stationarity"
- changes in electrode impedances & positions
- more exp. time (subject fatigue, \$\$\$)



HappyFeat is a Python-based framework for MI pipelines.

It focuses on facilitating the feature selection and training phases.

Analyze, select your features and train your classifier in less than 5 minutes!

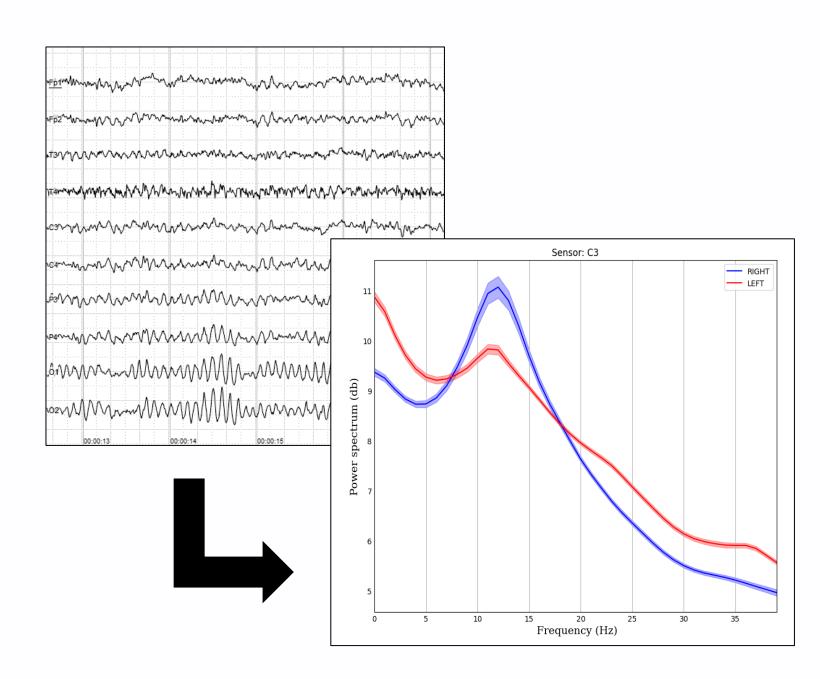
HappyFeat - Main Functionalities

Extraction of classification features

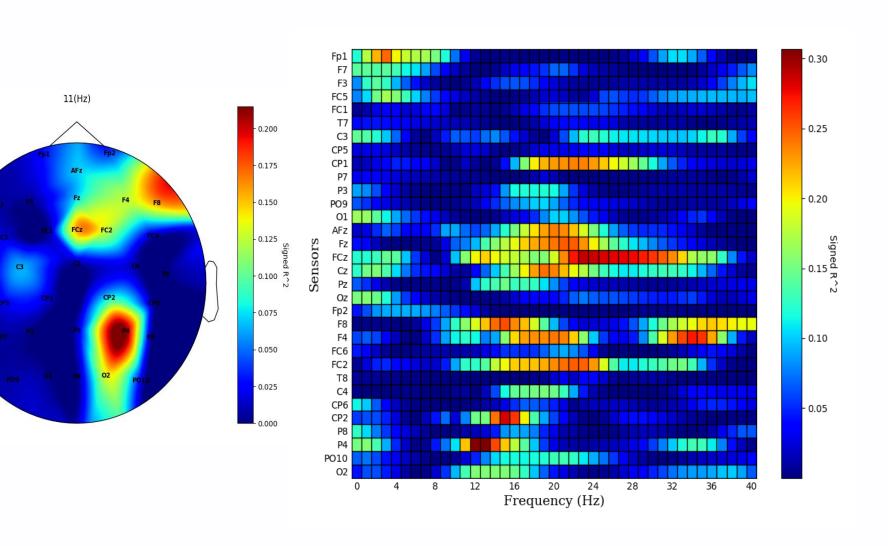
Signal analysis and pre-processing
Using pre-recorded signals, or onthe-fly during the acquisition phase. Visual analysis of spectral features • frequency/channel map of R² values

Classifier training, trials combinations

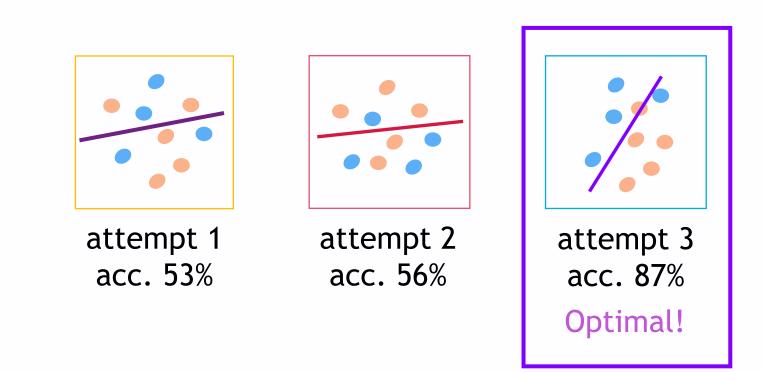
Run various training attempts, in only a few clicks!



- «brain topography» of R² values
- compared PSDs btw. MI conditions
- time/frequency ERD/ERS analysis



- Concatenate the trials from multiple recording sessions
- Automatically update classification weights in the "online classification" OpenViBE scenario



• Key Features & Mechanisms

• Clean, risk-free working environment, avoiding unnecessary and error-prone manipulations.

• Final notes & Upcoming improvements...

- To be continued...
 - More pipelines & metrics based on **connectivity** (following research topics in Aramis / BCINET ERC)
- Trial-and-error oriented workflow: all steps can be repeated quickly & as many times as needed.
- Everything available within a dashboard GUI
- OpenViBE is used in the background, as a processing engine. No scenario edition necessary: everything is automated!



- Associated visualization tools
- Choose from different classification algorithms
- "Workspace" manager, to save/load parameters

First official release early 2023 - stay tuned! Development version: https://github.com/BCI-NET/happyFeat

Paris Brain Institute









