

Efficient sampling in spectrahedra and volume approximation

Apostolos Chalkis, Ioannis Z. Emiris, Vissarion Fisikopoulos, Panagiotis Repouskos, Elias Tsigaridas

► To cite this version:

Apostolos Chalkis, Ioannis Z. Emiris, Vissarion Fisikopoulos, Panagiotis Repouskos, Elias Tsigaridas. Efficient sampling in spectrahedra and volume approximation. Linear Algebra and its Applications, 2022, 648, pp.205-232. 10.1016/j.laa.2022.04.002 . hal-03659476

HAL Id: hal-03659476 https://inria.hal.science/hal-03659476

Submitted on 9 May 2022

HAL is a multi-disciplinary open access archive for the deposit and dissemination of scientific research documents, whether they are published or not. The documents may come from teaching and research institutions in France or abroad, or from public or private research centers. L'archive ouverte pluridisciplinaire **HAL**, est destinée au dépôt et à la diffusion de documents scientifiques de niveau recherche, publiés ou non, émanant des établissements d'enseignement et de recherche français ou étrangers, des laboratoires publics ou privés.

Efficient sampling in spectrahedra and volume approximation

Apostolos Chalkis^{a,b,d}, Ioannis Z. Emiris^{a,b}, Vissarion Fisikopoulos^{b,d}, Panagiotis Repouskos^b, Elias Tsigaridas^{c,d}

> ^aATHENA Research Center, Greece ^bDepartment of Informatics & Telecommunications National & Kapodistrian University of Athens, Greece ^cInria Paris, IMJ-PRG, Sorbonne Université and Paris Université ^dGeomScale Org.

Abstract

We present algorithmic, complexity, and implementation results on the problem of sampling points from a spectrahedron, that is, the feasible region of a semidefinite program.

Our main tool is geometric random walks. We analyze the arithmetic and bit complexity of certain primitive geometric operations that are based on the algebraic properties of spectrahedra and the polynomial eigenvalue problem. This study leads to the implementation of a broad collection of random walks for sampling from spectrahedra that experimentally show faster mixing times than methods currently employed either in theoretical studies or in applications, including the popular family of Hit-and-Run walks. The different random walks offer a variety of advantages, thus allowing us to efficiently sample from general probability distributions, for example the family of log-concave distributions which arise in numerous applications. We focus on two major applications of independent interest: (i) approximate the volume of a spectrahedron, and (ii) compute the expectation of functions coming from robust optimal control.

We exploit efficient linear algebra algorithms and implementations to address the aforementioned computations in very high dimension. In particular, we provide a C++ open source implementation of our methods that scales efficiently, for the first time, up to dimension 200. We illustrate its efficiency on various data sets.

Keywords: spectahedron, semidefinite-programming, sampling, random walk, Monter Carlo, polynomial eigenvalue problem, volume approximation, optimization

1. Introduction

Spectrahedra are probably the most well studied shapes after polyhedra. We can represent polyhedra as the intersection of the positive orthant with an affine subspace. Spectrahedra generalize polyhedra, in the sense that they are the intersection of the cone of positive semidefinite matrices —*i.e.*, symmetric matrices with non-negative eigenvalues— with an affine space. In other words, a spectrahedron $S \subset \mathbb{R}^n$ is the feasible set of a linear matrix inequality. That is, if

$$\boldsymbol{F}(\boldsymbol{x}) = \boldsymbol{A}_0 + x_1 \boldsymbol{A}_1 + \dots + x_n \boldsymbol{A}_n, \tag{1}$$

where A_i are symmetric matrices in $\mathbb{R}^{m \times m}$, then $S = \{x \in \mathbb{R}^n | F(x) \ge 0\}$, where \ge denotes positive semidefiniteness. We assume throughout that *S* is bounded of dimension *n*. Spectrahedra *Preprint submitted to ... May 9, 2022*




Figure 1: Left, the pillow: a spectrahedron bounded by an irreducible quartic surface (image from [6, Chapter 5]). It is a 3D linear slice of a 4D (quartic) elliptope. The latter is a special case of spectrahedron defined as the set of all real, square symmetric matrices whose diagonal entries are all equal to one and whose eigenvalues are all non-negative. Right, a spectrahedron from [9]; it is a cubic spectrahedron (elliptope).

are convex sets (Figure 1) and every polytope is a spectrahedron, but not the opposite. They are the feasible regions of semidefinite programs [53] in the way that polyhedra are feasible regions of linear programs.

Efficient methods for sampling points in spectrahedra are crucial for many applications, such as volume approximation [18], integration [43], semidefinite optimization [43, 31], and applications in robust control analysis [13, 12, 60]. To sample in the interior or on the boundary of S, we employ geometric random walks [63]. A geometric random walk on S starts at some interior point and at each step moves to a "neighboring" point that we choose according to some distribution, depending only on the current point; thus it is a special category of Markov chains. For example, in the so-called ball walk, we move to a point p that we choose uniformly at random in a ball of fixed radius δ , if $p \in S$. The complexity of a random walk depends on its mixing time —the number of steps required to bound the distance between the current and the stationary distribution— and the complexity of the basic geometric operations performed at each step of the walk; we call the latter per-step complexity.

The majority of geometric random walks are applicable to general convex bodies and they depend on an oracle; usually the membership oracle. There are also a few walks, e.g., Vaidya walk [16] and the sub-linear ball walk [46], that are specialized for polytopes. The majority of the results on the analysis of the walks focuses on convergence and mixing time, while they define abstractly the operations they perform at each step and they enclose them in the corresponding oracle. That is why the complexity bounds involve the number of oracle calls.

To specialize a random walk for a family or representation of convex bodies one has to come up with efficient algorithms for the basic geometric operations to realize the (various) oracles. These operations should exploit the underlying geometric and algebraic properties and are of independent interest. They depend on efficient (numerical) linear algebra computations. More importantly, they dominate the per-step complexity and are crucial both for the overall complexity to sample a point from the target distribution, as well as for an efficient implementation.

The study of basic geometric operations to sample from non-linear convex objects finds its roots in non-linear computational geometry. During the last two decades, there are combined efforts [8, 25] to develop efficient algorithms for the basic operations (predicates) that are behind classical geometric algorithms, like convex hull, arrangements, Voronoi diagrams, to go beyond points and lines and handle curved objects. For this, one exploits efficiently the structure and the symmetry in the corresponding linear algebra computations and develops novel algebraic tools.

To our knowledge, only the *Random Directions Hit and Run* (W-HNR) random walk [56] has been studied for spectrahedra [12]. To exploit the various other walks, like *Ball walk* [63], *Billiard walk* (W-BILLARD) [26], and *Hamiltonian Monte Carlo with boundary reflections* (W-HMC-R) [1], one needs to provide certain geometric operations. For example, we need to compute the reflection of a curve at the boundary and the intersection point of a curve with the boundary (of a spectrahedron).

We should mention that there is a gap [19, 5] between the theoretical worst case bounds for the mixing times and the practical performance of the random walk algorithms. Furthermore, there are random walks without known theoretical mixing times, such as Coordinate Directions Hit and Run (W-CHNR), W-BILLARD and W-HMC-R. To study them experimentally, it is imperative to provide an efficient realization of the corresponding oracles.

Previous Work. Sampling convex sets via random walks has attracted a lot of interest in the last decades. Most of the works assume that the convex sets are polytopes; [46] provides an overview of the state-of-the-art. Random walks on spectrahedra are studied in [52, 20], where they exploit the W-H_NR and the computation of the intersection of the walk with the boundary reduces to a generalized eigenvalue problem.

The W-BILLARD [26] is a general way of sampling in convex or non-convex shapes from the uniform distribution. A mathematical billiard consists of a domain \mathcal{D} and a point-mass that moves freely in \mathcal{D} [58]. When this point-mass hits the boundary, it performs a specular reflection, albeit without losing velocity. An application of billiards is the study of optical properties of conics [58, Section 4].

If the trajectory is not a line, but rather a parametric curve, then the intersection operation reduces to solving a polynomial eigenvalue problem (PEP); W-HMC-R requires this operation. PEP is a well-studied problem in computational mathematics, e.g., [44, 28], and it appears in many applications. There are important results both for the perturbation analysis of PEP [44, 28, 4, 21], as well as for the condition-based analysis of algorithms for the real and complex versions of PEP, if we assume random inputs [2, 3]; see also [66] for a numerical algorithm based on homotopy continuation.

For the closely related problem of volume computation, there is also an extensive bibliography [11]. The bulk of the theoretical studies are either for general convex bodies [22, 18] or polytopes [39]. Practical algorithms and implementations exist only for polytopes [23, 19]. Nevertheless, there are notable exceptions that consider algorithms for computing the volume of compact (basic) semi-algebraic sets. For example, in [35] they exploit the periods of rational integrals. In the same setting, [34, 29, 59] introduce numerical approximation schemes for volume computations which rely on the moment-based algorithms and semi-definite programming.

Finally, sampling from a multivariate distribution is a central problem in numerous applications. For example, it is useful in robust control analysis [12, 13, 60] to overcome the worst case hardness as well as in integration [43] and convex optimization [20, 31].

Our contribution. We present a framework of basic geometric operations for computations with spectrahedra. In particular, we analyze the arithmetic and bit complexity of the three fundamental operations, MEMBERSHIP, INTERSECTION, and REFLECTION, by reducing them to linear algebra computations. Based on this framework, we support a rich class of geometric random walks, which in turn we employ to build efficient methods for sampling points from spectahedra, under various probability distributions. We apply these tools to approximate the volume of spectrahedra, as well as to integrate over spectrahedral domains. This extends the limits of the state-of-the-art

methods that sample from spectrahedra, which actually involve only the W-HNR [20, 12]. We offer an efficient C++ implementation of our algorithms as a development branch of the package volesti¹, an open source library for high dimensional sampling and volume computation. While the implementation is in C++, there is also an R interface for easier access to its functionality. Our implementation is based on state-of-the-art algorithms in numerical linear algebra to address computation in high dimension. Our software uses powerful C++ libraries, such as Eigen [27] and Spectra [57], for various basic operations.

We demonstrate the efficiency of our approach and implementation on problems from robust control and optimization. First, as a special case of integration, we approximate the volume of spectrahedra up to dimension 100; this is, to the best of our knowledge, the first time (at least when the representation is dense) such computations for non-linear objects are performed in high dimensions. However, let us also mention the recent extension of the moment-SOS hierarchy approach [59] that is able to approximate the volume of high-dimensional semialgebraic sets with a sparse description. Then, we approximate the expected value of a function $f : \mathbb{R}^n \to$ [0, 1], whose argument is a random variable having uniform distribution over a spectrahedron of dimension 200.

Finally, we sample from the Boltzmann distribution using W-HMC-R; this exploits a random walk in a spectrahedron that employs a polynomial trajectory of degree two. Sampling using W-HMC-R from truncated distributions is a classical problem in computational statistics [17, 1]; alas, existing approaches handle either special distributions or special cases of constraints [48, 36]. We equip W-HMC-R with geometric operations to handle log-concave densities truncated by linear matrix inequalities (LMI) constraints. A combination of Boltzmann distribution with a simulated annealing technique [31] can lead to a practically efficient solver for semidefinite programs (SDP).

A very short version of this paper has appeared as a poster in [15].

Paper organization. First, we introduce our notation. In Section 2 we introduce the basic geometric operations used to efficiently implement membership and boundary oracles. In Section 3, we develop the different types of random walks. Finally, Section 4 presents our implementation, our applications, and various experiments.

Notation. We denote by O, respectively O_B , the arithmetic, respectively bit, complexity and we use \widetilde{O} , respectively \widetilde{O}_B , to ignore (poly-)logarithmic factors. The bitsize of a univariate polynomial $A \in \mathbb{Z}[x]$ is the maximum bitsize of its coefficients. We use bold letters for matrices, A, and vectors, v; we denote by $A_{i,j}$, respectively v_i , their elements; A^{\top} is the transpose and A^* the adjoint of A. If $\mathbf{x} = (x_1, \ldots, x_n)$, then $F(\mathbf{x}) = A_0 + \sum_{i=1}^n x_i A_i$, see (1). For two points \mathbf{x} and \mathbf{y} , we denote the line through them by $\ell(\mathbf{x}, \mathbf{y})$ and their segment as $[\mathbf{x}, \mathbf{y}]$. For a spectrahedron S, let its interior be S° and its boundary ∂S . We represent a probability distribution π with a probability density function $\pi(x)$. When π is truncated to S the support of $\pi(x)$ is S. If π is log-concave, then $\pi(\mathbf{x}) \propto e^{-\alpha f(\mathbf{x})}$, where $f : \mathbb{R}^d \to \mathbb{R}$ a convex function. Finally, let \mathcal{B}_n be the *n*-dimensional unit ball and denote by $\partial \mathcal{B}_n$ its boundary.

2. Basic geometric operations

Our toolbox for computations with spectrahedra and implementing random walks, consists of three basic geometric operations: MEMBERSHIP, INTERSECTION, and REFLECTION.

¹https://github.com/GeomScale/volume_approximation/tree/v1.1.0-3

For a spectrahedron S, MEMBERSHIP decides whether a point lies inside S, INTERSECTION COMputes the intersection of an algebraic curved trajectory C with the boundary ∂S , and REFLECTION computes the reflection of an algebraic curved trajectory when it hits ∂S . We need the last two operations because random walks can move along non-linear trajectories inside convex bodies. We consider only trajectories that are parametric polynomial curves of various degrees; the extension to rational parametric curves is straightforward. Computation with these curves reduces to solving the polynomial eigenvalue problem (PEP).

2.1. Analysis of PEP

To estimate the Boolean complexity of INTERSECTION we need to bound the complexity of the Polynomial Eigenvalue Problem (PEP). It consists in computing $\lambda \in \mathbb{C}$ and $x \in \mathbb{C}^m$ that satisfy the (matrix) equation

$$P(\lambda) \mathbf{x} = 0 \Leftrightarrow (\mathbf{B}_d \lambda^d + \dots + \mathbf{B}_1 \lambda + \mathbf{B}_0) \mathbf{x} = 0 \quad , \tag{2}$$

where $P(\lambda)$ is a univariate matrix polynomial whose coefficients are matrices $B_i \in \mathbb{R}^{m \times m}$. We further assume that B_d and B_0 are invertible. In general, there are $\delta = md$ values of λ . We refer the reader to [44, 28] for a thorough exposition of PEP. In LMI, Eq. (1), the matrices are symmetric and for INTERSECTION we are interested only for the smallest real eigenvalue of PEP. Unfortunately, the Boolean complexity analysis that we present cannot exploit neither the symmetry nor the fact that we need only the smallest positive real eigenvalue. For this we need to rely our analysis on geometric conditioning (and probably exploit different algorithms), see e.g., [10]. In this case, the symmetry plays an essential role in the analysis, as it is also plays an essential role in the practical performance of the various dedicated algorithms. Such an analysis, even though important, is beyond the scope of our presentation. Thus, the bit (and the arithmetic) complexity bounds correspond to the worst case instances in the Turing model (or the real RAM model) and do not give an accurate view of the practical performance of the various algorithms. Moreover, they consider the general PEP problem and do not distinguish between the symmetric and the non-symmetric case.

One approach for solving PEP is to linearalize the problem and to express the λ 's as the eigenvalues of a larger matrix. For this, we transform Equation (2) into a linear pencil of dimension δ . Following [4], the *Companion Linearization* consists in solving the generalized eigenvalue problem $C_0 - \lambda C_1$, where

$$\boldsymbol{C}_{0} = \begin{bmatrix} \boldsymbol{B}_{d} & \boldsymbol{0} & \cdots & \boldsymbol{0} \\ \boldsymbol{0} & \boldsymbol{I}_{m} & \ddots & \vdots \\ \vdots & \ddots & \ddots & \boldsymbol{0} \\ \boldsymbol{0} & \cdots & \boldsymbol{0} & \boldsymbol{I}_{m} \end{bmatrix} \text{ and } \boldsymbol{C}_{1} = \begin{bmatrix} \boldsymbol{B}_{d-1} & \boldsymbol{B}_{d-2} & \cdots & \boldsymbol{B}_{0} \\ -\boldsymbol{I}_{m} & \boldsymbol{0} & \cdots & \boldsymbol{0} \\ \vdots & \ddots & \ddots & \vdots \\ \boldsymbol{0} & \cdots & -\boldsymbol{I}_{m} & \boldsymbol{0} \end{bmatrix},$$

and I_m denotes the $m \times m$ identity matrix. The eigenvectors x and z are related as follows: $z = [1, \lambda, ..., \lambda^{d-2}, \lambda^{d-1}]^{\top} \otimes x$.

To obtain an exact algorithm for PEP we exploit the assumption that B_d is invertible so as to transform the problem to the following classical eigenvalue problem $(\lambda I_d - C_2)z = 0$, where

$$C_{2} = \begin{bmatrix} B_{d-1}B_{d}^{-1} & B_{d-2}B_{d}^{-1} & \cdots & B_{0}B_{d}^{-1} \\ -I_{m} & 0 & \cdots & 0 \\ \vdots & \ddots & \ddots & \vdots \\ 0 & \cdots & -I_{m} & 0 \end{bmatrix}.$$

The eigenvectors are roots of the characteristic polynomial of C_2 . Now the problem is to compute the eigenvalues of $C \in \mathbb{R}^{\delta \times \delta}$.

There are various approaches to tackle PEP, e.g. [44, 28] and references therein. There are also specialized algorithms for linearization that exploit the fact that the matrices might be symmetric, like in (1), [30] and also algorithms that fully exploit the structure of the linearization pencils [62]. These are the methods that are used, very successfully, in practice. However, from a (Boolean) complexity point of view, the best algorithm relies on computing the roots, real and complex, of the characteristic polynomial [55], which is the approach that we follow to derive Boolean complexity estimates for PEP.

Lemma 2.1. Consider a PEP of degree d, involving matrices of dimension $m \times m$, with integer elements of bitsize at most τ , see Equation (2). There is a randomized algorithm for approximating the eigenvalues and the eigenvectors of PEP up to precision $\epsilon = 2^{-L}$, in $\tilde{O}_B(\delta^{\omega+3}L)$, where $\delta = md$, $L = \Omega(\delta^3 \tau)$, and ω is the exponent in the complexity of matrix multiplication. The arithmetic complexity of a deterministic algorithm is $\tilde{O}(\delta^{\omega} + \delta \lg(1/\epsilon))$.

Proof. We can compute the characteristic polynomial of an $N \times N$ matrix M in $\widetilde{O}_B(N^{2.697} \lg ||M||)$ using a randomized algorithm, see [32] for the precise value of the exponent and related references. Here ||M|| denotes the largest entry in absolute value. In our case, the elements of C_2 have bitsize $\widetilde{O}(\delta\tau)$ and its characteristic polynomial is of degree d and coefficient bitsize $\widetilde{O}_B(\delta^2\tau)$. We compute it in $\widetilde{O}_B(\delta^{2.697}\delta\tau) = \widetilde{O}_B(\delta^{3.697}\tau)$ and isolate all its real roots in $\widetilde{O}_B(\delta^5 + \delta^4\tau)$ [49]; they correspond to the real eigenvalues of PEP. We can decrease the width of the isolating interval by a factor of $\epsilon = 2^{-L}$ for all the roots in $\widetilde{O}_B(\delta^3\tau + \delta L)$ [50]. Thus, the overall complexity is $\widetilde{O}_B(\delta^5 + \delta^{3.697}\tau + \delta L)$.

It remains to compute the corresponding eigenvectors. For each eigenvalue λ we may compute the corresponding eigenvector z by Gaussian elimination and back substitution to the (augmented) matrix $[\lambda I_{\delta} - C_2 | \mathbf{0}]$. This requires $\widetilde{O}(\delta^{\omega})$ arithmetic operations. However, as λ is a root of the characteristic polynomial, one has to operate on algebraic numbers, which is highly non-trivial, and one needs to bound the number of bits needed to compute the elements of z correctly and to recover x. Hence, we employ separation bounds for polynomial system adapted to eigenvector computation [24]. One needs, as in the case of eigenvalues, $\widetilde{O}_B(\delta^4 + \delta^3 \tau)$ bits to isolate the coordinates of the eigenvectors. To decrease the width of the corresponding isolating intervals by a factor of $\epsilon = 2^{-L}$, the number of bits becomes $\widetilde{O}_B(\delta^4 + \delta^3 \tau + L)$. Thus, we compute the eigenvectors in $\widetilde{O}_B(\delta^{\omega}(\delta^4 + \delta^3 \tau + L)) = \widetilde{O}_B(\delta^{\omega+4} + \delta^{\omega+3}\tau + \delta^{\omega}L)$.

For the arithmetic complexity we proceed as follows: We compute the characteristic polynomial in $\widetilde{O}(\delta^{\omega})$ [47] with a deterministic algorithm and we approximate its roots up to ϵ in $\widetilde{O}(\delta \lg(1/\epsilon))$ [49]. Finally, we compute the eigenvectors with $\widetilde{O}(\delta^{\omega})$ arithmetic operations. So the overall cost is $\widetilde{O}(\delta^{\omega} + \delta \lg(1/\epsilon))$.

2.2. MEMBERSHIP

The operation MEMBERSHIP(F, p) decides whether a point p lies in the interior of a spectrahedron $S = \{x \in \mathbb{R}^n | F(x) \ge 0\}$. For this, first, we construct the matrix F(p). If it is positive definite, then $p \in S^\circ$. If it is positive semidefinite, then $p \in \partial S$, otherwise $p \in \mathbb{R}^n \setminus S$. The pseudo-code appears in Algorithm 1.

Lemma 2.2. Algorithm 1, MEMBERSHIP(F, p), requires $O(nm^2 + m^{\omega})$ arithmetic operations (deterministic), where ω is the exponent of matrix multiplication. If F and p have integer elements of bitsize at most τ , respectively σ , then the bit complexity is $\widetilde{O}_B((nm^2 + m^{2.697})(\tau + \sigma))$ (randomized).

Algorithm 1: MEMBERSHIP(F, p)

Input : An LMI $F(x) \ge 0$ representing a spectrahedron *S* and a point $p \in \mathbb{R}^n$. **Output:** TRUE if $p \in S$, FALSE otherwise.

- 1 $\lambda_{min} \leftarrow$ smallest eigenvalue of F(p);
- **2** if $\lambda_{min} \geq 0$ then return TRUE;
- 3 return FALSE ;

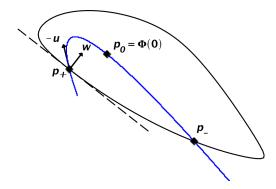


Figure 2: A spectrahedron S described by $F(\mathbf{x})$ and a parameterized curve Φ . The point $\mathbf{p}_0 = \Phi(0)$ lies in the interior of S, and the points $\mathbf{p}_+ = \Phi(t_+)$ and $\mathbf{p}_- = \Phi(t_-)$ on the boundary. Vector \mathbf{w} is the surface normal of ∂S at \mathbf{p}_+ and \mathbf{u} is the direction of Φ at time $t = t_+$.

Proof. We construct $F(\mathbf{p})$ in $O(nm^2)$. Then, with $O(m^{\omega})$ operations we compute its characteristic polynomial [47] and in $\widetilde{O}(m)$ we decide whether it has negative roots, for example by solving [49] or using fast subresultant algorithms [37, 40]. For the bit complexity, the construction costs $\widetilde{O}_B(nm^2(\tau + \sigma))$ and the computation of the characteristic polynomial costs $\widetilde{O}_B(m^{2.697}(\tau + \sigma))$, using a randomized algorithm [32]. One may test for negative roots, and thus eigenvalues, in $\widetilde{O}_B(m^2n(\tau + \sigma))$ [40].

2.3. INTERSECTION

Consider a parametric polynomial curve *C* such that it has a non-empty intersection with a spectrahedron *S*. Throughout, we consider only the real trace of *C*. Assume that the value of the parameter t = 0 corresponds to a point p_0 , that lies in $C \cap S^\circ$. Furthermore, assume that the segment of *C* on which p_0 lies, intersects the boundary of *S* transversally at two points, say p_- and p_+ . The operation INTERSECTION computes the parameters, t_- and t_+ , corresponding to these two points. Figure 2 illustrates this discussion and the pseudo-code of INTERSECTION appears in Algorithm 2.

To prove correctness and estimate the complexity we proceed as follows: As before (see also Equation 1), S is the feasible region of linear matrix inequalities (LMI) $F(x) \ge 0$. Consider the real trace of a polynomial curve C, with parameterization

$$\Phi : \mathbb{R} \to \mathbb{R}^n
t \mapsto \Phi(t) := (p_1(t), \dots, p_n(t)),$$
(3)

where $p_i(t) = \sum_{j=0}^{d_i} p_{i,j}t^j$ are univariate polynomials in t of degree d_i , for $i \in [m]$. Also let $d = \max_{i \in [m]} \{d_i\}$. If the coefficients of the polynomials are integers, then we further assume that the maximum coefficient's bitsize is bounded by τ .

As t varies over the real line, there may be several disjoint intervals, for which the corresponding segment of C lies in S° . We aim to compute the endpoints, t_{-} and t_{+} , of a maximal such interval containing t = 0. Let $\mathbf{p}_0 = \Phi(0)$; by assumption it holds $F(\Phi(0)) = F(\mathbf{p}_0) > 0$.

The input of INTERSECTION (Algorithm 2) is F, the LMI representation of S, and $\Phi(t)$, the polynomial parameterization of C. Its crux is a routine, PEP, that solves a polynomial eigenvalue problem. The following lemma exploits this relation.

Algorithm 2: INTERSECTION(F, $\Phi(t)$)Input: An LMI $F(x) \ge 0$ for a spectrahedron S and a parameterization $\Phi(t)$ of a polynomial curve C.Require: $\Phi(0) \in S^{\circ}$.Output : t_{-}, t_{+} s.t. $\Phi(t_{-}), \Phi(t_{+}) \in \partial S$.1 $T := \{t_{1} \le t_{2} \le \cdots \le t_{\ell}\} \leftarrow PEP(F(\Phi(t)));$ 2 $t_{-} \leftarrow max\{t \in T \mid t < 0\}; // max negative polynomial eigenvalue</th>3<math>t_{+} \leftarrow min\{t \in T \mid t > 0\}; // min positive polynomial eigenvalue4return <math>t_{-}, t_{+};$

Lemma 2.3 (PEP and $S \cap C$). Consider the spectrahedron $S = \{\mathbf{x} \in \mathbb{R}^n | \mathbf{F}(\mathbf{x}) \ge 0\}$. Let $\Phi : \mathbb{R} \to \mathbb{R}^n$ be a parameterization of a polynomial curve C, such that $\Phi(0) \in S^\circ$. Let $[t_-, t_+]$ be the maximal interval containing 0, such that the corresponding part of C lies in S. Then, t_- , respectively t_+ , is the maximum negative, respectively minimum positive, polynomial eigenvalue of $\mathbf{F}(\Phi(t))\mathbf{x} = 0$, where $\mathbf{F}(\Phi(t)) = \mathbf{B}_0 + t\mathbf{B}_1 + \cdots + t^d\mathbf{B}_d$.

Proof. The composition of F(x) and $\Phi(t)$ gives

$$F(\Phi(t)) = A_0 + p_1(t)A_1 + \dots + p_n(t)A_n.$$
(4)

We rewrite (4) by grouping the coefficients for each t^i , $i \in [d]$, then

$$\boldsymbol{F}(\Phi(t)) = \boldsymbol{B}_0 + t\boldsymbol{B}_1 + \dots + t^d \boldsymbol{B}_d, \tag{5}$$

where $B_k = \sum_{i=0}^n p_{j,k} A_j$, for $0 \le k \le d$. We use the convention that $p_{j,k} = 0$, when $k > d_j$.

For t = 0, it holds, by assumption, that $F(\Phi(0)) = B_0 > 0$: thus the point $\Phi(0)$ lies in the interior of S. Actually, for any $x \in S^\circ$ it holds F(x) > 0. On the other hand, if $x \in \partial S$, then $F(x) \ge 0$. Our goal is to compute the maximal interval $[t_-, t_+]$ that contains 0 and for every t in it, we have $F(\Phi(t)) \ge 0$.

Starting from point $\Phi(0)$, by varying *t*, we move on the trajectory that *C* defines (in both directions) until we hit the boundary of *S*. When we hit ∂S , the matrix $F(\Phi(t))$ is not strictly definite anymore. Thus, its determinant vanishes.

Consider the function $\theta : \mathbb{R} \to \mathbb{R}$, where $\theta(t) = \det F(\Phi(t))$ is a univariate polynomial in *t*. If a point $\Phi(t)$ is on the boundary of the spectrahedron, then $\theta(t) = 0$. We opt to compute t_- and t_+ , such that $t_- \le 0 \le t_+$ and $\theta(t_-) = \theta(t_+) = 0$. At t = 0, $\theta(0) > 0$ and the graph of θ is above the *t*-axis. So *C* intersects the boundary when the graph of θ touches the *t*-axis for the first time at $t_1 \le 0 \le t_2$. It follows that $t_- = t_1$ and $t_+ = t_2$ are the maximum negative and minimum positive roots of θ , or equivalently the corresponding polynomial eigenvalues of $F(\Phi(t))$. **Lemma 2.4.** Algorithm 2, INTERSECTION(F, $\Phi(t)$), uses $\widetilde{O}((md)^{\omega} + md \lg L)$ arithmetic operations to compute the intersection, up to precision $\epsilon = 2^{-L}$, of an LMI, F, consisting of n matrices of dimension $m \times m$ with a parametric curve, $\Phi(t)$, of degree d, where ω is the exponent in the complexity of matrix multiplication.

Proof. We have to construct PEP and solve it. Since $\Phi(t)$ has degree d, then $F(\Phi(t)) = B_0 + tB_1 + \cdots + t^d B_d$ is a PEP of degree d. This construction costs $O(dnm^2)$ operations. The solving phase, using Lemma 2.1, requires $\widetilde{O}((md)^{\omega} + md \lg L)$ arithmetic operations and dominates the complexity bound of the algorithm.

2.4. reflection

Algorithm 3: REFLECTION $(F, \Phi(t))$
Input : An LMI $F(x) \ge 0$ for a spectrahedron S and a parameterization $\Phi(t)$ of a
polynomial curve C.
Require: (i) $\Phi(0) \in S^{\circ}$.
(ii) C intersects ∂S transversally at a smooth point.
Output : t_+ such that $\Phi(t_+) \in \partial S$ and the direction of the reflection, s_+ , at this point.
1 $t_{-}, t_{+} \leftarrow$ intersection $(F, \Phi(t));$
2 $w \leftarrow \nabla \det F(\Phi(t_+));$
$3 \ w \leftarrow \frac{w}{\ w\ }; // Normalize w$
4 $\mathbf{s}_+ \leftarrow \frac{d\Phi}{dt}(t_+) - 2 \langle \nabla \frac{d\Phi}{dt}(t_+), \mathbf{w} \rangle \mathbf{w};$
5 return $t_+, s_+;$

The REFLECTION operation (Algorithm 3) takes as input an LMI representation, F, of a spectrahedron S and a polynomial curve C, given by a parameterization Φ . Assume that t = 0 corresponds to a point $\Phi(0) \in S^{\circ} \cap C$. Starting from t = 0, we increase t along the positive real semi-axis. As t changes, we move along the curve C through $\Phi(t)$, until we hit the boundary of S at the point $p_+ := \Phi(t_+) \in \partial S$, for some $t_+ > 0$. Then, a specular reflection occurs at this point with direction s_+ ; this is the reflected direction. We output t_+ and s_+ . Figure 2 depicts the procedure.

The boundary of *S*, ∂S , with respect to the Euclidean topology, is a subset of the real algebraic set { $x \in \mathbb{R}^n | \det(F(x)) = 0$ }. The latter is a real hypersurface defined by one (determinantal) equation. For any $x \in \partial S$ we have $\operatorname{rank}(F(x)) \leq m - 1$. We assume that $p_+ = \Phi(t_+)$ is such that $\operatorname{rank}(F(p_+)) = m - 1$. The normal direction at a point $p \in \partial S$, is the gradient of det F(p).

We compute the reflected direction using the following formula

$$s_{+} = \boldsymbol{u} - \frac{2}{|\boldsymbol{w}|^2} \langle \boldsymbol{u}, \boldsymbol{w} \rangle \boldsymbol{w}, \tag{6}$$

where w is the normalized gradient vector at the point $\Phi(t_+)$ and $u = \frac{d\Phi}{dt}(t_+)$ is the direction of the trajectory at this point. We illustrate the various vectors in Figure 2.

Lemma 2.5 (Gradient of det(F(x))). Assume that $x \in \partial S$ and the rank of the $m \times m$ matrix F(x) is m - 1. Then

$$\nabla \det(\boldsymbol{F}(\boldsymbol{x})) = c \cdot (\boldsymbol{v}^{\top} \boldsymbol{A}_1 \boldsymbol{v}, \cdots, \boldsymbol{v}^{\top} \boldsymbol{A}_n \boldsymbol{v}), \tag{7}$$

where $c = \frac{\mu(F(\mathbf{x}))}{|\mathbf{v}|^2}$, $\mu(F(\mathbf{x}))$ is the product of the nonzero eigenvalues of $F(\mathbf{x})$, and \mathbf{v} is a non-trivial vector in the kernel of $F(\mathbf{x})$. If $\operatorname{rank}(F(\mathbf{x})) \leq m-2$, then the gradient is the zero.

Proof. Using the lemma in Appendix A.2:

$$\frac{\partial \det F(\mathbf{x})}{\partial x_k} = \operatorname{Trace}\left(F(\mathbf{x})^* A_k\right). \tag{8}$$

If $rank(F(x)) \le -2$, then $F(x)^*$ is the zero matrix. If we assume that rank(F(x)) = m - 1, then using the lemma in Appendix A.3:

Trace
$$(F(\mathbf{x})^* A_k)$$
 = Trace $\left(\mu(F(\mathbf{x}))\frac{\mathbf{v}\mathbf{u}^{\top}}{\mathbf{u}^{\top}\mathbf{v}}A_k\right)$
= $\frac{\mu(F(\mathbf{x}))}{\mathbf{u}^{\top}\mathbf{v}} \cdot \operatorname{Trace}\left(\mathbf{v}\mathbf{u}^{\top}A_k\right) = \frac{\mu(F(\mathbf{x}))}{\mathbf{u}^{\top}\mathbf{v}} \cdot \mathbf{u}^{\top}A_k\mathbf{v}.$

However, since F(x) is symmetric, we can choose v = u, so:

$$\frac{\mu(\boldsymbol{F}(\boldsymbol{x}))}{\boldsymbol{u}^{\top}\boldsymbol{v}}\cdot\boldsymbol{u}^{\top}\boldsymbol{A}_{k}\boldsymbol{v}=\frac{\mu(\boldsymbol{F}(\boldsymbol{x}))}{|\boldsymbol{v}|^{2}}\cdot\boldsymbol{v}^{\top}\boldsymbol{A}_{k}\boldsymbol{v},$$

which concludes the proof.

The algorithm REFLECTION exploits Lemma 2.5. Nevertheless, it is not necessary to perform all the computations that the lemma indicates. For example, because we will normalize the resulting vector and we do not need its actual direction (internal or external), we can omit the computation of *c*. Moreover, the nonzero vector *v*, which satisfies F(p)v = 0, corresponds to the eigenvector w.r.t. the eigenvalue t_+ from the PEP (Lemma 2.3). This is true because $p = \Phi(t_+) \in \partial S$ and thus det $F(\Phi(t_+)) = 0$.

At this point we should note that we compute the eigenvalues of PEP up to some precision. Since the matrix-vector multiplication is backward stable, a small perturbation on v does not affect the computation of each coordinate of $\nabla \det(F(x))$ [61, p. 104]. We quantify the accuracy of the computed $\nabla \det(F(x))$ using floating point arithmetic as follows:

Lemma 2.6. The relative error of each coordinate of the gradient given in Lemma 2.5 when we compute it using floating point arithmetic with machine epsilon ϵ_M is $O(\frac{\epsilon_M}{\sigma_{\max}(A_i)})$, for $i \in [n]$, where σ_{\max} is the largest singular value of A_i .

Proof. Let $A \in \mathbb{R}^{m \times m}$ be a symmetric matrix and consider the map $f : \mathbf{v} \mapsto \mathbf{v}^T A \mathbf{v}$. The relative condition number of f as defined in [61, p. 90] is

$$k(\mathbf{v}) = \frac{\|J(\mathbf{v})\|}{\|f(\mathbf{v})\|/\|\mathbf{v}\|} = 2\frac{\|A\mathbf{v}\|}{\mathbf{v}^T A_i \mathbf{v}} = 2\frac{\sigma_{\max}(A)}{\sigma_{\max}^2(A)} = \frac{2}{\sigma_{\max}(A)},$$

where $J(\cdot)$ is the Jacobian of f. According to Theorem 15.1 in [61, p. 111], since the matrixvector multiplication is backward stable, the relative error of each coordinate in the gradient computation of Lemma 2.5 is $O(\frac{\epsilon_M}{\sigma_{max}(A_i)})$, for $1 \le i \le n$.

Lemma 2.7. Let *S* be a spectrahedron represented by an LMI, $\mathbf{F}(\mathbf{x})$, consisting of *n* matrices of dimension $m \times m$. Also let *C* be a parametric curve with parameterization $\Phi(t)$, involving polynomials of degree at most *d*. Algorithm 3, REFLECTION($\mathbf{F}, \Phi(t)$), computes the intersection, up to precision $\epsilon = 2^{-L}$, of *S* with *C*, and the reflection of *C* at ∂S , by performing $\widetilde{O}((md)^{\omega} + md \lg L + dnm^2)$ arithmetic operations, where ω is the exponent in the complexity of matrix multiplication.




Figure 3: The i-th step of the W-BILLARD [Algorithm 5] (left) and of the W-HMC-R [Algorithm 6] (right) random walks.

Proof. By inspecting Algorithm 3 we notice that the complexity of the algorithm depends on the construction of $\nabla \det(F(x))$ and the call to INTERSECTION.

To compute $\nabla \det(F(\mathbf{x}))$ we just need to compute $(\mathbf{v}^{\top}A_1\mathbf{v}, \cdots, \mathbf{v}^{\top}A_n\mathbf{v})$. If we have already computed \mathbf{v} , then this computation requires $O(nm^2)$ operations. The computation of the derivative of $\Phi(t)$ is straightforward, as Φ is a univariate polynomial. Taking into account the complexity of intersection, the total complexity for REFLECTION is $\widetilde{O}((md)^{\omega} + md \lg L + dnm^2 + nm^2) = \widetilde{O}((md)^{\omega} + md \lg L + dnm^2)$.

2.5. An example in 2D

Consider a spectrahedron *S* in the plane (Figure 3), given by an LMI $F(x) = A_0 + x_1A_1 + x_2A_2$. The matrices A_i , $0 \le i \le 2$, are in the appendix.

Starting from the point $p_0 = (-1, 1)^{\top}$, we walk along the line *L* with parameterization: $\Phi(t) = p_0 + tu$, where $u = (1.3, 0.8)^{\top}$. Then, INTERSECTION finds the intersection of *S* with *L*, by solving the degree one PEP, $(B_0 + tB_1)x = 0$, where $B_0 = F(p_0)$ and $B_1 = u_1A_1 + u_2A_2$. Acquiring $t_- = -0.8$ and $t_+ = 0.5$, we obtain the intersection point p_1 , which corresponds to $p_0 + t_+u = (-0.3, 1.4)^{\top}$.

To compute the direction of the trajectory, immediately after we reflect on the boundary of S at p_1 , REFLECTION computes

$$\mathbf{w} = \frac{\nabla \det F(\Phi(t_{+}))}{|\nabla \det F(\Phi(t_{+}))|} = (\mathbf{v}^{\top} A_{1} \mathbf{v}, \mathbf{v}^{\top} A_{2} \mathbf{v})^{\top} = (-0.2, -1)^{\top}, \tag{9}$$

where \mathbf{v} is the eigenvector of $(\mathbf{B}_0 + t\mathbf{B}_1)\mathbf{x} = 0$, with eigenvalue t_+ . The reflected direction is $\mathbf{u}' = \mathbf{u} - 2\langle \mathbf{u}, \mathbf{w} \rangle \mathbf{w} = (0.8, -1.3)^{\top}$.

3. Random walks

Using the basic geometric operations of Section 2, we implement and analyze three random walks for spectrahedra: Hit and Run (W-HNR), its variant Coordinate Directions Hit and Run (W-CHNR), Billiard Walk (W-BILLARD), and Hamiltonian Monte Carlo with reflections (W-HMC-R). In Table 1 we present the per-step arithmetic complexity for each random walk.

Random walk	per-step Complexity
HR	$O(m^{\omega} + m\log(1/\epsilon) + dm^2)$
Coordinate HR	$O(m^{\omega} + m\log(1/\epsilon) + m^2)$
Billiard walk	$\widetilde{O}(\rho(m^{\omega} + m\log(1/\epsilon) + dm^2))$
ReHMC (collocation)	$\widetilde{O}(\rho((nm)^{\omega} + mn\log(1/\epsilon) + dnm^2))$
ReHMC (leapfrog)	$\widetilde{O}(L\rho(m^{\omega} + m\log(1/\epsilon) + dm^2))$

Table 1: The per-step complexity of the random walks in Section 3.

3.1. Hit and Run

W-H_NR (Algorithm 4) is a random walk that samples from any probability distribution π truncated to a convex body *K*; in our case a spectrahedron *S*. We should mention that there exist bounds for its mixing time only when π is log-concave distribution, for example the uniform distribution; the bound is $\tilde{O}(n^3)$.

At the *i*-th step, W-H_NR chooses uniformly at random a (direction of a) line ℓ , passing from its current position p_i . Let p_1 and p_2 be the intersection points of ℓ with *S*. Let π_{ℓ} be the restriction of π on the segment $[p_2, p_2]$. Then, we choose p_{i+1} from $[p_1, p_2]$ w.r.t. the distribution π_{ℓ} .

Algorithm 4: HIT-AND-RUN_WALK (W-HNR)
Input : LMI $F(x) \ge 0$ for a spectrahedron S & a point p_i .
Require: $p_i \in S$
Output : The point p_{i+1} of the $(i + 1)$ -th step of the walk.
1 BO (F , interior point p_i) $v \leftarrow_R \mathcal{U}(\partial \mathcal{B}_n)$; // choose direction
2 $\Phi(t) := \mathbf{p}_i + t\mathbf{v}; // define trajectory$
3 $t_{-}, t_{+} \leftarrow$ intersection $(F, \Phi(t));$
4 $p_{i+1} \leftarrow_R [p_i + t v, p_i + t_+ v]$ w.r.t. π_ℓ ;
5 return p_{i+1} ;

Lemma 3.1. The per-step complexity of W-H_NR is $\widetilde{O}(m^{\omega} + m \lg 1/\epsilon + nm^2)$, where ω is the exponent in the complexity of matrix multiplication algorithms and ϵ is the accuracy we want to approximate the intersection with the boundary.

Proof. The per-step complexity of W-HNR is dominated by the INTERSECTION, which requires $O(nm^2)$ operations for the construction of the PEP and $\tilde{O}(m^\omega + m \lg 1/\epsilon)$ for solving it; in the case where we want to approximate the intersection point up to a factor or $\epsilon = 2^{-L}$ (Lemma 2.4).

There is also a variation of W-HNR, the *coordinate directions Hit and Run* (W-CHNR) [56]. This walk chooses the direction vector uniformly at random among the basis vectors $\{e_i\}_{i \in [n]}$. In W-CHNR, for every step aside the first, the construction of the PEP takes $O(m^2)$ operations and the complexity does not depend on the dimension *n*. The reason for this improvement is that the construction of PEP we have $F(p_i + te_j) = F(p_i) + tA_j$ and we can obtain the value of $F(p_i)$ from $F(p_i) = F(p_{i-1}) + \hat{t}A_k$, assuming that at the previous step we have chosen e_k as direction. There is no theoretical mixing time for W-CHNR.

3.2. Billiard walk

W-BILLARD [51], Algorithm 5, samples a convex body K under the uniform distribution; no theoretical results for its mixing time exist. At the *i*-th step, being at position p_i , it chooses uniformly a direction vector v and a number ℓ , where $\ell = -\tau \ln \eta$, $\eta \sim U(0, 1)$, and τ is a chosen constant. Then, it moves at the direction of v for distance ℓ . If during the movement it hits the boundary without having covered the required distance ℓ , then it continues on a reflected trajectory. If the number of reflections exceeds a bound ρ , it stays at p_i . In [51] they experimentally conclude that W-BILLARD mixes faster when $\tau \approx diam(K)$, where diam(K) is the diameter of K.

(W-BILLARD) Algorithm 5: Billiard_Walk **Input** : An LMI $F(x) \ge 0$ for a spectrahedron S, a point p_i , the diameter τ of S and a bound ρ on the number of reflections. **Require:** $p_i \in S$ **Output :** The point p_{i+1} of the (i + 1)-th step of the walk. 1 $\ell \leftarrow -\tau \ln \eta$; $\eta \leftarrow_R \mathcal{U}((0,1))$; // choose length 2 $\mathbf{v} \leftarrow_{R} \mathcal{U}(\partial \mathcal{B}_{n}); // choose direction$ 3 $p \leftarrow p_i$; 4 do 5 $\Phi(t) := \mathbf{p} + t\mathbf{v}; // define trajectory$ $t_+, s_+ \leftarrow \text{REFLECTION} (F, \Phi(t));$ 6 $\hat{t} \leftarrow \min\{t_+, \ell\}; p \leftarrow \Phi(\hat{t});$ 7 if $\overline{t} < \ell$ then $v \leftarrow s_+$; 8 $\ell \leftarrow \ell - \hat{t};$ 9 10 while $\ell > 0$; 11 if $\#\{reflections\} > \rho$ then return $p_{i+1} = p_i$; 12 return $p_{i+1} = p$

Lemma 3.2. The per-step complexity of W-BILLARD is $O(\rho(m^{\omega} + m \lg 1/\epsilon + nm^2))$, where ρ is the number of reflections, ω is the exponent in the complexity of matrix multiplication, and ϵ is the accuracy we want to approximate the intersection with the boundary.

Proof. The per-step complexity of W-BILLARD is dominated by the REFLECTION, which requires $\widetilde{O}(m^{\omega} + m \lg 1/\epsilon + nm^2)$ arithmetic operations (Lemma 2.7), when we want to approximate the intersection point up to a factor of $\epsilon = 2^{-L}$. Since we allow at most ρ reflections per step, the total complexity becomes $\widetilde{O}(\rho(m^{\omega} + m \lg 1/\epsilon + nm^2))$.

3.3. Hamiltonian Monte Carlo with Reflections

Hamiltonian Monte Carlo (HMC) is an important algorithm for sampling from any probability distribution π . Once more, our focus lies on log-concave distributions, that are of the form $\pi(\mathbf{x}) \propto e^{-f(\mathbf{x})}$, where $f(\mathbf{x})$ is a convex function. We exploit the approach presented in [38] where they approximate the Hamiltonian trajectory with a polynomial curve. In this setting, if we assume that f is a strongly convex function, then the mixing time of HMC is $O(k^{1.5} \log(n/\epsilon))$, where κ is the condition number of $\nabla^2 f$ [38]. If we truncate π by considering its restriction in a convex body, then we can use boundary reflections (W-HMC-R), as in Algorithm 6, to ensure Algorithm 6: HMC_w_REFLECTION (W-HMC-R)

Input : An LMI $F(x) \ge 0$ representing a spectrahedron S, a point p_i , the diameter τ of S and a bound ρ to the number of reflections. **Require:** $p_i \in S$ **Output :** The point p_{i+1} of the (i + 1)-th step of the walk. 1 $\ell \leftarrow \tau \eta; \ \eta \leftarrow_R \mathcal{U}((0,1)); // choose length$ 2 $\mathbf{v} \leftarrow_R \mathcal{N}(0, I_n); // choose direction$ 3 do Compute trajectory $\Phi(t)$ from ODE (10); 4 $t_+, s_+ \leftarrow \text{REFLECTION}(F, \Phi(t));$ 5 $\hat{t} \leftarrow \min\{t_+, \ell\}; p \leftarrow \Phi(\hat{t}); v \leftarrow s; \ell \leftarrow \ell - \hat{t};$ 6 7 while $\ell > 0$; **s** if # {*reflections*} > ρ then return $p_{i+1} = p_i$; 9 return $p_{i+1} = p$;

that the random walk converges to the target distribution [17]; however, in this case the mixing time is unclear.

HMC introduces an auxiliary random variable v, called *momentum*, and generates samples from the joint density,

$$\pi(\boldsymbol{p},\boldsymbol{v})=\pi(\boldsymbol{v}|\boldsymbol{p})\pi(\boldsymbol{p}),$$

which ensures that if we marginalize out the momentum we immediately recover the target distribution. We consider the case where the auxiliary density is a multivariate normal that does not depend on the position p,

$$\mathbf{v} \sim \mathcal{N}(0, I_n),$$

where I_n is the $n \times n$ identity matrix; this is the most common case in applications. It turns out [5] that the probability density function $\pi(\mathbf{p}, \mathbf{v}) = e^{-H(\mathbf{p}, \mathbf{v})}$ defines a Hamiltonian,

$$H(p, v) = -\log \pi(p, v) = U(p) + K(v) = f(p) + \frac{1}{2}|v|^2,$$

where the term $U(\mathbf{p})$ is called *potential energy* and the term $K(\mathbf{v})$ is called *Kinetic energy*. In this way, HMC simulates an imaginary particle moving in a conservative field determined by a negative log-probability function $f(\mathbf{x})$ and its gradient $\nabla f(\mathbf{x})$.

HMC, starting from a position p, generates a new state in two stages. First, it draws a value for the momentum independently of the current position, $v \sim \mathcal{N}(0, I_n)$. Next, the joint state (p, v) is given by the Hamilton's system of Ordinary Differential Equations (ODE):

$$\frac{d\boldsymbol{p}}{dt} = \frac{\partial H(\boldsymbol{p}, \boldsymbol{v})}{\partial \boldsymbol{v}} \implies \begin{cases} \frac{d\boldsymbol{p}(t)}{dt} = \boldsymbol{v}(t) \\ \frac{d\boldsymbol{v}}{dt} = -\frac{\partial H(\boldsymbol{p}, \boldsymbol{v})}{\partial \boldsymbol{p}} \end{cases} \implies \begin{cases} \frac{d\boldsymbol{p}(t)}{dt} = \boldsymbol{v}(t) \\ \frac{d\boldsymbol{v}(t)}{dt} = -\nabla f(\boldsymbol{p}) \end{cases}.$$
(10)

Thus, in each step of HMC one has to solve the ODE in (10). If $\pi(\mathbf{x})$ is a log-concave density, then we can approximate the solution of the ODE with a low degree polynomial trajectory [38], using the collocation method. A degree $d = O(1/\log(\epsilon))$ suffices to obtain a polynomial

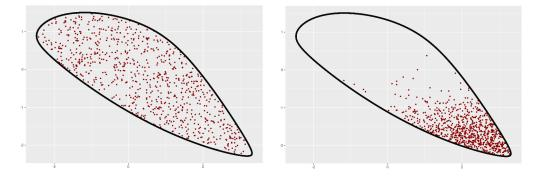


Figure 4: Samples from the uniform distribution with W-BILLARD (left) and from the Boltzmann distribution $\pi(x) \propto e^{-cx/T}$, where T = 1, $c = [-0.09, 1]^T$, with W-HMC-R (right). The volume of this spectrahedron is 10.23.

trajectory with error $O(\epsilon)$, for a fixed time interval, while we perform just O(1) evaluations of $\nabla f(\mathbf{x})$.

Finally, Algorithm 6 (W-HMC-R) at the *i*-th step uniformly samples a step ℓ from a proper interval to move on the trajectory implied by ODE (10), choses ν randomly from $\mathcal{N}(0, I_n)$, and updates p using the ODE in (10), for $t \in [0, \ell]$. When π is truncated in a convex body, then W-HMC-R fixes an upper bound ρ on the number of reflections and reflects a polynomial trajectory as we describe in Section 2.4.

Each step of W-HMC-R, when $\pi(x)$ is a log-concave density truncated by S, costs $\widetilde{O}(\rho((dm)^{\omega} + md \log L + dnm^2))$, if we approximate the intersection points up to a factor $\epsilon = 2^{-L}$, where d is the degree of the polynomial that approximates the solution of the ODE (10).

Lemma 3.3. The per-step complexity of W-HMC-R is $O(\rho((dm)^{\omega} + md \lg 1/\epsilon + dnm^2)))$, where ρ is the number of reflections, ω is the exponent in the complexity of matrix multiplication. and ϵ is the accuracy we want to approximate the intersection with the boundary.

4. Applications and experiments

This section demonstrates and compares the algorithms of Section 3 and the efficiency of our software on three applications that rely on sampling from spectrahedra.

We call *walk length* the number of the intermediate points that a random walk visits before producing a single sample. The longer the walk length of a random walk is, the smaller the distance of the current distribution to the stationary (target) distribution becomes. Typically we choose a sufficiently large length for the first sample, this procedure is often called "burning".

Our code is parameterized by the floating point precision of the computations. We use Eigen [27] for basic linear algebra operations, such as Cholesky decomposition and matrix multiplication. For eigenvalue computations, we employ Spectra [57], which is based on Eigen and offers crucial optimizations. First, it solves generalized eigenvalue problems of special structure; that is $(B_0 - \lambda B_1)v = 0$, when B_0 is positive semidefinite and B_1 symmetric. This operation is encountered when W-BILLARD or W-HNR call INTERSECTION. Second, it offers directly the computation of the largest eigenvalue which corresponds to t_+ after a simple transformation. Finally, Spectra provides approximately $\times 20$ speedup over the default eigenvalue computation

by Eigen. To the best of our knowledge, our software is the first that can sample efficiently from spectrahedra and estimates volumes up to a few hundred dimensions. It is accessible on github.²

For our experiments, we generate random spectrahedra following [20]. In particular, to construct the LMI of Equation (1) we set A_0 to be positive semidefinite, i.e., $A_0 = \mathbf{Z}\mathbf{Z}^T + \mathbf{I}_m$, where we pick the elements of $\mathbf{Z} \in \mathbb{R}^{m \times m}$ uniformly at random from [0, 1]. Then, for A_i , i = 1, ..., nwe set,

$$\boldsymbol{A}_{i} = \begin{bmatrix} \boldsymbol{\tilde{Q}} & \boldsymbol{0} \\ \boldsymbol{0} & -\boldsymbol{\tilde{Q}} \end{bmatrix}, \, \boldsymbol{\tilde{Q}} = \boldsymbol{Q} + \boldsymbol{Q}^{T},$$

where we pick the elements of $Q \in \mathbb{R}^{(m/2)\times(m/2)}$ uniformly at random from [-1, 1]. We performed all the experiments on PC with Intel Core i7-6700 3.40GHz × 8 CPU and 32GB RAM.

Interior point. A crucial pre-processing step for the applications we consider is to find an interior point of a spectrahedron so that we could use it as (or compute) a starting point for a random walk. Let a spectrahedron *S* given by the LMI, $S = \{x \in \mathbb{R}^n \mid A_0 + \sum_{i=1}^n x_i A_i \ge 0\}$ as in (1). One can introduce an auxiliary variable $\lambda \in \mathbb{R}$ to transform the LMI representation to the following Semidefinite Program (SDP),

min
$$\lambda$$
, subject to $F(\mathbf{x}) = A_0 + \sum_{i=1}^n x_i A_i + \lambda I_m, \ F(\mathbf{x}) \ge 0,$ (11)

where I_m is the $m \times m$ identity matrix. If the SDP in (11) has a feasible solution $(\hat{x}, \hat{\lambda})$ with a non-positive objective function then, \hat{x} lies in the interior of spectrahedron S. Moreover, it is straightforward to compute a $\lambda_+ > 0$ such that $(0, \lambda_+)$ is a feasible solution of (11). Then, we can use an algorithm that solves SDPs to compute an interior point of S. When, in particular, the algorithm is iterative one could stop as soon as it computes a non-negative feasible solution. Finally, sampling from spectrahedra with random walks could be used to compute an interior point in S, as we could use the randomized iterative algorithm of Section 4.3 to solve the SDP in (11).

4.1. Volume computation

We use the geometric operations (Section 2) and the random walks (Section 3) to compute the volume vol(S) of spectrahedron S. Our implementation approximates vol(S) within relative error 0.1 with high probability in a few minutes, for dimension n = 100.

A typical randomized algorithm for volume approximation exploits a Multiphase Monte Carlo (MMC) technique, which reduces volume approximation of convex body S to computing a telescoping product of ratios of integrals over S. In particular, for any sequence of functions $\{f_0, \ldots, f_k\}$, where $f_i : \mathbb{R}^n \to \mathbb{R}$, we have:

$$\operatorname{vol}(S) = \int_{S} 1 dx = \int_{S} f_{k}(x) dx \frac{\int_{S} f_{k-1}(x) dx}{\int_{S} f_{k}(x) dx} \cdots \frac{\int_{S} 1 dx}{\int_{S} f_{0}(x) dx}.$$
 (12)

Notice that $\frac{\int_{P} f_{i-1}(x)dx}{\int_{P} f_{i}(x)dx} = \int_{P} \frac{f_{i-1}(x)}{f_{i}(x)} \frac{f_{i}(x)}{\int_{P} f_{i}(x)dx} dx$. To estimate each ratio of integrals, we sample N points from a distribution proportional to f_{i} and, we use the unbiased estimator $\frac{1}{N} \sum_{j=1}^{N} \frac{f_{i-1}(x_{j})}{f_{i}(x_{j})}$. To

²https://github.com/GeomScale/volume_approximation/tree/v1.1.0-3

S -n-m	$\mu \pm t_{\alpha,\nu-1} \frac{s}{\sqrt{\nu}}$	Points	Time (sec)	error
S-40-40	$(1.34 \pm 0.12)e-06$	9975.2	6.7	??
S-60-60	$(1.23 \pm 0.11)e-20$	20370.9	28.5	??
S-80-80	$(4.24 \pm 0.26)e-33$	31539.1	124.4	??
<i>S</i> -100-100	$(1.21 \pm 0.10)e-51$	52962.7	362.3	??
*S-28-8	14.31 ± 0.64	4547.4	10.2	0.05
*S-45-10	0.6334 ± 0.03	19558.1	56.2	0.07
* <i>S</i> -66-12	$(1.73 \pm 0.034)e-03$	1.01e+05	324.2	0.07

Table 2: (Volume of spectrahedra) For each S-n-m we run v = 10 experiments, where m is the matrix dimension in LMI and n the ambient dimension. The spectrahedra marked with "*" are elliptopes, μ stands for the average volume and s for the standard deviation. We give a confidence interval with level of confidence $\alpha = 0.05$, while $t_{\alpha,v-1}$ is the critical value of student's distribution with v - 1 degrees of freedom. Points denotes the average number of points generated and Time the average runtime in seconds. Finally, error stands for the relative error of the estimation and ?? means that the exact volume is unknown. For all the experiments we set the error parameter to e = 0.1.

exploit Equation (12) we have to (i) fix the sequence such that k is as small as possible, (ii) select f_i 's such that we can compute efficiently each integral ratio, and (iii) compute $\int_P f_k(x)dx$. The best theoretical result of [18] fixes a sequence of spherical Gaussians $\{f_0, \ldots, f_k\}$ with the mode being in S, parameterized by the variance. The overall complexity is $O(n^3)$ MEMBERSHIP calls. The implementation in [19] is based on this algorithm but handles only convex polytopes in H-representation as it requires the facets of the polytope and an inscribed ball to fix the sequence of Gaussians. Both the radius of the inscribed ball and the number of facets strongly influence the performance of the algorithm. So, it cannot handle efficiently the case of convex bodies without a facet description, e.g., zonotopes [19], as it results a big sequence of ratios that spoil practical efficiency.

Our approach is to consider the f_i 's as a sequence of indicator functions of concentric balls centered in S, as in [23]. In particular, let f_k and f_0 be the indicator functions of $r\mathcal{B}_n$ and $R\mathcal{B}_n$ respectively, while $r\mathcal{B}_n \subseteq S \subseteq R\mathcal{B}_n$ and $S_i = (2^{(k-i)/n}r\mathcal{B}_n) \cap S$ for i = 0, ..., k. Thus, it suffices to compute vol $(r\mathcal{B}_n)$ and apply the following:

$$\operatorname{vol}(S) = \operatorname{vol}(S_k) \frac{\operatorname{vol}(S_{k-1})}{\operatorname{vol}(S_k)} \cdots \frac{\operatorname{vol}(S_0)}{\operatorname{vol}(S_1)}, \quad k = \lceil n \lg(R/r) \rceil.$$
(13)

Furthermore, we employ the annealing schedule from [14] to minimize k, without computing neither an enclosed ball $r\mathcal{B}_n$ nor an enclosing ball $R\mathcal{B}_n$ of S. We do so by probabilistically bounding each ratio of Equation (13) in an interval $[r, r + \delta]$, which is given as input. To approximate each ratio of volumes, we sample uniformly distributed points from S_i and count points in S_{i-1} . We follow the experimental results of Section 4.2 and use W-BILLARD which mixes faster than W-HNR.

Table 2 reports the average volume, runtime, number of points generated for each *S*-*n*-*m* over 10 trials. We also compute a 95% confidence interval for the volume. For elliptopes since we know the exact volume [64] we report also the relative error of the estimation. Notice that for all cases the extreme values of each interval imply an error ≤ 0.1 , which was the requested error. For n = 40 just a few seconds suffice to approximate the volume and for n = 100 our implementation takes a few minutes.

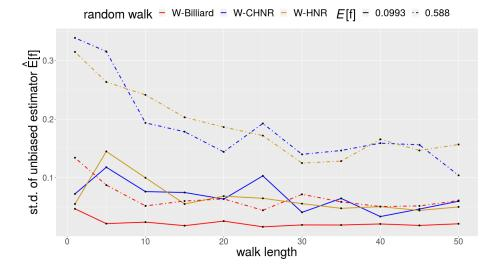


Figure 5: The standard deviation of $\hat{\mathbb{E}}_N[f]$ over M = 20 trials, estimating 2 functions with $\mathbb{E}[f_1] = 0.0993$ and $\mathbb{E}[f_2] = 0.588$. For each walk length we sample N = 200 points and we repeat M = 20 times.

4.2. Expected value of a function

Randomized algorithms are commonly used for problems in robust control analysis to overcome the (worst case) hardness, especially in probabilistic robustness [7, 33, 60, 13]. A central problem is to approximate the integral of a function over a spectrahedron, e.g. [12, 54] and thus uniform sampling is of particular interest. To put our experiments into perspective, we present experiment up to n = 200, while in [12] and [13] they use only W-H_NR for experiments in $n \le 10$.

Our goal is to compute the expected value of a function $f : \mathbb{R}^n \to [0, 1]$, with respect to the measure given by the uniform distribution π over S, i.e., $I = \int_S f(x)\pi(x)dx$. A standard approach is the Monte Carlo method, which suggests to sample N independent samples from π . Then,

$$\hat{\mathbb{E}}_N[f] = \frac{1}{N} \sum_{i=1}^N f(x_i)$$

is an unbiased estimator for *I*. We employ the random walks of Section 3 to sample uniformly distributed points from *S* (i.e., W-HNR, W-CHNR, and W-BILLARD) and we experimentally compare their efficiency. It turns out that W-BILLARD mixes much faster and results to better accuracy (see Figures 5 & 6). This observation agrees with the experiments on the rate of convergence for W-HNR and W-BILLARD in [51]. To come to a decisive conclusion we need to perform a more detailed practical study on the mixing time of these random walks; we leave this study as future work.

The variance of an estimator is a crucial as it bounds the approximation error. Using Chebyshev's inequality and [41], we have

$$Prob[|\hat{\mathbb{E}}_{N}[f] - \mathbb{E}[f]| \le \epsilon] \le \frac{var(\hat{\mathbb{E}}_{N}[f])}{\epsilon^{2}} \le \frac{4M_{\epsilon}}{N\epsilon^{2}},$$
(14)

where M_{ϵ} is the mixing time of the random walk one uses to sample " ϵ close" to the uniform distribution from S. Thus, for fixed N and ϵ , the smaller the mixing time of the random walk is,

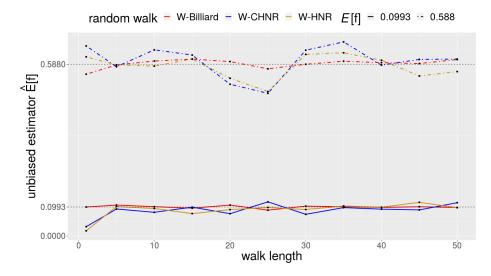


Figure 6: The mean value of the estimator $\hat{\mathbb{E}}_N[f]$ over M = 20 trials, estimating two functions with $\mathbb{E}[f_1] = 0.0993$ and $\mathbb{E}[f_2] = 0.588$. For each walk length we sample N = 200 points and we repeat M = 20 times.

the smaller the variance of estimator $\hat{\mathbb{E}}_N[f]$ and hence, the better the approximation. We estimate I when $f := 1(S \cap H)$, where H is the union of two half-spaces $H := \{x \mid cx \le b_1 \text{ or } cx \ge b_2\}$, where $b_2 > b_1$ and $1(\cdot)$ is the indicator function. Note that $I = \text{vol}(S \cap H)/\text{vol}(S)$. To estimate it we sample approximate uniformly distributed points from S and we count the number of points that lie in $S \cap H$.

walk length	1	5	10	20	30	40	50
<i>S</i> -100-100	1.4	3.2	7.7	9.5	16.1	21.4	28.2
S-200-200	16.2	75.7	148	303	443	584	722

Table 3: Average time in sec to sample 200 points with W-BILLARD from 10 random spectrahedra S-n-m; n for the dimension that S-n-m lies; m for the dimension of the matrix in LMI.

We estimate two functions f_1 , f_2 with $\mathbb{E}[f_1] = 0.0993$ and $\mathbb{E}[f_2] = 0.5880$ in dimension n = 50 and for various walk lengths. For each walk length we sample N = 200 points and we repeat M = 20 times. Then, for each *N*-set we compute $\frac{1}{N} \sum_{i=1}^{N} f(x_i)$ and we take the average and the standard deviation (st.d.) over M. Figures 5, & 6 illustrates these values, while the walk length increases. Notice that the st.d. is much smaller and the approximation more stable when W-BILLARD is used compared to both W-HNR and W-CHNR. As W-BILLARD mixes faster, we report in Table 3 the average time our software needs to sample N = 200 points for various walk lengths for W-BILLARD in n = 100, 200. The average time to generate a point is ≈ 0.3 and ≈ 7.2 milliseconds respectively.

4.3. Sampling from non-uniform distributions

The random walks of Section 3 open a promising avenue for approximating the optimal solution of a semidefinite program, that is

$$\min\langle \boldsymbol{c}, \boldsymbol{x} \rangle$$
, subject to $\boldsymbol{x} \in S$. (15)

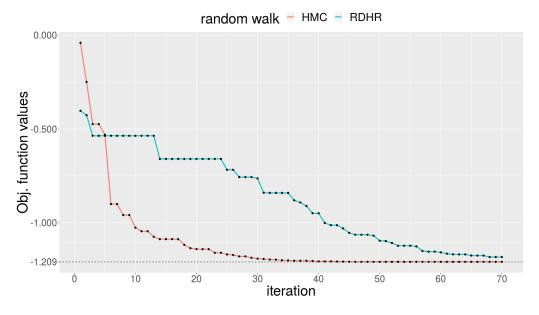


Figure 7: Sample a point from $\pi(x) \propto e^{-cx/T_i}$ and update the objective current best in each iteration, with $T_0 \approx diam(S)$ and $T_i = T_{i-1}(1-1/\sqrt{n})$, i = 1, ..., 70. The walk length equals to one for W-HMC-R and $500 + 4n^2 = 10500$ for W-HNR.

We parameterize the optimization algorithm in [31] with the choice of random walk and demonstrate that its efficiency relies heavily on the sampling method. We perform experiments with W-HMC-R and W-HNR, as both can sample from the distribution the algorithm requires. Deterministic approximations to the optimal solutions of these tests, were acquired via the SDPA library [65].

The strategy to approximate the optimal solution \mathbf{x}^* of Equation (15), is based on sampling from the Boltzmann distribution, i.e., $\pi(\mathbf{x}) \propto e^{-c\mathbf{x}/T}$, truncated to *S*. The scalar *T*, is called *temperature*. As the temperature *T* diminishes, the mass of π tends to concentrate around its mode, which is \mathbf{x}^* . Thus, one could obtain a uniform point using the algorithm in [42], and then use it as a starting point to sample from $\pi_0 \propto e^{-cx/T_0}$, where $T_0 = R$ and $S \subseteq R\mathcal{B}_n$. Then, the cooling schedule $T_{i+1} = T_i(1 - 1/\sqrt{n})$ guarantees that a sample from π_i yields a good starting point for π_{i+1} . After $\widetilde{O}(\sqrt{n})$ steps the temperature will be low enough, to sample a point within distance ϵ from \mathbf{x}^* with high probability.

In [31], they use only W-H_NR. We also employ W-HMC-R. To sample from Boltzmann distributions with W-HMC-R, at each step, starting from p_i and with momenta v_i , the ODE of Equation (10) becomes

$$\frac{d^2}{dt^2}\boldsymbol{p}(t) = -\frac{\boldsymbol{c}}{T}, \ \frac{d}{dt}\boldsymbol{p}(0) = \boldsymbol{v}_i, \ \boldsymbol{p}(0) = \boldsymbol{p}_i.$$
(16)

The solution of the ODE is the polynomial $p(t) = -\frac{c}{2T}t^2 + v_it + p_i$, which is a parametric representation of a polynomial curve, see Equation (3).

In Table 4 we follow the cooling schedule described, after setting $T_0 \approx R$ and sampling the first uniform point with W-BILLARD. We give the optimal solution as input and we stop dropping T when an error $\epsilon \leq 0.05$ is achieved. Even in the case when the walk length is set equal to one, W-HMC-R still converges to the optimal solution. To the best of our knowledge, this is the first

<i>S</i> - <i>n</i> - <i>m</i>	W-HMC-r	W-HNR W_1	W-HNR W_2
<i>S</i> -30-30	20.1 / 2.9/ 0	184.3 / 3.4 / 1	52.1 / 5.2 / 0
S-40-40	24.6 / 7.9 / 0	223.3 / 9.9 / 2	61.9 / 17.1 / 0
<i>S</i> -50-50	29.2 / 12.7 / 0	251.2 / 22.3 / 3	72.3 / 44.6 / 0
S-60-60	32.8 / 24.32 / 0	272.7 / 41.1 / 3	81.5 / 98.9 / 0

Table 4: The average #iteration / runtime / failures over 10 generated S -n-m, to achieve relative error $\epsilon \le 0.05$. The walk length is one for W-HMC-R and $W_1 = 4 \sqrt{n}$ and $W_2 = 4n$ for W-HNR. With "failures" we count the number of times the method fails to converge. Also m is the dimension of the matrix in LMI and n is the dimension that S -n-m lies.

time that a randomized algorithm, which is based on random walks, is functional even when the walk length is set to one. On the other hand, we set the walk length of W-HNR $O(\sqrt{n})$ or O(n) in our experiments. Notice that for the smaller walk length, its runtime decreases, but the method becomes unstable, as it sometimes fails to converge. For both cases its runtime is worse than that of W-HMC-R.

5. Conclusion

We have presented a framework to analyze and implement the various primitive geometric operations need to perform random walks, and hence sample, from spectrahedra. These leads to algorithms for computing the volume, integrate, and solve semidefinite programs. We also introduce an efficient open-source implementation of our algorithms and we demonstrate its efficiency on various data sets.

Acknowledgements

The authors thank the anonymous reviewers for their various comments and suggestions. ET is partially supported by ANR JCJC GALOP (ANR-17-CE40-0009), the PGMO grant ALMA, and the PHC GRAPE. AC and IZE are members of the team AROMATH joint between INRIA Sophia-Antipolis and NKUA.

Appendix A. Additional proofs

To prove lemma 2.5 we will need the following lemmas.

Lemma Appendix A.1 (Partial Derivative of Determinant). Let A be a symmetric $m \times m$ matrix. *Then*

$$\frac{\partial \det A}{\partial A_{ij}} = c_{ij},$$

where c_{ij} the cofactor of A_{ij} .

Proof. From the Laplace expansion we have det $A = \sum_{j=1}^{m} A_{ij}c_{ij}$. Then, we notice that c_{1j}, \dots, c_{mj} are independent of A_{ij} , and it holds $\frac{\partial \det A}{\partial A_{ij}} = c_{ij}$.

Lemma Appendix A.2. Let $F(\mathbf{x}) = A_0 + x_1A_1 + \cdots + x_nA_n$. Then

$$\frac{\partial \det F(\mathbf{x})}{\partial x_k} = \operatorname{Trace}\left(F(\mathbf{x})^* A_k\right).$$

Proof. The function det F(x) is the composition of det A and A = F(x), so from the lemma in Appendix A.1 and the chain rule:

$$\frac{\partial \det F(\mathbf{x})}{\partial x_k} = \sum_{i=1}^m \sum_{j=1}^m \frac{\partial \det F}{\partial F_{ij}} \cdot \frac{\partial F_{ij}}{\partial x_k} = \sum_{i=1}^m \sum_{j=1}^m c_{ij} A_{ij}^k = \operatorname{Trace} \left(F(\mathbf{x})^* A_k\right),$$

where A_{ij}^k the *ij*-th element of matrix A_k .

Lemma Appendix A.3 (Adjoint Matrix of *A*). Let *A* be a $m \times m$ matrix of rank r(A) = m - 1. Then

$$A^* = \mu(A) \frac{v u^{\top}}{u^{\top} v},$$

where $\mu(A)$ is the product of the m-1 non-zero eigenvalues of A, and x and y satisfy $Av = A^{\top}u = 0$ (see chapter 3.2 in [45]).

Appendix B. Matrices of the Example

The spectrahedron was randomly generated as in [20]. Due to space considerations, the entries of the matrices are rounded to the first decimal.

$$A_{0} = \begin{bmatrix} 16.7 & 3.7 & 12.3 & 8.7 & 5.1 & 10.4 \\ 3.7 & 9.4 & 2.3 & 4 & -2.3 & -1 \\ 12.3 & 2.3 & 26.8 & 18.7 & 7.1 & 16.7 \\ 8.7 & 4 & 18.7 & 20 & 3.7 & 12.3 \\ 5.1 & -2.3 & 7.1 & 3.7 & 6.1 & 5.4 \\ 10.4 & -1 & 16.7 & 12.3 & 5.4 & 18.7 \end{bmatrix}$$
(B.1)
$$A_{1} = \begin{bmatrix} 0.5 & -0.4 & 2.7 & 0 & 0 & 0 \\ -0.4 & 1.4 & -0.2 & 0 & 0 & 0 \\ 0 & 0 & 0 & 0.5 & -0.4 & 2.7 \\ 0 & 0 & 0 & -0.4 & 1.4 & -0.2 \\ 0 & 0 & 0 & 2.7 & -0.2 & 1.7 \end{bmatrix}$$
(B.2)
$$A_{2} = \begin{bmatrix} 2.6 & -0.1 & 3 & 0 & 0 & 0 \\ -0.1 & 1 & -0.1 & 0 & 0 & 0 \\ 3 & -0.1 & -1 & 0 & 0 & 0 \\ 0 & 0 & 0 & 2.6 & -0.1 & 3 \\ 0 & 0 & 0 & -0.1 & 1 & -0.1 \\ 0 & 0 & 0 & 3 & -0.1 & -1 \end{bmatrix}$$
(B.3)

References

- H. M. Afshar and J. Domke. Reflection, Refraction, and Hamiltonian Monte Carlo. In Proc. 28th NeurIPS, pages 3007–3015, Cambridge, MA, USA, 2015. MIT Press.
- [2] D. Armentano and C. Beltrán. The polynomial eigenvalue problem is well conditioned for random inputs. SIMAX, 40(1):175–193, 2019.
- [3] C. Beltrán and K. Kozhasov. The real polynomial eigenvalue problem is well conditioned on the average. J. Foundations of Computational Math., pages 1–19, 2019.
- [4] M. Berhanu. The polynomial eigenvalue problem. PhD thesis, University of Manchester, 2005.
- [5] M. Betancourt. A conceptual introduction to Hamiltonian Monte Carlo. arXiv preprint arXiv:1701.02434, 2017.
- [6] G. Blekherman, P. A. Parrilo, and R. R. Thomas, editors. Semidefinite optimization and convex algebraic geometry. MOS-SIAM series on optimization. Society for Industrial and Applied Mathematics : Mathematical Programming Society, Philadelphia, 2013.
- [7] V. D. Blondel and J. N. Tsitsiklis. A survey of computational complexity results in systems and control. *Automatica*, 36(9):1249–1274, 2000.
- [8] J.-D. Boissonnat and M. Teillaud. Effective computational geometry for curves and surfaces. Springer, 2006.
- [9] P. Breiding, K. Kozhasov, and A. Lerario. Random spectrahedra. SIAM J. Optimization, 29(4):2608–2624, 2019.
- [10] P. Bürgisser and F. Cucker. Condition: the geometry of numerical algorithms. Springer Berlin Heidelberg, 2013.
- [11] B. Büeler, A. Enge, and K. Fukuda. Exact Volume Computation for Polytopes: A Practical Study. In G. Kalai and G. M. Ziegler, editors, *Polytopes — Combinatorics and Computation*, DMV Seminar, pages 131–154. Birkhäuser, Basel, 2000.
- [12] G. Calafiore. Random walks for probabilistic robustness. In Proc. CDC, volume 5, pages 5316–5321. IEEE, 2004.
- [13] G. Calafiore and M. Campi. Robust convex programs: Randomized solutions and applications in control. In *Proc. CDC*, volume 3, pages 2423–2428. IEEE, 2003.
- [14] A. Chalkis, I. Z. Emiris, and V. Fisikopoulos. Practical volume estimation by a new annealing schedule for cooling convex bodies. arXiv preprint arXiv:1905.05494, 2019.
- [15] A. Chalkis, V. Fisikopoulos, P. Repouskos, and E. Tsigaridas. Sampling the feasible sets of SDPs and volume approximation. *poster version in ISSAC 2020, to appear in ACM Communications in Computer Algebra*, 2020.
- [16] Y. Chen, R. Dwivedi, M. J. Wainwright, and B. Yu. Vaidya walk: A sampling algorithm based on the volumetric barrier. In 2017 55th Annual Allerton Conference on Communication, Control, and Computing (Allerton), pages 1220–1227, Oct 2017.
- [17] A. Chevallier, S. Pion, and F. Cazals. Hamiltonian Monte Carlo with boundary reflections, and application to polytope volume calculations. Research Report RR-9222, INRIA, Sophia-Antipolis, France, Nov. 2018.
- [18] B. Cousins and S. Vempala. Bypassing KLS: Gaussian cooling and an $O^*(n^3)$ volume algorithm. In *Proc. ACM Symposium Theory of computation (STOC)*, pages 539–548, 2015.
- [19] B. Cousins and S. Vempala. A practical volume algorithm. *Mathematical Programming Computation*, 8, June 2016.
- [20] F. Dabbene, P. Shcherbakov, and B. T. Polyak. A randomized cutting plane method with probabilistic geometric convergence. SIAM J. Optimization, 20:3185–3207, 2010.
- [21] J.-P. Dedieu and F. Tisseur. Perturbation theory for homogeneous polynomial eigenvalue problems. *Linear algebra & Appl.*, 358(1-3):71–94, 2003.
- [22] M. Dyer, A. Frieze, and R. Kannan. A random polynomial-time algorithm for approximating the volume of convex bodies. J. ACM, 38(1):1–17, 1991.
- [23] I. Emiris and V. Fisikopoulos. Practical polytope volume approximation. ACM Trans. Math. Soft., 44(4):38:1– 38:21, 2018. Prelim. version: Proc. SoCG, 2014.
- [24] I. Emiris, B. Mourrain, and E. Tsigaridas. Separation bounds for polynomial systems. Journal of Symbolic Computation, 101:128–151, 2020.
- [25] I. Emiris, F. Sottile, and T. Theobald, editors. Nonlinear computational geometry, volume 151 of I.M.A. volumes in Math & its Applications. Springer, Berlin, Oct. 2010.
- [26] E. Gryazina and B. Polyak. Random sampling: Billiard walk algorithm. European J. Operational Research, 238, 11 2012.
- [27] G. Guennebaud, B. Jacob, et al. Eigen v3, 2010. http://eigen.tuxfamily.org.
- [28] S. Güttel and F. Tisseur. The nonlinear eigenvalue problem. Acta Numerica, 26:1-94, May 2017.
- [29] D. Henrion, J. B. Lasserre, and C. Savorgnan. Approximate volume and integration for basic semialgebraic sets. SIAM review, 51(4):722–743, 2009.
- [30] N. J. Higham, D. S. Mackey, N. Mackey, and F. Tisseur. Symmetric linearizations for matrix polynomials. SIAM Journal on Matrix Analysis and Applications, 29(1):143–159, 2007.
- [31] A. T. Kalai and S. Vempala. Simulated annealing for convex optimization. Math. Oper. Res., 31(2):253–266, Feb. 2006.

- [32] E. Kaltofen and G. Villard. On the complexity of computing determinants. *Computational complexity*, 13(3-4):91– 130, 2005.
- [33] P. Khargonekar and A. Tikku. Randomized algorithms for robust control analysis and synthesis have polynomial complexity. In *Proceedings of 35th IEEE Conference on Decision and Control*, volume 3, pages 3470–3475, Dec 1996.
- [34] M. Korda and D. Henrion. Convergence rates of moment-sum-of-squares hierarchies for volume approximation of semialgebraic sets. *Optimization Letters*, 12(3):435–442, 2018.
- [35] P. Lairez, M. Mezzarobba, and M. Safey El Din. Computing the volume of compact semi-algebraic sets. In Proc. ISSAC. ACM Press, 2019.
- [36] S. Lan, B. Zhou, and B. Shahbaba. Spherical Hamiltonian Monte Carlo for Constrained Target Distributions. JMLR workshop and Conf procs., 32:629–637, 2014.
- [37] G. Lecerf. On the complexity of the Lickteig–Roy subresultant algorithm. J. Symbolic Computation, 92:243–268, May 2019.
- [38] Y. T. Lee, Z. Song, and S. S. Vempala. Algorithmic theory of odes and sampling from well-conditioned logconcave densities, 2018.
- [39] Y. T. Lee and S. Vempala. Convergence Rate of Riemannian Hamiltonian Monte Carlo and Faster Polytope Volume Computation. In Proc. ACM Symp. Theory of Computation (STOC), 2018.
- [40] T. Lickteig and M.-F. Roy. Sylvester–Habicht Sequences and Fast Cauchy Index Computation. J. Symbolic Computation, 31(3):315–341, Mar. 2001.
- [41] L. Lovász, R. Kannan, and M. Simonovits. Random walks and an $O^*(n^5)$ volume algorithm for convex bodies. *Random Structures & Algorithms*, 11:1–50, 1997.
- [42] L. Lovász and S. Vempala. Simulated annealing in convex bodies and an O^{*}(n⁴) volume algorithm. In Proc. IEEE Symp. Foundation of Comp. Science (FOCS), volume 2003, pages 650–659, 2003.
- [43] L. Lovasz and S. Vempala. Fast algorithms for logconcave functions: Sampling, rounding, integration and optimization. In Proc. IEEE Symp. Foundation of Comp. Science (FOCS), pages 57–68, 2006.
- [44] D. S. Mackey, N. Mackey, C. Mehl, and V. Mehrmann. Vector spaces of linearizations for matrix polynomials. SIAM Journal on Matrix Analysis and Applications, 28(4):971–1004, 2006.
- [45] J. Magnus and H. Neudecker. Matrix Differential Calculus with Applications in Statistics and Econometrics (Revised Edition). John Wiley & Sons Ltd, 1999.
- [46] O. Mangoubi and N. K. Vishnoi. Faster polytope rounding, sampling, and volume computation via a sub-linear ball walk. In Proc. IEEE Symp. Foundation of Comp. Science (FOCS), pages 1338–1357, 2019.
- [47] V. Neiger and C. Pernet. Deterministic computation of the characteristic polynomial in the time of matrix multiplication. *Journal of Complexity*, 2021.
- [48] A. Pakman and L. Paninski. Exact Hamiltonian Monte Carlo for Truncated Multivariate Gaussians. J. Computational & Graphical Statistics, 23(2):518–542, Apr. 2014.
- [49] V. Y. Pan. Univariate polynomials: nearly optimal algorithms for numerical factorization and root-finding. J. Symbolic Computation, 33(5):701–733, 2002.
- [50] V. Y. Pan and E. P. Tsigaridas. Nearly optimal refinement of real roots of a univariate polynomial. J. Symbolic Computation, 74:181–204, 2016.
- [51] B. Polyak and E. Gryazina. Billiard walk a new sampling algorithm for control and optimization. IFAC Proceedings Volumes, 47(3):6123–6128, 2014.
- [52] B. Polyak and P. Shcherbakov. The D-decomposition technique for linear matrix inequalities. Automation and Remote Control, 67:1847–1861, 11 2006.
- [53] M. Ramana and A. Goldman. Some geometric results in semidefinite programming. J. Global Optimization, 7, 02 1999.
- [54] L. R. Ray and R. F. Stengel. A monte carlo approach to the analysis of control system robustness. *Automatica*, 29(1):229–236, 1993.
- [55] A. Schönhage. The fundamental theorem of algebra in terms of computational complexity. Manuscript. Univ. of Tübingen, Germany, 1982.
- [56] R. L. Smith. Efficient Monte Carlo procedures for generating points uniformly distributed over bounded regions. Operations Research, 32(6):1296–1308, 1984.
- [57] Spectra. A header-only C++ library for large scale eigenvalue problems. https://spectralib.org, 2020. v0.9.0.
- [58] S. Tabachnikov. *Geometry and billiards*. Student mathematical library. American Mathematical Society, Providence, RI, 2005.
- [59] M. Tacchi, T. Weisser, J.-B. Lasserre, and D. Henrion. Exploiting Sparsity for Semi-Algebraic Set Volume Computation. *Foundations of Computational Mathematics*, Mar. 2021.
- [60] R. Tempo, G. Calafiore, and F. Dabbene. *Randomized algorithms for analysis and control of uncertain systems: with applications*. Springer, 2012.

- [61] L. N. Trefethen and D. Bau. Numerical linear algebra. SIAM, 1997.
- [62] R. Van Beeumen, K. Meerbergen, and W. Michiels. Compact rational Krylov methods for nonlinear eigenvalue problems. SIAM Journal on Matrix Analysis and Applications, 36(2):820–838, 2015.
- [63] S. Vempala. Geometric random walks: A survey. Combinatorial & Computational Geometry, 52, 01 2005.
- [64] F. Wong, C. K. Carter, and R. Kohn. Efficient estimation of covariance selection models. *Biometrika*, 90(4):809–830, 2003.
- [65] M. Yamashita, K. Fujisawa, and M. Kojima. Implementation and evaluation of sdpa 6.0. Optimization Methods & Software, 18(4):491–505, 2003.
- [66] Y. You, J. I. Rodriguez, and L.-H. Lim. Accurate solutions of polynomial eigenvalue problems. *arXiv preprint arXiv:1711.01301*, 2017.