

Flow simulations in large scale discrete fracture networks with the hybrid high-order (HHO) method.

Alexandre Ern, Florent Hédin, Géraldine Pichot, Nicolas Pignet

▶ To cite this version:

Alexandre Ern, Florent Hédin, Géraldine Pichot, Nicolas Pignet. Flow simulations in large scale discrete fracture networks with the hybrid high-order (HHO) method.. EFEF 2021 - 18th European Finite Element Fair, Sep 2021, Paris, France. hal-03520472

HAL Id: hal-03520472 https://inria.hal.science/hal-03520472

Submitted on 11 Jan 2022

HAL is a multi-disciplinary open access archive for the deposit and dissemination of scientific research documents, whether they are published or not. The documents may come from teaching and research institutions in France or abroad, or from public or private research centers.

L'archive ouverte pluridisciplinaire **HAL**, est destinée au dépôt et à la diffusion de documents scientifiques de niveau recherche, publiés ou non, émanant des établissements d'enseignement et de recherche français ou étrangers, des laboratoires publics ou privés.







Flow simulations in large scale discrete fracture networks with the hybrid high-order (HHO) method.

Alexandre Ern², Florent Hédin¹, Géraldine Pichot¹ and Nicolas Pignet³

¹Inria SERENA & ENPC

² ENPC & Inria SERENA

3EDF

Work in collaboration with

Patrick Laug (Inria GAMMA3, Saclay)

Simon Legrand (Inria SED Paris)

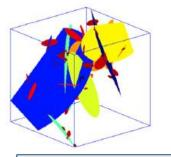
Caroline Darcel and Romain Le Goc (ITASCA S.A.S)

Philippe Davy (Geosciences Rennes, CNRS)



UFM (Unified Fracture Model)



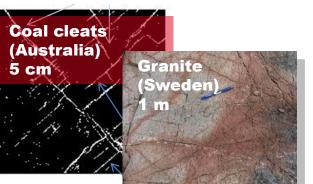


Davy, P., R. Le Goc, and C. Darcel (2013), A model of fracture nucleation, growth and arrest, and consequences for fracture density and scaling, *Journal of Geophysical Research: Solid Earth*, *118*(4), 1393-1407


In 2012, **6,845 fractures**

de Dreuzy, J.-R., et al., Synthetic benchmark for modeling flow in 3D fractured media. Computers & Geosciences (2012),





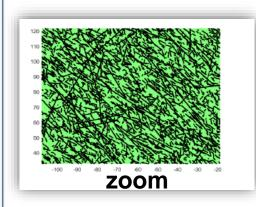
MAP 7: H = 370m, Area = $720m \times 720m$



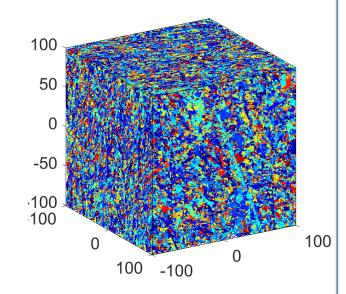
DFN test cases provided by the LabCom fractory

L=200 m 1,176,566 fractures

2,410,539 intersections
Transmissivity range (one value per fracture):
[3.35-06; 25.8]



The largest fracture: 11,710 intersections



The flow problem

Assumptions:

- The rock matrix is impervious: flow is only simulated in the fractures
- Study of steady state flow
- There is no longitudinal flux in the intersections of fractures

J. Erhel, J.-R. de Dreuzy, and B. Poirriez. SIAM J. Sci. Comput. (2009)

J. Maryska, O. Severyn, and M. Vohralik, Computational Geosciences (2004)

Flow equations within each fracture f_i with κ_i a positive definite tensor

$$abla \cdot \mathbf{u}_i(\mathbf{x}) = g_i(\mathbf{x}), \qquad \text{for } \mathbf{x} \in f_i, \qquad \text{(Continuity equation)}$$

$$\mathbf{u}_i(\mathbf{x}) = -\kappa_i \, \nabla p_i(\mathbf{x}), \qquad \text{for } \mathbf{x} \in f_i. \qquad \text{(Poiseuille's law)}$$



$$\mathbf{u}_i(\mathbf{x}) \cdot \mathbf{n} = q_i^N(\mathbf{x}), \quad \text{for } \mathbf{x} \in \Gamma^N \cap \Gamma_i,$$
 (Neumann boundary conditions)

$$\mathbf{u}_i(\mathbf{x}) \cdot \mathbf{n} = 0$$
, for $\mathbf{x} \in \Gamma_i \setminus (\Gamma_i \cap (\Gamma_D \cup \Gamma_N))$.

(Impervious rock matrix)

Continuity conditions at each intersection I_m with I_m the m^{th} intersection, $m = 1, ..., N_I$ $N_I \text{ total number of intersections}$

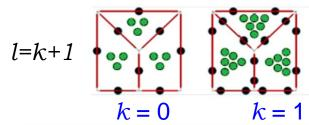
$$p_k^{m,+} = p_l^{m,+} = p_k^{m,-} = p_l^{m,-}, \quad \text{on } I_m, \quad \text{(Continuity of the hydraulic heads)}$$

$$\sum_{j \in S_m} \mathbf{u}_j \cdot \mathbf{n}_{j,m}^+ + \mathbf{u}_j \cdot \mathbf{n}_{j,m}^- = 0, \quad \text{on } I_m. \quad \text{(Conservation of fluxes)}$$



The Hybrid High Order (HHO) method

- Discrete unknowns on each finite element are:
 - On mesh faces
 - Inside the elements
- Algebraically, we obtain a Schur complement system for only the faces unknowns, and known to be symmetric positive definite.
- Local gradient reconstruction from cell and face unknowns



Di Pietro, D.A and Ern, A. and Lemaire, S. Computational Methods in Applied Mathematics (2014)

Cicuttin, M. and Di Pietro, D.A. and Ern, A. Journal of Computational and Applied Mathematics (2018)

- A stabilization term ensures that the traces of the cell unknows and the face unknowns match in a least-squares sense.
- Conservative fluxes are built from the sum of two terms
 - ✓ the normal component of the reconstructed gradient
 - ✓ A correction term coming from the stabilization

Cockburn, B. and Di Pietro, D.A. and Ern, A. ESAIM: M2AN (2016)

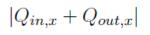
- Main advantages of HHO:
 - ✓ **Feature 1**: Globally and locally **mass conservative method** (whatever $k \ge 0$)
 - √ Feature 2: Face polynomials of order k≥0
 - ✓ Feature 3: Support general meshes (polygonal/polyhedral cells)

✓ Software:
 □ Library Disk++ for HHO (open-source)
 □ NEF++ (Inria) for an application to DFNs
 □ Prune (Inria) for automatic parameter studies



Choice of the basis functions

HHO unknowns are polynomial coefficients



• On mesh faces: scaled monomials x_F^{α} with $\alpha = 0, \dots, k$ and

$$x_F = 2 \, \frac{(x - \bar{x}_F)}{|F|}$$

 On every mesh cell T: we compare two choices of monomials

$$\alpha, \beta = 0, \dots, l = k + 1, \alpha + \beta \le l$$

[Cartesian] $x_T^{\alpha} y_T^{\beta}$

$$x_T = 2 \frac{(x - \bar{x}_T)}{h_x^T}, \qquad y_T = 2 \frac{(y - \bar{y}_T)}{h_y^T}$$

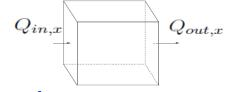
[Rotated] $\xi_T^{\alpha} \zeta_T^{\beta}$

$$\xi_T = 2 \frac{(x - \bar{x}_T, y - \bar{y}_T) \cdot a_1^T}{h_1^T}$$

$$\zeta_T = 2 \frac{(x - \bar{x}_T, y - \bar{y}_T) \cdot a_2^T}{h_2^T}$$

	k	[Cartesian]	[Rotated]
L100	0	1.44e-07	9.82e-11
	1	1.66e-4	5.26e-10
	2	2.31e-2	4.63e-09
	3	15.21	4.20e-08
L150	0	3.12E-07	7.32e-10
	1	1.58e-3	1.31e-08
	2	38.22	1.85e-08
	3	45.73	4.85e-08

- Mass conservation
 - [Cartesian]
 - ✓ [Rotated]

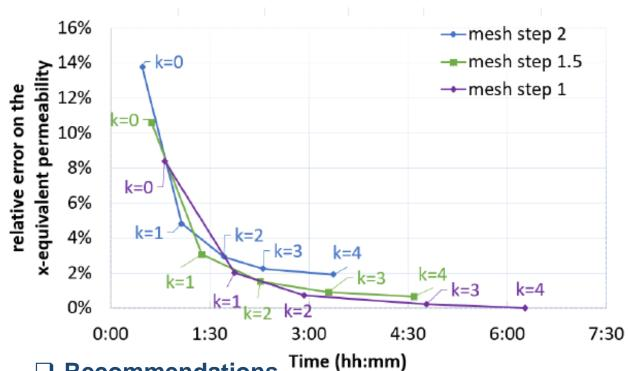


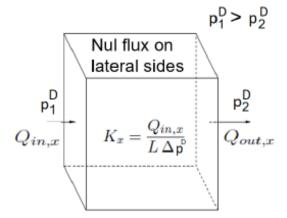
Global and local massconservation ensured whatever k



Trade-off between polynomial order and mesh refinement

Evaluation of the equivalent permeability

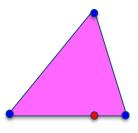





- Recommendations
 - \checkmark use a face polynomial order k at least equal to 1, instead of refining a mesh while keeping k = 0
 - choose k = 1 on a mesh fine rather than k > 1 on a coarser mesh



How to take advantage of polygonal cells?



- Vertices of the triangles
- Extra vertices to create a polygon



20,522,575 triangles
All fractures → mesh step of 1.5

k	#dofs	Total Time (hh:mm :ss)	RAM (GiB)	Rel. Error <i>Kx</i>
0	31,711,430	1:28:45	100	10.7%
1	63,422,860	3:16:14	246	2.6%
2	95,134,290	6:19:46	481	0.9%
3	126,845,720	9:44:50	784	0.3%
4	158,557,150	14:39:47	1186	0.0%

18,648,084 triangles (-9%)

Most contributing fractures → step of 1.5

The others → mesh step of 2.

k	#dofs	Total Time (hh:mm :ss)	RAM (GiB)	Rel. Error <i>Kx</i>
0	28,685,198	01:18:01	93	11.7%
1	57,370,396	03:12:49*	223	3.3%
2	86,055,594	05:24:48	435	1.5%
3	114,740,792	08:16:42	732	0.8%
4	143,425,990	12:10:58	1087	0.5%

Comparison with the fine mesh flow simulation: -12% to -16% time and -7% to -10% RAM



Conclusion

- We have successfully tested the HHO method on large scale DFN (more than 1 million of fractures)
- The implementation of the method is locally and globally conservative (whatever k ≥0) thanks to the basis functions
- ☐ The use of high order is an advantage to compute a more accurate flow in DFN
- We have shown that the use of non-matching meshes, the channelling effect of DFN flow and the polygonal feature of the HHO method allows to reduce the number of #dofs and therefore the RAM requirements in DFN flow simulations.

Perpectives

- ☐ Further reduction of the #dofs by using the additional recent features of HHO (Unfitted HHO; merging triangles in polygons)
- ☐ Studying an iterative solver to reduce the RAM requirements

Thanks a lot for your attention!

E. Burman and A. Ern, An unfitted hybrid high-order method for elliptic interface problems, SIAM J. Numer. Anal., 56(3), 1525-1546 (2018)

A. Miraçi, J. Papež, and M. Vohralík (2020)

A Multilevel Algebraic Error Estimator and the Corresponding Iterative Solver with *p*-Robust Behavior. SIAM J. Numer. Anal., 58(5), 2856–2884.

