

#### Machine Learning and Mechanistic Modeling for the prediction of Overall Survival on the basis of 1st line Tumor Dynamics in Head and Neck Squamous Cell Carcinoma

Kevin Atsou, Anne Auperin, Joêl Guigay, Sébastien Salas, Sébastien Benzekry

#### ▶ To cite this version:

Kevin Atsou, Anne Auperin, Joêl Guigay, Sébastien Salas, Sébastien Benzekry. Machine Learning and Mechanistic Modeling for the prediction of Overall Survival on the basis of 1st line Tumor Dynamics in Head and Neck Squamous Cell Carcinoma. Colloque Science numériques et intelligence Artificielle pour la Santé, AMU, Nov 2021, Marseille, France. hal-03467230

#### HAL Id: hal-03467230 https://inria.hal.science/hal-03467230

Submitted on 6 Dec 2021

**HAL** is a multi-disciplinary open access archive for the deposit and dissemination of scientific research documents, whether they are published or not. The documents may come from teaching and research institutions in France or abroad, or from public or private research centers. L'archive ouverte pluridisciplinaire **HAL**, est destinée au dépôt et à la diffusion de documents scientifiques de niveau recherche, publiés ou non, émanant des établissements d'enseignement et de recherche français ou étrangers, des laboratoires publics ou privés.



Institut national de la santé et de la recherche médic



# Machine Learning and Mechanistic Modeling for the prediction of Overall Survival on the basis of 1st line Tumor Dynamics in HNSCC

## <u>K. Atsou<sup>1</sup></u>, A. Auperin<sup>2</sup>, J. Guigay<sup>3</sup>, S. Salas<sup>1, 4</sup>, S. Benzekry<sup>1</sup>

 <sup>1</sup> COMPutational pharmacology and clinical Oncology Team, Inria Sophia Antipolis - Méditerranée, Cancer Research Center of Marseille, Inserm, CNRS, Aix Marseille University, Marseille, France.
<sup>2</sup> Biostatistical and Epidemiological Division, Institut Gustave Roussy, Villejuif, France.
<sup>3</sup> Clinical Oncology, Centre Antoine Lacassagne, Nice, France
<sup>4</sup> Clinical Oncology, Hôpital Timone, Aix-Marseille University, Marseille, France.

## BACKGROUND

- Prediction of Overall Survival and Response to 2nd line is a major challenge in treatment of HNSCC
- Tumor kinetics during first line may provide interesting predictive metrics for Overall Survival

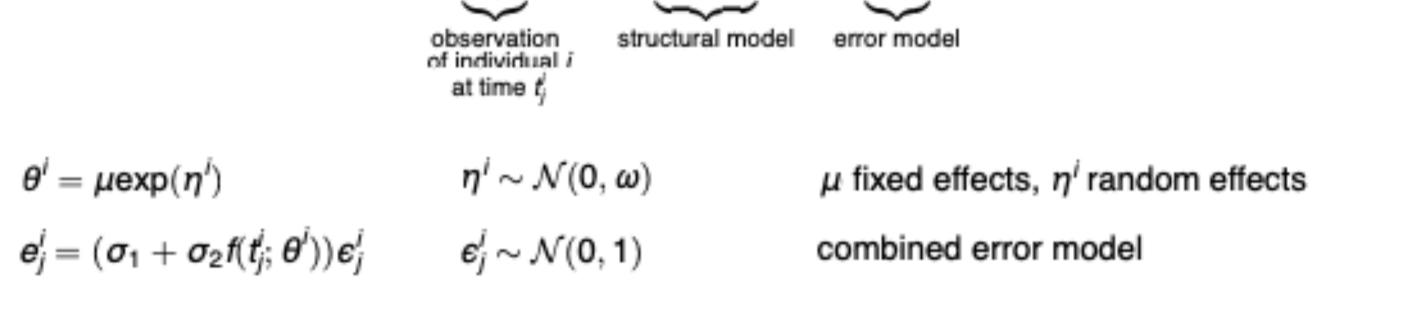
## **OBJECTIVES**

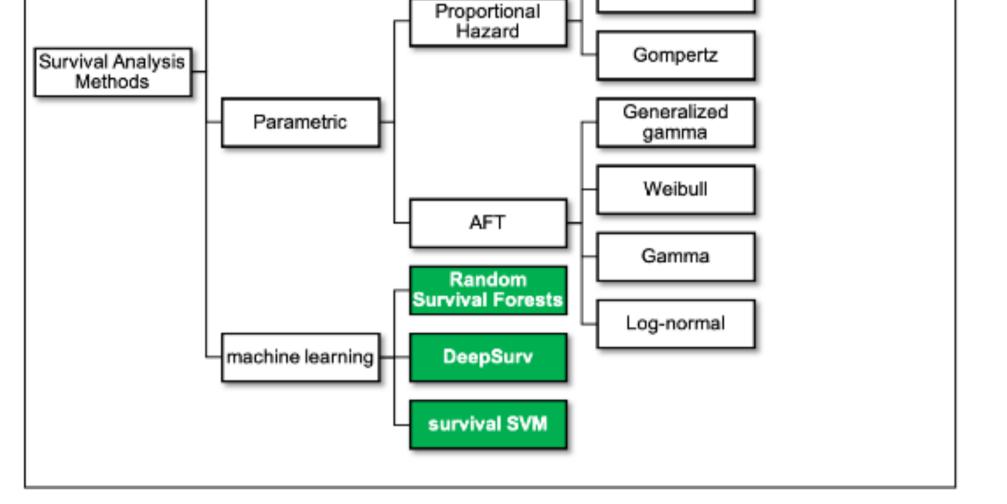
- Propose the best mathematical model for the description of the longitudinal measurement of the patients individual SLDs (Sum of the Largest Diameters)
- Predict the Overall Survival using the kinetic data of first line and some baseline data

# MATERIAL AND METHODS

#### First line **Clinical data** kinetics: TGI EXTREME (cetuximab, 5-FU, platinum) The baseline SLD = $SLD_0$ Patients SLDs (mm) 000 100 vs TPEx (cetuximab, docetaxel, platinum) Phase 2 clinical trial SLD (mm) Kinetic signature 528 patients enrolled (263 (TPEx) and 265 Time to NADIP (EXTREME)). 50 time (months) time (months) **Tumor Growth Inhibition (TGI) models<sup>2</sup>:** Baseline MACHINE Features LEARNING 80.35 Low risk High risk **Biexponential model with Tumor Growth model with Biexponential model** resistant cells treatment effect $SLD(t) = SLD_0 e^{-KS/\lambda(1-e^{-\lambda t})+KGt}$ $SLD(t) = SLD_0 \left( \alpha e^{KGt} + (1 - \alpha)e^{-KSt} - 1 \right)$ $SLD(t) = SLD_0 \left( e^{KGt} + e^{-KSt} - 1 \right)$ **Basic Cox** Lasso-Cox Non-parametric Nonlinear Mixed Effects Modeling (NLMEM) Cox Regression Semi-Parametric Regularized Cox Ridge-Cox CoxBoost EN-Cox

$$y_j^i = f(t_j^i; \theta^i) + e_j^i$$

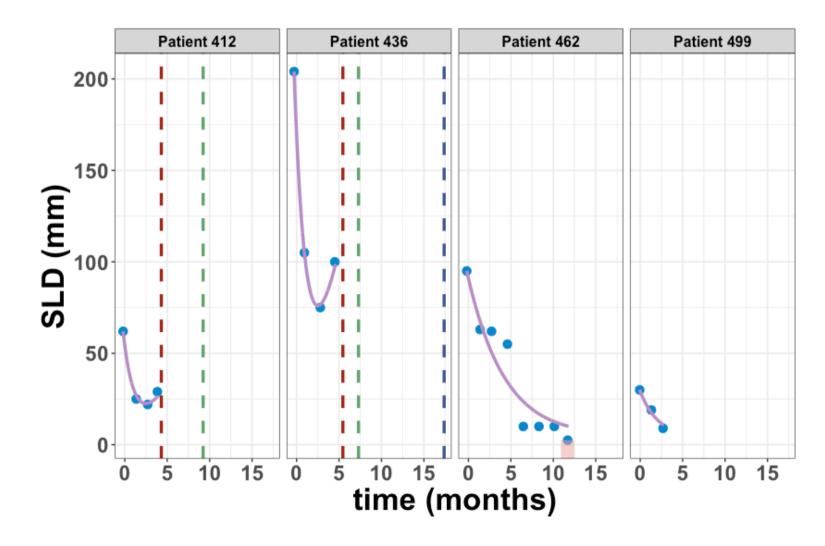


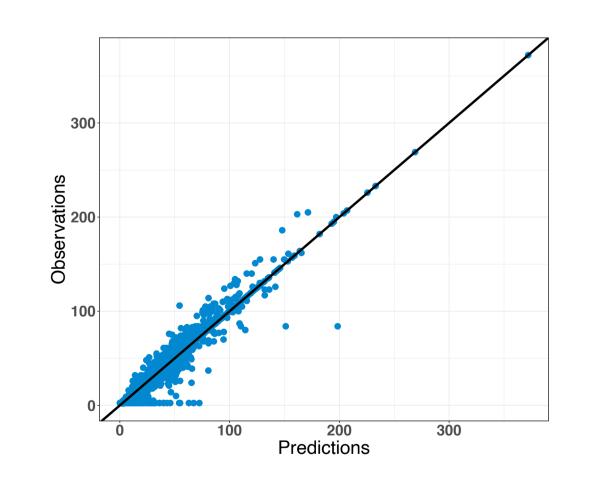


Exponential

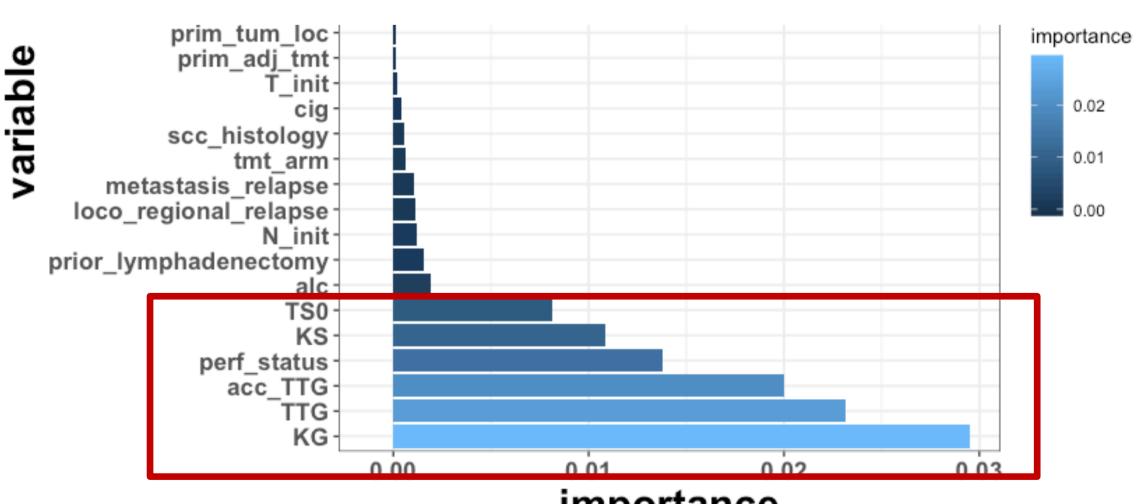
### RESULTS

#### The Biexponential model provides the best Fit (AIC and identifiability)<sup>3</sup>





### KG is the most important parameter for predicting OS



### **Prediction of the Overall Survival**

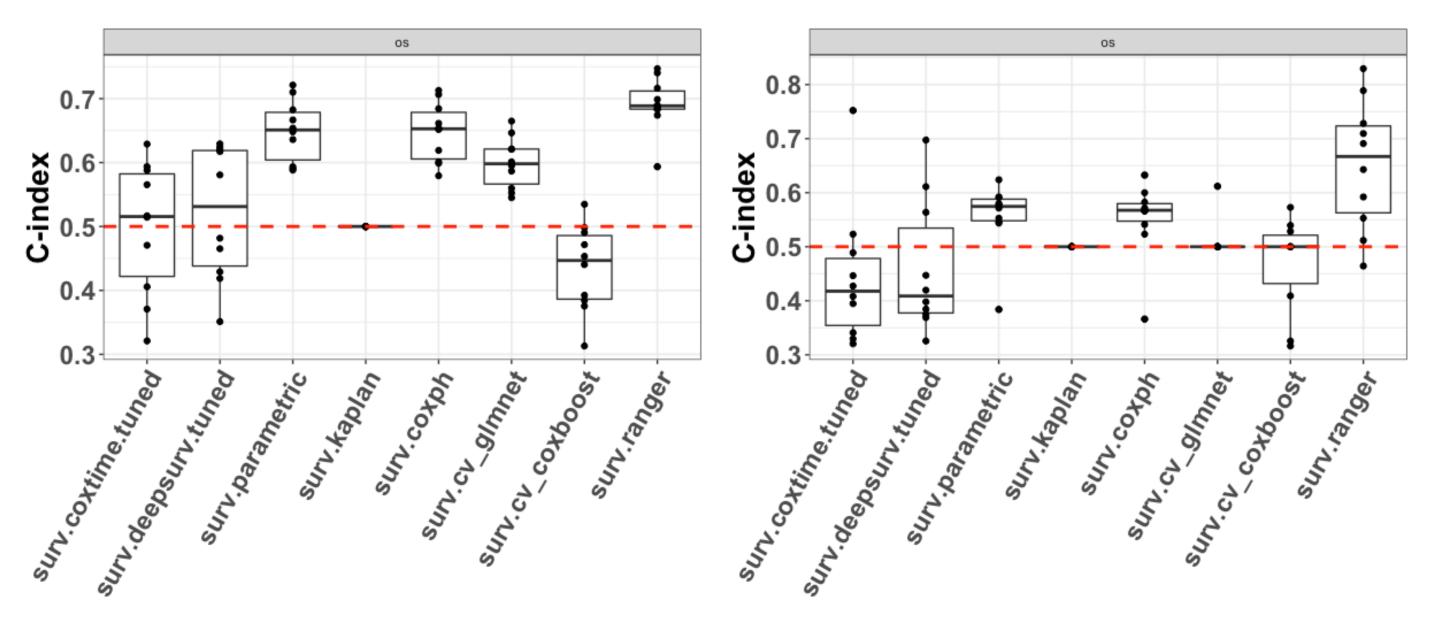
# importance

Tumor Kinetic Parameters Outperform All Others

### **Best performance for Random Survival Forest (C-index= 0.7)**

On the training set: 0.7

#### On the test set: 0.67



# **CONCLUSION AND PERSPECTIVES**

- A mechanistic mathematical model was able to fit the clinical data of SLD measurements in a HNSCC clinical trial
- Mechanistic modeling and Machine learning algorithms were combined to predict Overall Survival
- Predictive power is only modest so far but only the SLD measurements was considered

### ==> include more features and model individual lesions kinetics

### References

 S. Benzekry, Artificial Intelligence and Mechanistic Modeling for clinical Decision Making in Oncology, Clinical Pharmacology and Therapeutics (2020)
R. Bruno, F. Mercier, L. Claret, Evaluation of Tumor size Response Metrics to predict Survival in

Oncology Clinical Trials, Clinical Pharmacology and Therapeutics (2014)

3. Monolix Version 2018R2. Lixoft SAS (2018)