

Creating a virtual reality serious game using a domain specific language for interactive 3D environments

Florent Alain Sauveur Robert, Marco Winckler, Hui-Yin Wu, Lucile Sassatelli, Barthélemy Passin-Cauneau, Brice Graulier, Théo Fafet

▶ To cite this version:

Florent Alain Sauveur Robert, Marco Winckler, Hui-Yin Wu, Lucile Sassatelli, Barthélemy Passin-Cauneau, et al.. Creating a virtual reality serious game using a domain specific language for interactive 3D environments. IMX 2021 - XR in Games, Jun 2021, New York, United States. hal-03464417

HAL Id: hal-03464417 https://inria.hal.science/hal-03464417

Submitted on 1 Apr 2022

HAL is a multi-disciplinary open access archive for the deposit and dissemination of scientific research documents, whether they are published or not. The documents may come from teaching and research institutions in France or abroad, or from public or private research centers. L'archive ouverte pluridisciplinaire **HAL**, est destinée au dépôt et à la diffusion de documents scientifiques de niveau recherche, publiés ou non, émanant des établissements d'enseignement et de recherche français ou étrangers, des laboratoires publics ou privés.

21 June 2021

Creating a virtual reality serious game using a domain specific language for interactive 3D environments

Florent Robert, Marco Winckler, Hui-Yin Wu, Lucile Sassatelli, Barthélemy Passin-Cauneau, Brice Graulier, Théo Fafet







Summary

- Context and related works
- Challenges
- A domain specific language approach
- Perspectives

Context and related work

Serious game in immersive environment

Virtual reality

Place players in immersive environment

- Enjoy 360 ° video & film
- Interact with objects in an environment

Allows players to experience lifelike scenarios in interactive environments, useful in differents cases

- Game
- Training
- Education
- ...



Context



Context

Serious game

A serious game for training and rehabilitation of users with low vision, using two differents environments

- Complex environment (house interior)
- Dangerous environment (city exterior)







State of art

Some solutions already exist

X3D (Daly & Brutzman 2007), DSL for 3D content :

- XML based language usable for VR
- Describe 3D environnement (texture, position, rotation, ...)

Low level language, doesn't describe :

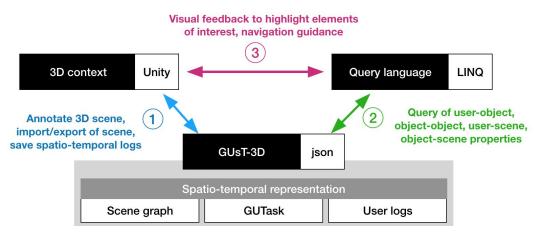
- Object relations and interactive properties
- How the user perceives, interacts



System for serious game creation

Tool to create serious game DSL oriented on describing interactions

- Creation of interactive environment
- Creation of game scenario
- Guidance of user during scenario
- Analysis of user experience



Challenges

Creation of scenario in interactive environment


Building a serious game in virtual reality

Creation present two main complex points:

- Interactive environment
- Game scenario

Analyse the experience to give feedback

- Record the experience
- Analyse the record





Context

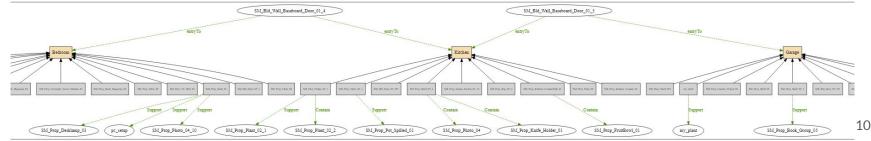
Interactive environment

- Complexities:
 - Large number of objects
 - All unique properties and interactions
 - Walls / Objects obstruct player's view

The development team will have to work on each object



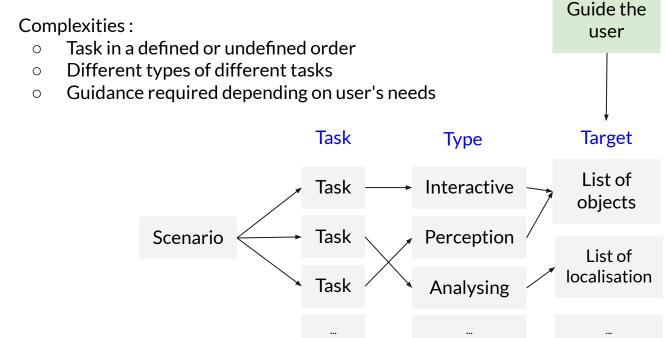
Complexity



Complexity

Game scenario

•



11

A domain specific language approach

Proposed solution

Tool using a DSL to describe the environment and its properties, focusing on interactions

- Annotate objects in the scene
- Creating tasks using DSL
- Record user actions and interaction

Gain of time for the development team on the creation of interactives environments and scenarios

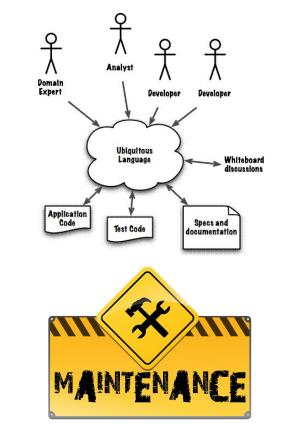


A domain specific language?

Programming language with specifications designed to meet the constraints of a specific application area

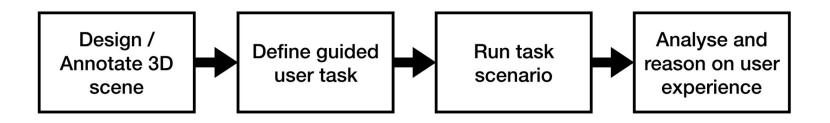
DSL oriented on describing interactions between objects composing a 3D scene and the player

- +
 - Syntax represent any concept to use with the domain
 - Experts modify without programming knowledge
 - Cost linked to the production and its maintenance
 - Performance, use processor time less efficiently



Solution

- Define the layers
- Annotate the scene
- Create a scenario
- Play the scenario
- Analyse the user experience



Defining the layers

The differents types of objects understood by the language

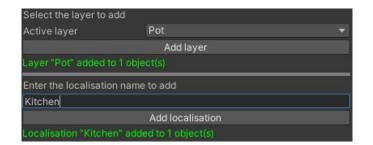
- Explain the domain
- Can be extended as needed

Camera User [Camera] Support Ground [Support] Container Obstacle Wall [Obstacle] Movable Entryway Prop [Movable] Door [Entryway] Bookshelf [Support,Container] Plant [Prop]

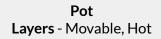
Annotation of objects

- Describes the scene by annotating objects
- Language that can be extended

Allows actions without being predefined



Solution





Interaction - On the table

Interaction - User holding it

Interaction - On the counter

Creation of scenario tasks

Creation of tasks for a scenario

- Type of goal
- Time limits
- Help provided

Modify a guided user task							
ID	2	Add new GUS	Add new GUST Delete cu				
Goal type	Get	▼ my_plant					
Target time	10	Baseline tim	ie 20				
Help after target	Text 👻	The plant is on top of a shelf	Help after baseline	Path 🔻			

Creation of scenario tasks

- 1/Go to the garage
- 2/ Get my_plant
- 3/ Go to the bedroom
- 4/ Place my_plant on my_desk



Logs

Analyzing logs to check over time :

- Player action and interaction with the environment
- Player localisation in the environment
- Player visible items and range distance

Allow development team to analyse user experience

Where was	Player	Validate	
Timestamp (Second)		•	- 54
	i Bedroom holding my_plant M_Prop_Chair_04 at Far range		

Solution

Jeff Sauro. 2010. MeasuringU: 5-second usability tests.

Results

KLM-GOMS preliminaries results

- Type of task
- Time estimate

Simulates scenario time

Description	Operator	Duration (s)
Mentally prepare (by heuristic rule 0)	М	1.35
Move cursor to departure	Р	1.10
Click mouse button	K	0.20
Mentally prepare (by heuristic rule 0)	М	1.35
Move cursor to origin	Р	1.10
Click mouse button	K	0.20
Move hands to keyboard	Н	0.40
Press pkey	K	0.20
Press akey	K	0.20
Press rkey	K	0.20
Press down arrow key	K	0.20
Press enter key	K	0.20
Press enter key	K	0.20
Total time predicted		6.90

Solution

Results

Preliminaries results with 10 objects :

- Annotate objects
- Create scene graph
- Record experience
- Analyse experience

With GUsT-3D DSL			Without GUsT-3D DSL		
Туре	Description	time	Туре	Description	time
K	Open the Unity scene	0.2	K	Open the Unity scene	0.2
Р	Move mouse cursor to the PFE menu option	1.1	-	Create and complete scripts to store all layer and localisation options	S
K	Select PFE menu	0.2	-	-	
Р	Move to the "Layer assign" window	1.1	-	-	-
М	Identify objects to annotate	1.35	М	Identify objects to annotate	1.35
P*n	Move cursor to objects to annotate	1.1*n	P*n	Move cursor to objects to annotate	1.1*n
K*n	Select objects to annotate	0.2*n	K*n	Select objects to annotate	0.2*n
Р	Move the cursor to the layer field	1.1	P*n	Attach a layer script to each object	1.1*n
Н	Select a layer	0.4	K*n	Type in the layer name	2*n
Р	Move cursor to "Add Layer" button	1.1	-	÷	-
K	Click "Add Layer" button	0.2	-	-	-
Р	Move the cursor to the localisation field	1.1	P*n	Attach a localisation script to each object	1.1*n
K	Enter a localisation	2	K*n	Type in the layer name	2*n
Р	Move cursor to "Add Localisation" button	1.1			-
K	Click "Add Localisation" button	0.2	-		-
Total	Total time: 11.15 + 1.3*n (24.15 for n = 10)			time: $1.55 + 7.5^*n + S(76.55 + S \text{ for } n = 10)$	

Perspectives

Perspectives

Perspective

Provide help for

- Creation of interactive environment
- Creation of game scenario
- Analyzing user experience

Useful in various domains

- Education
- Rehabilitation
- Training

• ...





Perspectives

We are planning to do 2 case studies

- Complex environment (house interior)
- Dangerous environment (city exterior)

Applicable in any domain to

- Generate content dynamically
- Understand user experience
- Describe 3D environment with a vocabulary

Interested by using it in a specific domain

Perspectives





Thanks you for your attention