

# Fuzzy Vault for Behavioral Authentication System

Md Morshedul Islam, Reihaneh Safavi-Naini

## ▶ To cite this version:

Md Morshedul Islam, Reihaneh Safavi-Naini. Fuzzy Vault for Behavioral Authentication System. 35th IFIP International Conference on ICT Systems Security and Privacy Protection (SEC), Sep 2020, Maribor, Slovenia. pp.295-310,  $10.1007/978-3-030-58201-2\_20$ . hal-03440844

# HAL Id: hal-03440844 https://inria.hal.science/hal-03440844

Submitted on 22 Nov 2021

**HAL** is a multi-disciplinary open access archive for the deposit and dissemination of scientific research documents, whether they are published or not. The documents may come from teaching and research institutions in France or abroad, or from public or private research centers. L'archive ouverte pluridisciplinaire **HAL**, est destinée au dépôt et à la diffusion de documents scientifiques de niveau recherche, publiés ou non, émanant des établissements d'enseignement et de recherche français ou étrangers, des laboratoires publics ou privés.



# Fuzzy Vault for Behavioral Authentication System

Md Morshedul Islam and Reihaneh Safavi-Naini

University of Calgary, Calgary, Canada {mdmorshedul.islam, rei}@ucalgary.ca

Abstract. A fuzzy vault encrypts a message using fuzzy data such as user's biometric data as the vault key. Fuzzy vault can be used to protect users' cryptographic keys in smart cards and inside applications. We consider fuzzy vault based on behavioral data. A behavioral profile of a user consists of a set of features that collectively authenticates the user. Compared to biometric vault behavioral vault has the advantages of being revocable and less privacy sensitive. Fuzzy vaults for behavioral data, however, introduces significant challenges including feature representation, and feature matching algorithms that can provide the required correctness, security, and efficiency. We design and analyze a fuzzy vault based on the user's behavioral data that employs a novel soft-decision decoding algorithm and implement our design for two behavioral authentication (BA) systems. Our approach is general and can be used for other BA systems. We discuss our results and directions for future research.

**Keywords:** Fuzzy vault  $\cdot$  BA system  $\cdot$  BAVault.

#### 1 Introduction

Fuzzy vault was proposed by Juels and Sudan [12] to encrypt (lock) a sensitive value into a cryptographic vault such that unlocking needs a decryption key that is "close" to the encryption key. In a fuzzy vault, the sensitive data (e.g., a cryptographic key) defines a polynomial f(x) of degree k over a finite field  $\mathbb{F}_q$ , that will be evaluated for each element of a "locking" set  $A \subset \mathbb{F}_q$ , to form a set of "legitimate points",  $L = \{a_i, f(a_i) : a_i \in A\}$ . The set L is then combined with a set Ch of chaff points that are randomly selected from  $\mathbb{F}_q^2$  and used to hide the elements of L in the vault (ciphertext)  $V = L \cup Ch$ . The vault can be "opened" (and the sensitive message recovered) by using an unlocking set B, where B has a large overlap with A. Biometric-based fuzzy vault uses a user's biometric features for the locking and unlocking sets. Fuzzy vaults have been implemented using fingerprint, iris, and face data [6,21,17,15,14], and for higher security, using multimodal biometric systems [13]. Fuzzy vaults have been used for biometric-based protection of cryptographic keys in smart cards [6] and online authentication systems [24]. In these applications, the secret key is stored in the fuzzy vault and becomes available to the system when the user presents their correct biometric. Fuzzy vault provides an attractive solution for the protection of keys in mobile apps and electronic wallets.

Juels et al. proved that recovering the correct polynomial without knowing the set A, has exponential computation in the number of chaff points. Biometric implementations of fuzzy vault, however, introduce new attacks due to imperfect selection of chaff points, and for the attacks on the underlying authentication systems. Protection against these attacks together with providing efficiency has been widely studied [6,21,22]. Using biometric-based fuzzy vaults in multiple applications introduces a new threat: if multiple vaults of the same user are leaked, the user biometric data will be compromised [19]. This will allow all the previous vaults to be opened, and also the future usage of the fuzzy vault for that user becomes insecure. So, it is important to make the bio-data of the user changeable (revocable). We achieved this goal by using behavioral data and referred to such vaults as BAVault. A Behavioral Authentication (BA) system [10,8,3] constructs a profile for the users by identifying and capturing a number of behavioral features during well-designed activities. A behavioral profile consists of a set of dfeatures, each represented by a set of n samples, forming a  $n \times d$  matrix. A BAVault will use a user's profile to lock a secret, and its unlocking algorithm will "match" the profile of a verification claim to unlock the vault.

Advantages of BAVaults compared to biomteric based systems are less linkability of behavioral data, revocability by replacing the underlying BA system with a similar system, and no requirement for additional hardware.

Challenges of implementing a BAVault. The main challenge of BAVaults is the high dimensionality of feature data that results in inefficient implementations. In a BA system, a feature consists of n sample vectors and direct mapping of a behavioral feature to a finite field results in a high degree extension field (e.g. in DAC[10] a sample feature vector has dimension 40-120). Generating (chaff points), locking and unlocking over a field of this size result in an extremely inefficient system (see Section 4).

Our Work. In BA systems, a feature corresponds to a probability distribution. We represent a feature with its first and the second moments (mean and variance). We use the samples in the profile and the verification claim to construct estimates of these moments. The task of feature matching is to decide if the two pairs of estimates correspond to the same underlying distribution. This allows us to represent a feature as a tuple of two elements of  $\mathbb{F}_q$ , and will result in a vault that is as efficient as a fingerprint vault (i.e. using a field extension of degree 2 or 3) [6,17,21]. It, however, requires a well-designed decoding approach to reduce the error in matching. A major challenge in using this compact representation is generating chaff points. In a BAVault, a feature is mapped to a point  $(a_i, f(a_i))$ , where  $a_i$  is obtained from the mean and variance of the feature. A chaff point is of the form  $(a_i, \bar{a_i})$  where  $a_i$  represents the mean and variance of a hypothetical distribution, and  $\bar{a}_i \neq f(a_i)$ . The value of  $a_i$  in chaff point must be chosen such that its corresponding distribution will be distinguishable for the distributions of all features using the chosen statistical tests. Additionally, the set of chaff points should not "separable" from the set of vault points  $(a_i, f(a_i))$  which correspond to true features.

Figures 1a and 1b are the block diagrams of the proposed locking and unlocking algorithms of the BAVault, respectively. The algorithms follow the structure

of biometric vault (e.g., Figure 2 in [21]), with the new components indicated with dashed lines. In a BAVault, the secret message is first encoded using Cyclic Redundancy Check (CRC) and used to define a polynomial f(x). The features are preprocessed using a random projection (RP) algorithm that transforms the feature set into a smaller set of features, each a random linear combination of the original features. Each projected feature is then represented by a pair  $a_i = (\mu_i, \sigma_i^2)$  of the mean and variance of the transformed feature which will be used as the evaluation points for f(x). A chaff point  $(a_i, \bar{a_i})$  is generated through a multi-step process such that  $a_i$  corresponds to a hypothetical distribution with mean and variance  $(\mu, \sigma^2)$ , which is not "close" to real feature where closeness is measured by using statistical tests for mean (tTest [16]) and variance (fTest [9]). The unlocking algorithm is a novel soft-decision decoding algorithm (details is in Section 4).

We evaluate the security of the vault in protecting, (i) the secret message, and (ii) the privacy of the profile. We consider the following attacks that have been used to evaluate the security of biometric vault systems: (i) *chaff point* recovery attack that uses uneven distribution of vault points in the vault space allowing the attacker to infer the correct feature points, (ii) using multiple vaults with the same user profile that allows the attacker to recover the true features by comparing the set of vault points, and (iii) impersonation through mimicry attack against the underlying BA system.

BAVault implementation and experiments. We implemented and evaluated our design on two BA systems. The first system is Touchalytics [8] that uses touch behavior such as up-down and left-right scrolling to verify the user's identity. The second system, DAC (Draw A Circle) [10], is a challenge and response system that verifies the users' identity using their behavior in drawing challenge circles. We designed a feature-based verification algorithm and tuned the parameters to ensure a lower error rate. The collected data was also used to implement and evaluate the BAVault. We used the published data for Touchalytics, and collected new data for the redesigned DAC. Through extensive experiments, we show that (i) both BAVaults have acceptable error rate; (ii) a random invalid claim can recover a very small number of legitimate points, while a mimicry attack can recover more feature points. However, in both cases, the recovered features are not sufficient to unlock the vault. We also show that RP prevents the multi-vault attack, and ensures that in a compromised vault user's profile will not be leaked. We estimate the number of polynomials that a brute force attacker must check to achieve success. The secret message sizes in Touchalytics and DAC based BAV ault are 192-208 bits and 448-480 bits, respectively.

Ethics approval. We obtained ethics approval from the Research Ethics Board of our institution and performed our experiments in accordance with ethics guidelines governing user personal data privacy and security.

Paper organization. Section 2 is background and related works. Section 3 defines BAVault and Section 4 gives the design of our BAVault. Section 5 is implementation and experimental results and Section 6 concludes the paper.

### 2 Preliminaries and Related Works

We recall definitions and results that are used in the remainder of the paper.

**BA System.** A BA system constructs a behavioral profile for a user, which consists of a set of features measurements, and uses it to verify verification request, a second set of measurements of the features. A BA profile  $\mathbf{X} = (F_1, F_2, \dots, F_d)$  consists of d features, and can also be represented by a set  $\{\mathbf{x_i}, i = 1, \dots, n\}$  of n vectors of dimension d over  $\mathbb{R}^d$ . The set  $\{x_{i,j}, i = 1, \dots, n\}$  grips n samples of a feature  $F_i$ , represents intrinsic behavioral characteristics of a user.

Matching algorithm. A matching algorithm  $M(\mathbf{X},\mathbf{Y})$  compares verification data  $\mathbf{Y}$  with the stored profile  $\mathbf{X}$  of the claimed user u, and returns 1 (accept), or 0 (reject). Feature-based matching algorithms [3,10] compare each feature in the profile against the corresponding feature in the claim, and produces a matching score that will be compared against a predefined threshold to accept or reject the claim. A BA system has  $(\delta_1, \delta_2)$ -correctness, if it satisfies  $Pr[M(\mathbf{X}, \mathbf{Y}) = 0 \mid u = v] \leq \delta_1 \& Pr[M(\mathbf{X}, \mathbf{Y}) = 1 \mid u \neq v] \leq \delta_2$ . False Acceptance Rate (FAR) and False Rejection Rate (FRR) are used to estimate the value of  $\delta_1$  and  $\delta_2$ , respectively. One can combine two parameters into a single one,  $\delta_E$  Equal Error Rate (EER), where FAR and FRR are equal. BA systems may use vector-based matching algorithm [8] too. For the BAVault, we need to use feature-based matching.

Attacks on BA systems. Attacks on BA systems aim to fool the matching algorithm to accept the verification data of an invalid user. In a mimicry attack [25] the attacker attempts to mimic a user u by learning and mimicking u's behavior. An impersonation attack may use mimicry to claim a victim's identity. The success of this attack depends on the design of the BA system and the choice of features. We do not consider network-based attacks where the attacker eavesdrops communication of the valid user and uses their data as the verification data in an attacked session. Such attacks can be prevented by securing the communication channel using protocols such as Transport Layer Security (TLS) [18].

Random Projection (RP). RP is a distance preserving transformation that projects vectors in a high-dimensional space to a lower-dimensional space using a random projection matrix. The projection matrix  $\mathbf{R}^{t\times d}$ , t< d, projects a vector  $\mathbf{x}\in\mathbb{R}^d$  to a vector  $\mathbf{x}'=\mathbf{R}\mathbf{x}$ ,  $\mathbf{x}'\in\mathbb{R}^t$ , and (approximately) preserves the relative Euclidean distances between the vectors in the projected space. Elements of  $\mathbf{R}$  are sampled from a standard normal distribution N(0,1) (see Lemma 1.3 of [23]). For faster computation we use discretized form of N(0,1) given by  $Pr(x=+1)=\frac{1}{2\phi},\ Pr(x=+0)=1-\frac{1}{\phi},\ Pr(x=-1)=\frac{1}{2\phi}$ . Distance preserving property of the resulting RP is shown in [1] for  $\phi=3$ . It was shown in [20] that applying RP in the BA system will maintain correctness property of the system, and will also provide privacy for the profile.

**Definition 1 (Fuzzy Vault [12]).** A fuzzy vault  $V_A$  is specified by a 4-tuple of parameters  $(\mathbb{F}_q, r, t, k)$  and works as follows.

1. To encrypt a uniformly random secret message  $m = (m_0 \cdots m_k) \in \mathbb{F}_q^{k+1}$ , a polynomial f(x) of degree k is constructed:  $f(x) = \sum_{i=0}^k m_i x^i$ .

- 2. The polynomial is then evaluated on a set of points  $A = \{a_i \in \mathbb{F}_q : i = 1, \dots, t\}$ , called the locking set. The set  $L = \{(a_i, f(a_i)) \in \mathbb{F}_q^2 : i = 1, \dots, t\}$  forms the set of legitimate points in the vault.
- 3. To hide L, a random set of r-t chaff points  $Ch = \{(a_i, \bar{a}_i) \in \mathbb{F}_q^2 : i = 1, ..., r-t\}$  are selected with the property that  $\bar{a}_i \neq f(a_i)$ , to get spurious polynomials.
- 4. The fuzzy vault is obtained by permuting the elements of  $V_A = L \cup Ch$ , and is published together with the parameters  $(\mathbb{F}_q, r, t, k)$ .
- 5. To unlock  $V_A$  (decrypt the secret) using an unlocking set B, a decoding algorithm is used to find the best estimate of the legitimate points, which will be used to recover the message.

The output of the decoding algorithm may contain legitimate and chaff points. To recover m, one can use Reed-Solomon (RS) decoder to correct the errors in the recovered set [12], or append a CRC to the secret message and use the pair (m, CRC(m)) in f(x). The CRC will be used to identify the correct polynomial [21,17,22]. We will use this latter method that results in better error recovery. Attacks on fuzzy vaults. Attacks can be grouped into, (i) algebraic attacks, and (ii) implementation attacks. In an algebraic attack, also called brute force attack, an attacker examines all candidate polynomials to find f(x). In implementation attacks, the weaknesses of the vault implementation are used to recover the secret message. Lemma 1 of [6] gives the relation between the success probability of brute force attack and the number of spurious polynomials that the attacker must examine in biometric fuzzy vaults. In CRC-based biometric fuzzy vault, a brute force attacker must check on average  $\binom{r}{k+1}\binom{t}{k+1}^{-1}$  polynomials [6]. Chang et al. [5] showed how to distinguish chaff points if they are not evenly distributed in vault space. Scheirer et al. [19] considered a number of attack scenarios including multiple vaults attack where the attacker knows multiple vaults (different m) with the same user biometric. This will allow the attacker to relate the data from different vaults to recover the secret. They also considered the loss of biometric privacy if the attacker learns the secret of a published vault.

#### 3 BAVault

A BAVault uses a  $(\delta_1, \delta_2)$ -correct BA system (see Section 2) and profile data X of the BA system to lock the vault. The BAVault will open only by using the verification data Y of the BA system of the same user. The feature-based matching algorithm of the BA system employs a similarity function  $\operatorname{Sim}(.,.)$  to decide if two sets of samples have the same underlying distribution and output a confidence value  $p_{i,j}$ . A larger  $p_{i,j}$  corresponds to higher confidence about the "sameness" of the distributions of the two sets. BAVault uses  $\operatorname{Sim}(.,.)$  function to measure the similarity of elements of B and  $V_A$ .

**Definition 2.** A BAVault is defined by the tuple  $(\mathbb{F}_q, r, t, k, aux)$ , where the first four parameters are the same as Definition 1, and aux is the auxiliary data that can be provided with the vault. BAVault has a pair of algorithms (VLOCK, VUNLOCK) to lock and unlock the vault.

- 1. VLOCK works the same as Steps 1-4 in Definition 1 using the profile data X. Locking algorithm uses the feature set of X to construct the legitimate point set for the secret value m ∈ F<sub>q</sub><sup>k+1</sup>. We use A, L, and Ch to denote the locking set, sets of legitimate points and chaff points, respectively. Points in Ch must each, (i) have a minimum "distance" from any legitimate point (to remain distinguishable by the BA matching algorithm), and (ii) should not satisfy the polynomial f(x).
- 2. VUNLOCK has a soft-decision decoding algorithm CGen which uses the Sim (.,.) function of the BA system to construct a  $r \times t$  confidence matrix  $[p_{i,j}]$ , that will be used to recover the f(x).

 $(\Delta_1, \Delta_2)$ -correctness: Consider a  $(\delta_1, \delta_2)$ -BA system that uses a feature matching function Sim (.,.), a matching algorithm M(.,.). Let  $\mathbf{X}$  and  $\mathbf{Y}$  be two BA profiles (or claims). For a uniformly distributed secret m, a BAVault  $V_A \leftarrow \text{VLock}(\mathbf{X}, m)$  is  $(\Delta_1, \Delta_2)$ -correct if the conditions: (i)  $Pr[\text{VUNLock}(V_A, \mathbf{Y}) \neq m|M(\mathbf{X}, \mathbf{Y}) = 1] \leq \Delta_1$ , and (ii)  $Pr[\text{VUNLock}(V_A, \mathbf{Y}) = m|M(\mathbf{X}, \mathbf{Y}) = 0] \leq \Delta_2$  hold. The correctness property<sup>1</sup> of the BAVault is also referred to as  $\Delta_1$ -FRR and  $\Delta_2$ -FAR.

**Security.** We evaluate the security of a BAVault in (a) protecting the secret m, and (b) ensuring the privacy of X. Following Kirckoff's principle, we assume the details of the vault system is public. For (a) we consider a number of attacks, including when the attacker has access to multiple vaults. To evaluate (b), we assume the attacker knows a vault  $V_A$  and its corresponding message m.

Attacker strategies. For (a), that is message recovery, we consider (i) algebraic attacks, and (ii) system (implementation) attacks, including attacks that exploit non-uniform distribution of vault points, attack using multiple vaults of the same user, and using impersonation attack on the BA system. For (b), that is profile privacy, the attacker knows the secret message of a published vault that allows them to find the points in the vault that correspond to true features.

## 4 A Secure BAVault

Let the locking and unlocking sets be of the same size, that is |A| = |B|. Figure 1a and 1b are the block diagrams of the BAVault locking and unlocking algorithms. They are shown in the Appendix, Algorithm 1 and Algorithm 2.

#### 4.1 Locking

The locking algorithm takes m and X and does the following.

**Message** m. The message is appended with a CRC (preprocessing) and is used to construct the polynomial f(x).

**Profile data.** The profile **X** will be transformed to  $\mathbf{X}' = \mathbf{R}\mathbf{X}$  by using an RP (preprocessing). Because of the distance-preserving property of RP, the relative distances among profile vectors will be maintained and so the correctness of the feature matching algorithm will not be affected. Assuming that the distribution of the features  $F_i$  in the profile are normal<sup>2</sup>, the distribution of the projected

<sup>&</sup>lt;sup>1</sup> We used FAR and FRR to evaluate BAVault correctness.

<sup>&</sup>lt;sup>2</sup> This is true for features of BA systems that have been used in our experiments.

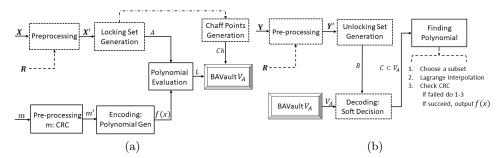


Fig. 1: Block diagram of BAVault (a) locking and, (b) unlocking.

features  $F_i'$  will also be normal. We thus represent  $F_i'$  with its mean and variance,  $a_i = (\mu_i, \sigma_i^2)$ . To map  $(\mu_i, \sigma_i^2)$  to an element of  $\mathbb{F}_q$  (locking set generation), we write  $\mu_i$  and  $\sigma_i^2$  as binary strings, and concatenate them. The number of binary digits for each component is determined by the required correctness parameters  $(\Delta_1, \Delta_2)$ , and will determine the finite field size. The set A consists of  $\mathbb{F}_q$  values of all transformed features. The mapping of  $(\mu_i, \sigma_i^2)$  to an element of  $\mathbb{F}_q$  is one-to-one and invertible. The polynomial f(x) is then evaluated on elements of  $A = \{a_i\}_{i=1}^t$  to form the  $legitimate\ points\ set\ L = \{(a_i, f(a_i)) \in \mathbb{F}_q^2\}_{i=1}^t$ .

Generating chaff point needs feature similarity evaluation. A feature similarity function  $Sim^{MV}(.,.)$  measures the closeness (sameness) of two distributions whose estimated<sup>3</sup> means and variances are  $a_i = (\mu_i, \sigma_i^2)$  and  $b_j = (\mu_j, \sigma_j^2)$ , respectively. The function uses (i) tTest- test for the sameness of  $\mu_i$  and  $\mu_j$ , and (ii) fTest- test for the sameness of  $\sigma_i^2$  and  $\sigma_j^2$ , to obtain two confidence values  $p_{i,j}^m$  and  $p_{i,j}^v$ , respectively, and combines them by a metadata analyzer FMethod [4] (Fisher's method) to obtain a final confidence value.

Available chaff points. Chaff points of the form  $(a_i, \bar{a_i})$  must be chosen such that (i)  $a_i$  does not correspond to the parameters of a distribution that is close to the distributions of the true features, and (ii)  $\bar{a_i} \neq f(a_i)$ . For given ranges  $R_1, R_2$  of mean and variance, each a subinterval of  $\mathbb{R}$ , we first find  $D_F$  the number of distinct variances in  $R_2$  that can be distinguished using fTest test. For this, we start with the lowest value of the variance  $R_2$ ,  $\sigma_0^2$ , and find smallest  $\sigma_1^2$  for which  $\operatorname{Sim}^{\text{MV}}(a_0, a_1) = 0$  for a chosen significance value  $\alpha$ . That is the variance test will consider  $\sigma_1^2$  not similar to  $\sigma_0^2$ . We repeat this starting from  $\sigma_1^2$ , and continue until the next  $\sigma_i^2$  is outside the upper limit of the range  $R_2$ . For each found value of  $\sigma_i^2$ , we find  $D_{T,i}$ , the number of distinguishable means using a similar approach (now using tTest) within the range  $R_1$ . This gives an estimate of the number of available X-coordinates for chaff points.

**Lemma 1.** The available X-coordinate for chaff points is upper bounded by  $Q_X = \sum_{\sigma_i^2 \in D_F} |D_{T,i}|$ .

Generating chaff points. To provide even distribution for vault points, we use algorithm ChaffGen (see Algorithm 3 in Appendix) for chaff point generation. It divides  $\mathbb{F}_q^2$  into  $\nu^2$  subareas and attempts to put almost the same number

<sup>&</sup>lt;sup>3</sup> From the corresponding sample sets.

of vault points in each subarea. The algorithm generates random chaff points  $(a_i, \bar{a}_i)$  (that satisfy,  $a_i$  distinguishable from all feature values, and  $\bar{a}_i \neq f(a_i)$ ), and place them in  $\nu$  if they satisfy the bound on corresponding subarea, and reject otherwise. The algorithm first obtains an estimate of the vault size r by taking into account the required security against brute force attack, determines  $r/\nu^2$ , the number of allowable points in a subarea. It then obtains the number of chaff points in a subarea by subtracting the number of true feature points in a subarea from  $r/\nu^2$ . To evaluate ChaffGen, we used Kolmogorov-Smirnov (KS) test [11] to estimate the uniformity of vault points, and also the distribution of their X-coordinates. The vault  $V_A$  is obtained by permuting the points in each subarea.

#### 4.2 Unlocking

The unlocking algorithm takes a  $V_A$  and the verification data  $\mathbf{Y}$  of a user as input. It uses the published helper data (aux) to generate  $\mathbf{R}$  that is used to transform  $\mathbf{Y}$ , resulting in the unlocking set B.

Soft decision decoding CGen. For an unlocking set B, we find a matching subset of  $V_A$  in two steps: (i) a feature matching algorithm FMatch, and (ii) a set matching algorithm SMatch. Feature matching FMatch uses  $Sim^{MV}(.,.)$  to construct an  $r \times t$  matrix  $ConF = [P_{i,j}]$  of confidence values, by comparing each element of B against each element of  $V_A$ . The set matching algorithm finds a subset of  $V_A$  that is the best match. We define the best matching subset of the vault points as a subset that maximizes the total confidence value. The set matching SMatch must find a subset of r columns of ConF, and in each column chooses exactly one element, such that no two elements are in the same row. We formulate this as a Linear Assignment Problem (LAP) [2] by augmenting ConF to ConF, a  $r \times r$  square matrix with zeros in all new entries. LAP is a fundamental combinatorial optimization problem that minimizes the total cost of assigning agents to tasks when all agent-task pairs are possible but have different costs. There are efficient algorithms for solving the LAP. The output of CGen is a set C (see Algorithm 4 in Appendix).

**Theorem 1.** Algorithm CGen outputs a set C that has the highest total confidence of matching B, in  $O(r^3)$  number of steps.

The final step is the polynomial reconstruction from C, and uses the CRC of the secret message to recover the correct polynomial.

## 4.3 Security Analysis

Message recovery by brute force attack needs searching among at least  $\frac{\psi}{3}q^{k-t}(r/t)^t$  spurious polynomials for every  $\psi > 0$  with probability  $1-\psi$  (see Lemma 1 of [6]) that go through t vault points, or  $\binom{r}{k+1}\binom{t}{k+1}^{-1}$  polynomials that go through k+1 vault points. The chaff points generation algorithm will ensure the chaff points are evenly distributed and cannot be distinguished from true feature points. Multi-vault attack. Consider two vaults  $V_A^i$  and  $V_A^j$  for a profile  $\mathbf{X}$ . Using two different random matrices  $\mathbf{R}_i$  and  $\mathbf{R}_j$  ensures that the projected profiles  $\mathbf{X}_i' = \mathbf{R}_i \mathbf{X}$  and  $\mathbf{X}_j' = \mathbf{R}_j \mathbf{X}$  are independent and will not leak any information about  $\mathbf{X}$ .

Impersonation (mimicry) attack on the underlying BA system will also break the BAVault. This is similar to the attack on the biometric-based vault. A careful selection of the behavioral features will protect against this attack.

Profile privacy requires profile data to be protected even if the attacker knows the secret message of a vault. Using m and the vault, an attacker will only be able to recover the projected profile  $\mathbf{X}'$ . However, as shown in [20], recovering  $\mathbf{X}$  from  $\mathbf{X}'$  using the minimum-norm solution to  $\mathbf{R}$ , which is the best-known estimator of  $\mathbf{X}$  from  $\mathbf{X}'$ , cannot recover the original  $\mathbf{X}$ .

## 5 BAVault Implementation

We implemented and evaluated our proposed BAVault using Touchalytics [8] and DAC [10] data.

Touchalytics uses users' touch data (up-down and left-right scrolling) when interacting with an app, and uses a vector-based matching algorithm to achieve an EER of less than 3.0%. The system uses 30 behavioral features and data from 41 users.


*DAC* uses the behavioral features of users that are collected while drawing random challenge circles that are presented to them, to verify their verification claims. We extended DAC [10] and added a new set of features. This results in 65 features and reduces the EER of DAC from 5.0% to 1.05%.

**Experiment Setup.** We downloaded and cleaned<sup>4</sup> Touchalytics data before using them. There are 41 profiles and 41 valid verification claims. For DAC, we collected data from 199 Amazon Mechanical Turks (AMT). Suitability of AMT for cognitive behavioral experiments has been confirmed in [7]. After removing outlier data (around 2.66%), we obtained 195 profiles and 891 valid verification claims (each Turk had multiple verification attempts).

To obtain reliable features distributions from the collected data, we combined all user data, shuffled them, and divided them into two halves: the first half was used for vault locking and the second half was used for vault unlocking. Every profile (unlocking claim) has 93-615 vectors of dimension 30 in Touchalytics BAVault, and 40-120 vectors of dimension 65 in DAC BAVault. Against each vault, there were one valid unlock attempt and 5 invalids unlock attempts from 5 randomly chosen users. The locking and unlocking of Touchalytics and DAC based BAVault takes (10.78 and 1.66 seconds) and (26.89 and 3.37 seconds), respectively, on a desktop that uses Intel Core(TM)i5-2400 CPU (3.10 GHz), 8GB RAM.

**Feature encoding.** For RP, the dimension of projected spaces for Touchalytics and DAC are t=25 and t=45, respectively. We generated **R** from the discrete distribution uses in [1] and normalized profile data after RP. To measure distinctiveness and normality of BA features we used  $Sim^{MV}(.,.)$  function, and Chi-square goodness-of-fit test. Touchalytics and DAC profiles had 97.37% and 92.81% distinct features before RP, and 99.82% and 97.73%, after RP, respectively. The normality test results for the two systems before and after RP are

<sup>&</sup>lt;sup>4</sup> We replace 'NaN' and 'Infinity' by zero and dropped the 'doc id', 'phone id', and 'change of finger orientation' columns.






Fig. 2: The distribution of recovered legitimate points for both valid and invalid claims for the different number of chaff points. Figure 2a for Touchalytics based BAVault and Figure 2b for DAC based BAVault.

2.32% and 53.4%, and 65.56%, 54.83%, respectively. EER of both BA systems after RP remained almost the same; 1.20% in Touchalytics and 4.66% in DAC.

To encode  $(\mu, \sigma^2)$  as an element of  $\mathbb{F}_q$ , we remove the decimal points of  $\mu_i$  and  $\sigma_i^2$ , take the three most significant digits of each, and concatenate them. For  $\sigma^2$  we only consider two digits because the first digit after the decimal place is always zero. In Touchalytics profiles all  $a_i \in A$  are in the range [15400, 84600], and in DAC profiles they are in [15000, 80500]. We bring all the data to the range [0,65535] by subtracting the lowest value, and cutting off all the values above  $65535^5$  and then represented them as a binary string in  $\mathbb{F}_{2^{16}}$ .

Generate chaff points. We estimated  $Q_X$  for both BAVaults. The mean and variance range for the features in Touchalytics is between [230.0, 820.0] and [1.0<sup>2</sup>, 52.0<sup>2</sup>], respectively. For DAC, the corresponding values are [108.0, 875.0] and [1.0<sup>2</sup>, 98.0<sup>2</sup>], respectively. For  $N_i = N_j = 300$  (average samples in a features) in Touchalytics BAVault,  $D_F$  allows 24 distinct  $\sigma^2$ , and for each  $\sigma_i^2 \in D_F$  the size of all  $D_T$  are 1896, 884,  $\cdots$ , 42, respectively. In DAC BAVault for  $N_i = N_j = 80$  the set size  $|D_F| = 21$  and all  $|D_T|$  are 2464, 1039,  $\cdots$ , 33, respectively.

To distribute vault points evenly, we divided the range of both X and Y-axis of both vaults into equal size segments which produce  $\nu^2=25$  subareas. We chose |V|=125-325 for Touchalytics and |V|=145-345 for DAC based BAVault. ChaffGen algorithm counts the number of legitimate points in each subarea and added random points to each subarea when possible, taking into account the total vault size |V|. The KS-test gives average confidence value for the uniformity of Touchalytics and DAC based BAVault as 0.69 and 0.66, respectively. The average confidence values of KS-test for uniformity of X-components of the two vaults are 0.89 and 0.78, respectively.

Recovering legitimate points. The CGen algorithm of the BAVault outputs a set  $C \subset V_A$  that has  $\hat{t} \leq t$  legitimate points out of t recovered points. The value of  $\hat{t}$  depends on the unlocking claim. In our experiments, we added 100-300

<sup>&</sup>lt;sup>5</sup> In Touchalytics there are around 3.70% of  $a_i$  that are out of the range [0, 65535] and in DAC it is only 0.32%. This rounding slightly affects BAVault correctness.

	Touchalytics		DAC	
FAR		0.0%		0.0%- $2.56%$
FRR	degree of $f(x)$ : $k = 12-13$	0.0%- $2.43%$	degree of $f(x)$ : $k = 28-30$	3.89%-4.65%
Size of m (bits)		192-208		448-480
$f_{cand}(x)(CRC)$	h = 12-13	$2^{54} - 2^{58}$	h = 20-30	$2^{101} - 2^{110}$
Spurious polynomials		$2^{20}$ - $2^{26}$		$2^{41} - 2^{56}$

Table 1: Both vaults ensure sufficient correctness and security. For its higher number of features, DAC based BAVault allows larger secret size than Touchalytics based BAVault.

chaff points to each vault. This number can be increased at the cost of increased encoding and decoding time. Figure 2 is the recovered legitimate points in a Boxplot for both valid and invalid claims. The valid and invalid claims can recover 15-22 and 0-3 (Touchalytics) and 33-41 and 7-20 (DAC), legitimate points. A valid user may not be able to recover all legitimate points because of the variability of the user's behavior, and an attacker may be able to recover some of the legitimate points of a target vault by using attacker's profile and public data **R**. The Box-plots show that the gap between the first quartile corresponding to the valid claims and the third quartile corresponding to the invalid claims is large and both BAVaults work correctly. The gap increases with the number of chaff points.

**BAVault correctness and security.** Table 1 summarizes correctness and security of the two BAVaults. The values are inline with existing fuzzy vault systems. The degree of the polynomials in Touchalytics and DAC based BAVaults are 12-13, and 28-30 respectively, resulting in FAR and FRR to be 0.0% and 2.43%, and 2.56% and 4.65%, respectively. The secret sizes in the two cases are 192-208 bits, and 448-480 bits, respectively. For a valid polynomial that goes through t or k+1 valid vault points, the brute force attacker will need to check  $2^{20}$ - $2^{26}$  and  $2^{41}$ - $2^{56}$  spurious polynomials, or  $2^{54}$ - $2^{58}$  and  $2^{101}$ - $2^{110}$  candidate polynomials in both BAVaults, respectively.

Multi-vault security. Two vaults of a user will have two different vault point sets. To investigate possible residual relation between the two vaults that share true features, we used a modification of CGen algorithm which takes  $V_A^i$  and  $V_A^j$  and matches each X-element of the first set against all X-elements of the second set, and returns a subset C that has the highest total confidence value. This recovers only 3.0% and 7.0% legitimate points in Touchalytics and DAC based BAVault, respectively.

Protection against impersonation attack. We considered a pair of profiles  $\mathbf{X}_i$  and  $\mathbf{X}_j$ , that have 5.0%-16.0% overlapping features (e.g. from a mimicry attack). We then used  $\mathbf{X}_i$  to construct a BAVaultand used  $\mathbf{X}_j$  to recover the legitimate points from the vault. This can recover around 2.0%-9.0% more legitimate points compared to an invalid claim. This is, however, not sufficient to open the vault.

#### 6 Concluding Remarks

BAVault offers significant advantages over biometric-based fuzzy vaults. We outlined challenges of implementing an efficient and secure BAVault, proposed a

design that addresses these challenges, and validated our design analytically and experimentally. Our work can be extended to use higher-order statistics for representing features. Another direction is to employ ranked assignment problem to use the top t highest ranking sets to improve reliability.

## References

- Achlioptas, D.: Database-friendly random projections: Johnson-lindenstrauss with binary coins. JCSS 66(4), 671–687 (2003)
- 2. Akgül, M.: The linear assignment problem. In: Combinatorial optimization, pp. 85–122. Springer (1992)
- 3. Alimomeni, M., et al.: How to prevent to delegate authentication. In: Proc. of the SecureComm'15. pp. 477–499. Springer (2015)
- 4. Brown, M.B.: A method for combining non-independent, one-sided tests of significance. Biometrics pp. 987–992 (1975)
- 5. Chang, E.C., et al.: Finding the original point set hidden among chaff. In: Proc. of the ASIACCS'06. pp. 182–188. ACM (2006)
- Clancy, T.C., et al.: Secure smartcardbased fingerprint authentication. In: Proc. of the ACM SIGMM WBMA'03. pp. 45–52. ACM (2003)
- 7. Crump, M.J., et al.: Evaluating amazon's mechanical turk as a tool for experimental behavioral research. PloS one 8(3), e57410 (2013)
- 8. Frank, M., et al.: Touchalytics: On the applicability of touchscreen input as a behavioral biometric for continuous authentication. IEEE Trans. Inf. Forensics Secur 8(1), 136–148 (2013)
- 9. Hahs-Vaughn, D.L., et al.: Statistical concepts: A second course. Routledge (2013)
- Islam, M.M., et al.: Poster: a behavioural authentication system for mobile users.
   In: Proc. of the ACM CCS'16. pp. 1742–1744. ACM (2016)
- Jr, M., et al.: The kolmogorov-smirnov test for goodness of fit. JASA 46(253), 68–78 (Mar 1951)
- Juels, A., et al.: A fuzzy vault scheme. Designs, Codes and Cryptography 38(2), 237–257 (2006)
- Kaur, M., et al.: Fuzzy vault template protection for multimodal biometric system.
   In: Proc. of the ICCCA'17. pp. 1131–1135. IEEE (2017)
- 14. Lee, Y.J., et al.: Biometric key binding: Fuzzy vault based on iris images. In: Proc. of the ICB'07. pp. 800–808. Springer (2007)
- 15. Li, C., et al.: A security-enhanced alignment-free fuzzy vault-based fingerprint cryptosystem using pair-polar minutiae structures. IEEE Trans. Inf. Forensics Secur 11(3), 543–555 (2015)
- 16. Mankiewicz, R.: The story of mathematics. Cassell (2000)
- 17. Nandakumar, K., et al.: Fingerprint-based fuzzy vault: Implementation and performance. IEEE TIFS **2**(4), 744–757 (2007)
- 18. Salowey, J.A., et al.: TLS 1.3. https://www.ietf.org/blog/tls13/ (August 10, 2018), [Online; accessed 22-April-2019]
- 19. Scheirer, W.J., et al.: Cracking fuzzy vaults and biometric encryption. In: Biometrics Symposium'07. pp. 1–6. IEEE (2007)
- 20. Taheri, S., et al.: Privacy-enhanced profile-based authentication using sparse random projection. In: Proc. of the IFIP SEC'17. pp. 474–490. Springer (2017)
- 21. Uludag, U., et al.: Fuzzy vault for fingerprints. In: Proc. of the AVBPA'05. pp. 310–319. Springer (2005)

- 22. Uludag, U., et al.: Securing fingerprint template: Fuzzy vault with helper data. In: Proc. of the CVPRW'06. pp. 163–163. IEEE (2006)
- 23. Vempala, S.S.: The random projection method, vol. 65. American Mathematical Soc. (2005)
- 24. Wu, L., et al.: A face based fuzzy vault scheme for secure online authentication. In: Proc. of the ISDPE'10. pp. 45–49. IEEE (2010)
- 25. Yampolskiy, R.V.: Mimicry attack on strategy-based behavioral biometric. In: Proc. of the ITNG'08. pp. 916–921. IEEE (2008)

# Appendix

# **Algorithm 1** : $V_A \leftarrow \mathbf{VLock}(\mathbf{X}, m)$

- 1: Construct a polynomial. For a secret message m, appends CRC to m to obtain  $m' = [m_0, m_1, \cdots, m_k] \in \mathbb{F}_q^{k+1}$ ; define  $f(x) = \sum_{i=0}^k m_i x^i$ . 2: Profile projection. Use RP to transform  $\mathbf{X} \in \mathbb{R}^{n \times d}$  to  $\mathbf{X}' \in \mathbb{R}^{n \times t}$   $(t \leq d)$ . The
- random seed that is used to generate  $\mathbf{R}$  is the helper data (aux).
- 3: Locking set generation. Each feature  $F_i \subset \mathbf{X}'$  will be represented by its mean and variance,  $(\mu_i, \sigma_i^2)$ , and encoded to  $a_i \in \mathbb{F}_q$  to form a set  $A = \{a_i\}_{i=1}^t$ .
- 4: Polynomial evaluation. The polynomial f(x) is evaluated on the elements of A to obtain the set of legitimate points  $L = \{(a_i, f(a_i)) \in \mathbb{F}_q^2\}_{i=1}^t$ .
- 5: Chaff point generation. Generate  $Ch = \{(a_i, \bar{a}_i) \in \mathbb{F}_q^2, i = 1, \dots, r t, \bar{a}_i \neq f(a_i)\}$ by using ChaffGen algorithm, taking into account t points in L, and polynomial f(x). Chaff points must satisfy the required properties.
- 6: The vault. Permute the elements of  $V_A = L \cup Ch$  to obtain  $V_A$ .

### **Algorithm 2**: $\{m, \bot\} \leftarrow \text{VUNLock}(V_A, \mathbf{Y})$

- 1: Claim projection. The claim Y will be transformed to Y', using R that can be reconstructed using aux.
- 2: Unlocking set generation. Each sample set  $F'_j \in \mathbf{Y}'$  will be summarized to a pair  $b_j = (\mu_j, \sigma_j^2) \in \mathbb{R}^2$ ; the set of t pairs will form the set  $B = \{b_j\}_{j=1}^t$ .
- 3: Recovering the legitimate points. The soft-decision decoding algorithm CGen recovers the legitimate points from  $V_A$ . The algorithm  $\mathtt{CGen}(V_A, B)$  has two steps: Step 1: FMatch uses  $Sim^{MV}(.,.)$  for each pair of elements of B and  $V_A$ ; Step 2: SMatch uses an optimization algorithm to find the "best" matching subset  $C \subset V_A$ .
- 4: Recover the secret. A candidate polynomial  $f_{cand}(x) = \sum_{i=0}^k m_i^* x^i$  of degree k is constructed from k+1 points of C. If the coefficients of  $f_{cand}(x)$  do not satisfy the CRC,  $f_{cand}(x)$  is rejected, and a new set is chosen. The process will be repeated until m is found, or  $\perp$  is outputted, indicating no polynomial was found.

## **Algorithm 3**: $V_A \leftarrow \texttt{ChaffGen}(\mathbb{F}_q, L, r)$

```
INPUT/OUTPUT:
                                                                    11: for each k \leq r - |L| do
     \mathbb{F}_q^2: Vault space
                                                                                                    \triangleright for each chaff point
     L: Legitimate points set
                                                                    12:
                                                                                pick a \nu_i based on w(\nu_i)
     r: Total vault points
                                                                                choose a_i for \nu_i from X-axis of V_A
                                                                    13:
                                                                                  where \forall b_i \in V_A, \operatorname{Sim}^{MV}(a_i, b_i) = 0
     V_A: A set of r points.
                                                                                \triangleright X-component of the chaff point
 1: Divide \mathbb{F}_q^2 in \nu^2 subareas
                                                                    14:
                                                                                choose \bar{a}_i for \nu_i from Y-axis of V_A
 2: |\nu_{max}| = \lceil \frac{r}{\nu^2} \rceil
                                                                                         where \bar{a}_i \neq f(a_i)

→ max allowable-points in a subarea

                                                                                 \triangleright Y-component of the chaff point
 3: for each \nu_i do
                                                                    15:
                                                                                Ch \leftarrow \{(a_i, \bar{a}_i)\}
           |\nu_i| \leftarrow \text{number of } (a_i, f(a_i)) \in L
 4:
                                                                                                \triangleright add chaff point in Ch
           if |\nu_i| < |\nu_{max}| then
 5:
                                                                                Update V_A \leftarrow L \cup Ch
                                                                    16:
                w(\nu_i) = \left[\frac{1}{\nu^2} \left(1 - \frac{|\nu_i|}{|\nu_{max}|}\right)\right]
> calculate the weight
 6:
                                                                                |\nu_i| \leftarrow |\nu_i| + 1
                                                                    17:
                                                                                w(\nu_i) = \left[\frac{1}{\nu^2} \left(1 - \frac{|\nu_i|}{|\nu_{max}|}\right)\right]
\triangleright \text{ update weight}
                                                                    18:
 7:
           else
 8:
                w(\nu_i) = 0
                                                                    19: end for
 9:
           end if
                                                                    20: return V_A
10: end for
```

#### **Algorithm 4**: $C \leftarrow \mathtt{CGen}(V_A, B)$

```
\begin{aligned} \sigma_i^2 \in a_i \text{ and } \sigma_j^2 \in b_j \\ p_{i,j} \leftarrow \texttt{FMethod}(p_{i,j}^m, p_{i,j}^v) \end{aligned}
INPUT/ OUTPUT:
V_A = \{(a_1, a_1^*), ..., (a_r, a_r^*)\}
                                                                    16:
                                                                                     \mathtt{ConF}[i,j] \leftarrow p_{i,j}
B = \{b_1, b_2, \cdots, b_t\}
                                                                    17:
C \subset V_A: t pairs of points
                                                                    18:
                                                                               end for
                                                                    19: end for
 1: ConF = FMatch(V_A, B)
                                                                    20: return ConF
 2: \Phi = SMatch(ConF)
                                                                          //Pseudocode of SMatch
 3: for each i \le r do
                                                                    21: add r - t pseudo points
          for each j \leq t do
 4:
                                                                          \hat{B} = \{b_1, b_2, \cdots, b_t, \hat{b}_{t+1}, \cdots, \hat{b}_r\}
                if \Phi[i,j] = 1 then
 5:
                                                                    22: for each i \leq r do
                     C \leftarrow (a_i, a_i^*)
 6:
                                                                    23:
                                                                               for each j \leq r do
                end if
 7:
                                                                    24:
                                                                                    if j > t then
           end for
 8:
                                                                    25:
                                                                                     \bar{\texttt{ConF}}[i,j] \leftarrow 0
 9: end for
                                                                    26:
                                                                                     else
10: return C
                                                                    27:
                                                                               \bar{\mathtt{ConF}}[i,j] \leftarrow \mathtt{ConF}[i,j]
      //Pseudocode of FMatch
                                                                    28:
                                                                                    end if
11: move \forall a_i \in \mathbb{F}_q to a_i = (\mu_i, \sigma_i^2) \in \mathbb{R}^2
                                                                    29:
                                                                               end for
12: for each a_i \in V_A do
                                                                    30: end for
13:
           for each b_i \in B do
                                                                    31: \Phi \leftarrow \text{LAP}(\bar{\text{ConF}})
                p_{i,j}^m \leftarrow \mathtt{tTest}(\mu_i, \mu_j);
14:
                                                                                ▷ assign 1 for optimal subset or 0
                       \mu_i \in a_i \text{ and } \mu_j \in b_j
                                                                    32: return \Phi
                p_{i,j}^v \leftarrow \mathtt{fTest}(\sigma_i^2, \sigma_j^2);
15:
```