

A block minimum residual norm subspace solver for sequences of multiple left and right-hand side linear systems

Luc Giraud, Yan-Fei Jing, Yanfei Xiang

► To cite this version:

Luc Giraud, Yan-Fei Jing, Yanfei Xiang. A block minimum residual norm subspace solver for sequences of multiple left and right-hand side linear systems. [Research Report] RR-9393, Inria Bordeaux Sud-Ouest. 2021, pp.52. hal-03146213v1

HAL Id: hal-03146213 https://inria.hal.science/hal-03146213v1

Submitted on 19 Feb 2021 (v1), last revised 12 Oct 2021 (v3)

HAL is a multi-disciplinary open access archive for the deposit and dissemination of scientific research documents, whether they are published or not. The documents may come from teaching and research institutions in France or abroad, or from public or private research centers.

L'archive ouverte pluridisciplinaire **HAL**, est destinée au dépôt et à la diffusion de documents scientifiques de niveau recherche, publiés ou non, émanant des établissements d'enseignement et de recherche français ou étrangers, des laboratoires publics ou privés.

A block minimum residual norm subspace solver for sequences of multiple left and right-hand side linear systems

L. Giraud, Y.-F. Jing, Y.-F. Xiang

RESEARCH REPORT N° 9393 February 2021 Project-Teams HiePACS



A block minimum residual norm subspace solver for sequences of multiple left and right-hand side linear systems

L. Giraud*, Y.-F. Jing[†], Y.-F. Xiang^{* ‡}

Project-Teams HiePACS

Research Report n° 9393 — February 2021 — 56 pages

Abstract: We are concerned with the iterative solution of linear systems with multiple right-hand sides available one group after another, including the case where there are massive number (like tens of thousands) of right-hand sides associated with a single matrix so that all of them cannot be solved at once but rather need to be split into chunks of possible variable sizes. For such sequences of linear systems with multiple left and right-hand sides, we develop a new recycling block generalized conjugate residual method with inner orthogonalization and inexact breakdown (IB-BGCRO-DR), which glues subspace recycling technique in GCRO-DR [SIAM J. Sci. Comput., 28(5) (2006), pp. 1651–1674] and inexact breakdown mechanism in IB-BGMRES [Linear Algebra Appl., 419 (2006), pp. 265–285] to guarantee this new algorithm could reuse spectral information for subsequent cycles as well as for the remaining linear systems to be solved. Related variant IB-BFGCRO-DR that suits for flexible preconditioning is devised to cope with constraints on some applications while also enabling mixed-precision calculation, which provides advantages in speed and memory usage over double precision as well as in perspective of emerging computing units such as the GPUs.

Key-words: Block subspace methods, augmentation, deflation, subspace recycling, Block-GMRES, inexact block rank deficiency.

* Inria, France

[†] School of Mathematical Sciences/Institute of Computational Science, University of Electronic Science and Technology of China, Chengdu, Sichuan, 611731, P. R. China

[‡] Cerfacs, France

RESEARCH CENTRE BORDEAUX – SUD-OUEST

200 avenue de la Vieille Tour 33405 Talence Cedex

Une méthode bloc de sous-espace minimisant la norme des résidus pour des séquence de systèmes linéaires

Résumé : Nous nous intéressons à la solution itérative de systèmes linéaires avec plusieurs secondmembres disponibles un groupe après l'autre, y compris le cas où il y a un nombre massif (comme des dizaines de milliers) de second-membres associés à une seule matrice de sorte que tous ne peuvent pas être résolus en une fois mais doivent plutôt être divisés en morceaux de tailles variables possibles. Pour de telles séquences de systèmes linéaires à matrices et second-membres multiples, nous développons une nouvelle méthode de recyclage des résidus conjugués généralisés par blocs avec orthogonalisation interne et convergence partielle (IB-BGCRO-DR), qui exploite technique de recyclage subspatial dans GCRO-DR [SIAM J. Sci. Comput., 28(5) (2006), pp. 1651-1674] mécanisme de convergence partielle dans IB-BGMRES [Algèbre linéaire, 419 (2006), pp. 265-285] pour garantir que ce nouvel algorithme pourrait réutiliser les informations spectrales pour les cycles suivants ainsi que pour les systèmes linéaires restants à résoudre. La variante connexe IB-BFGCRO-DR qui convient au préconditionnement flexible est conçue pour faire face aux contraintes de certaines applications tout en permettant un calcul de précision mixte, ce qui présente des avantages en termes de vitesse et d'utilisation de la mémoire par rapport à la double précision ainsi que dans la perspective des unités de calcul émergentes telles que les GPU. En outre, nous discutons également des choix possibles lors de la construction d'un sous-espace de recyclage ainsi que de la manière d'exploiter le mécanisme de convergence partielle pour réaliser la flexibilité des politiques d'expansion de l'espace de recherche et surveiller les seuils de convergence individuels pour chaque second-membre. Comme effet secondaire, on peut également illustrer le fait que cette méthode peut être appliquée au cas des matrices constantes ou variant lentement. Enfin, nous démontrons les avantages numériques et informatiques de la combinaison de ces idées dans de tels algorithmes sur un ensemble d'exemples académiques simples.

Mots-clés : Méthode bloc de sous-espace, augmentation, déflation, recyclage de sous-espace, block-GMRES, convergence partielle.

Contents

1	Introduction	4
2	Block GCRO-DR with inexact breakdown	5
	2.1 Block GCRO	5
	2.2 Block GCRO with inexact breakdowns	7
	2.3 Subspace recycling policies	10
	2.4 A variant suited for flexible preconditioning	13
3	Additional numerical features to complement the inexact breakdown	15
	3.1 Subspace expansion policies	15
	3.2 Monitoring individual convergence thresholds	15
	3.3 Remarks on some computational and algorithmic aspects	16
4	Numerical experiments	16
Ξ.	4.1 Ritz versus harmonic Ritz subspace recycling policies	17
	4.2 Comparison with IB-BGMRES-DR	17
	4.3 Convergence analysis with different target accuracies	19
	4.5 Convergence analysis with different target accuracies 4.4 Subspace expansion policies	20
	4.4 Subspace expansion policies	20 21
	4.5 Solution with individual convergence thresholds	21 21
	4.0 Behavior on sequences of slowry varying left-hand sides problems	21 22
	4.7 A variant suited for hexible preconditioning	22
5	Concluding remarks	25
A	Other two alternatives to compute the approximate eigen-information	26
B	Proof of Proposition 3	29
С	IB-BFGMRES-DR: Block flexible GMRES with inexact breakdowns and deflated restarting	31
	C.1 Block flexible Arnoldi with inexact breakdowns	31
	C.2 Harmonic Ritz vectors and residuals	33
	C.3 Flexible block GMRES with inexact breakdowns at restart	34
		-
D	Block Arnoldi with inexact breakdown detection after the initial residuals	37
E	The SVD decomposition of the residual block involved and the solution of the least-squares problem solution	39
F	Inexact breakdown detection in the initial residuals R_1	40
G	IBa-BGCRO-DR without IB in the initial residuals R_1 for constant left-hand side and massive number of right-hand sides	44
H	IBa-BGCRO-DR without IB in the initial residuals R_1 for slowly-changing left-hand sides and massive number of right-hand sides	47
Ι	IB-BGCRO-DR with inexact breakdown detection in the initial residuals R_1 for constant left-hand side and massive number of right-hand sides	49

J	IB-BGCRO-DR with inexact breakdown detection in the initial residuals R_1 for slowly- changing left-hand side and massive number of right-hand sides	51
K	Numerical results for various target accuracy	53
L	Numerical results for IB-BGMRES-DR-CB	55
M	Numerical results for IB-BGMRES-DR-VA	56

1 Introduction

We consider the solution of a long sequence of slowly-changing families of general linear systems of the form:

$$A^{(\ell)}X^{(\ell)} = B^{(\ell)}, \quad \ell = 1, 2, \dots,$$
(1)

where, associated with the ℓ^{th} family, $A^{(\ell)} \in \mathbb{C}^{n \times n}$ is a slowly-changing square nonsingular matrix of large dimension n along the family index ℓ , $B^{(\ell)} = [b^{(\ell,1)}, b^{(\ell,2)}, \dots, b^{(\ell,p^{(\ell)})}] \in \mathbb{C}^{n \times p^{(\ell)}}$ are simultaneously given right-hand sides of full rank with $p^{(\ell)} \ll n$, and $X^{(\ell)} = [x^{(\ell,1)}, x^{(\ell,2)}, \dots, x^{(\ell,p^{(\ell)})}] \in \mathbb{C}^{n \times p^{(\ell)}}$ are the solutions to be computed. Both the coefficient matrix $A^{(\ell)}$ and right-hand sides $B^{(\ell)}$ change from one family to the next, and the families of linear systems are typically available in sequence.

Many large scientific and industrial applications warrant the solution of such a sequence of families of linear systems, to name a few, such as full waveform inversion problems [?, ?], frequency response functions computation of a vibrating system over a given frequency range in engineering applications including structural dynamics and acoustics [?], parameter estimation involving parameter-dependent partial differential equations with multiple right-hand sides under realistic settings of Marine acquisition with different sources and receivers both moving [?], parametric macro-modeling problems of micro-electro-mechanical systems with the parametric model order reduction technique [?], electromagnetic wave propagation problems with the model reduction approach consisting of a multipoint Galerkin asymptotic waveform evaluation to automate the fast frequency sweep process [?], computations for diffuse optical tomographic imaging with multiple sources [?], Google PageRank model problems with multiple damping factors and multiple personalization vectors [?], electromagnetic scattering problems [?,?], various source locations in seismic, parametric studies in general, and some other related time-dependent nonlinear inverse problems [?]. Specifically, large sparse complex non-Hermitian and nonsymmetric linear systems with thousands of right-hand sides are required to be solved when multiple wave sources are used in the solution of the acoustic full waveform inversion problem in geophysics associated with the phenomena of wave propagation through a heterogeneous model simulating the subsurface of Earth [?]. We refer to [?,?,?,?,?,?,?] for more applications.

When solving sequences of linear systems as (1), attractive approaches are those that can exploit information generated during the solution of a given system to accelerate the convergence for the next ones. Deflated restarting is implementing a similar idea between the cycles in the generalized minimum residual norm method (GMRES) [?, ?, ?]; it is realized by using a deflation subspace containing a few approximate eigenvectors deemed to hamper the convergence of the Krylov subspace [?,?,?] methods. Another alternative technique is the subspace recycling proposed in the GCRO-DR [?] method, which is a combination of GMRES-DR [?] and GCRO [?] since it reuses the target approximated eigenvectors associated with deflated restarting technique in GMRES-DR within the GCRO framework. This latter method can reuse information accumulated in previous cycles as well as that accumulated in solving previous families. Given the multiple right-hand sides of (1) are simultaneously available, block Krylov subspace methods are often considered as the suitable candidates for their capability of sharing search subspaces that can be generated using BLAS3-like implementation [?]. A common issue in block Krylov subspace methods is the rank deficiency that might appear when expanding the residual spaces, which is caused by the convergence of individual or linear combination of solution vectors. Such rank deficiency problem could lead the block Arnoldi process to breakdown before the solution for all the right-hand sides are found. Although deflating the directions associated with almost converged solutions might appear as a natural way to deal with such issue, this often leads to eventually slowing down the convergence [?]. For the sake of balancing robustness and convergence rate, Robbé and Sadkane proposed an inexact breakdown detecting mechanism for the block GMRES algorithm (denoted by IB-BGMRES) [?], which could keep and reintroduce directions associated with the almost converged parts in next iterations if necessary. We refer to [?,?,?] for relevant works on inexact breakdown detection, as well as to [?,?,?,?,?]

for related variants of block Krylov subspace methods for solving linear systems with multiple right-hand sides.

The contribution of this paper is to combine subspace recycling techniques of GCRO-DR [?] with the inexact breakdown mechanism of IB-BGMRES [?] to develop a new recycling block GCRO-DR variant with inexact breakdown detection. The remainder of this paper is organized as follows. We first recall the governing ideas of the minimum norm residual block Krylov subspace methods in Section 2. We also briefly discuss the inexact breakdown mechanism developed by Robbé and Sadkane [?]. Those two ingredients are exploited to develop the new algorithm IB-BGCRO-DR and its flexible preconditioning variant referred to as IB-BFGCRO-DR discussed in Section 2.4. Some additional numerical features to combine numerical and computation efficiency in the subspace expansion policy are discussed in Section 3. We also describe in this section how the subspace expansion can be adapted to accommodate different individual thresholds for each right-hand side. In Section 4 we show the benefit of combining the ideas mentioned above on a set of simple academic examples with both constant and slowly varying successive linear systems with multiple right-hand sides and finally make some concluding remarks in Section 5.

The symbol $||\cdot||_q$ denotes the Euclidean norm when q = 2 and the Frobenius norm when q = F. The superscript H denotes the transpose conjugate of a vector or a matrix, and the superscript \dagger refers to the Moore-Penrose inverse. For convenience of the algorithm illustration and presentation, some MATLAB notation is used. A subscript j for a scalar or a matrix is used to indicate that the scalar or the matrix is obtained at iteration j. A matrix $C \in \mathbb{C}^{k \times \ell}$ consisting of k rows and ℓ columns sometimes is denoted as $C_{k \times \ell}$ explicitly. The identity and null matrices of dimension k are denoted respectively by I_k and 0_k or just I and 0 when the dimension is evident from the context. If $C \in \mathbb{C}^{k \times \ell}$, the singular values of C are denoted by $\sigma_1(C) \ge \ldots \ge \sigma_{\min(k,\ell)}(C)$ in descent order. A positive integer m represents the maximal dimension of the underlying block approximation subspace in each cycle.

2 Block GCRO-DR with inexact breakdown

In this section, we first recall the subspace recycling techniques existing in minimum residual Krylov methods GCRO [?] and GCRO-DR [?]. For the sake of simplicity of exposure, the block formulation of GCRO-DR (BGCRO-DR) [?,?,?] is presented straightforwardly. Then, in the context of the block methods, the driving ideas of inexact breakdown mechanism as well as the corresponding block Arnoldi-like recurrence formula developed by Robbé and Sadkane [?] are discussed for handing the partial convergence of the solution vectors that might lead to rank deficiency.

For simplicity and notational convenience, we drop in the rest of this paper the superscript $^{(\ell)}$ in $B^{(\ell)}$ and $X^{(\ell)}$ when considering to solve the current ℓ^{th} family of linear systems in the entire sequence of families. We indicate the superscript for a family order explicitly when necessary. That is, suppose that the current ℓ^{th} family of linear systems to be solved is

$$AX = B, (2)$$

where, $A \in \mathbb{C}^{n \times n}$ is the current square nonsingular matrix of dimension $n, B = [b^{(1)}, b^{(2)}, \dots, b^{(p)}] \in \mathbb{C}^{n \times p}$ are the simultaneously given right-hand sides and $X = [x^{(1)}, x^{(2)}, \dots, x^{(p)}] \in \mathbb{C}^{n \times p}$ are the solutions to be computed.

2.1 Block GCRO

The background of GCRO [?], a nested GMRES [?,?] method based on GCR, is briefly reviewed first in the case of a single right-hand side and then extended to the block case. As described in [?], the GCRO

6

method relies on a given full-rank matrix $U_k \in \mathbb{C}^{n \times k}$, and a matrix C_k as the image of U_k with respect to the general matrix A satisfying the relations

$$AU_k = C_k, \tag{3}$$

$$C_k^H C_k = I_k. (4)$$

For the solution of a single right-hand side linear system Ax = b and a given initial guess x_0 , the governing idea is to first define $x_1 \in x_0 + \text{Range}(U_k)$ that minimizes the residual norm. From x_1 and its associated residual r_1 , Arnoldi iterations are performed to enlarge the nested orthonormal basis of the residual spaces. The vector

$$x_1 = \operatorname*{argmin}_{x \in x_0 + \operatorname{Range}(U_k)} ||b - Ax||_2$$

is defined by

$$x_1 = x_0 + U_k C_k^H r_0$$
, and $r_1 = (I - C_k C_k^H) r_0$ so that $r_1 \in C_k^{\perp}$.

Starting from the unitary vector $v_1 = r_1/||r_1||_2$, the Arnoldi procedure enables us to form an orthonormal basis $V_m = [v_1, ..., v_m]$ of the Krylov space $\mathcal{K}_m((I - C_k C_k^H)A, v_1) = \operatorname{span}(v_1, (I - C_k C_k^H)Av_1, ..., ((I - C_k C_k^H)A)^{m-1}v_1)$ that can be written in the matrix form as

$$(I - C_k C_k^H) A V_m = V_{m+1} \underline{H}_m.$$
(5)

Combining (3) and (5) in a matrix form allows us to write a relation very similar to an Arnoldi equality that reads

$$\widehat{AW}_m = \widehat{V}_{m+1}\underline{G}_m,\tag{6}$$

where $\widehat{W}_m = [U_k, V_m], \widehat{V}_{m+1} = [C_k, V_{m+1}] \text{ and } \underline{G}_m = \begin{bmatrix} I_k & B_m \\ 0_{(m+1) \times k} & \underline{H}_m \end{bmatrix}$ with $\widehat{V}_{m+1}^H \widehat{V}_{m+1} = [C_k, V_m]$

 I_{m+1} and $B_m = C_k^H A V_m$. The minimum residual norm solution in the affine space $x_1 + \text{Range}(\widehat{W}_m)$ can be written as $x_m = x_1 + \widehat{W}_m y_m$ where

$$y_m = \operatorname*{argmin}_{y \in \mathbb{C}^{m+k}} \|c - \underline{G}_m y\|$$

and $c = \hat{V}_{m+1}^H r_1 = (0_k, ||r_1||_2, 0_{m-k})^T$ are the components of the residual associated with x_1 in the residual space \hat{V}_{m+1} .

GCRO and GMRES, both belong to the family of residual norm minimization approach and rely on an orthonormal basis of the residual space. In addition to sharing the Arnoldi procedure to form part or all this basis, they do also share the property of "happy breakdown"; that is, if the search space cannot be enlarged because the new direction computed by the Arnoldi process is the null vector, then the solution is exactly found in the search space. This sharing of features does extend to the block context for the solution of linear system with multiple right-hand sides; in particular the inexact breakdown principle introduced in [?] in the context of block GMRES can be accommodated to block GCRO as discussed in the sequel. The purpose of the inexact breakdown mechanism is to handle in an elegant and effective way the loss of numerical rank of the search space basis, that turns out to be also a way to monitor the search space extension according to the final target accuracy.

The straightforward extension of the GCRO method in the block context can be briefly described. For ease of reading, we change the calligraphy of the notation but keep the same letters to denote the block counterpart of the quantities involved in the method. Starting from the block initial guess $X_0 = [x_0^{(1)}, x_0^{(2)}, \dots, x_0^{(p)}] \in \mathbb{C}^{n \times p}$ and associated initial residual $R_0 = B - AX_0$ one can define

$$X_1 = \operatorname*{argmin}_{X \in X_0 + \operatorname{Range}(U_k)} ||B - AX||_F$$

given by

$$X_1 = X_0 + U_k C_k^H R_0$$
, and $R_1 = (I - C_k C_k^H) R_0$ so that $R_1 \in C_k^{\perp}$. (7)

For the sake of simplicity of exposure, we first assume that R_1 is of full rank and denote $R_1 = \mathbb{V}_1 \Lambda_1$ as its reduced QR-factorization. The orthonormal block \mathbb{V}_1 is then used to build the search space via msteps of block Arnoldi procedure depicted in Algorithm 1 to generate $\mathscr{V}_m = [\mathbb{V}_1, ..., \mathbb{V}_m]$ whose columns form an orthonormal basis of $\mathcal{K}_m((I - C_k C_k^H)A, \mathbb{V}_1) = \bigoplus_{t=1}^p \mathcal{K}_m((I - C_k C_k^H)A, v_1^{(t)})$. The block Arnoldi procedure leads to the matrix equality

$$(I - C_k C_k^H) A \mathscr{V}_m = \mathscr{V}_{m+1} \underline{\mathscr{H}}_m \tag{8}$$

where \mathscr{H}_m is a block Hessenberg matrix with (i, j) block defined by $H_{i,j}$. Similarly to the single

Algorithm 1 Block Arnoldi procedure with deflation of the C_k space

1: Given a nonsingular coefficient matrix $A \in \mathbb{C}^{n \times n}$, choose a unitary matrix \mathbb{V}_1 of size $n \times p$ 2: for j = 1, 2, ..., m do 3: Compute $\mathbb{W}_j = (I - C_k C_k^H) A \mathbb{V}_j$ 4: for i = 1, 2, ..., j do 5: $H_{i,j} = \mathbb{V}_i^H \mathbb{W}_j$ 6: $\mathbb{W}_j = \mathbb{W}_j - \mathbb{V}_i H_{i,j}$ 7: end for 8: $\mathbb{W}_j = \mathbb{V}_{j+1} H_{j+1,j}$ (reduced *QR*-factorization) 9: end for

right-hand side case, (3) and (8) can be gathered in a matrix form

$$A\widetilde{\mathscr{W}}_{m} = \widetilde{\mathscr{V}}_{m+1}\underline{\mathscr{G}}_{m},\tag{9}$$

where $\widehat{\mathscr{W}}_m = [U_k, \mathscr{V}_m], \ \widehat{\mathscr{V}}_{m+1} = [C_k, \mathscr{V}_{m+1}] \text{ and } \underline{\mathscr{G}}_m = \begin{bmatrix} I_k & \mathcal{B}_m \\ 0_{(m+1)p \times k} & \underline{\mathscr{H}}_m \end{bmatrix}$ with $\widehat{\mathscr{V}}_{m+1}^H \widehat{\mathscr{V}}_{m+1} = I_{(m+1) \times p}$ and $\mathcal{B}_m = C_k^H A \mathscr{V}_m \in \mathbb{C}^{k \times mp}$ with $mp = m \times p$. The minimum residual norm solution in the affine space $X_1 + \text{Range}(\widehat{W}_m)$ can be written as $X_m = X_1 + \widehat{\mathscr{W}}_m Y_m$ where

$$Y_m = \operatorname*{argmin}_{Y \in \mathbb{C}^{(mp+k) \times p}} \|\mathcal{C} - \underline{\mathcal{G}}_m Y\|_F,$$

and $\mathcal{C} = \mathscr{V}_{m+1}^H R_1 = (0_{k \times p}, \Lambda_1^T, 0_{mp \times p})^T$, the columns of \mathcal{C} are the components of the residual R_1 in the residual space \mathscr{V}_{m+1} .

2.2 Block GCRO with inexact breakdowns

When one solution or a linear combination of the solutions has converged to the target accuracy, the block-Arnoldi procedure implemented to build an orthonormal basis of $\mathcal{K}_j(A, R_0)$ needs to be modified to account for this partial convergence. This partial convergence is characterized by a numerical rank deficiency in the new p directions one attempts to introduce for enlarging the Krylov space. In [?], the authors present an elegant numerical variant that enables the detection of what is referred to as inexact breakdowns. In that approach the directions that have a low contribution to the residual block are discarded from the set of vectors used to expand the search space at the next iteration but these directions are kept and reintroduced in iterations afterwards if necessary. In this section, we try to give an insight and the main equality required to derive the IB-BGMRES algorithm. We refer the reader to the original paper [?]

for a detailed and complete description. For the sake of simplicity of exposure and easy cross-reading, we adopt most of the notations from [?].

Because when an inexact breakdown occurs, not all the space spanned by \mathbb{W}_j is considered to build \mathbb{V}_{j+1} in order to expand the space, a subscript j is added to denote its block number of columns. Let $p_1 = p$ and denote by p_{j+1} the column rank of the block orthonormal basis vector \mathbb{V}_{j+1} . Then $\mathbb{V}_{j+1} \in \mathbb{C}^{n \times p_{j+1}}$, $\mathbb{W}_j \in \mathbb{C}^{n \times p_j}$ and $H_{j+1,j} \in \mathbb{C}^{p_{j+1} \times p_j}$. As a consequence the dimension of the search space $\mathcal{K}_j(A, \mathbb{V}_1)$ considered at the j^{th} iteration is no longer necessarily equal to $j \times p$ but is equal to $n_j = \sum_{i=1}^j p_i$; that is, the sum of the column ranks of $\mathbb{V}'_i s$ $(i = 1, \ldots, j)$. $\mathcal{V}_j = [C_k, \mathbb{V}_1, \ldots, \mathbb{V}_j] \in \mathbb{C}^{n \times (n_j + k)}$ $(\mathcal{V}_{j+1} = [\mathcal{V}_j, \mathbb{V}_{j+1}])$ denotes the orthonormal basis of the residual space.

When no inexact breakdown has occurred $p_{j+1} = p_j = \ldots = p_1 = p$, the range of W_j has always been used to enlarge the search space and we obtain the block relation given by (9). To account for a numerical deficiency in the residual block $R_j = B - AX_j$ in a way that is described later, Robbé and Sadkane [?] proposed to split

$$\mathbb{W}_j = \mathbb{V}_{j+1}H_{j+1,j} + Q_j \tag{10}$$

so that the columns of Q_j and \mathbb{V}_{j+1} are orthogonal to each other and only \mathbb{V}_{j+1} is used to enlarge \mathscr{V}_j to form \mathscr{V}_{j+1} . We can then extend Equation (9) into

$$A\widehat{\mathscr{W}_j} = \widehat{\mathscr{V}_j}\underline{\mathscr{G}}_j + [\mathscr{Q}_{j-1}, \ \mathbb{W}_j], \tag{11}$$

where $Q_{j-1} = [Q_1, \ldots, Q_{j-1}] \in \mathbb{C}^{n \times n_{j-1}}$ accounts for all the abandoned directions. The matrix Q_{j-1} is rank deficient, and it reduces to the zero matrix of $\mathbb{C}^{n \times n_{j-1}}$ as long as no inexact breakdown has occurred.

In order to characterize a minimum norm solution in the space spanned by $\widehat{\mathscr{W}_j}$ using Equation (11) we need to form an orthonormal basis of the space spanned by $[\widehat{\mathscr{V}_j}, \mathcal{Q}_{j-1}, \mathbb{W}_j]$. This is performed by first orthogonalizing \mathcal{Q}_{j-1} against $\widehat{\mathscr{V}_j}$, that is $\widetilde{\mathcal{Q}}_{j-1} = (I - \widehat{\mathscr{V}_j} \widehat{\mathscr{V}_j}^H) \mathcal{Q}_{j-1}$. Because \mathcal{Q}_{j-1} is of low rank so is $\widetilde{\mathcal{Q}}_{j-1}$ that can be written

$$\widetilde{\mathcal{Q}}_{j-1} = P_{j-1}G_{j-1} \text{ with } \begin{cases} P_{j-1} \in \mathbb{C}^{n \times q_j} \text{ has orthonormal columns with } \widehat{\mathscr{V}}_j^H P_{j-1} = 0, \\ G_{j-1} \in \mathbb{C}^{q_j \times n_{j-1}} \text{ is of full rank with } q_j = p - p_j. \end{cases}$$
(12)

Next \mathbb{W}_j , that is already orthogonal to $\widehat{\mathcal{V}}_j$, is made to be orthogonal to P_{j-1} with $\mathbb{W}_j - P_{j-1}E_j$ where $E_j = P_{j-1}^H \mathbb{W}_j$; then one computes $\widetilde{W}_j D_j$ with $\widetilde{W}_j \in \mathbb{C}^{n \times p_j}$ and $D_j \in \mathbb{C}^{p_j \times p_j}$ the reduced QR-factorization of $\mathbb{W}_j - P_{j-1}E_j$. Eventually, the columns of the matrix $[\widehat{\mathcal{V}}_j, P_{j-1}, \widetilde{W}_j]$ form an orthonormal basis of the space spanned by $[\widehat{\mathcal{V}}_j, \mathcal{Q}_{j-1}, \mathbb{W}_j]$.

With this new basis Equation (11) writes

$$A[U_{k}, \mathscr{V}_{j}] = [C_{k}, \mathscr{V}_{j}] \begin{bmatrix} I & \mathcal{B}_{j} \\ 0 & \mathscr{L}_{j} \end{bmatrix} + \begin{bmatrix} 0_{k}, P_{j-1}G_{j-1}, \begin{bmatrix} P_{j-1}, \widetilde{W}_{j} \end{bmatrix} \begin{bmatrix} E_{j} \\ D_{j} \end{bmatrix} \end{bmatrix}$$
$$= \begin{bmatrix} C_{k}, \mathscr{V}_{j}, P_{j-1}, \widetilde{W}_{j} \end{bmatrix} \begin{bmatrix} I_{k} & \mathcal{B}_{j} \\ \mathscr{L}_{j} \\ 0 & G_{j-1} & E_{j} \\ 0 & D_{j} \end{bmatrix},$$
(13)

where $\mathscr{L}_{j} = \begin{bmatrix} H_{1,1} & \cdots & \cdots & H_{1,j} \\ H_{2,1} & \ddots & & & \vdots \\ \mathbb{V}_{3}^{H}Q_{1} & \ddots & \ddots & & & \vdots \\ \vdots & \ddots & \ddots & & \ddots & & \vdots \\ \mathbb{V}_{j}^{H}Q_{1} & \cdots & \mathbb{V}_{j}^{H}Q_{j-2} & H_{j,j-1} & H_{j,j} \end{bmatrix} \in \mathbb{C}^{n_{j} \times n_{j}}$ is no longer upper Hessenberg as

soon as one inexact breakdown occurs, i.e., $\exists \ell, \ Q_{\ell} \neq 0$.

Equation (13) can be written in a more compact form as

$$A\widehat{\mathscr{W}_{j}} = \left[C_{k}, \mathscr{V}_{j}, [P_{j-1}, \widetilde{W}_{j}]\right] \underline{\mathscr{F}}_{j},$$
(14)

so that the least-squares problem to be solved to compute the minimum norm solution associated with the generalized Arnoldi relation (13) becomes

$$Y_{j} = \operatorname*{argmin}_{Y \in \mathbb{C}^{(k+n_{j}) \times p}} \left\| \Lambda_{j} - \underline{\mathscr{F}}_{j} Y \right\|_{F},$$
(15)

with

$$\underline{\mathscr{F}}_{j} = \begin{bmatrix} I_{k} & \mathcal{B}_{j} \\ & \mathscr{L}_{j} \\ 0_{(n_{j}+p)\times k} & G_{j-1} & E_{j} \\ & 0 & D_{j} \end{bmatrix} = \begin{bmatrix} \mathscr{F}_{j} \\ \mathbb{H}_{j} \end{bmatrix} \in \mathbb{C}^{(k+n_{j}+p)\times(k+n_{j})}$$
(16)

and $\Lambda_j = \begin{bmatrix} 0_{k \times p} \\ \Lambda_1 \\ 0_{n_j \times p} \end{bmatrix}$, where $\mathscr{F}_j = \begin{bmatrix} I_k & \mathcal{B}_j \\ 0_{(n_j+p) \times k} & \mathscr{L}_j \end{bmatrix} \in \mathbb{C}^{(k+n_j) \times (k+n_j)}$ and $\mathbb{H}_j = \begin{bmatrix} 0_{p \times k} & G_{j-1} & E_j \\ 0 & D_j \end{bmatrix} \in \mathbb{C}^{p \times (k+n_j)}$.

The numerical mechanism to select \mathbb{V}_{j+1} out of $\left[P_{j-1}, \widetilde{W}_{j}\right]$ follows the same ideas as discussed in [?,?] in the context of block GMRES. The governing idea consists in building an orthonormal basis for the directions that contribute the most to the individual residual norms and make them larger than the target threshold $\epsilon^{(R)}$. Based on the SVD of the coordinate vector of the residual

$$\Lambda_j - \underline{\mathscr{F}}_j Y_j = \mathbb{U}_{1,L} \Sigma_1 \mathbb{U}_{1,R}^H + \mathbb{U}_{2,L} \Sigma_2 \mathbb{U}_{2,R}^H,$$
(17)

where Σ_1 contains the p_{j+1} singular values larger than the prescribed threshold $\epsilon^{(R)}$, they decompose $\mathbb{U}_{1,L} = \begin{pmatrix} \mathbb{U}_1^{(1)} \\ \mathbb{U}_1^{(2)} \end{pmatrix}$ in accordance with $\left[[C_k, \mathscr{V}_j], [P_{j-1}, \widetilde{W}_j] \right]$, that is $\mathbb{U}_1^{(1)} \in \mathbb{C}^{(k+n_j) \times p}$ and $\mathbb{U}_1^{(2)} \in \mathbb{C}^{p \times p}$. Because, the objective is to construct orthonormal basis we consider $[\mathbb{W}_1, \mathbb{W}_2]$ unitary so that $\operatorname{Range}(\mathbb{W}_1) = \operatorname{Range}(\mathbb{U}_1^{(2)})$. The new set of orthonormal candidate vectors to expand the search space

$$\mathbb{V}_{j+1} = \left[P_{j-1}, \widetilde{W}_j\right] \mathbb{W}_1 \tag{18}$$

is the one that contributes the most to the residual norms while

$$P_j = \left[P_{j-1}, \widetilde{W}_j \right] \mathbb{W}_2,$$

is the new set of orthogonal abandoned directions. Through this mechanism, directions that have been abandoned at a given iteration can be reintroduced, if the residual block has a large component along them. Furthermore, this selection strategy ensures that all the solutions have converged when p inexact breakdowns have been detected; we refer to Section 3.2 for the discussion on how $\epsilon^{(R)}$ should be defined to ensure a convergence of all the solutions to a common or individual prescribed backward error. We do not give the details of the calculation and refer to [?] for a complete description, but only state that via this decomposition the main terms that appear in Equation (13) can be computed incrementally.

2.3 Subspace recycling policies

So far, we have not made any specific assumption on the definition of the deflation space U_k except that it has full column rank. In the context of subspace recycling, one key point is to specify what subspace is to be recycled at restart. At the cost of the extra storage of k vectors, block GCRO offers more flexibility than block GMRES in the choice of the recycled space. This extra storage, that enables us to remove the constraints to have the search space included in the residual space, allows us to consider any subspace to be deflated at restart. In particular any of the two classical alternatives, that are Rayleigh-Ritz (RR) or Harmonic-Ritz (HR) approaches, can be considered to compute approximated eigenvectors to define U_k and C_k at restart.

Definition 1. Harmonic Ritz projection.

Consider a subspace \mathcal{W} of \mathbb{C}^n . Given a general nonsingular matrix $B \in \mathbb{C}^{n \times n}$, $\lambda \in \mathbb{C}$ and $y \in \mathcal{W}$, (λ, y) is a harmonic Ritz pair of B with respect to the space \mathcal{W} if and only if

$$By - \lambda y \perp B W$$

or equivalently,

$$\forall w \in \operatorname{Range}(B \mathcal{W}) \quad w^H \left(By - \lambda y \right) = 0.$$

The vector y is a harmonic Ritz vector associated with the harmonic Ritz value λ .

Definition 2. Rayleigh-Ritz projection.

Consider a subspace \mathcal{W} of \mathbb{C}^n . Given a general nonsingular matrix $B \in \mathbb{C}^{n \times n}$, $\lambda \in \mathbb{C}$ and $y \in \mathcal{W}$, (λ, y) is a Rayleigh-Ritz pair of B with respect to the space \mathcal{W} if and only if

$$By - \lambda y \perp W$$

or equivalently,

$$\forall w \in \operatorname{Range}(\mathcal{W}) \quad w^H \left(By - \lambda y \right) = 0.$$

The vector y is a Rayleigh-Ritz vector associated with the Rayleigh Ritz value λ .

Once the maximum size of the space has been reached, we have

$$A\widehat{\mathscr{W}}_{m} = \widehat{\mathscr{V}}_{m+1}\underline{\mathscr{F}}_{m} = \left[C_{k}, \mathscr{V}_{m}, \left[P_{m-1}, \widetilde{W}_{m}\right]\right]\underline{\mathscr{F}}_{m}, \tag{19}$$

$$X_m = X_1 + \mathscr{W}_m Y_m,$$

$$R_m = B - AX_m = \left[C_k, \mathscr{V}_m, [P_{m-1}, \widetilde{W}_m]\right] (\Lambda_m - \underline{\mathscr{F}}_m Y_m),$$
(20)

$$Y_m = \operatorname*{argmin}_{Y \in \mathbb{C}^{(k+n_m) \times p}} \|\Lambda_m - \underline{\mathscr{F}}_m Y\|_F, \quad \Lambda_m = [0_{p \times k}, \Lambda_1^T, 0_{p \times n_m}]^T, \tag{21}$$

a restart procedure has to be implemented to possibly refine the spectral information to be recycled during the next cycle. Based on this equality we have to compute the approximated eigen-information as shown in Proposition 1 and then use it to define U_k^{new} and C_k^{new} as described in Theorem 1.

Proposition 1. At the restart of IB-BGCRO-DR, the update of the deflated subspace for the next cycle relies on the computation of harmonic Ritz vectors $g_i^{(HR)} \in \text{span}(\widehat{\mathscr{W}}_m)$, or Rayleigh Ritz vectors $g_i^{(RR)} \in \text{span}(\widehat{\mathscr{W}}_m)$, of A with respect to $\widehat{\mathscr{W}}_m = [U_k \quad \mathscr{V}_m] \in \mathbb{C}^{n \times (k+n_m)}$.

• The harmonic Ritz pairs $(\theta_i, \widehat{\mathscr{W}}_m g_i^{(HR)})$ to be possibly used for the next restart satisfy

$$\underline{\mathscr{F}}_{m}^{H}\underline{\mathscr{F}}_{m}g_{i}^{(HR)} = \theta_{j}\underline{\mathscr{F}}_{m}^{H}\widehat{\mathscr{V}}_{m+1}^{H}\widehat{\mathscr{W}}_{m}g_{i}^{(HR)}, \quad \text{for } 1 \le i \le n_{m},$$
(22)

where
$$\widehat{\mathscr{V}}_{m+1}^{H}\widehat{\mathscr{W}}_{m} = \begin{bmatrix} C_{k}^{H}U_{k} & 0_{k \times n_{m}} \\ \mathscr{V}_{m}^{H}U_{k} & I_{n_{m}} \\ P_{m-1}^{H}U_{k} & 0_{p \times n_{m}} \end{bmatrix} \in \mathbb{C}^{(k+n_{m}+p) \times (k+n_{m})}.$$

• The Rayleigh Ritz pairs $(\theta_i, \widehat{\mathscr{W}_m}g_i^{(RR)})$ to be possibly used for the next restart satisfy

$$\widehat{\mathscr{W}}_{m}^{H}\widehat{\mathscr{V}}_{m+1}\underline{\mathscr{F}}_{m}g_{i}^{(RR)} = \theta_{j}\widehat{\mathscr{W}}_{m}^{H}\widehat{\mathscr{W}}_{m}g_{i}^{(RR)}, \quad \text{for } 1 \le j \le n_{m}$$

$$\tag{23}$$

where
$$\widehat{\mathscr{W}}_{m}^{H}\widehat{\mathscr{V}}_{m+1} = \begin{bmatrix} U_{k}^{H}C_{k} & U_{k}^{H}\mathscr{V}_{m} & U_{k}^{H}P_{m-1} & U_{k}^{H}\widetilde{W}_{m} \\ 0_{n_{m}\times k} & I_{n_{m}} & 0_{n_{m}\times p} \end{bmatrix} \in \mathbb{C}^{(k+n_{m})\times(k+n_{m}+p)} \text{ and }$$

 $\widehat{\mathscr{W}}_{m}^{H}\widehat{\mathscr{W}}_{m} = \begin{bmatrix} U_{k}^{H}U_{k} & U_{k}^{H}\mathscr{V}_{m} \\ \mathscr{V}_{m}^{H}U_{k} & I_{n_{m}} \end{bmatrix} \in \mathbb{C}^{(k+n_{m})\times(k+n_{m})}.$

Proof. The proofs basically rely on some matrix computations as shortly described below:

• According to Definition 1, each harmonic Ritz pair $(\theta_i, \widehat{\mathscr{W}}_m g_i^{(HR)})$ satisfies

$$\forall w \in \operatorname{Range}(A\widehat{\mathscr{W}_m}) \quad w^H \left(A\widehat{\mathscr{W}_m}g_i^{(HR)} - \theta_i \widehat{\mathscr{W}_m}g_i^{(HR)}\right) = 0,$$

which is equivalent to

$$(A\widehat{\mathscr{W}}_m)^H (A\widehat{\mathscr{W}}_m g_i^{(HR)} - \theta_i \,\widehat{\mathscr{W}}_m g_i^{(HR)}) = 0.$$
⁽²⁴⁾

Using Equation (19) leads to

$$\left(\widehat{\mathscr{V}}_{m+1}\underline{\mathscr{F}}_{m}\right)^{H}\left(\widehat{\mathscr{V}}_{m+1}\underline{\mathscr{F}}_{m}g_{i}^{(HR)}-\theta_{i}\widehat{\mathscr{W}}_{m}g_{i}^{(HR)}\right)=0.$$
(25)

Because $\widehat{\mathscr{V}}_{m+1} = [C_k, \mathscr{V}_m, [P_{m-1}, \widetilde{W}_m]]$ generated at the end of each cycle is orthonormal, (25) becomes

$$\underline{\mathscr{F}}_{m}^{H}\underline{\mathscr{F}}_{m}g_{i}^{(HR)} - \theta_{i}\underline{\mathscr{F}}_{m}^{H}\widehat{\mathscr{V}}_{m+1}^{H}\widehat{\mathscr{W}}_{m}g_{i}^{(HR)} = 0.$$

which is the same as formulation (22).

• Rayleigh Ritz pairs: using Definition 2 and similar arguments and matrix computation enable to derive the proof.

Depending on the region of the spectrum that is intended to be deflated (e.g., subspace associated with the smallest, largest eigenvalues in magnitude), a subset of k approximated eigenvectors is chosen among the n_m ones to define the space that will span U_k^{new} . Then, we describe in Theorem 1 the update of U_k^{new} and its image C_k^{new} with respect to A at restart of IB-BGCRO-DR.

Theorem 1. At restart of the IB-BGCRO-DR, if we intend to deflate the space $\operatorname{span}([U_k, \mathscr{V}_m]G_k^{(*)})$ where $G_k^{(*)} = \left[g_{i_1}^{(*)}, \dots, g_{i_k}^{(*)}\right]$ the set of vectors associated with the targeted eigenvalues, the matrices U_k^{new} and C_k^{new} to be used for the next cycle are defined by

$$U_k^{new} = \widehat{\mathscr{W}}_m G_k^{(*)} R^{-1} = [U_k, \mathscr{V}_m] G_k^{(*)} R^{-1}, \qquad (26)$$

$$C_k^{new} = \widehat{\mathscr{V}}_{m+1}Q = [C_k, \mathscr{V}_m, P_{m-1}, \widetilde{W}_m]Q, \qquad (27)$$

where Q and R are the factors of the reduced QR-factorization of $\mathcal{F}_m G_k^{(*)}$, which ensure that $AU_k^{new} = C_k^{new}$ and $(C_k^{new})^H C_k^{new} = I_k$ with $G_k^{(*)} = G_k^{(HR)}$ or $G_k^{(*)} = G_k^{(RR)}$.

Inria

Proof. Let [Q, R] be the reduced QR-factorization of $\underline{\mathscr{F}}_m G_k^{(*)}$ and multiply by $G_k^{(*)}$ on the right both sides of Equation (19). It leads to $A\widehat{\mathscr{W}}_m G_k^{(*)} = \widehat{\mathscr{V}}_{m+1} \underline{\mathscr{F}}_m G_k^{(*)} = \widehat{\mathscr{V}}_{m+1} QR$, that is equivalent to $A\widehat{\mathscr{W}}_m G_k^{(*)} R^{-1} = \widehat{\mathscr{V}}_{m+1} \underline{\mathscr{F}}_m G_k^{(*)} R^{-1} = \widehat{\mathscr{V}}_{m+1} Q$ concluding the proof as $\operatorname{span}(\widehat{\mathscr{W}}_m G_k^{(*)} R^{-1}) = \operatorname{span}(\widehat{\mathscr{W}}_m G_k^{(*)})$ and $\widehat{\mathscr{V}}_{m+1} Q$ is the product of two matrices with orthonormal columns so are its columns. \Box

Corollary 1. The residual at restart $R_1^{new} = R_m^{old} = B - AX_1^{new}$ with $X_1^{new} = X_m^{old}$ is orthogonal to C_k^{new} .

Proof. $X_m^{old} = X_1 + \widehat{\mathscr{W}}_m Y_m$ where Y_m solve the least-squares problem (21) so that $(\Lambda_m - \underline{\mathscr{F}}_m Y_m) \in (\operatorname{Range}(\underline{\mathscr{F}}_m))^{\perp} = \operatorname{Null}(\underline{\mathscr{F}}_m^H)$. We also have $R_m^{old} = \widehat{\mathscr{V}}_{m+1} (\Lambda_m - \underline{\mathscr{F}}_m Y_m)$, consequently

$$(C_k^{new})^H R_m^{old} = \left(\widehat{\mathscr{V}}_{m+1}Q\right)^H \left(\widehat{\mathscr{V}}_{m+1}\left(\Lambda_m - \underline{\mathscr{F}}_m Y_m\right)\right)$$

$$= \left(\widehat{\mathscr{V}}_{m+1}\underline{\mathscr{F}}_m G_k^{(*)} R^{-1}\right)^H \left(\widehat{\mathscr{V}}_{m+1}\left(\Lambda_m - \underline{\mathscr{F}}_m Y_m\right)\right)$$

$$= R^{-H} G_k^{(*)H} \underbrace{\mathscr{F}}_m^H \left(\Lambda_m - \underline{\mathscr{F}}_m Y_m\right) = 0.$$

$$= 0 \quad \text{because (21)}$$

Next, we discuss the relationship between residuals of harmonic Ritz pairs and the linear system residuals at restart, that can be exploited to lower the cost of the calculation of $G_k^{(HR)}$ at the end of the next cycle. The residuals of the harmonic Ritz pairs can be formulated in a matrix form as

$$R_m^{(HR)} = A\widehat{\mathscr{W}}_m G_k^{(HR)} - \widehat{\mathscr{W}}_m G_k^{(HR)} \operatorname{diag}(\theta_1, \cdots, \theta_k).$$
(28)

The linear system residuals $R_m \in \mathbb{C}^{n \times p}$ and $R_m^{(HR)} \in \mathbb{C}^{n \times k}$ belong to the same subspace $\operatorname{Range}([C_k, \mathscr{V}_m, P_{m-1}, \widetilde{W}_m]) \in \mathbb{C}^{n \times (k+n_m+p)}$; because of the minimum residual norm property R_m is orthogonal to $\operatorname{Range}(A\widehat{\mathscr{W}}_m) \in \mathbb{C}^{n \times (k+n_m)}$, so is $R_m^{(HR)}$ by definition. Therefore the linear system residuals R_m and the residuals of harmonic Ritz vectors $R_m^{(HR)}$ are in $\operatorname{Range}(A\widehat{\mathscr{W}}_m)^{\perp} \cap \operatorname{Range}([C_k, \mathscr{V}_m, P_{m-1}, \widetilde{W}_m])$, that is a *p*-dimensional space since $\operatorname{Range}(A\widehat{\mathscr{W}}_m) \subset \operatorname{Range}([C_k, \mathscr{V}_m, P_{m-1}, \widetilde{W}_m])$. This means that it exists a matrix $\beta_{p \times k} \in \mathbb{C}^{p \times k}$ such that $R_m^{(HR)} = R_m \beta_{p \times k}$, that combines with (28) leads to:

$$A\widehat{\mathscr{W}}_m G_k^{(HR)} = \widehat{\mathscr{W}}_m G_k^{(HR)} \operatorname{diag}(\theta_1, \cdots, \theta_k) + R_m \beta_{p \times k}.$$
(29)

Proposition 2. At the restart of IB-BGCRO-DR, if harmonic Ritz pairs are used to define recycling space, then the following relations hold:

$$\operatorname{Range}(U_k^{new}) \subset \operatorname{Range}([C_k^{new}, \mathbb{V}_1]), \tag{30}$$

where $\mathbb{V}_1 \Lambda_1$ is the reduced QR-factorization of $R_1^{new} = R_m^{old} = \mathbb{V}_1 \Lambda_1$.

Proof. Substituting (26) into $C_k^{new} = AU_k^{new}$ and from (29), we have

$$C_k^{new} = A\widehat{\mathscr{W}}_m G_k^{(HR)} R^{-1},$$

$$= \widehat{\mathscr{W}}_m G_k^{(HR)} \operatorname{diag}(\theta_1, \cdots, \theta_k) R^{-1} + R_m \beta_{p \times k} R^{-1},$$

$$= \widehat{\mathscr{W}}_m G_k^{(HR)} \operatorname{diag}(\theta_1, \cdots, \theta_k) R^{-1} + \mathbb{V}_1 \Lambda_1 \beta_{p \times k} R^{-1},$$

so that

$$[C_k^{new}, \mathbb{V}_1] = [\widehat{\mathscr{W}}_m G_k^{(HR)}, \mathbb{V}_1] \begin{bmatrix} \operatorname{diag}(\theta_1, \cdots, \theta_k) R^{-1} & 0_{k \times p} \\ \Lambda_1 \beta_{p \times k} R^{-1} & I_p \end{bmatrix}.$$
(31)

By (26) we also have: $U_k^{new} = \widehat{\mathscr{W}}_m G_k^{(HR)} R^{-1}$. That shows that

$$\operatorname{Range}(U_k^{new}) \subset \operatorname{Range}([\widehat{\mathscr{W}_m}G_k^{(HR)}, \mathbb{V}_1]) = \operatorname{Range}([C_k^{new}, \mathbb{V}_1]).$$

Corollary 2. For all the restarts but the first, if harmonic Ritz vectors are used to define the deflated space, the generalized eigenvalue problem to be solved simplifies and reads:

$$\underline{\mathscr{F}}_{m}^{H}\underline{\mathscr{F}}_{m}g_{i}^{(HR)} = \theta_{i}\,\mathscr{F}_{m}^{H}\,\mathscr{T}_{m}g_{i}^{(HR)} \quad for\, 1 \leq j \leq n_{m},$$
(32)

where $\mathscr{T}_m = \widehat{\mathscr{V}}_{m+1}^H \widehat{\mathscr{W}}_m(1:k+n_m,:) = \begin{bmatrix} C_k^H U_k & 0_{k \times n_m} \\ \mathbb{V}_1^H U_k & \begin{bmatrix} I_{p_1} & 0_{p_1 \times (n_m-p_1)} \end{bmatrix} \\ 0_{(n_m-p_1) \times k} & \begin{bmatrix} 0_{(n_m-p_1) \times p_1} & I_{n_m-p_1} \end{bmatrix} \end{bmatrix} \in \mathbb{C}^{(k+n_m) \times (k+n_m)}.$

Proof. The simplified right-hand side of (32) is deduced from the (2×1) block structure of \mathscr{F} in Equation (16) and the equality $\widehat{\mathscr{V}}_{m+1}^H \widehat{\mathscr{W}}_m = \begin{bmatrix} \mathscr{T}_m & O_p \end{bmatrix}^T$ that comes from $\operatorname{Range}(U_k^{new}) \subset \operatorname{Range}(\begin{bmatrix} C_k^{new} & \mathbb{V}_1 \end{bmatrix}) \subset \operatorname{Range}(\widehat{\mathscr{V}}_{m+1}) = \operatorname{Range}(\begin{bmatrix} C_k^{new} & \mathbb{V}_1 \end{bmatrix}, \mathbb{V}_2, \dots, \mathbb{V}_m, P_{m-1}, \widetilde{W}_m \end{bmatrix}), \forall i \in \{2, ..., m\} \quad \mathbb{V}_i^H U_k = 0_{p_i \times k} \text{ and } (\begin{bmatrix} P_{m-1}, \widetilde{W}_m \end{bmatrix})^H U_k = 0_{p \times k}.$

2.4 A variant suited for flexible preconditioning

All what has been described in the previous sections, naturally extends to the preconditioned case where, for right preconditioning with a fixed preconditioner M, the central equality writes

$$A[U_k, M \mathscr{V}_m] = \left[C_k, \mathscr{V}_m, [P_{m-1}, \widetilde{W}_m]\right] \underline{\mathscr{F}}_m,$$
(33)

the least-squares problem to be solved to compute the minimum norm solution becomes

$$Y_m = \operatorname*{argmin}_{Y \in \mathbb{C}^{(k+n_m) \times p}} \|\Lambda_m - \underline{\mathscr{F}}_m Y\|_F$$

and the solution is

$$X_m = X_1 + [U_k, M \mathscr{V}_m] Y_m$$

If we denote \mathcal{M}_j a (possibly nonlinear) nonsingular preconditioning operator at iteration j and $\mathcal{M}_j(\mathbb{V}_j)$ denotes the action of \mathcal{M}_j on a block vector \mathbb{V}_j , Equation (33) translates to

$$A[U_k, \mathscr{Z}_m] = \left[C_k, \mathscr{V}_m, [P_{m-1}, \widetilde{W}_m]\right] \underline{\mathscr{F}}_m \text{ with } \mathscr{Z}_m = \left[\mathscr{M}_1(\mathbb{V}_1), ..., \mathscr{M}_m(\mathbb{V}_m)\right],$$

that writes in a more compact form

$$A\widehat{\mathscr{Z}}_m = \widehat{\mathscr{V}}_{m+1}\underline{\mathscr{F}}_m \text{ with } \widehat{\mathscr{Z}}_m = [U_k, \mathscr{Z}_m] \text{ and } \widehat{\mathscr{V}}_{m+1} = \left[C_k, \mathscr{V}_m, [P_{m-1}, \widetilde{W}_m]\right].$$
(34)

The solution update is $X_m = X_1 + [U_k, \mathscr{Z}_m]Y_m$. To keep the notation simple, we choose to keep the notation for quantities that have the same meaning as in the non-flexible case but of course will have different values.

In the context of flexible preconditioning many strategies for defining harmonic Ritz vectors can be envisioned for GCRO-DR. Among those considered in [?], we follow the one with a lower computational cost required in solving the generalized eigenvalue problem, referred to as Strategy C in [?]. Furthermore, it also allows us to obtain very similar properties in the flexible case to the ones we have exposed in the non-preconditioned case shown in Section 2.3. We refer to Appendix A for two other strategies for approximating target eigen-information. The proposition below indicates that with an appropriated definition of the harmonic Ritz vectors, all the properties of IB-BGCRO-DR extend to the flexible situation.

Proposition 3. At the end of a cycle of the IB-BFGCRO-DR algorithm, if the deflation space is built on the harmonic Ritz vectors $g_i^{(HR)} \in \operatorname{span}(\mathcal{W}_m)$ of $A\widehat{\mathscr{Z}}_m \mathcal{W}_m^{\dagger}$ with respect to $\mathcal{W}_m = [\mathcal{W}_k \quad \mathscr{V}_m] \in \mathbb{C}^{n \times (k+n_m)}$:

- 1. The harmonic Ritz pairs $(\theta_i, \mathcal{W}_m g_i^{(HR)})$
 - for the first restart satisfy

$$\underline{\mathscr{F}}_{m}^{H}\underline{\mathscr{F}}_{m}g_{i}^{(HR)} = \theta_{j}\underline{\mathscr{F}}_{m}^{H}\widehat{\mathscr{V}}_{m+1}^{H}\mathcal{W}_{m}g_{i}^{(HR)}, \quad \text{for } 1 \le i \le n_{m}, \tag{35}$$

where
$$\widehat{\mathscr{V}}_{m+1}^{H} \mathscr{W}_{m} = \begin{bmatrix} C_{k}^{H} \mathscr{W}_{k} & 0_{k \times n_{m}} \\ \mathscr{V}_{m}^{H} \mathscr{W}_{k} & I_{n_{m}} \\ P_{m-1}^{H} \mathscr{W}_{k} & 0_{p \times n_{m}} \end{bmatrix} \in \mathbb{C}^{(k+n_{m}+p) \times (k+n_{m})},$$

• for the subsequent restart, we have $\widehat{\mathcal{V}}_{m+1}^H \mathcal{W}_m = \begin{bmatrix} \mathscr{T}_m & O_p \end{bmatrix}^T$ with

$$\mathscr{T}_{m} = \begin{bmatrix} C_{k}^{H} \mathcal{W}_{k} & 0_{k \times n_{m}} \\ \mathbb{V}_{1}^{H} \mathcal{W}_{k} & \left[I_{p_{1}} & 0_{p_{1} \times (n_{m} - p_{1})} \right] \\ 0_{(n_{m} - p_{1}) \times k} & \left[0_{(n_{m} - p_{1}) \times p_{1}} & I_{n_{m} - p_{1}} \right] \end{bmatrix} \in \mathbb{C}^{(k+n_{m}) \times (k+n_{m})}, \quad (36)$$

and Equation (35) can be recast in

$$\underline{\mathscr{F}}_{m}^{H}\underline{\mathscr{F}}_{m}g_{i}^{(HR)} = \theta_{i}\,\mathscr{F}_{m}^{H}\,\mathscr{T}_{m}g_{i}^{(HR)} \quad \text{for } 1 \le j \le n_{m}.$$
(37)

2. At restart, if $G_k^{(HR)} = \left[g_{i_1}^{(HR)}, \dots, g_{i_k}^{(HR)}\right]$ are associated with the k targeted eigenvalues, the matrices \mathcal{W}_k^{new} , U_k^{new} and C_k^{new} to be used for the next cycle are defined by

$$\mathcal{W}_{k}^{new} = \mathcal{W}_{m}G_{k}^{(HR)}R^{-1} = [\mathcal{W}_{k}, \mathscr{V}_{m}]G_{k}^{(HR)}R^{-1},$$
(38)

$$U_k^{new} = \widehat{\mathscr{Z}}_m G_k^{(HR)} R^{-1} = [U_k, \mathscr{Z}_m] G_k^{(HR)} R^{-1},$$
(39)

$$C_k^{new} = \widehat{\mathscr{V}}_{m+1}Q = [C_k, \mathscr{V}_m, P_{m-1}, \widetilde{W}_m]Q,$$

$$\tag{40}$$

where Q and R are the factors of the reduced QR-factorization of $\underline{\mathscr{F}}_m G_k^{(HR)}$ that ensures $AU_k^{new} = C_k^{new}$ with $(C_k^{new})^H C_k^{new} = I_k$.

- 3. The residual at restart $R_1^{new} = R_m^{old} = B AX_1^{new}$ with $X_1^{new} = X_m^{old}$ is orthogonal to C_k^{new} .
- 4. At all the restarts but the first, we have the following relation that holds

$$\operatorname{Range}(\mathcal{W}_k^{new}) \subset \operatorname{Range}([C_k^{new}, \mathbb{V}_1]), \tag{41}$$

where
$$\mathbb{V}_1 \Lambda_1$$
 is the reduced QR-factorization of $R_1^{new} = R_m^{old} = \mathbb{V}_1 \Lambda_1$.

Proof. The proof essentially follows the same arguments as the ones developed for IB-BGCRO-DR, and we refer the reader to the Appendix B for the technical details. \Box

We also mention that a closely related numerical technique that extend IB-BGMRES-DR in the flexible preconditioning context can be derived. We refer to Appendix C where the resulting algorithm named IB-BFGMRES-DR is detailed and its properties are described.

3 Additional numerical features to complement the inexact breakdown

3.1 Subspace expansion policies

Thanks to the inexact breakdown mechanism, the abandoned directions at a given iteration might be reintroduced in a subsequent one, thereby we can trade on the original policy and select for the subspace expansion only a subset of those defined by the SVD decomposition of the least-squares residuals defined by (17). In particular, it might be relevant to choose a block size p^{CB} that is suited to best cope with the computational features on a given platform rather than selecting the numerical block size p_{j+1} defined as the number of singular values larger than the prescribed threshold ϵ^R . In that respect, we consider a subspace expansion policy so that the block size at the end of step j is defined as $p_{j+1}^{CB} = \min(p^{CB}, p_{j+1})$. We refer this variant as Inexact Breakdown Block GCRO-DR with computational blocking (denoted by IB-BGCRO-DR-CB).

3.2 Monitoring individual convergence thresholds

A classical stopping criterion for the solution of a linear system Ax = b is based on backward error analysis and consists in stopping the iteration when

$$\eta_b(x_j) = \frac{\|b - Ax_j\|_2}{\|b\|_2} \le \varepsilon.$$
(42)

When we have to solve for a family of right-hand sides $B = [b^{(1)}, ..., b^{(p)}]$, we can first scale all the right-hand sides so that they are all of norm one (i.e., form $\tilde{b}^{(i)} = b^{(i)}/||b^{(i)}||_2$, iterate for the scaled right-hand sides $\tilde{B} = [\tilde{b}^{(1)}, ..., \tilde{b}^{(p)}]$ until all the residual norms $\|\tilde{b}^{(i)} - A\tilde{x}_j^{(i)}\|_2 \le \varepsilon$ and scale back the computed solutions to get the one initially sought $x^{(i)} = \tilde{x}_j^{(i)} \|b^{(i)}\|_2$; this latter will comply with (42). For the sake of simplicity of exposure and without loss of generality, we will assume in the rest of this section that the set of right-hand sides are of norm one.

The governing idea in the inexact breakdown mechanism is to only select the directions associated with singular values larger than $\epsilon^{(R)}$, so that, when there is no more candidate direction for extending the search space, i.e., $p_{j+1} = 0$ all the solutions are computed at the target accuracy $\epsilon^{(R)}$. Setting $\epsilon^{(R)} = \varepsilon$ ensures that all the solutions complied with the stopping criterion (42). This relies on the following inequalities:

$$\|b^{(i)} - Ax_j^{(i)}\|_2 \le \|B - AX_j\|_2 = \|\Lambda_j - \underline{\mathscr{F}}_j Y_j\|_2 \le \epsilon^{(R)}.$$
(43)

The occurrence of p inexact breakdowns is a sufficient condition that ensures the convergence of the p solution vectors, but the convergence might happen before and a more classic stopping criterion can be accommodated at a very low computational cost. One can also check the convergence by looking at the norm of the least-squares residuals, that are easy to compute. Let $Q_j^{LS} R_j^{LS}$ be the (full) QR-factorization of $\underline{\mathscr{F}}_j$ (i.e., Q_j^{LS} is unitary), then

$$\Lambda_j - \underline{\mathscr{F}}_j Y_j = Q_j^{LS} \begin{pmatrix} 0_{(n_j+k) \times p} \\ R_j^{\ell s} \end{pmatrix}, \tag{44}$$

where $R_j^{\ell s} \in \mathbb{C}^{p \times p}$ are the last p rows of $(Q_j^{LS})^H \Lambda_j$ so that $\|b^{(i)} - Ax_j^{(i)}\|_2 = \|R_j^{\ell s}(:,i)\|_2$. Those residual norm calculations allow the definition of a stopping criterion for the block algorithm based on the individual convergence criterion of each right-hand side defined by (43).

In some applications all the solutions associated with a block of right-hand sides do not need to be solved with the same accuracy. In that context, the subspace expansion policy and the stopping criterion should be adapted. Let $\epsilon^{(i)}$ denotes the target accuracy for the solution associated with the right-hand side $b^{(i)}$. We define the candidate direction by applying the candidate directions policy to the scaled residual matrix $(\Lambda_j - \underline{\mathscr{F}}_j Y_j) D_{\epsilon}$ where $D_{\epsilon} = \text{diag}((\epsilon^{(1)})^{-1}, (\epsilon^{(2)})^{-1}, \cdots, (\epsilon^{(p)})^{-1})$ with $\epsilon^{(R)} = 1$. When p inexact breakdowns have occurred, because the 2-norm of a matrix is an upper bound of the 2-norm of its columns (that are the residual scaled by their associated stopping criterion threshold), we have

$$\left\| b^{(i)} - Ax_m^{(i)} \right\|_2 (\epsilon^{(i)})^{-1} \leq \left\| \left(\Lambda_1 - \underline{\mathscr{F}}_m Y_m \right) D_\epsilon \right\|_2 \leq 1 \text{ for } \forall i \in \{1, \cdots, p\}.$$

As discussed previously the individual convergence of the solutions can be checked at each iteration by computing the norm of the columns of the $(p \times p)$ least-squares residual $R_i^{\ell s} D_{\epsilon}$.

3.3 Remarks on some computational and algorithmic aspects

On the computational point of view, a few remarks can be made for the practical implementation of the described numerical methods. For the sake of conciseness of this paper, we do not give the full technical details of what we briefly expose below but rather refer for each of them to a particular section in the appendix where a complete proof is given. The points we wanted to make are:

- Note that both techniques for monitoring individual convergence thresholds and the subspace expansion policies discussed in Section 3.1 and 3.2 could be applied to any other block minimum residual norm methods equipped with the inexact breakdown mechanism such as the IB-BGMRES and IB-BGMRES-DR algorithms.
- 2. The full $Q_j^{LS} R_j^{LS}$ -factorization involved in the solution of the least-squares problems (44) enables the cheap calculation of the SVD for the residual block (17). This observation applies naturally to the IB-BGMRES and IB-BGMRES-DR algorithms (we refer to Appendix E for the details).
- 3. For the sake of exposure, we made the assumption that the initial residual block R_1 is of full rank. In practice, this constraint can be removed by applying already to \mathbb{V}_1 the candidate search space expansion policy based on the SVD of the R factor of the reduced QR factorization of R_1 . We refer to the Appendix F for the details for a detailed exposure of the resulting algorithm. In particular, a consequence of the occurrence of an inexact breakdown in R_1 is that the right-hand side of the least-squares problems needs to be updated at each iteration and not simply expanded with a zero block. The pseudocode for IB-BGCRO-DR with inexact breakdown detection in R_1 and updated right-hand side of the least-squares problems for constant and slowly-changing left-hand sides with massive number of right-hand sides are presented in Appendix I and J, respectively.

4 Numerical experiments

In the following sections we illustrate the different numerical features of the novel algorithm introduced above. For the sake of comparison, for some of the experiments we also display results with closely related block methods such as BGCRO-DR [?,?,?,?] or IB-BGMRES-DR [?]. All the numerical experiments have been run using a Matlab prototype, so that the respective performances of the algorithms are evaluated in term of number of matrix-vector products, denoted as mvps (and preconditioner applications in the preconditioned case) required to converge. For all block methods, the stopping criterion is that the p individual normwise backward errors satisfy $\eta_{b^{(i)}}(x_s^{(i)}) = \frac{||b^{(i)}-Ax_s^{(i)}||_2}{||b^{(i)}||_2} < \varepsilon$ (i = 1, ..., p) with respect to the approximate solution $x_s^{(i)}$, or the mvps exceeds the allowed maximal number (referred to as maxMvps). For each set of block of right-hand sides, referred to as a family, the block initial guess is equal to $0 \in \mathbb{C}^{n \times p}$, where p is the number of right-hand sides. The block of right-hand side $B = [b^{(1)}, b^{(2)}, \dots, b^{(p)}] \in \mathbb{C}^{n \times p}$ is composed of p linearly independent vectors generated randomly (using the same seed when block methods are compared). While any part of the spectrum could be considered to define the recycled space we consider for all the experiments the approximated eigenvectors associated with the k smallest approximated eigenvalues in magnitude. The maximum dimension of the search space in each cycle is set to be $m_d = 15 \times p$, the targeted backward error is $\varepsilon = 10^{-8}$ and $maxMvps = 2000 \times p$ for each solver run. To illustrate the potential benefit of IB-BGCRO-DR when compared to another block solver, we consider the overall potential gain when solving a sequence of ℓ families defined as

$$\operatorname{Gain}\left(\ell\right) = \frac{\sum_{s=1}^{\ell} \#mvps \;(\text{method})^{(s)}}{\sum_{s=1}^{\ell} \#mvps \;(\text{IB-BGCRO-DR})^{(s)}}.$$
(45)

4.1 Ritz versus harmonic Ritz subspace recycling policies

To illustrate the flexibility of subspace recycling in IB-BGCRO-DR as discussed in Section 2.3, both the harmonic Ritz (HR) and Rayleigh Ritz (RR) projections are considered to construct the recycled subspace; the associated algorithms are referred to as IB-BGCRO-DR(HR) and IB-BGCRO-DR(RR). Following the spirit of the test examples considered in [?] we consider bidiagonal matrices of size 5000 with lower diagonal unity so that their spectrum is defined by their diagonal entries; we denote them Matrix 1 and Matrix 2. Matrix 1 has diagonal entries $0.1, 1, 2, 3, \ldots, 4999$ and Matrix 2 has diagonal entries $10.1, 10.2, \ldots, 20, 21, \ldots, 4920$. We consider experiments with a family size p = 20, the size of the recycled space k = 30 and the maximal dimension of the search space $m_d = 300$. In Figure 1 we display some experimental results. The graphs on the left give the envelope of the convergence histories of the p backward errors as a function of the number of matrix-vector products (mvps) for the first three families. On the right graphs we depict the number of matrix-vector products for each of the 30 families. For Matrix 1, one can observe that the HR-projection does capture a space that slows down the initial convergence once the first family has been solved; that is, for families 2 and 3 the converge histories do not exhibit anymore any plateau. On that example the RR-projection does not capture a recycled space that helps much the convergence as the three convergence histories exhibit very similar pattern. For Matrix 2, both RR and HR projections work pretty much the same. In Table 1, we report the total required mvps for the two matrix examples for 3 and 30 families. Those results do not attempt to highlight that one projection is superior to the other one, but simply illustrate the flexibility of the GCRO approach to accommodate both. The selection or discussion of the best suited projection method is out of the scope of this paper.

In the rest of this paper, only the HR projection is considered to build recycling subspace used in the GCRO-DR like methods. Besides, the bidiagonal Matrix 1 is chosen as the constant left-hand sides in following Subsection 4.2-4.5, in which the related parameters are likewise set to be p = 20, k = 30 and $m_d = 300$.

4.2 Comparison with IB-BGMRES-DR

In order to illustrate the difference between BGCRO-DR, IB-BGCRO-DR and IB-BGMRES-DR. The convergence histories of two consecutive families are displayed in the left plot of Figure 2. Several observations can be made. Because IB-BGCRO-DR and BGCRO-DR do not have a deflation space to start with for the first family, the convergence histories of the three solvers overlap as long as the IB-mechanism does not detect any partial convergence. At this point, the convergence rate of IB-BGCRO-DR and IB-BGMRES-DR becomes faster (in terms of matrix-vector products) than that of BGCRO-DR, and the two convergence histories mostly overlap as the two IB techniques remain mathematically

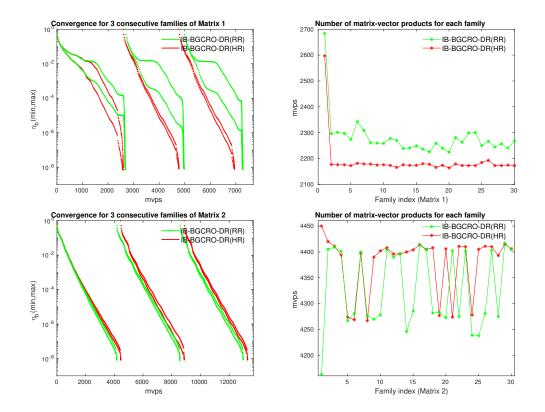


Figure 1: History of bidiagonal Matrix 1 and Matrix 2 (p = 20, $m_d = 300$ and k = 30). Left: convergence histories of the largest/smallest backward errors $\eta_{b^{(i)}}$ at each *mvps* for 3 consecutive families. Right: consumed number of *mvps* versus family index.

Family number	Matrix	Method	mvps
		IB-BGCRO-DR(HR)	6950
3	Matrix 1	IB-BGCRO-DR(RR)	7280
		IB-BGCRO-DR(HR)	65686
30	Matrix 1	IB-BGCRO-DR(RR)	68421
		IB-BGCRO-DR(HR)	13281
3	Matrix 2	IB-BGCRO-DR(RR)	12977
		IB-BGCRO-DR(HR)	131401
30	Matrix 2	IB-BGCRO-DR(RR)	129865

Table 1: Numerical results of IB-BGCRO-DR with recycling subspace generated by RR or HR-projection for Matrix 1 and Matrix 2 with p = 20, $m_d = 300$ and k = 30.

equivalent. For the second and subsequent families, the capability to start with a deflation space shows its benefit for BGCRO-DR and IB-BGCRO-DR. Because IB-BGMRES-DR has to capture again this spectral information it needs a few restarts before it finds the spectral information again and refines it in its subsequent search spaces; eventually it exhibits a convergence rate similar to the BGCRO-DR

counterpart.

For the sake of comparison and to illustrate the benefit of the IB mechanism we also display the converge histories of BGCRO-DR that always requires more matrix-vector products compared to its IB counterpart. Those extra matrix-vector products mostly concur to improve the solution quality for some right-hand sides beyond the targeted accuracy. To further highlight the effect of the IB mechanism, we report in the right plot the size of search space expansion as a function of the iterations. Because BGCRO-DR does not implement the IB mechanism, the search space is increased by p = 20 at each iteration. For the two other block solvers, the block size monotonically decreases down to 1. Because the IB mechanism is implemented on R_1 in IB-BGCRO-DR, the block size does not increase at restart. By construction, IB-BGMRES-DR implements the IB mechanism at restart so that the same observation applies.

A summary of the mvps and the number of block iterations (referred to as its) is given in Table 2 that shows the benefit of using IB-BGCRO-DR.

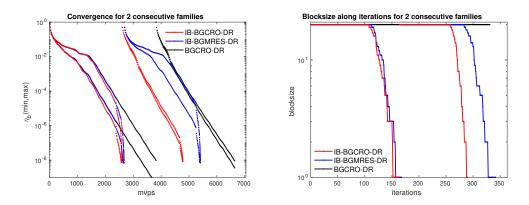


Figure 2: History for Section 4.2. Comparison IB-BGCRO-DR with BGCRO-DR and IB-BGMRES-DR by solving bidiagonal Matrix 1 (p = 20, $m_d = 300$ and k = 30). Left: convergence histories of the largest/smallest backward errors $\eta_{b^{(i)}}$ at each *mvps* for 2 consecutive families. Right: varying blocksize comparison along iterations.

Family number	Method	mvps	its
	BGCRO-DR	6640	332
2	IB-BGMRES-DR	5407	343
	IB-BGCRO-DR	4774	291

Table 2: Numerical results in both terms of mvps and *its* for Matrix 1 (p = 20, $m_d = 300$ and k = 30).

4.3 Convergence analysis with different target accuracies

In this section we illustrate how the target accuracy interplays with the quality of the extracted spectral information.

The convergence histories of solving three successive families with accuracy $\varepsilon = 10^{-2}, 10^{-3}, 10^{-4}, 10^{-8}$ are described in Figure 3, from which it is observed that the benefits of inexact breakdown detection is significative especially when solving the first family with lower accuracy, like $10^{-2}, 10^{-3}$ or 10^{-4} . Besides it is interesting to notice the different curve shapes of IB-BGCRO-DR displayed among the accuracy $10^{-2}, 10^{-3}$ and $10^{-4}, 10^{-8}$. For the former two, with lower accuracy, it seems that the inexact breakdown detection mechanism prevents IB-BGCRO-DR to capture a deflation space enabling us to have as smooth and fast convergence for the subsequent families similar to what BGCRO-DR exhibits. For the first family, the absence of IB mechanism in regular BGCRO-DR leads to the exploration of spaces that are not important for the linear system solution (at least for the level of targeted accuracy) but relevant to capture useful spectral information that will significant speed-up its convergence for the subsequent families.

For $\epsilon = 10^{-4}$, IB-BGCRO-DR needs the solution of two families to capture all the relevant spectral information and to exhibit the same convergence rate as BGCRO-DR. While, the first family is enough for $\epsilon = 10^{-8}$.

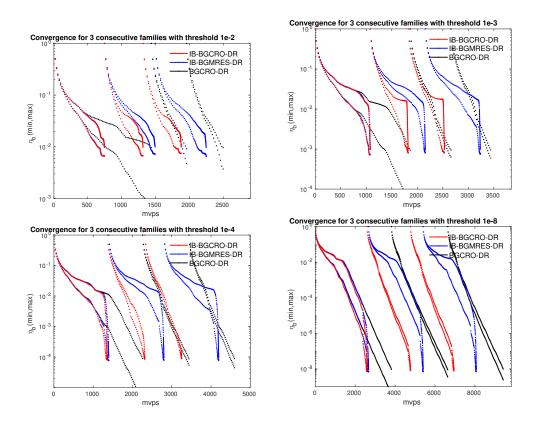


Figure 3: History of Section 4.3 for the behavior in case of different target accuracy $(10^{-2}, 10^{-3}, 10^{-4} \text{ and } 10^{-8})$. Convergence history of IB-BGCRO-DR, BGCRO-DR and IB-BGMRES-DR on the families constructed by bidiagonal Matrix 1 with parameters setting as p = 20, $m_d = 300$ and k = 30.

4.4 Subspace expansion policies

As discussed in Section 3.1, only a subset of the candidate directions exhibited by the IB mechanism can be eventually selected to expand the search space at the next block iteration; we denote this maximum size p^{CB} and refer to this variant as IB-BGCRO-DR-CB where the CB stands for Computational Blocking. In Table 3 we show the effect of this algorithmic parameter on *mvps* and *its* for the solution of 3 and 30 families with Matrix 1 when p^{CB} varies from 1 to 15 for a number of right-hand sides p = 20. It can be seen that smaller p^{CB} is, the smaller *mvps*, but larger *its*. While reported only on one example this trend has been observed in all our numerical experiments. Depending on the computational efficiency

Family number	Method	mvps	its
	IB-BGCRO-DR	6950	416
3	IB-BGCRO-DR-CB $(p^{CB} = 15)$	6849	460
	IB-BGCRO-DR-CB $(p^{CB} = 10)$	6856	661
	IB-BGCRO-DR-CB $(p^{CB} = 5)$	6859	1297
	IB-BGCRO-DR-CB $(p^{CB} = 1)$	6844	6370
	IB-BGCRO-DR	65686	3818
30	IB-BGCRO-DR-CB $(p^{CB} = 1)$	64700	60131

or cost of the matrix-vector products with respect to the computation weight of the least-squares solution and SVD of the least squares residuals, this gives opportunities to monitor the overall computational efficiency of the complete solution.

Table 3: Numerical results of IB-BGCRO-DR and IB-BGCRO-DR-CB for $p^{CB} = 1, 5, 10, 15$ in terms of *mvps* and *its* for Section 4.4, where the involved parameters for bidiagonal Matrix 1 are set to be p = 20, $m_d = 300$ and k = 30.

We notice that this subspace expansion policy also applies to IB-BGMRES-DR, and we refer to Figure 9 and Table 8 of Appendix L for an illustration for this block solver.

4.5 Solution with individual convergence thresholds

To illustrate this feature, we consider a family of p right-hand sides and a convergence threshold 10^{-4} for the first p/2 and 10^{-8} for the last p/2 ones. To illustrate the benefit of this feature we compare with calculations where all the right-hand sides are solved with the most stringent accuracy, that is 10^{-8} . We display in the left part of Figure 4, the convergence histories for 3 successive families. The variant that controls the individual threshold is denoted as IB-BGCRO-DR-VA where VA stands for Variable Accuracy. It can be seen that the numerical feature works well and that the envelope of the backward errors has the expected shape, that is, the minimum backward error goes down to 10^{-8} while the maximum ones (associated with the first p/2 solutions) only goes down to 10^{-4} . If we compare the convergence history of IB-BGCRO-DR and IB-BGCRO-DR-VA, it can be seen that the slope of IB-BGCRO-DR-VA is deeper than that of IB-BGCRO-DR once the first p/2 solutions have converged; at this point IB-BGCRO-DR-VA somehow focuses the new directions (produced by the matrix-vector products used for the x-axis) to reduce the residual norms of the remaining p/2 solutions that have not yet converged. The plot on the right of Figure 4 shows the computational gain induced by the individual control of the accuracy compared to the situation where all the right-hand sides would have been solved the most stringent one if this feature had not been designed. In this case the individual monitoring of the convergence saves around 30 % of the matrix-vector products. Those results are summarized in Table 4.

Similar to previous subsections, we refer to Figure 10 and Table 9 of Appendix M for an illustration of extending such individual control to the block solver IB-BGMRES-DR that can also accommodate this feature.

4.6 Behavior on sequences of slowly varying left-hand sides problems

The example used in this section is from a finite element fracture mechanics problem that is fully documented in [?, Section 4.1]. Over 2000 linear systems of size 3988×3988 need to be solved in order to capture the fracture progression, and among them 151 linear systems 400 - 550 representing a typical subset of the fracture progression in which many cohesive elements break are examined in [?]. The solution of these linear systems have been investigated using both GCRO-DR and GCROT, and we

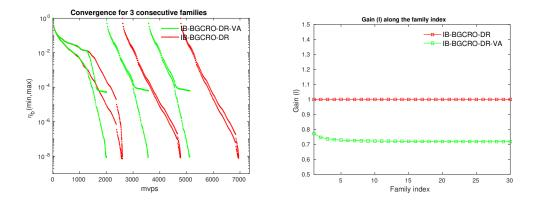


Figure 4: Comparison of IB-BGCRO-DR to IB-BGCRO-DR-VA on families with Matrix 1 (p = 20, $m_d = 300$ and k = 15). Left: convergence histories of the largest/smallest backward errors $\eta_{b^{(i)}}$ at each *mvps* for 3 consecutive families. Right: Gain (ℓ) of IB-BGCRO-DR-VA to IB-BGCRO-DR versus family index.

Family number	Method	mvps	its
_	IB-BGCRO-DR	6948	416
3	IB-BGCRO-DR-VA	5118	395
	IB-BGCRO-DR	65641	3820
30	IB-BGCRO-DR-VA	47141	3567

Table 4: Numerical results of IB-BGCRO-DR with fixed/varying target accuracy for each right-hand side in terms of mvps and *its* for Section 4.5, where the coefficient matrix is bidiagonal Matrix 1 with involving parameters defined as p = 20, $m_d = 300$ and k = 30.

refer to [?] for a comprehensive experimental analysis. For our numerical experiments we borrow the ten linear systems numbered 400 - 409 of this *FFEC* collection. For each set of linear system we select the matrix and the corresponding right-hand sides that we expand to form a block of p = 20 right-hand sides by appending random linearly independent vectors.

We display the convergence histories for solving first 3 consecutive families of linear systems in the left plot of Figure 5. For the solution of the first block of right-hand sides, the observations on the IB and DR mechanisms discussed in Section 4.2 apply. Even though the matrix has changed, the recycled spectral information computed for the previous matrix still enable a faster convergence at the beginning of the solution of the next one. For the solution of the first family the convergence histories of the three methods fully overlap until the first inexact breakdown occurs, as until this step the three methods are mathematically equivalent. For the subsequent families, it can be seen that the sequence of matrices are close enough to ensure that the recycled space from one system to the next still makes benefit to the convergence as IB-BGCRO-DR and BGCRO-DR converge faster than IB-BGMRES-DR at the initial stage. The benefit of the IB mechanism is also illustrated on that example as IB-BGCRO-DR still outperforms BGCRO-DR. The overall benefit in term of mvps saving is illustrated in the right plot on a sequence of 10 linear systems, where the saving is close to 14% with respect to IB-BGMRES-DR and more than 67 % with respect to BGCRO-DR. Those results are summarized in Table 5.

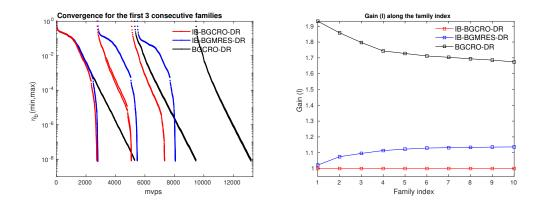


Figure 5: Convergence results of IB-BGCRO-DR, BGCRO-DR and IB-BGMRES-DR on a sequence of slowly varying left-hand sides built on FFEC with p = 20, $m_d = 300$ and k = 15.

Family number	Method	mvps	its
	BGCRO-DR	13200	660
3	IB-BGMRES-DR	8068	622
	IB-BGCRO-DR	7363	523
	BGCRO-DR	39515	1969
10	IB-BGMRES-DR	26832	2022
	IB-BGCRO-DR	23603	1611

Table 5: Numerical results in terms of mvps and *its* for Section 4.6, in which the involving parameters for FFEC are set to be p = 20, $m_d = 300$ and k = 15.

4.7 A variant suited for flexible preconditioning

In this section, we illustrate the numerical behavior of the flexible variant IB-BFGCRO-DR that we have derived in Section 2.4 and make comparison with closely related variants namely BFGCRO-DR (a straightforward block extension of FGCRO-DR [?]) and IB-BFGMRES-DR. We refer to Appendix C for a detailed description of IB-BFGMRES-DR that is although novel.

We consider a representative quantum chromodynamics (QCD) matrix from the University of Florida sparse matrix collection [?]. It is the conf5.4-00l8x8-0500 matrix denoted as B of size 49152×49152 with the critical parameter $\kappa_c = 0.17865$ as a model problem. Thirty families of linear systems are constructed that are defined as $A^{(\ell)} = I - \kappa_c(\ell)B$ with $0 \le \kappa_c(\ell) < \kappa_c$ and $\ell = 1, 2, \ldots, 30$. We use the Matlab function **linspace**(0.1780, 0.1786, 30) to generate the parameters $\kappa_c(\ell)$ for the sequence of left-hand side matrices and observe that those matrices have the same eigenvectors associated with shifted eigenvalues. A sequence of p = 12 successive canonical basis vectors are chosen to be the block of right-hand sides for a given left-hand side matrix following [?, Section 4.3] so that the complete set of the right-hand sides for the ℓ linear systems reduces to the first $p \times \ell$ columns of the identity matrix. This choice could be supported by the fact that the problem of numerical simulations of QCD on a four-dimensional space-time lattice for solving QCD ab initio (cf. [?, Section 4.3]) has a 12×12 block structure, and then a system with 12 right-hand sides related to a single lattice site is often of interest to solve.

The flexible preconditioner is defined by a 32-bit ILU(0) factorization of the matrix involved in the linear system. In a 64-bit calculation framework, the preconditioning consists in casting the set of directions to be preconditioned in 32-bit format, performing the forward/backward substitution in 32-bit

calculation and casting back the solutions in 64-bit arithmetic. The rounding applied to the vectors has a nonlinear effect that makes the preconditioner nonlinear.

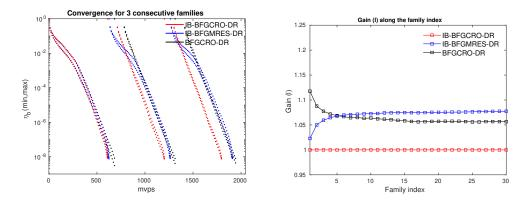


Figure 6: Behavior of flexible block solver variant on families of QCD matrices with p = 12, $m_d = 180$ and k = 90. Left: convergence histories of the largest/smallest backward errors $\eta_{b^{(i)}}$ at each *mvps* for 3 consecutive families. Right: Gain (l) of the block methods with respect to IB-BFGCRO-DR along family index.

Family number	Method	mvps	its
	BFGCRO-DR	1944	147
3	IB-BFGMRES-DR	1911	177
	IB-BFGCRO-DR	1797	145
	BFGCRO-DR	18774	1347
30	IB-BFGMRES-DR	19147	1779
	IB-BFGCRO-DR	17770	1327
	BFGCRO-DR	37494	2682
60	IB-BFGMRES-DR	38363	3570
	IB-BFGCRO-DR	35642	2655

Table 6: Numerical results in terms of *mvps* and *its* for Section 4.7, in which the involving parameters for QCD matrix are set to be p = 12, $m_d = 15 \times p = 180$ and k = 90.

For those experiments, we attempt to favor the recycling of the space, because the matrices share the same invariant space, so that we choose a relative large value for k that is $k = m_d/2$. We report in the left plot of Figure 6, the convergence histories of the three flexible block variants. Similarly to what has already been observed previously the convergences are very similar on the first family and only differ when the IB mechanism becomes active mostly in the last restart. For the second and third families, one can see that IB-BFGCRO-DR and BFGCRO-DR have identical convergence speed. One can observe a shift in the convergence histories between the end of the solution of one family and the beginning of the next one for both IB-BFGCRO-DR and BFGCRO-DR. This shift is due to the extra k matrix-vector products that have to be performed when the matrix changes in order to adapt the deflation space as follows

- 1. compute $A^{(\ell+1)}U_k^{(\ell)} = \tilde{C}_k$
- 2. compute the reduced QR factorization of $\tilde{C}_k = C_k^{(\ell+1)} R$

3. update the basis of the deflation space $U_k^{(\ell+1)} = U_k^{(\ell)} R^{-1}$ so that $A^{(\ell+1)} U_k^{(\ell+1)} = C_k^{(\ell+1)}$.

Because k is large, we can clearly see the shift in the left plot of Figure 6. On the second and third family IB-BFGMRES-DR has the same convergence history as for the solution of the first one. For this parameter selection on those examples, it can be noticed that the dominating effect on the convergence improvement is due to the space recycling and not the IB mechanism as BFGCRO-DR outperforms IB-BFGMRES-DR gradually. This observation is highlighted in the right plot of Figure 6, where the benefit of using IB-BFGCRO-DR rather than BFGCRO-DR does shrink when compared to previous experiments and is only about 8%. This example also illustrate the benefit of combining the two numerical features IB and subspace recycling as IB-BGCRO-DR is the method that requires the less matrix-vector products (and preconditioning applications) as well as the less iterations as it is summarized in Table 6 for various numbers of linear system families.

5 Concluding remarks

In this paper, we develop new variants of block GCRO-DR methods denoted as IB-BGCRO-DR. We demonstrate that these new solvers combine the nice numerical features of both inexact breakdown detection mechanism and subspace recycling strategy through extensive numerical experiments for solving linear systems with constant or slowing-varying left-hand sides and massive number of right-hand sides. We discuss the multiple choices for constructing the recycling subspace used in the GCRO-DR like methods and illustrate that the performance of IB-BGCRO-DR with the recycling subspace built by the commonly used Harmonic Ritz projection is not always superior to that with Rayleigh Ritz projection. Based on the inexact breakdown mechanism, we present the flexibility of the search space expansion policy that can be accommodated to find a trade-off between the computational and numerical efficiency of the solver. We also introduce a technique for monitoring individual convergence thresholds for each right-hand. To comply with mixed-precision calculation, the flexible preconditioning variant is also proposed, which would be of interest for emerging computing platforms where mixed-precision calculation could be a way to reduce data movement that is foreseen as one of the major bottleneck to reach high performance.

Acknowledgments

We would like to thank Matthieu Simonin (who developped a C++ implementation of the solver - available on https://gitlab.inria.fr/solverstack/fabulous/ - in the framework of the PRACE 6IP project) for his reading and comments on earlier version of this document.

A Other two alternatives to compute the approximate eigen-information

Proposition 4. (Strategy A [?]) At the end of a cycle of the IB-BFGCRO-DR algorithm, if the deflation space is built on the harmonic Ritz vectors $g_i^{(HR)} \in \text{span}(\widehat{\mathscr{Z}}_m)$ of A with respect to $\widehat{\mathscr{Z}}_m = [U_k \quad \mathscr{Z}_m] \in \mathbb{C}^{n \times (k+n_m)}$:

1. The harmonic Ritz pairs $(\theta_i, \widehat{\mathscr{Z}}_m g_i^{(HR)})$ for the each restart satisfy

$$\underline{\mathscr{F}}_{m}^{H}\underline{\mathscr{F}}_{m}g_{i}^{(HR)} = \theta_{j}\underline{\mathscr{F}}_{m}^{H}\widehat{\mathscr{V}}_{m+1}^{H}\widehat{\mathscr{Z}}_{m}g_{i}^{(HR)}, \quad \text{for } 1 \le i \le n_{m},$$

$$(46)$$

- for the first restart: $\widehat{\mathscr{V}}_{m+1}^H \widehat{\mathscr{Z}}_m = \left[C_k, \mathscr{V}_m, [P_{m-1}, \widetilde{W}_m] \right]^H [U_k, \mathscr{Z}_m] \in \mathbb{C}^{(k+n_m+p) \times (k+n_m)},$
- for the subsequent restart:

$$\widehat{\mathcal{V}}_{m+1}^{H}\widehat{\mathscr{Z}}_{m} = \begin{bmatrix} C_{k}^{H}U_{k} & C_{k}^{H}\mathscr{Z}_{m} \\ \begin{bmatrix} \mathbb{V}_{1}^{H}U_{k} \\ 0_{(n_{m}-p_{1})\times k} \end{bmatrix} & \mathscr{V}_{m}^{H}\mathscr{Z}_{m} \\ 0_{p\times k} & \begin{bmatrix} P_{m-1}^{H}\mathscr{Z}_{m} \\ \widetilde{W_{m}}^{H}\mathscr{Z}_{m} \end{bmatrix} \end{bmatrix}.$$
(47)

2. At restart, if $G_k^{(HR)} = \left[g_{i_1}^{(HR)}, \dots, g_{i_k}^{(HR)}\right]$ are associated with the k targeted eigenvalues, the matrices U_k^{new} and C_k^{new} to be used for the next cycle are defined by

$$U_k^{new} = \widehat{\mathscr{X}}_m G_k^{(HR)} R^{-1} = [U_k, \mathscr{Z}_m] G_k^{(HR)} R^{-1},$$
(48)

$$C_k^{new} = \widehat{\mathscr{V}}_{m+1}Q = [C_k, \mathscr{V}_m, P_{m-1}, \widetilde{W}_m]Q,$$
(49)

where Q and R are the factors of the reduced QR-factorization of $\mathscr{F}_m G_k^{(HR)}$ that ensures $AU_k^{new} = C_k^{new}$ with $(C_k^{new})^H C_k^{new} = I_k$.

- 3. The residual at restart $R_1^{new} = R_m^{old} = B AX_1^{new}$ with $X_1^{new} = X_m^{old}$ is orthogonal to C_k^{new} .
- 4. At all the restarts but the first, we have the following relation that holds

$$\operatorname{Range}(U_k^{new}) \subset \operatorname{Range}([C_k^{new}, \mathbb{V}_1]),$$
(50)

where $\mathbb{V}_1 \Lambda_1$ is the reduced QR-factorization of $R_1^{new} = R_m^{old} = \mathbb{V}_1 \Lambda_1$.

Proof. The proofs basically relay on some matrix computations as shortly described below:

• According to Definition 1, each harmonic Ritz pair $(\theta_i, \widehat{\mathscr{Z}}_m g_i^{(HR)})$ satisfies

$$\forall w \in \operatorname{Range}(A\widehat{\mathscr{Z}_m}) \quad w^H \left(A\widehat{\mathscr{Z}_m} g_i^{(HR)} - \theta_i \,\widehat{\mathscr{Z}_m} g_i^{(HR)}\right) = 0, \tag{51}$$

which equivalently becomes

$$(A\widehat{\mathscr{Z}}_m)^H (A\widehat{\mathscr{Z}}_m g_i^{(HR)} - \theta_i \,\widehat{\mathscr{Z}}_m g_i^{(HR)}) = 0.$$
(52)

Using Equation (34) leads to

$$\left(\widehat{\mathscr{V}}_{m+1}\underline{\mathscr{F}}_{m}\right)^{H}\left(\widehat{\mathscr{V}}_{m+1}\underline{\mathscr{F}}_{m}g_{i}^{(HR)}-\theta_{i}\,\widehat{\mathscr{Z}}_{m}g_{i}^{(HR)}\right)=0.$$
(53)

Because $\widehat{\mathscr{V}}_{m+1} = [C_k, \mathscr{V}_m, [P_{m-1}, \widetilde{W}_m]]$ generated at the end of cycle is orthonormal, (53) becomes

$$\underline{\mathscr{F}}_{m}^{H}\underline{\mathscr{F}}_{m}g_{i}^{(HR)} - \theta_{i}\underline{\mathscr{F}}_{m}^{H}\widehat{\mathscr{V}}_{m+1}^{H}\widehat{\mathscr{Z}}_{m}g_{i}^{(HR)} = 0,$$

which is the same as formulation (46). The corresponding simplified form of $\widehat{\mathscr{V}}_{m+1}^H \widehat{\mathscr{Z}}_m$ in the right hand side of (46) established in the second and subsequent cycles could be deduced by the tobe-proved formula (50), which means $\operatorname{Range}(U_k^{new}) \subset \operatorname{Range}([C_k^{new}, \mathbb{V}_1]) \subset \operatorname{Range}(\widehat{\mathscr{V}}_{m+1}) =$ $\operatorname{Range}([C_k^{new}, \mathbb{V}_1], \mathbb{V}_2, \ldots, \mathbb{V}_m, P_{m-1}, \widetilde{W}_m]), \forall i \in \{2, ..., m\} \quad \mathbb{V}_i^H U_k = 0_{p_i \times k} \text{ and } ([P_{m-1}, \widetilde{W}_m])^H U_k =$ $0_{p \times k}.$

- [Q, R] is the reduced QR-factorization of $\underline{\mathscr{P}}_m G_k^{(HR)}$ and multiply by $G_k^{(HR)}$ on the right both sides of Equation (34). It leads to $A\widehat{\mathscr{P}}_m G_k^{(HR)} = \widehat{\mathscr{V}}_{m+1} \underline{\mathscr{P}}_m G_k^{(HR)} = \widehat{\mathscr{V}}_{m+1} QR$, that is equivalent to $A\widehat{\mathscr{P}}_m G_k^{(HR)} R^{-1} = \widehat{\mathscr{V}}_{m+1} \underline{\mathscr{P}}_m G_k^{(HR)} R^{-1} = \widehat{\mathscr{V}}_{m+1} Q$ that concludes the proof as $\widehat{\mathscr{V}}_{m+1} Q$ is the product of two matrices with orthonormal columns so are its columns.
- The same process for proving Corollary 1.
- Prove (50): Range(U_k^{new}) ⊂ Range([C_k^{new}, V₁]). According to (52), the residuals of the harmonic Ritz pairs can be formulated in a matrix form as

$$R_m^{(HR)} = A\widehat{\mathscr{Z}}_m G_k^{(HR)} - \widehat{\mathscr{Z}}_m G_k^{(HR)} \operatorname{diag}(\theta_1, \cdots, \theta_k).$$

from which and the relationship between residual of harmonic Ritz pairs and the residual at restart: $R_m^{(HR)} = R_m \beta_{p \times k}$ proved in Section 2.3, we obtain

$$A\widehat{\mathscr{Z}}_m G_k^{(HR)} = \widehat{\mathscr{Z}}_m G_k^{(HR)} \operatorname{diag}(\theta_1, \cdots, \theta_k) + R_m \beta_{p \times k}.$$
(54)

Using (48) into $C_k^{new} = AU_k^{new}$ and from (54), we have

$$C_k^{new} = A\widehat{\mathscr{Z}}_m G_k^{(HR)} R^{-1},$$

= $\widehat{\mathscr{Z}}_m G_k^{(HR)} \operatorname{diag}(\theta_1, \cdots, \theta_k) R^{-1} + R_m \beta_{p \times k} R^{-1},$
= $\widehat{\mathscr{Z}}_m G_k^{(HR)} \operatorname{diag}(\theta_1, \cdots, \theta_k) R^{-1} + \mathbb{V}_1 \Lambda_1 \beta_{p \times k} R^{-1},$

so that

$$[C_k^{new}, \mathbb{V}_1] = [\widehat{\mathscr{Z}}_m G_k^{(HR)}, \mathbb{V}_1] \begin{bmatrix} \operatorname{diag}(\theta_1, \cdots, \theta_k) R^{-1} & 0_{k \times p} \\ \Lambda_1 \beta_{p \times k} R^{-1} & I_p \end{bmatrix},$$
(55)

By (48) we also have: $U_k^{new} = \widehat{\mathscr{Z}_m} G_k^{(HR)} R^{-1}$. That shows that

$$\operatorname{Range}(U_k^{new}) \subset \operatorname{Range}([\widehat{\mathscr{Z}_m}G_k^{(HR)}, \mathbb{V}_1]) = \operatorname{Range}([C_k^{new}, \mathbb{V}_1]).$$

Proposition 5. (Strategy B [?]) At the end of a cycle of the IB-BFGCRO-DR algorithm, if the deflation space is built on the harmonic Ritz vectors $g_i^{(HR)} \in \operatorname{span}(\widehat{\mathscr{V}}_m)$ of $A\widehat{\mathscr{Z}}_m\widehat{\mathscr{V}}_m^H$ with respect to $\widehat{\mathscr{V}}_m = [C_k \quad \mathscr{V}_m] \in \mathbb{C}^{n \times (k+n_m)}$:

1. The harmonic Ritz pairs $(\theta_i, \hat{\mathcal{V}}_m g_i^{(HR)})$ for the each restart satisfy

$$\underline{\mathscr{F}}_{m}^{H}\underline{\mathscr{F}}_{m}g_{i}^{(HR)} = \theta_{i}\,\mathscr{F}_{m}^{H}g_{i}^{(HR)} \quad \text{for } 1 \le i \le n_{m}, \tag{56}$$

2. At restart, if $G_k^{(HR)} = \left[g_{i_1}^{(HR)}, \dots, g_{i_k}^{(HR)}\right]$ are associated with the k targeted eigenvalues, the matrices U_k^{new} and C_k^{new} to be used for the next cycle are defined by

$$U_k^{new} = \widehat{\mathscr{Z}}_m G_k^{(HR)} R^{-1} = [U_k, \mathscr{Z}_m] G_k^{(HR)} R^{-1},$$
(57)

$$C_k^{new} = \widehat{\mathscr{V}}_{m+1}Q = [C_k, \mathscr{V}_m, P_{m-1}, \widetilde{W}_m]Q,$$
(58)

where Q and R are the factors of the reduced QR-factorization of $\underline{\mathscr{F}}_m G_k^{(HR)}$ that ensures $AU_k^{new} = C_k^{new}$ with $(C_k^{new})^H C_k^{new} = I_k$.

3. The residual at restart $R_1^{new} = R_m^{old} = B - AX_1^{new}$ with $X_1^{new} = X_m^{old}$ is orthogonal to C_k^{new} .

Proof. Given the proof essentially follows the same arguments as the ones developed for Proposition 4 or 3, the details are omitted here. \Box

Although the Strategy A depicted in Proposition 4 is the most efficient way among the possible three strategies described in [?] for approximating the eigen-information of the coefficient matrix A, the computational cost of the last n_m columns of $\widehat{\mathscr{V}}_{m+1}^H \widehat{\mathscr{Z}}_m$ as shown in the right-hand side of Equation (47) is too heavy especially with larger n_m . Therefore, another possible alternatives are considered to reduce the computational cost of solving such general eigen-solving problem. Inspired from the way of computing eigen-information under the context of flexible GMRES with deflated restarting (FGMRES-DR) as shown in [?, Proposition 1], Strategy B shown in Proposition 5 is described for the IB-BFGCRO-DR, while which turns out to be not that suitable under the GCRO-DR context by numerical results shown in Table 7. Thus, the Strategy C is devised and described in Proposition 3, which has the same sense as Strategy A but with a lower computational cost of solving the general eigen-solving problem thanks to the structure of $\widehat{\mathscr{V}}_{m+1}^H \mathcal{W}_m = [\mathscr{T}_m \ O_p]^T$ with the simplified form \mathscr{T}_m as shown in Equation (36). From Table 7, it is easy to observed that the numerical result of IB-BFGCRO-DR with Strategy C is approximate to that with Strategy A through the later one costs the fewest mvps and its.

Family number	Method	mvps	its
	IB-BFGCRO-DR (Strategy A)	1750	139
3	IB-BFGCRO-DR (Strategy B)	2006	171
	IB-BFGCRO-DR (Strategy C)	1797	145

Table 7: Numerical results of IB-BFGCRO-DR with three kinds of strategies in terms of mvps and its, in which the involving parameters for QCD matrix are set to be p = 12, $m_d = 15 \times p = 180$ and k = 90.

B Proof of Proposition 3

Proof. The proofs basically relay on some matrix computations as shortly described below:

• According to Definition 1, each harmonic Ritz pair $(\theta_i, \mathcal{W}_m g_i^{(HR)})$ satisfies

$$\forall w \in \operatorname{Range}(A\widehat{\mathscr{Z}}_m \mathcal{W}_m^{\dagger} \mathcal{W}_m) \quad w^H \left(A\widehat{\mathscr{Z}}_m \mathcal{W}_m^{\dagger} \mathcal{W}_m g_i^{(HR)} - \theta_i \, \mathcal{W}_m g_i^{(HR)}\right) = 0.$$
(59)

Because \mathcal{W}_m is initially set to be equal to \mathscr{V}_m and then is updated by (38), which has full column rank, taking a left inverse for the Moore-Penrose inverse of \mathcal{W}_m makes $\mathcal{W}_m^{\dagger}\mathcal{W}_m = I$. Therefore, the second formula of (59) equivalently becomes

$$(A\widehat{\mathscr{Z}}_m)^H (A\widehat{\mathscr{Z}}_m g_i^{(HR)} - \theta_i \,\mathcal{W}_m g_i^{(HR)}) = 0.$$
(60)

Using Equation (34) leads to

$$\left(\widehat{\mathscr{V}}_{m+1}\underline{\mathscr{F}}_{m}\right)^{H}\left(\widehat{\mathscr{V}}_{m+1}\underline{\mathscr{F}}_{m}g_{i}^{(HR)}-\theta_{i}\,\mathcal{W}_{m}g_{i}^{(HR)}\right)=0.$$
(61)

Because $\widehat{\mathscr{V}}_{m+1} = [C_k, \mathscr{V}_m, [P_{m-1}, \widetilde{W}_m]]$ generated at the end of each cycle is orthonormal, (61) becomes

$$\underline{\mathscr{F}}_{m}^{H}\underline{\mathscr{F}}_{m}g_{i}^{(HR)} - \theta_{i}\underline{\mathscr{F}}_{m}^{H}\widehat{\mathscr{V}}_{m+1}^{H}\mathcal{W}_{m}g_{i}^{(HR)} = 0$$

which is the same as formulation (35). The corresponding alternative form (37) with simplified right-hand side established in the second and subsequent cycles could be deduced by the (2×1) block structure of \mathscr{F} in Equation (16) and the equality $\widehat{\mathscr{V}}_{m+1}^H \mathscr{W}_m = [\mathscr{T}_m \quad O_p]^T$ that comes from the to-be-proved formula (41), which means $\operatorname{Range}(\mathscr{W}_k^{new}) \subset \operatorname{Range}([C_k^{new}, \mathbb{V}_1]) \subset \operatorname{Range}(\widehat{\mathscr{V}}_{m+1}) = \operatorname{Range}([C_k^{new}, \mathbb{V}_1], \mathbb{V}_2, \ldots, \mathbb{V}_m, P_{m-1}, \widetilde{W}_m]), \forall i \in \{2, ..., m\} \quad \mathbb{V}_i^H \mathscr{W}_k = 0_{p_i \times k} \text{ and } ([P_{m-1}, \widetilde{W}_m])^H \mathscr{W}_k = 0_{p \times k}.$

- [Q, R] is the reduced QR-factorization of $\underline{\mathscr{F}}_m G_k^{(HR)}$ and multiply by $G_k^{(HR)}$ on the right both sides of Equation (34). It leads to $A\widehat{\mathscr{F}}_m G_k^{(HR)} = \widehat{\mathscr{V}}_{m+1} \underline{\mathscr{F}}_m G_k^{(HR)} = \widehat{\mathscr{V}}_{m+1} QR$, that is equivalent to $A\widehat{\mathscr{F}}_m G_k^{(HR)} R^{-1} = \widehat{\mathscr{V}}_{m+1} \underline{\mathscr{F}}_m G_k^{(HR)} R^{-1} = \widehat{\mathscr{V}}_{m+1} Q$ that concludes the proof as $\widehat{\mathscr{V}}_{m+1} Q$ is the product of two matrices with orthonormal columns so are its columns.
- The same process for proving Corollary 1.
- Prove (41): Range(W^{new}_k) ⊂ Range([C^{new}_k, V₁]). According to (60), the residuals of the harmonic Ritz pairs can be formulated in a matrix form as

$$R_m^{(HR)} = A \widehat{\mathscr{Z}_m} G_k^{(HR)} - \mathcal{W}_m G_k^{(HR)} \operatorname{diag}(\theta_1, \cdots, \theta_k),$$

from which and the relationship between residuals of harmonic Ritz pairs and the linear system residuals at restart: $R_m^{(HR)} = R_m \beta_{p \times k}$ proved in Section 2.3, we obtain

$$A\widehat{\mathscr{Z}}_m G_k^{(HR)} = \mathcal{W}_m G_k^{(HR)} \operatorname{diag}(\theta_1, \cdots, \theta_k) + R_m \beta_{p \times k}.$$
(62)

Using (39) into $C_k^{new} = AU_k^{new}$ and from (62), we have

$$C_k^{new} = A \widehat{\mathscr{Z}}_m G_k^{(HR)} R^{-1},$$

= $\mathcal{W}_m G_k^{(HR)} \operatorname{diag}(\theta_1, \cdots, \theta_k) R^{-1} + R_m \beta_{p \times k} R^{-1},$
= $\mathcal{W}_m G_k^{(HR)} \operatorname{diag}(\theta_1, \cdots, \theta_k) R^{-1} + \mathbb{V}_1 \Lambda_1 \beta_{p \times k} R^{-1},$

Inria

so that

$$\begin{bmatrix} C_k^{new}, \mathbb{V}_1 \end{bmatrix} = \begin{bmatrix} \mathcal{W}_m G_k^{(HR)}, \mathbb{V}_1 \end{bmatrix} \begin{bmatrix} \operatorname{diag}(\theta_1, \cdots, \theta_k) R^{-1} & 0_{k \times p} \\ \Lambda_1 \beta_{p \times k} R^{-1} & I_p \end{bmatrix}.$$
(63)

By (38) we also have: $\mathcal{W}_k^{new} = \mathcal{W}_m G_k^{(HR)} R^{-1}$. That shows that

$$\operatorname{Range}(\mathcal{W}_{k}^{new}) \subset \operatorname{Range}([\mathcal{W}_{m}G_{k}^{(HR)}, \mathbb{V}_{1}]) = \operatorname{Range}([C_{k}^{new}, \mathbb{V}_{1}]).$$

C IB-BFGMRES-DR: Block flexible GMRES with inexact breakdowns and deflated restarting

C.1 Block flexible Arnoldi with inexact breakdowns

Starting from an orthonormal block vector \mathbb{V}_1 obtained from the reduced *QR*-factorization of the initial residual ${}^1 R_0 = B - AX_0 = \mathbb{V}_1\Lambda_1$, Algorithm 2 describes details about the block flexible Arnoldi process used to construct a pair of orthonormal basis. In the no exact breakdown situation, i.e., $p_{j+1} = p_j = \ldots = p_1 = p$, the whole columns of \mathbb{W}_j in step 10 of Algorithm 2 have been used to enlarge the search space, and then the block Arnoldi relation at the *j*th iteration is obtained as

$$A\mathscr{Z}_{j} = \mathscr{V}_{j}\mathscr{H}_{j} + [0_{n \times n_{j-1}}, \quad \mathbb{W}_{j}] = \mathscr{V}_{j+1}\underline{\mathscr{H}}_{j}, \tag{64}$$

in which $\mathscr{Z}_j = [\mathscr{M}_1(\mathbb{V}_1), ..., \mathscr{M}_m(\mathbb{V}_j)], \mathscr{V}_j = [\mathbb{V}_1, ..., \mathbb{V}_j] \in \mathbb{C}^{n \times n_j}$ $(n_j = j \times p)$ contains orthonormal columns and $\mathscr{H}_j = \begin{bmatrix} \mathscr{H}_j \\ 0...0 & H_{j+1,j} \end{bmatrix} \in \mathbb{C}^{n_{j+1} \times n_j}$ composed by square matrices $H_{j+1,j} \in \mathbb{C}^{p_j \times p_j}$ $(p_j = p)$ is a block upper Hessenberg matrix. The minimum residual norm solution in the affine space $X_0 + \text{Range}(\mathscr{Z}_j)$ can be written as $X_j = X_0 + \mathscr{Z}_j Y_j$ where

$$Y_j = \operatorname*{argmin}_{Y \in \mathbb{C}^{n_j \times p}} \|\tilde{\Lambda}_j - \underline{\mathscr{H}}_j Y\|_F$$

and $\tilde{\Lambda}_j = \mathscr{V}_{j+1}^H R_0 = (\Lambda_1, 0_{n_j \times p})^T$, the columns of $\tilde{\Lambda}_j$ are the components of the individual initial residual in the residual space \mathscr{V}_{j+1} .

Algorithm 2 BLOCK FLEXIBLE ARNOLDI PROCEDURE WITH BLOCKWISE MODIFIED GRAM-SCHMIDT ORTHOGONALIZATION:

1: Given a nonsingular coefficient matrix $A \in \mathbb{C}^{n \times n}$, choose a unitary matrix V_1 of size $n \times p$ 2: for j = 1, 2, ..., m do 3: Choose a (possibly nonlinear) preconditioning operator \mathcal{M}_j $Z_j = \mathscr{M}_j(\mathbb{V}_j)$ 4: Compute $\mathbb{W}_j = AZ_j$ 5: for $i = 1, 2, \dots, j$ do $H_{i,j} = \mathbb{V}_i^H \mathbb{W}_j$ $\mathbb{W}_j = \mathbb{W}_j - \mathbb{V}_i H_{i,j}$ 6: 7: 8: 9: end for $\mathbb{W}_{j} = \mathbb{V}_{j+1}H_{j+1,j}$ (reduced *QR*-factorization) 10: 11: end for

When an inexact breakdown occurs up to iteration j in Algorithm 2, the dimension of the approximation space Range(\mathscr{Z}_j) generated at the jth iteration is no longer equal to $j \times p$ but equal to $n_j = \sum_{i=1}^{j} p_i$ with $n_j < j \times p$. According to the inexact breakdown detecting mechanism in IB-BGMRES [?], the block flexible Arnoldi with inexact breakdowns² and equation (10) developed by Robbé and Sadkane [?], the

 $\mathscr{L}_{1,1:j} = \mathscr{V}_j^H(A\mathscr{M}_j(\mathbb{V}_j)), \ W_j = A\mathscr{M}_j(\mathbb{V}_j) - \mathscr{V}_j\mathscr{L}_{1,1:j}, \ \text{where} \ \mathscr{L}_{1,1:j} \ \text{is a block column matrix.}$

¹Out of simplicity, the initial residual R_0 in here is assumed to be of full column rank, while such assumption could be removed by introducing inexact breakdown detection in R_0 as the contents described in Appendix F.

²The block flexible Arnoldi with inexact breakdowns is obtained by changing the step 4 of Algorithm 3 of Appendix D into 4: Orthogonalize $A\mathcal{M}_j(\mathbb{V}_j)$ against previous block orthonormal vector $\mathcal{V}_j = [\mathbb{V}_1, \dots, \mathbb{V}_j]$ as

Equation (64) could be extended into

$$A\mathscr{Z}_{j} = \mathscr{V}_{j}\mathscr{H}_{j} + [\mathcal{Q}_{j-1}, \ \mathbb{W}_{j}], \tag{65}$$

where $Q_{j-1} = [Q_1, \dots, Q_{j-1}] \in \mathbb{C}^{n \times n_{j-1}}$ is rank deficient and accounts for all the abandoned directions.

In order to characterize a minimum norm solution in the space spanned by \mathscr{Z}_j using Equation (65) we need to form an orthonormal basis of the space spanned by $[\mathscr{V}_j, \mathcal{Q}_{j-1}, \mathbb{W}_j]$. This is performed by first orthogonalizing \mathcal{Q}_{j-1} against \mathscr{V}_j , that is $\widetilde{\mathcal{Q}}_{j-1} = (I - \mathscr{V}_j \mathscr{V}_j^H) \mathcal{Q}_{j-1}$. Because \mathcal{Q}_{j-1} is of low rank so is $\widetilde{\mathcal{Q}}_{j-1}$ that can be written as formula (12). Next \mathbb{W}_j , that is already orthogonal to \mathscr{V}_j , is made to be orthogonal to P_{j-1} with $\mathbb{W}_j - P_{j-1}E_j$ where $E_j = P_{j-1}^H \mathbb{W}_j$; then one computes $\widetilde{W}_j D_j$ the reduced QR-factorization of $\mathbb{W}_j - P_{j-1}E_j$. Eventually, the columns of the matrix $[\mathscr{V}_j, P_{j-1}, \widetilde{W}_j]$ form an orthonormal basis of the space spanned by $[\mathscr{V}_j, \mathcal{Q}_{j-1}, \mathbb{W}_j]$.

With this new basis Equation (65) writes

$$A\mathscr{Z}_{j} = \left[\mathscr{V}_{j}, [P_{j-1}, \widetilde{W}_{j}]\right] \underline{\mathscr{\tilde{F}}}_{j},$$
(66)

where $\underline{\tilde{\mathscr{F}}}_{j} = \begin{bmatrix} \mathscr{L}_{j} \\ \widetilde{\mathbb{H}}_{j} \end{bmatrix} \in \mathbb{C}^{(n_{j}+p) \times n_{j}}$ with $\tilde{\mathbb{H}}_{j} = \begin{bmatrix} G_{j-1} & E_{j} \\ 0 & D_{j} \end{bmatrix} \in \mathbb{C}^{p \times n_{j}}$ and $\mathscr{L}_{j} \in \mathbb{C}^{n_{j} \times n_{j}}$ owns the same details as described in formula (13), which is no longer a block upper Hessenberg as shown in the right-hand sides of (64) as soon as inexact breakdown occurs, i.e., $\exists \ell \ Q_{\ell} \neq 0$.

The numerical mechanism to select V_{j+1} out of $\left[P_{j-1}, \widetilde{W}_{j}\right]$ follows the same ideas as discussed in [?, ?] within the context of block GMRES. The governing idea consists in building the orthonormal basis for the directions that contribute the most to the individual residual norms and make them larger than the target threshold $\epsilon^{(R)}$. Based on the SVD of the coordinate vector of the least-square residual $\Lambda_{j} - \widetilde{\mathscr{F}}_{j}Y_{j} = \mathbb{U}_{1,L}\Sigma_{1}\mathbb{V}_{1,R}^{H} + \mathbb{U}_{2,L}\Sigma_{2}\mathbb{V}_{2,R}^{H}$ where Σ_{1} contains the singular values larger than the prescribed threshold $\epsilon^{(R)}$, they decompose $\mathbb{U}_{1,L} = \begin{pmatrix} \mathbb{U}_{1}^{(1)} \\ \mathbb{U}_{1}^{(2)} \end{pmatrix}$ in accordance with $\left[\mathscr{V}_{j}, \left[P_{j-1}, \widetilde{W}_{j}\right]\right]$, that is $\mathbb{U}_{1}^{(1)} \in \mathbb{C}^{n_{j} \times p}$ and $\mathbb{U}_{2}^{(2)} \in \mathbb{C}^{p \times p}$. Because, the objective is to construct orthonormal basis we consider $[\mathbb{W}_{1}, \mathbb{W}_{2}]$ unitary so that Range(\mathbb{W}_{1}) = Range($\mathbb{U}_{1}^{(2)}$). The new set of orthonormal vectors selected to expand the search space as formula (18), which contributes the most to the residual. We do not give the detailed calculation and refer to [?] for a complete description, but only state that via this decomposition the main terms that appear in Equation (66) can be computed incrementally by an alternative formulation:

$$A\mathscr{Z}_j = \mathscr{V}_{j+1}\underline{\mathscr{L}}_j + \widetilde{\mathcal{Q}}_j, \tag{67}$$

with $\underline{\mathscr{L}}_{j} = \begin{bmatrix} \mathscr{L}_{j} \\ V_{j+1}\mathcal{Q}_{j-1} & \mathrm{H}_{j+1,j} \end{bmatrix}$, where $\mathscr{L}_{j} = \begin{bmatrix} H_{1,j} \\ \underline{\mathscr{L}}_{j-1} & \vdots \\ H_{j,j} \end{bmatrix}$, the last block row of $\underline{\mathscr{L}}_{j}$ at next

iteration (j + 1) is given by $\underline{\mathscr{L}}_{j+1,:} = \mathbb{W}_1^H \mathbb{H}_j$. The last block column of \mathscr{L}_{j+1} results from the block flexible Arnoldi orthogonalization. The new compressed form of the abandoned direction $\widetilde{\mathcal{Q}}_j$ is given by the new orthonomal set of vectors

$$P_j = \left[P_{j-1}, \widetilde{W}_j\right] \mathbb{W}_2,\tag{68}$$

and the complementary part of V_{j+1} and their components in the space spanned by P_j are $G_j = \mathbb{W}_2^H \mathbb{H}_j$.

Consequently, in one cycle of IB-BFGMRES-DR, once the maximum size of the space has been reached, we have

$$A\mathscr{Z}_m = \left[\mathscr{V}_m, [P_{m-1}, \widetilde{W}_m]\right] \underline{\widetilde{\mathscr{F}}}_m, \tag{69}$$

$$A\mathscr{Z}_m = \mathscr{V}_{m+1}\underline{\mathscr{Q}}_m + \widetilde{\mathcal{Q}}_m, \tag{70}$$

$$X_{m} = X_{0} + \mathscr{Z}_{m}Y_{m},$$

$$R_{m} = \left[\mathscr{V}_{m}, \left[P_{m-1}, \widetilde{W}_{m}\right]\right] \left(\tilde{\Lambda}_{m} - \underline{\widetilde{\mathscr{F}}}_{m}Y_{m}\right),$$

$$(71)$$

$$(72)$$

$$Y_m = \operatorname{argmin}_{Y \in \mathbb{C}^{n_m \times p}} \left\| \tilde{\Lambda}_m - \underline{\tilde{\mathscr{P}}}_m Y \right\|_F, \tilde{\Lambda}_m = [\Lambda_1^T, 0_{p \times n_m}]^T.$$

C.2 Harmonic Ritz vectors and residuals

We first illustrate how to compute the harmonic Ritz vectors used for deflation as described in Proposition 6 and then discuss the relation between the linear system residuals and the residuals of harmonic Ritz vectors at the restart of IB-BFGMRES-DR.

Proposition 6. At the end of a cycle of IB-BFGMRES-DR, the updating of deflated restarting used in next cycle relies on the computation of k harmonic Ritz vectors $Y_k = \mathscr{V}_m G_k^{(HR)}$ of $A\mathscr{Z}_m \mathscr{V}_m^H$ with respect to Range (\mathscr{V}_m) , where each harmonic Ritz pair $(\theta_j, \mathscr{V}_m g_j^{(HR)})$ computed at the end of cycle is supposed to satisfy

$$(\mathscr{L}_m + \mathscr{L}_m^{-H} \,\tilde{\mathbb{H}}_m^H \tilde{\mathbb{H}}_m) g_j^{(HR)} = \theta_j \, g_j^{(HR)} \quad \text{for } 1 \le j \le k,$$
(73)

where $\mathscr{L}_m \in \mathbb{C}^{n_m \times n_m}$ and $\tilde{\mathbb{H}}_m \in \mathbb{C}^{p \times n_m}$.

Proof. According to Definition 1, each harmonic Ritz pair $(\theta_j, \mathscr{V}_m g_j^{(HR)})$ satisfies

$$\forall w \in \operatorname{Range}(A\mathscr{Z}_m \mathscr{V}_m^H \mathscr{V}_m) \quad w^H \left(A\mathscr{Z}_m \mathscr{V}_m^H \mathscr{V}_m g_j^{(HR)} - \theta_j \, \mathscr{V}_m g_j^{(HR)}\right) = 0$$

which is equivalent to

$$(A\mathscr{Z}_m)^H \left(A\mathscr{Z}_m g_j^{(HR)} - \theta_j \,\mathscr{V}_m g_j^{(HR)}\right) = 0,$$

by the orthonormality of \mathscr{V}_m . Substituting (69) into the above equation yields

$$\left(\left[\mathscr{V}_{m},\left[P_{m-1},\widetilde{W}_{m}\right]\right]\underline{\tilde{\mathscr{F}}}_{m}\right)^{H}\left(\left[\mathscr{V}_{j},\left[P_{m-1},\widetilde{W}_{m}\right]\right]\underline{\tilde{\mathscr{F}}}_{m}g_{j}^{(HR)}-\theta_{j}\,\mathscr{V}_{m}\,g_{j}^{(HR)}\right)=0.$$
(74)

Because of the structure of $\underline{\tilde{\mathscr{F}}}_m$ and the orthonormality of $[\mathscr{V}_m, P_{m-1}, \widetilde{W}_m]$, (74) becomes

$$(\mathscr{L}_m^H \mathscr{L}_m + \tilde{\mathbb{H}}_m^H \tilde{\mathbb{H}}_m) g_j^{(HR)} = \theta_j \, \mathscr{L}_m^H g_j^{(HR)}, \tag{75}$$

which completes the proof since \mathscr{L}_m is assumed to be nonsingular.

Assume $R_m^{LS} = \left(\tilde{\Lambda}_m - \underline{\tilde{\mathscr{F}}}_m Y_m\right) \in \mathbb{C}^{(n_m+p) \times p}$, the residual of linear system presented in (72) could be simplified as

$$R_m = \left[\mathscr{V}_m, \left[P_{m-1}, \widetilde{W}_m\right]\right] R_m^{LS} \in \mathbb{C}^{n \times p}.$$
(76)

Denote the corresponding residual of harmonic vectors as R_m^{har} similarly, which owns form as

$$R_m^{har} = A \mathscr{Z}_m G_k^{(HR)} - \mathscr{V}_m G_k^{(HR)} \operatorname{diag}(\theta_1, \dots, \theta_k) \in \mathbb{C}^{n \times k}.$$
(77)

Inria

Given that both R_m and R_m^{har} are resided in the subspace $\operatorname{Range}(\left[\mathscr{V}_m, [P_{m-1}, \widetilde{W}_m]\right]) \in \mathbb{C}^{n \times (n_m + p)}$ and are orthogonal to the same subspace $\operatorname{Range}(A\mathscr{Z}_m) \in \mathbb{C}^{n \times n_m}$. Therefore, the residuals of linear system R_m and the residuals of harmonic Ritz vectors R_m^{har} are in the same *p*-dimensional space denoted as $\operatorname{Range}(A\mathscr{Z}_m)^{\perp} \cap \operatorname{Range}(\left[\mathscr{V}_m, [P_{m-1}, \widetilde{W}_m]\right])$, which means there exists a $\beta_{p \times k} \in \mathbb{C}^{p \times k}$ such that $R_m^{har} = R_m \beta_{p \times k}$. According to (76) and (77), such collinear relationship between the linear system residuals and residuals of harmonic Ritz vectors could be further described as the following formula

$$A\mathscr{Z}_m G_k^{(HR)} = \left[\mathscr{V}_m, [P_{m-1}, \widetilde{W}_m]\right] \underline{G} \left[\begin{array}{c} diag(\theta_1, \cdots, \theta_k) \\ \beta_{p \times k} \end{array} \right], \tag{78}$$

where $G_k^{(HR)} = [g_1^{(HR)}, \dots, g_k^{(HR)}] \in \mathbb{C}^{n_m \times k}, \ \underline{G} = \begin{bmatrix} G_k^{(HR)} & R_m^{LS} \\ 0_{p \times k} & R_m^{LS} \end{bmatrix} \in \mathbb{C}^{(n_m + p) \times (k+p)}, \ \beta_{p \times k} = \begin{bmatrix} G_k^{(HR)} & R_m^{LS} \\ 0_{p \times k} & R_m^{LS} \end{bmatrix}$

 $(\beta_1, \cdots, \beta_k) \in \mathbb{C}^{p \times k}$ and $\beta_i \in \mathbb{C}^p$ $(1 \le i \le k)$. Based on (66) and the orthonormality of $[\mathscr{V}_m, [P_{m-1}, \widetilde{W}_m]]$, relation (78) can be also expressed as

$$\underline{\tilde{\mathscr{P}}}_{m}G_{k}^{(HR)} = \underline{G} \begin{bmatrix} diag(\theta_{1}, \cdots, \theta_{k}) \\ \beta_{p \times k} \end{bmatrix},$$
(79)

which is the block form of Equation (3.4) shown in [?, Lemma3.3].

C.3 Flexible block GMRES with inexact breakdowns at restart

In this subsection, the forthcoming Theorem 2 will be presented to illustrate that the flexible Arnoldi relation with inexact breakdowns described in (66) and (67) (or in (69) and (70)) still hold at restart. Firstly, let us denote $\underline{G} = Q_{\underline{G}}R_{\underline{G}}$ the reduced QR-factorization of \underline{G} shown in (79) and the reduced factors could be partitioned as

$$Q_{\underline{G}} = \begin{bmatrix} \Gamma_1 \\ 0_{p \times k} \end{bmatrix} \in \mathbb{C}^{(n_m + p) \times (k + p)}, \tag{80}$$

$$R_{\underline{G}} = \begin{bmatrix} \Theta_1 \\ 0_{p \times k} \end{bmatrix} \in \mathbb{C}^{(n_m + p) \times (k + p)}, \tag{81}$$

with $\Gamma_1 = Q_{\underline{G}}(1:n_m, 1:k), \Gamma_2 = Q_{\underline{G}}(:, k+1:k+p), \Theta_1 = R_{\underline{G}}(1:n_m, 1:k), \Theta_2 = R_{\underline{G}}(:, k+1:k+p)$ and

$$G_k^{(HR)} = \Gamma_1 \Theta_1, \tag{82}$$

$$R_m^{LS} = Q_{\underline{G}}\Theta_2. \tag{83}$$

Theorem 2. At each restart of block flexible GMRES with inexact breakdowns and deflated restarting, the initial block-flexible-Arnoldi-like relation (66) and (67) still hold in exact arithmtic as

$$A\mathscr{Z}_{1}^{new} = \left[\mathscr{V}_{1}^{new}, [P_{0}, \widetilde{W}_{1}]^{new}\right] \underline{\tilde{\mathscr{Z}}}_{1}^{new}, \tag{84}$$

$$A\mathscr{Z}_{1}^{new} = \mathscr{V}_{2}^{new} \mathscr{L}_{1}^{new} + \widetilde{\mathcal{Q}}_{1}^{new}, \tag{85}$$

$$R_0^{new} = R_m = \left[\mathscr{V}_1^{new}, [P_0, \widetilde{W}_1]^{new} \right] \tilde{\Lambda}_1^{new} \text{ and } \tilde{\Lambda}_1^{new} = \Theta_2,$$
(86)

RR n° 9393

with

$$\begin{split} \mathscr{Z}_{1}^{new} &= \mathscr{Z}_{m}\Gamma_{1}, \left[\mathscr{V}_{1}^{new}, [P_{0}, \widetilde{W}_{1}]^{new}\right] = \left[\mathscr{V}_{m}, [P_{m-1}, \widetilde{W}_{m}]\right] Q_{\underline{C}}, \\ \mathscr{V}_{1}^{new} &= \mathscr{V}_{m}\Gamma_{1}, [P_{0}, \widetilde{W}_{1}]^{new} = \left[\mathscr{V}_{m}, [P_{m-1}, \widetilde{W}_{m}]\right] \Gamma_{2}, \\ \widetilde{\mathscr{Z}}_{1}^{new} &= \left[\begin{array}{c} \mathscr{L}_{1}^{new} \\ \widetilde{\mathbb{H}}_{1}^{new} \end{array} \right] and \mathscr{L}_{1}^{new} = \Gamma_{1}^{H}\mathscr{L}_{m}\Gamma_{1}, \tilde{\mathbb{H}}_{1}^{new} = \Gamma_{2}^{H}\widetilde{\mathscr{F}}_{m}\Gamma_{1}, \\ \\ \mathbb{V}_{2}^{new} &= [P_{0}, \widetilde{W}_{1}]^{new} \mathbb{W}_{1}^{new H}, \mathscr{V}_{2}^{new} = [\mathscr{V}_{1}^{new} \mathbb{V}_{2}^{new}], \\ \\ \mathscr{L}_{2,:}^{new} &= \mathbb{W}_{1}^{new H} \widetilde{\mathbb{H}}_{1}^{new}, \underline{\mathscr{L}}_{1}^{new} = \left[\begin{array}{c} \mathscr{L}_{1}^{new} \\ \mathscr{L}_{2,:}^{new} \end{array} \right], \\ \\ P_{1}^{new} &= [P_{0}, \widetilde{W}_{1}]^{new} \mathbb{W}_{2}^{new}, G_{1}^{new} = \mathbb{W}_{2}^{new H} \widetilde{\mathbb{H}}_{1}^{new}, \widetilde{\mathscr{Q}}_{1}^{new} = P_{1}^{new} G_{1}^{new} \end{split}$$

where \mathbb{W}_1^{new} and \mathbb{W}_2^{new} satisfy

$$\operatorname{Range}(\mathbb{W}_{1}^{new}) = \operatorname{Range}(\mathbb{U}_{1}^{new(2)}) \text{ with } \mathbb{U}_{1,L}^{new} = \begin{bmatrix} \mathbb{U}_{1}^{new(1)} \\ \mathbb{U}_{1}^{new(2)} \end{bmatrix} \text{ and } [\mathbb{W}_{1}^{new} \mathbb{W}_{2}^{new}] \text{ is unitary}$$

with

$$\tilde{\Lambda}_{1}^{new} - \underline{\tilde{\mathscr{I}}}_{1}^{new}Y_{1}^{new} = \mathbb{U}_{1,L}^{new}\Sigma_{1}^{new}\mathbb{V}_{1,R}^{new\,H} + \mathbb{U}_{2,L}^{new}\Sigma_{2}^{new}\mathbb{V}_{2,R}^{new\,H}$$

where $\sigma_{min}(\Sigma_1^{new}) \ge \epsilon^{(R)} \ge \sigma_{max}(\Sigma_2^{new})$, the SVD to detect inexact breakdown in the restarting block residual where

$$Y_1^{new} = \underset{Y \in \mathbb{C}^{n_1 \times p}}{\operatorname{argmin}} \left\| \tilde{\Lambda}_1^{new} - \underline{\tilde{\mathscr{F}}}_1^{new} Y \right\|_F$$

Proof. Starting from the relationship between residual and harmonic Ritz vectors as shown in (78), let's substitute \underline{G} by these reduced factors $Q_{\underline{G}}$ in (80) and $R_{\underline{G}}$ in (81) obtained by its reduced QR-factorization and change $G_k^{(HR)}$ by relation (82), then we have

$$A\mathscr{Z}_m\Gamma_1 = \left[\mathscr{V}_m, [P_{m-1}, \widetilde{W}_m]\right] Q_{\underline{G}} R_{\underline{G}} \left[\begin{array}{c} diag(\theta_1, \cdots, \theta_k) \\ \beta_{p \times k} \end{array}\right] \Theta_1^{-1}$$

by the nonsingularity of Θ_1 , which could be rewritten as

$$A\mathscr{Z}_m\Gamma_1 = \left[\mathscr{V}_m\Gamma_1, [\mathscr{V}_m, [P_{m-1}, \widetilde{W}_m]]\Gamma_2\right] R_{\underline{G}} \left[\begin{array}{c} diag(\theta_1, \cdots, \theta_k) \\ \beta_{p \times k} \end{array}\right] \Theta_1^{-1}$$
(87)

because of the partition of $Q_{\underline{G}}$ shown in (80). Then, repeating the same processes described above, the corresponding formula (79) could also be reformed as

$$\tilde{\underline{\mathscr{F}}}_m \Gamma_1 = Q_{\underline{G}} R_{\underline{G}} \begin{bmatrix} diag(\theta_1, \cdots, \theta_k) \\ \beta_{p \times k} \end{bmatrix} \Theta_1^{-1},$$

from which, we have

$$R_{\underline{G}} \begin{bmatrix} diag(\theta_1, \cdots, \theta_k) \\ \beta_{p \times k} \end{bmatrix} \Theta_1^{-1} = Q_{\underline{G}}^H \underline{\tilde{\mathscr{F}}}_m \Gamma_1.$$

According to the structure of $Q_{\underline{G}}$ and \mathscr{F}_m as shown in (80) and (66), we obtain

$$R_{\underline{G}} \begin{bmatrix} diag(\theta_1, \cdots, \theta_k) \\ \beta_{p \times k} \end{bmatrix} \Theta_1^{-1} = \begin{bmatrix} \Gamma_1^{\mathrm{H}} \mathscr{L}_{\mathrm{m}} \Gamma_1 \\ \Gamma_2^{H} \underline{\widetilde{\mathscr{I}}}_m \Gamma_1 \end{bmatrix}.$$
(88)

Inria

If we denote

$$\begin{aligned} \mathscr{Z}_{1}^{new} &= \mathscr{Z}_{m}\Gamma_{1}, \, \mathscr{V}_{1}^{new} = \mathscr{V}_{m}\Gamma_{1}, \, [P_{0},\widetilde{W}_{1}]^{new} = \left[\mathscr{V}_{m}, [P_{m-1},\widetilde{W}_{m}]\right]\Gamma_{2}, \\ \mathscr{L}_{1}^{new} &= \Gamma_{1}^{H}\mathscr{L}_{m}\Gamma_{1}, \, \tilde{\mathbb{H}}_{1}^{new} = \Gamma_{2}^{H}\underline{\tilde{\mathscr{F}}}_{m}\Gamma_{1}, \underline{\tilde{\mathscr{F}}}_{1}^{new} = \left[\begin{array}{c}\mathscr{L}_{1}^{new}\\ \overline{\mathbb{H}}_{1}^{new}\end{array}\right], \end{aligned}$$

and substitute (88) into (87), then (84) is proven. Next, show that equality (85) holds. Given $[\mathbb{W}_1^{new}, \mathbb{W}_2^{new}]$ is unitary, we have

$$[P_0,\widetilde{W}_1]^{new} = [P_0,\widetilde{W}_1]^{new} [\mathbb{W}_1^{new\,H} \mathbb{W}_1^{new} + \mathbb{W}_2^{new\,H} \mathbb{W}_2^{new}],$$

and substituting this into (84) gives

$$\begin{split} A\mathscr{Z}_{1}^{new} &= \left[\mathscr{V}_{1}^{new}, [P_{0}, \widetilde{W}_{1}]^{new} [\mathbb{W}_{1}^{new \, H} \mathbb{W}_{1}^{new} + \mathbb{W}_{2}^{new \, H} \mathbb{W}_{2}^{new}]\right] \left[\begin{array}{c}\mathscr{L}_{1}^{new}\\ \widetilde{\mathbb{H}}_{1}^{new}\end{array}\right], \\ &= \mathscr{V}_{1}^{new} \mathscr{L}_{1}^{new} + [P_{0}, \widetilde{W}_{1}]^{new} [\mathbb{W}_{1}^{new \, H} \mathbb{W}_{1}^{new} + \mathbb{W}_{2}^{new \, H} \mathbb{W}_{2}^{new}] \widetilde{\mathbb{H}}_{1}^{new}, \\ &= \mathscr{V}_{1}^{new} \mathscr{L}_{1}^{new} + [P_{0}, \widetilde{W}_{1}]^{new} \mathbb{W}_{1}^{new \, H} \mathbb{W}_{1}^{new} \widetilde{\mathbb{H}}_{1}^{new} + [P_{0}, \widetilde{W}_{1}]^{new} \mathbb{W}_{2}^{new \, H} \mathbb{W}_{2}^{new} \widetilde{\mathbb{H}}_{1}^{new}, \\ &= \mathscr{V}_{1}^{new} \mathscr{L}_{1}^{new} + \mathscr{V}_{2}^{new} \mathscr{L}_{2;:}^{new} + P_{1}^{new} G_{1}^{new}, \\ &= \left[\mathscr{V}_{1}^{new} \, V_{2}^{new}\right] \left[\begin{array}{c}\mathscr{L}_{1}^{new}\\ \mathscr{L}_{2;:}^{new}\end{array}\right] + P_{1}^{new} G_{1}^{new}, \end{split}$$

which is relation (85).

From relations (76) and (83), at restart we have

$$\begin{split} R_0^{new} &= R_m = \left[\mathscr{V}_m, [P_{m-1}, \widetilde{W}_m] \right] R_m^{LS} \\ &= \left[\mathscr{V}_m, [P_{m-1}, \widetilde{W}_m] \right] Q_{\underline{G}} \Theta_2 = \left[\mathscr{V}_1^{new}, [P_0, \widetilde{W}_1]^{new} \right] \tilde{\Lambda}_1^{new}. \end{split}$$

This complete the proof.

D Block Arnoldi with inexact breakdown detection after the initial residuals

Algorithm 3 BLOCK ARNOLDI USING R-CRITERION TO DETECT INEXACT BREAKDOWNS.

- 1: Assuming $B = [b^{(1)}, \cdots, b^{(p)}] \in \mathbb{C}^{n \times p}$ is of full rank, choose the initial block guess X_0 , and compute the corresponding nonsingular initial block residual $R_0 = B - AX_0$.
- 2: Form initial unitary matrix \mathbb{V}_1 from initial block residual $R_0 = \mathbb{V}_1 \Lambda_1$ with reduced QR-factorization. Let $P_0 = 0, G_0 = 0$ and $\underline{\mathscr{L}}_0 = []$. Choose a targeted backward error ε and set the corresponding $\epsilon^{(R)}$ (or if $\|b^{(i)}\|_2 = 1$, then $\epsilon^{VA} = [\epsilon^{(1)}, \cdots, \epsilon^{(p)}]$ and $D_{\epsilon} = \text{diag}((\epsilon^{VA})^{-1})$ in step 7. *iii*. 3: for $j = 1, 2, \dots, m$ do
- Orthogonalize $A\mathbb{V}_j$ against previous block orthonormal vector $\mathscr{V}_j = [\mathbb{V}_1, \dots, \mathbb{V}_j]$ as 4:

$$\mathscr{L}_{1,1:j} = \mathscr{V}_j^H(A\mathbb{V}_j), \ W_j = A\mathbb{V}_j - \mathscr{V}_j\mathscr{L}_{1,1:j}, \ \text{where} \ \mathscr{L}_{1,1:j} \text{ is a block column matrix.}$$

- 5:
- Set $\mathscr{L}_j = [\underline{\mathscr{L}}_{j-1}, \ \mathscr{L}_{1,1:j}] \in \mathbb{C}^{n_j \times n_j}$. Orthogonalize W_j against P_{j-1} and carry out its reduced QR-factorization as 6:

$$E_j = P_{j-1}^H W_j, \quad W_j D_j = W_j - P_{j-1} E_j.$$

Compute Y_j the solution of the least-squares problem: $\min_{Y \in \mathbb{C}^{n_j \times p}} \left\| \tilde{\Lambda}_j - \underline{\tilde{\mathscr{F}}}_j Y \right\|_F$ with 7:

$$\tilde{\Lambda}_j = \begin{pmatrix} \Lambda_1 \\ 0 \end{pmatrix} \in \mathbb{C}^{(n_j + p) \times p}, \underline{\tilde{\mathscr{F}}}_j = \begin{pmatrix} \mathscr{L}_j \\ \tilde{\mathbb{H}}_j \end{pmatrix} \in \mathbb{C}^{(n_j + p) \times n_j}, \text{ and } \tilde{\mathbb{H}}_j = \begin{pmatrix} \mathbf{G}_{j-1} & \mathbf{E}_j \\ 0 & \mathbf{D}_j \end{pmatrix} \in \mathbb{C}^{p \times n_j}.$$

Based on different criteria to carry out the singular value decomposition algorithm to detect inexact breakdowns in residuals (i.e., implement 7.i., 7.ii. or 7.iii. distinguished by different color for the forward step)

7.i. if based on Section 2.2, then: $(\tilde{\Lambda}_j - \underline{\tilde{\mathscr{F}}}_j Y_j) = \mathbb{U}_{1,L} \Sigma_1 \mathbb{V}_{1,R}^H + \mathbb{U}_{2,l} \Sigma_2 \mathbb{V}_{2,R}^H$, with $\sigma_{\min}(\Sigma_1) \ge \epsilon^{(R)} > \sigma_{\max}(\Sigma_2)$.

7.ii. if computational blocking based on Section 3.1 is considered in subspace expansion policy, then: $(\tilde{\Lambda}_j - \underline{\tilde{\mathscr{F}}}_j Y_j) = \mathbb{U}_{1,L_{CB}} \Sigma_{1_{CB}} \mathbb{V}_{1,R_{CB}}^H + \mathbb{U}_{2,L_{CB}} \Sigma_{2_{CB}} \mathbb{V}_{2,R_{CB}}^H, \text{ with } \sigma_{\min}(\Sigma_{1_{CB}}) \ge \epsilon^{(R)} > \sigma_{\max}(\Sigma_{2_{CB}}).$

Then, $\mathbb{U}_1 = \mathbb{U}_{1,L_{CB}}(:, 1: p_j^{CB})$ with $p_j^{CB} = min(p^{CB}, size(\Sigma_{1_{CB}}, 2))$ and $1 \le p^{CB} \le p$.

7.iii. if individual convergence criterion based on Section 3.2 is considered for each right-hand side, then: $(\tilde{\Lambda}_j - \underline{\tilde{\mathscr{F}}}_j Y_j) D_{\epsilon} = \mathbb{U}_{1,L} \Sigma_1 \mathbb{V}_{1,R}^H + \mathbb{U}_{2,L} \Sigma_2 \mathbb{V}_{2,R}^H$, where $\sigma_{\min}(\Sigma_1) \ge \epsilon^{(R)} > \sigma_{\max}(\Sigma_2)$ with $\epsilon^{(R)} = 1$.

Compute \mathbb{W}_1 and \mathbb{W}_2 such that

Range(\mathbb{W}_1) = Range($\mathbb{U}_1^{(2)}$) with $\mathbb{U}_{1,L} = \begin{pmatrix} \mathbb{U}_1^{(1)} \\ \mathbb{U}_1^{(2)} \end{pmatrix}$ and $[\mathbb{W}_1, \mathbb{W}_2]$ is unitary. Compute orthonormal matrices \mathbb{V}_{j+1} and P_j , the last block row matrix $\mathscr{L}_{j+1,:}$ of \mathscr{L}_j , and G_j as

$$\mathbb{V}_{j+1} = \begin{bmatrix} P_{j-1}, & \widetilde{W}_j \end{bmatrix} \mathbb{W}_1, \quad P_j = \begin{bmatrix} P_{j-1}, & \widetilde{W}_j \end{bmatrix} \mathbb{W}_2, \quad \mathscr{L}_{j+1,:} = \mathbb{W}_1^H \tilde{\mathbb{H}}_j, \quad G_j = \mathbb{W}_2^H \tilde{\mathbb{H}}_j.$$

8: Set $\underline{\mathscr{L}}_j = \begin{pmatrix} \mathscr{L}_j \\ \mathscr{L}_{j+1,:} \end{pmatrix}$.

E The SVD decomposition of the residual block involved and the solution of the least-squares problem solution

The Inexact Breakdown mechanism (IB) allows to extract from the residual spaces new directions to expand the search space at the next iteration of the block method. The selection consists in extracting the directions that contribute the most to the residual block and is based on the SVD of the least-squares residuals. In this section, we detail how the solution of the least-squares problem (15) enables to compute easily and cheaply the SVD of the associated residual block. The least-squares problems that writes

$$Y_{j} = \operatorname*{argmin}_{Y \in \mathbb{C}^{(k+n_{j}) \times p}} \left\| \Lambda_{j} - \underline{\mathscr{F}}_{j} Y \right\|_{F},$$
(89)

is solved using a full QR-factorization of $\underline{\mathscr{F}}_j = Q_j^{LS} R_j^{LS}$ so that the residual of the least-squares problem is given by (44) that allows to compute it without forming Y_j :

$$\begin{split} \Lambda_j - \underline{\mathscr{F}}_j Y_j &= \Lambda_j - Q_j^{LS} R_j^{LS} Y_j \\ &= Q_j^{LS} \left((Q_j^{LS})^H \Lambda_j - R_j^{LS} Y_j \right) \\ &= Q_j^{LS} \begin{pmatrix} 0_{n_j \times p} \\ R_j^{\ell s} \end{pmatrix} \end{split}$$

where $R_j^{\ell s} \in \mathbb{C}^{p \times p}$ are the last p rows of $(Q_j^{LS})^H \Lambda_j$. The SVD of $R_j^{\ell s}$ can be written

$$R_i^{\ell s} = U_{\ell s} \Sigma V_{\ell s}^H,$$

so that the SVD of the least-squares residual is

$$\Lambda_j - \underline{\mathscr{F}}_j Y_j = \underbrace{Q_j^{LS} \left(\begin{array}{cc} 0_{(n_j+k)\times p} & I_{n_j+k} \\ U_{\ell s} & 0_{p\times(n_j+k)} \end{array} \right)}_{\text{Unitary}} \left(\begin{array}{c} \Sigma \\ 0_{(n_j+k)\times p} \end{array} \right) V_{\ell s}^H$$

F Inexact breakdown detection in the initial residuals R_1

In that case, only a candidate subspace of the space spanned by R_1 will be selected to define the first search space but abandoned directions should be kept in the basis of the residual space. This has two main consequences:

- 1. The first iteration needs some extra attention to setup P_0 and G_0 defined by (12).
- 2. A consequence of having abandoned directions in the first search space is that the projection of the initial residual in the residual space, that defines the right-hand side of the least-squares problem solved at each block iteration, will not longer have the nested block structure that is expanded by a $p \times p$ zero block at each block iteration as presented in (21).

Let consider the reduced SVD of R_1 denoted

$$R_1 = \begin{bmatrix} \mathbb{V}_1, P_0 \end{bmatrix} \begin{bmatrix} \Sigma_{p_1} & \\ & \Sigma_{q_1} \end{bmatrix} \mathbb{V}_{R_1}^H = \begin{bmatrix} \mathbb{V}_1, P_0 \end{bmatrix} \hat{\Lambda}_1$$

where Σ_{p_1} contains the p_1 singular values of R_1 larger than $\epsilon^{(R)}$, and Σ_{q_1} the ones lower than $\epsilon^{(R)}$ with $p_1 + q_1 = p$. Consequently $\mathscr{V}_1 = \mathbb{V}_1$ will serve to span the first search space and P_0 will be abandoned for this first block iteration that will be run as follows.

- 1. we form $W_1 = A \mathbb{V}_1$ and orthogonalize it against the set of orthonormal vectors that are part of the residual space $[C_k, \mathbb{V}_1, P_0]$ by computing $\mathcal{B}_1 = C_k^H W_1$, $\mathscr{L}_{1,1} = \mathscr{V}_1^H W_1$ and $E_1 = P_0^H W_1$.
- 2. we compute \overline{W}_1 the resulting block that writes $\overline{W}_1 = W_1 C_k \mathcal{B}_1 \mathcal{V}_1 \mathcal{L}_{1,1} P_0 E_1$ and $\overline{W}_1 = \widetilde{W}_1 D_1$ its reduced *QR*-factorization.
- 3. In matrix form this also writes

$$W_1 = A \mathbb{V}_1 = \begin{bmatrix} C_k, \mathbb{V}_1, P_0, \widetilde{W}_1 \end{bmatrix} \begin{bmatrix} \mathcal{B}_1 \\ \mathcal{L}_{1,1} \\ E_1 \\ D_1 \end{bmatrix}$$

So that we have the first Arnoldi-like relation

٤

$$A[U_k, \mathbb{V}_1] = [C_k, \mathbb{V}_1, P_0, \widetilde{W}_1] \underline{\mathscr{F}}_1$$

with

$$\underline{\mathscr{F}}_{1} = \begin{bmatrix} I_{k} & \mathcal{B}_{1} \\ & \mathcal{L}_{1,1} \\ 0_{(n_{1}+p)\times k} & E_{1} \\ & & D_{1} \end{bmatrix}$$

4. Next, we have to define the minimum norm solution X₂ = X₁ + [U_k, V₁]Y and notice that R₁ belongs to the space [C_k, V₁, P₀, W
₁] where its components in this orthogonal basis are given by [C_k, V₁, P₀, W
₁]^HR₁, we have

$$\begin{split} \|B - AX_2\|_F &= \|R_1 - A[U_k, \mathscr{V}_1]Y\|_F \\ &= \|R_1 - [C_k, \mathbb{V}_1, P_0, \widetilde{W}_1]\mathscr{F}_1Y\|_F \\ &= \|[C_k, \mathbb{V}_1, P_0, \widetilde{W}_1]^H R_1 - \mathscr{F}_1Y\|_F \\ &= \|[C_k, \mathbb{V}_1, P_0, \widetilde{W}_1]^H[\mathscr{V}_1, P_0]\hat{\Lambda}_1 - \mathscr{F}_1Y\|_F \end{split}$$

RR n° 9393

so that the right-hand side of the least-squares reads

$$\Lambda_{1} = [C_{k}, \mathbb{V}_{1}, P_{0}, \widetilde{W}_{1}]^{H} [\mathscr{V}_{1}, P_{0}] \hat{\Lambda}_{1} = \begin{bmatrix} 0_{k \times p_{1}} & 0_{k \times q_{1}} \\ I_{p_{1}} & 0_{p_{1} \times q_{1}} \\ 0_{q_{1} \times p_{1}} & I_{q_{1}} \\ 0_{p_{1} \times p_{1}} & 0_{p_{1} \times q_{1}} \end{bmatrix} \hat{\Lambda}_{1} \in \mathbb{C}^{(k+p_{1}+p) \times p}.$$

5. Compute Y_1 the solution of the first new least-squares problem

$$Y_1 = \operatorname*{argmin}_{Y \in \mathbb{C}^{(k+n_1) \times p}} \|\Lambda_1 - \underline{\mathscr{F}}_1 Y\|_F.$$

As in regular IB-BGCRO-DR iteration carry out the singular value decomposition algorithm to detect inexact breakdown in the new residual block

$$(\Lambda_1 - \underline{\mathscr{F}}_1 Y_1) = \mathbb{U}_{1,L} \Sigma_1 \mathbb{V}_{1,R}^H + \mathbb{U}_{2,L} \Sigma_2 \mathbb{V}_{2,R}^H, \text{ where } \sigma_{\min}(\Sigma_1) \geq \epsilon^{(R)} > \sigma_{\max}(\Sigma_2).$$

Compute \mathbb{W}_1 and \mathbb{W}_2 such that $\operatorname{Range}(\mathbb{W}_1) = \operatorname{Range}(\mathbb{U}_1^{(2)}) \in \mathbb{C}^{p \times p_2}$ with $\mathbb{U}_{1,L} = \begin{pmatrix} \mathbb{U}_1^{(1)} \\ \mathbb{U}_1^{(2)} \end{pmatrix} \in \mathbb{C}^{(k+n_1+p) \times p_2}$ and $[\mathbb{W}_1, \mathbb{W}_2]$ is unitary and $\mathbb{W}_2 \in \mathbb{C}^{p \times q_2}$ with $p_2 + q_2 = p$.

Compute new orthonormal matrices \mathbb{V}_2 and P_1 , the last block row matrix $\mathscr{L}_{2,:}$ of \mathscr{L}_1 , and G_1 as

$$\mathbb{V}_{2} = [P_{0}, \widetilde{W}_{1}] \mathbb{W}_{1} \in \mathbb{C}^{n \times p_{2}}, P_{1} = [P_{0}, \widetilde{W}_{1}] \mathbb{W}_{2} \in \mathbb{C}^{n \times q_{2}}, \mathscr{L}_{2,:} = \mathbb{W}_{1}^{H} \mathbb{H}_{1} \in \mathbb{C}^{p_{2} \times p_{1}}, G_{1} = \mathbb{W}_{2}^{H} \mathbb{H}_{1} \in \mathbb{C}^{q_{2} \times p_{1}}.$$
6. Set $\underline{\mathscr{L}}_{1} = \begin{pmatrix} \mathscr{L}_{1} \\ \mathscr{L}_{2,:} \end{pmatrix} \in \mathbb{C}^{(p_{1}+p_{2}) \times p_{1}} = \mathbb{C}^{n_{2} \times p_{1}}.$

Refer to Algorithm 4 for the corresponding pseudocode form of these contents described in above item 1-6. The subsequent iterations will then be run by IB-BGCRO-DR as discussed in the core of the report.

Whenever an inexact breakdown is detected in R_1 , some of its directions, namely P_0 are abandoned and put into the residual space for the first iteration. The beauty of the IB mechanism is that the abandoned directions at a given iteration can be re-introduced in some subsequent iterations. One of the consequences, is that the last q_1 columns of the least-squares residual will evolve from one iteration to the next, depending on how P_0 directions will be re-introduced in the search space along the iterations. There is still a way to incrementally update it as discussed in the next proposition.

Proposition 7. If an inexact breakdown is detected in R_1 , that is

$$R_1 = \left[\mathbb{V}_1, P_0\right] \begin{bmatrix} \Sigma_{p_1} & \\ & \Sigma_{q_1} \end{bmatrix} \mathbb{V}_{R_1}^H = \left[\mathbb{V}_1, P_0\right] \hat{\Lambda}_1,$$

where Σ_{p_1} contains the p_1 singular values of R_1 larger than $\epsilon^{(R)}$, and Σ_{q_1} the ones lower than $\epsilon^{(R)}$ with $p_1 + q_1 = p$.

At each iteration of IB-BGCRO-DR, the new least-squares problem reads

$$Y_{j+1} = \underset{Y \in \mathbb{C}^{(k+n_{j+1}) \times p}}{\operatorname{argmin}} \left\| \Lambda_{j+1} - \underline{\mathscr{F}}_{j+1} Y \right\|_{F}, \quad \Lambda_{j+1} \in \mathbb{C}^{(k+n_{j+1}+p) \times p}, \quad j = 0, 1, 2, \cdots$$
(90)

with the updated right-hand sides being

$$\Lambda_{j+1} = \begin{bmatrix} 0_{k \times p_1} & 0_{k \times q_1} \\ I_{p_1} \\ 0_{(n_j+p-p_1) \times p_1} \end{bmatrix} \Phi_{j+1} \\ 0_{p_{j+1} \times p_1} & 0_{p_{j+1} \times q_1} \end{bmatrix} \hat{\Lambda}_1 \text{ with } \Phi_1 = \begin{bmatrix} 0_{p_1 \times q_1} \\ I_{q_1} \end{bmatrix} \in \mathbb{C}^{p \times q_1}$$

Inria

and

$$\Phi_{j+1} = \begin{bmatrix} \Phi_j(1:n_j,:) \\ \Phi_j(n_j+1:n_j+q_j,:) \\ 0_{p_j \times q_1} \end{bmatrix} \in \mathbb{C}^{(n_j+p) \times q_1} \text{ for } j = 1, 2, \cdots,$$

where $q_j = p - p_j$ and $[\mathbb{W}_1, \mathbb{W}_2]$ is unitary as defined in step 7 of Algorithm 3.

Proof. The initial residuals with inexact breakdown detection at restart could be described as

$$\begin{aligned} R_1 &= & [C_k, \mathbb{V}_1, P_0, \widetilde{W}_1] [C_k, \mathbb{V}_1, P_0, \widetilde{W}_1]^H R_1 = [C_k, \mathbb{V}_1, P_0, \widetilde{W}_1] [C_k, \mathbb{V}_1, P_0, \widetilde{W}_1]^H [\mathbb{V}_1, P_0] \hat{\Lambda}_1 \\ &= & [C_k, \mathbb{V}_1, P_0, \widetilde{W}_1] \Lambda_1 \text{ with } \Lambda_1 = \begin{bmatrix} & 0_{k \times p_1} & & 0_{k \times q_1} \\ & I_{p_1} & & 0_{p_1 \times q_1} \\ & 0_{q_1 \times p_1} & & I_{q_1} \\ & 0_{p_1 \times p_1} & & 0_{p_1 \times q_1} \end{bmatrix} \hat{\Lambda}_1 \in \mathbb{C}^{(k+n_1+p) \times p}, \end{aligned}$$

That can also be written

$$\Lambda_{1} = \begin{bmatrix} 0_{k \times p_{1}} & 0_{k \times q_{1}} \\ I_{p_{1}} & \Phi_{1} \\ 0_{q_{1} \times p_{1}} & 0_{p_{1} \times q_{1}} \end{bmatrix} \hat{\Lambda}_{1}.$$

The right-hand sides of the least-squares problem at iteration (j + 1) for $j = 1, 2, \cdots$, is defined by

$$\begin{split} \Lambda_{j+1} &= [C_{k}, \mathscr{V}_{j+1}, [P_{j}, \widetilde{W}_{j+1}]]^{H} R_{1} = [C_{k}, \mathscr{V}_{j}, V_{j+1}, [P_{j}, \widetilde{W}_{j+1}]]^{H} R_{1} \\ &= \left[C_{k}, \mathscr{V}_{j}, [P_{j-1}, \widetilde{W}_{j}] \mathbb{W}_{1}, [P_{j-1}, \widetilde{W}_{j}] \mathbb{W}_{2}, \widetilde{W}_{j+1}\right]^{H} [\mathbb{V}1, P_{0}] \hat{\Lambda}_{1} \\ &= \left[C_{k}, \mathscr{V}_{j}, [P_{j-1}, \widetilde{W}_{j}] [\mathbb{W}_{1}, \mathbb{W}_{2}], \widetilde{W}_{j+1}\right]^{H} [\mathbb{V}1, P_{0}] \hat{\Lambda}_{1} \\ &= \left[\frac{C_{k}^{H} \mathbb{V}_{1}}{\mathscr{V}_{j}^{H} \mathbb{V}_{1}} \frac{C_{k}^{H} P_{0}}{\mathscr{V}_{j}^{H} \mathbb{V}_{1}} \frac{1}{\mathscr{V}_{j}^{H} P_{0}}{\mathbb{W}_{j+1} \mathbb{W}_{1}}\right] \hat{\Lambda}_{1} = \left[\begin{array}{cc}0_{k \times p_{1}} & 0_{k \times q_{1}}\\ 0_{(n_{j} - p_{1}) \times p_{1}}\end{array}\right] \Phi_{j}(1:n_{j}, :) \\ 0_{p \times p_{1}} & [\mathbb{W}_{1}, \mathbb{W}_{2}]^{H} \left[P_{j-1}, \widetilde{W}_{j}\right]^{H} P_{0}\\ 0_{p_{j+1} \times p_{1}} & 0_{k \times q_{1}}\end{array}\right] \hat{\Lambda}_{1} \\ &= \left[\begin{array}{cc}0_{k \times p_{1}} & 0_{k \times q_{1}}\\ 0_{(n_{j} - p_{1}) \times p_{1}}\end{array}\right] \Phi_{j}(1:n_{j}, :) \\ 0_{p \times p_{1}} & [\mathbb{W}_{1}, \mathbb{W}_{2}]^{H} \left[\Phi_{j}(n_{j} + 1:n_{j} + q_{j}, :)\\ 0_{p_{j} \times q_{1}}\end{array}\right] \hat{\Lambda}_{1} \\ &= \left[\begin{array}{cc}0_{k \times p_{1}} & 0_{k \times q_{1}}\\ 0_{(n_{j} + p - p_{1}) \times p_{1}}\end{array}\right] \Phi_{j}(1:n_{j}, :) \\ 0_{p_{j+1} \times p_{1}} & 0_{p_{j+1} \times q_{1}}\end{array}\right] \hat{\Lambda}_{1} \\ \end{array}$$

where $\Phi_{j+1} \in \mathbb{C}^{(n_j+p) \times q_1}$ for $j = 1, 2, \cdots$.

Note that we denote the new solver with constant right-hand sides of least-squares problem as shown in (15) or (21) as IBa-BGCRO-DR, where IBa stands for carrying out Inexact Breakdown after initial iteration (or without IB in the initial residuals), for contrasting with IB-BGCRO-DR that with updating right-hand sides of least-squares problem as shown in (90). The pseudocode for IBa-BGCRO-DR for constant and slowly-changing left-hand sides with massive number of right-hand sides are presented in Algorithm 5 in Appendix G and Algorithm 6 in Appendix H, respectively.

Figure 7 displays the results of adding the performance of IBa-BGCRO-DR to Figure 2 in Section 4.2 to illustrate the benefit of introducing IB in the initial residuals.

RR n° 9393

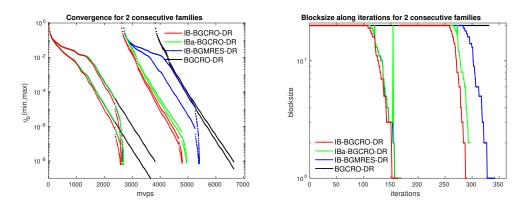


Figure 7: Comparison of IB-BGCRO-DR with IBa-BGCRO-DR, BGCRO-DR and IB-BGMRES-DR by solving bidiagonal Matrix 1 (p = 20, $m_d = 300$ and k = 30). Left: convergence histories of the largest/smallest backward errors $\eta_{b^{(i)}}$ at each mvps for 2 consecutive families. Right: varying blocksize comparison along iterations.

G IBa-BGCRO-DR without **IB** in the initial residuals R_1 for constant left-hand side and massive number of right-hand sides

Algorithm 4 SUBSPACE RECYCLING WITH INEXACT BREAKDOWN DETECTION IN INITIAL RESIDUALS R_1 .

- 1: Let $\underline{\mathscr{L}}_0 = []$ and the reduced SVD of R_1 as $R_1 = [\mathbb{V}_1, P_0] \begin{bmatrix} \Sigma_{p_1} \\ \Sigma_{q_1} \end{bmatrix} \mathbb{V}_{R_1}^H = [\mathbb{V}_1, P_0] \hat{\Lambda}_1$, where $\mathbb{V}_1 \in \mathbb{C}^{n \times p_1}$ and $P_0 \in \mathbb{C}^{n \times q_1}$ with $p_1 + q_1 = p$ and $C_k \perp [\mathbb{V}_1, P_0]$.
- 2: Orthogonalize $A\mathbb{V}_1$ against C_k as $W_1 = (I C_k C_k^H)A\mathbb{V}_1$. Then orthogonalize W_1 against previous block orthonormal vector $\mathscr{V}_1 = [\mathbb{V}_1]$ as

$$\mathscr{L}_{1,1} = \mathscr{V}_1^H(W_1) = \mathscr{V}_1^H(A\mathbb{V}_1) \in \mathbb{C}^{n_1 \times p_1}, W_1 = W_1 - \mathscr{V}_1 \mathscr{L}_{1,1} = A\mathbb{V}_1 - C_k C_k^H A\mathbb{V}_1 - \mathscr{V}_1 \mathscr{L}_{1,1} \in \mathbb{C}^{n \times p_1}.$$

Set $\mathscr{L}_1 = [\underline{\mathscr{L}}_0, \mathscr{L}_{1,1}] \in \mathbb{C}^{n_1 \times n_1} = \mathbb{C}^{p_1 \times p_1}.$

3: Orthogonalize W_1 against P_0 and carry out its reduced QR-factorization as

$$E_1 = P_0^H W_1 \in \mathbb{C}^{q_1 \times p_1}, \quad \widetilde{W}_1 D_1 = W_1 - P_0 E_1 \text{ with } \widetilde{W}_1 \in \mathbb{C}^{n \times p_1}, D_1 \in \mathbb{C}^{p_1 \times p_1}.$$

4: Arnoldi relation at the end of first step

$$A[U_k, \mathbb{V}_1] = [C_k, \mathbb{V}_1, P_0, \overline{W}_1] \underline{\mathscr{F}}_1$$

with

$$\underline{\mathscr{F}}_{1} = \begin{bmatrix} I_{k} & \mathcal{B}_{1} \\ & \mathscr{L}_{1,1} \\ 0_{(n_{1}+p)\times k} & E_{1} \\ & & D_{1} \end{bmatrix} \in \mathbb{C}^{(k+n_{1}+p)\times(k+n_{1})}, \quad \mathcal{B}_{1} = C_{k}^{H}A\mathbb{V}_{1}, \mathbb{H}_{1} = \begin{bmatrix} E_{1} \\ D_{1} \end{bmatrix} \in \mathbb{C}^{p\times p}$$

5: Compute
$$R_1 = [C_k, \mathbb{V}_1, P_0, \widetilde{W}_1] \Lambda_1$$
 with $\Lambda_1 = \begin{bmatrix} 0_{k \times p_1} & 0_{k \times q_1} \\ I_{p_1} & 0_{p_1 \times q_1} \\ 0_{q_1 \times p_1} & I_{q_1} \\ 0_{p_1 \times p_1} & 0_{p_1 \times q_1} \end{bmatrix} \hat{\Lambda}_1 \in \mathbb{C}^{(k+n_1+p) \times p_1}$

6: Compute Y_1 the solution of the first new least-squares problem

$$Y_1 = \operatorname*{argmin}_{Y \in \mathbb{C}^{(k+n_1) \times p}} \|\Lambda_1 - \underline{\mathscr{F}}_1 Y\|_F.$$

Carry out the singular value decomposition algorithm to detect inexact breakdown in first new block residuals

$$(\Lambda_1 - \underline{\mathscr{F}}_1 Y_1) = \mathbb{U}_{1,L} \Sigma_1 \mathbb{V}_{1,R}^H + \mathbb{U}_{2,L} \Sigma_2 \mathbb{V}_{2,R}^H, \text{ where } \sigma_{\min}(\Sigma_1) \ge \epsilon^{(R)} > \sigma_{\max}(\Sigma_2).$$

Compute \mathbb{W}_1 and \mathbb{W}_2 such that $\operatorname{Range}(\mathbb{W}_1) = \operatorname{Range}(\mathbb{U}_1^{(2)}) \in \mathbb{C}^{p \times p_2}$ with $\mathbb{U}_{1,L} = \begin{pmatrix} \mathbb{U}_1^{(1)} \\ \mathbb{U}_1^{(2)} \end{pmatrix} \in \mathbb{C}^{(k+n_1+p) \times p_2}$ and $[\mathbb{W}_1, \mathbb{W}_2]$ is unitary and $\mathbb{W}_2 \in \mathbb{C}^{p \times q_2}$ with $p_2 + q_2 = p$. Compute new orthonormal matrices \mathbb{V}_2 and P_1 , the last block row matrix $\mathscr{L}_{2,:}$ of \mathscr{L}_1 , and G_1 as

$$\mathbb{V}_2 = [P_0, \widetilde{W}_1] \mathbb{W}_1 \in \mathbb{C}^{n \times p_2}, P_1 = [P_0, \widetilde{W}_1] \mathbb{W}_2 \in \mathbb{C}^{n \times q_2}, \mathscr{L}_{2,:} = \mathbb{W}_1^H \mathbb{H}_1 \in \mathbb{C}^{p_2 \times p_1}, G_1 = \mathbb{W}_2^H \mathbb{H}_1 \in \mathbb{C}^{q_2 \times p_1}$$

7: Set $\underline{\mathscr{L}}_1 = \begin{pmatrix} \mathscr{L}_1 \\ \mathscr{L}_{2,:} \end{pmatrix} \in \mathbb{C}^{(p_1+p_2) \times p_1} = \mathbb{C}^{n_2 \times p_1}.$

Algorithm 5 IBa-BGCRO-DR FOR CONSTANT LEFT-HAND SIDE AND MASSIVE NUMBER OF **RIGHT-HAND SIDES**

- 1: Suppose the ℓ th family of linear systems is currently to be solved. Let the current p linearly independent right-hand sides be $B = [b^{(1)}, b^{(2)}, \dots, b^{(p)}]$ given simultaneously. Choose the maximal dimension m of the underlying block approximation It is initial full-rank block residual. The recast problems are $A(x^{(i)} - x_0^{(i)}) = r_0^{(i)}$, i = 1, ..., p. Set $n_{cycle} = 1$.
- 2: if an $(\ell 1)$ st family of linear systems has been solved, that is if C_k, U_k, \widehat{U}_k and \mathcal{D}_k are defined from solving a previous (the $(\ell - 1)$ st) family of linear systems **then**
- $X_1 = X_0 + U_k C_k^H R_0$, and $R_1 = R_0 C_k C_k^H R_0$ 3:
- 4: else
- 5: Form the initial unitary matrix V_1 from the initial block residual $R_0 = V_1 \Lambda_1$ with reduced QR-factorization. Implement an initial cycle of IB-BGMRES within m matrix-vector products.

$$6: \quad X_m = X_0 + \mathscr{V}_m Y_m$$

- $R_m = \left| \mathscr{V}_m, P_{m-1}, \widetilde{W}_m \right| \left(\tilde{\Lambda}_m \underline{\mathscr{F}}_m Y_m \right)$. Check convergence, and proceed if not satisfied. 7:
- Compute k harmonic Ritz vectors of A with respect to $\operatorname{Range}(\mathscr{V}_m)$ and store them in \widetilde{Y}_k . That is, compute k eigenvectors 8: g_j of $\mathscr{L}_m + \mathscr{L}_m^{-H} \mathbb{H}_m^H \mathbb{H}_m$ associated with the smallest magnitude eigenvalues θ_j and store in G_k , such that $\widetilde{Y}_k = \mathscr{V}_m G_k$.
- 9: Let [Q, R] be the reduced QR-factorization of $\underline{\tilde{\mathscr{F}}}_m G_k$.
- $$\begin{split} \mathcal{C}_k &= \left[\mathscr{V}_m, P_{m-1}, \widetilde{W}_m \right] Q, \quad \mathcal{U}_k = \mathscr{V}_m G_k R^{-1} \\ \text{Set } X_1 &= X_m \text{ and } R_1 = R_m. \end{split}$$
 10:
- 11:
- 12: end if
- 13: if $n_{cycle} = 1$ then
- if an $(\ell 1)$ st family of linear systems has been solved then 14:
- 15: Form the initial unitary matrix V_1 from the initial block residual $R_1 = V_1 \Lambda_1$ with reduced QR-factorization.
- 16: else
- Let [Q, R] be the reduced QR-factorization of $\tilde{\Lambda}_m \underline{\tilde{\mathscr{F}}}_m Y_m$. Set $V_1 = \left| \mathscr{V}_m, P_{m-1}, \widetilde{W}_m \right| Q$ and $\Lambda_1 = R$. 17:
- 18: end if
- 19: else
- 20: Let [Q, R] be the reduced QR-factorization of $\Lambda_m - \underline{\mathscr{F}}_m Y_m$. Set $V_1 = \widehat{\mathscr{V}}_{m+p}Q$ and $\Lambda_1 = R$.
- 21: end if
- 22: $n_{cycle} = n_{cycle} + 1$
- 23: if the current family is the first one being solved then
- To reduce unnecessary ill-conditioning of the rightmost matrix in (14) or (19), let \mathcal{D}_k be a diagonal scaling matrix such that 24: $\widehat{U}_k = U_k \mathcal{D}_k$, where the columns of \widehat{U}_k have unit norm [?, Section 2.4].
- 25: end if
- 26: Perform the block Arnoldi with inexact breakdowns as in Algorithm 3 within $m_d k$ matrix-vector products with the linear operator $(I - C_k C_k^H)A$ and solve the least-squares problem as $\min \|\Lambda_m - \mathscr{F}_m Y\|_F$ for $Y_m \in \mathbb{C}^{(k+n_m) \times p}$ with right-hand $\begin{bmatrix} 0_{k \times p} \end{bmatrix}$

sides
$$\Lambda_m = \begin{bmatrix} 0_{k \times p} \\ \Lambda_1 \\ 0_{n_m \times p} \end{bmatrix} \in \mathbb{C}^{(k+n_m+p) \times p}$$
, generating $Y_m, R_m^{LS}, \mathscr{V}_m, [\mathscr{V}_m, P_{m-1}, \widetilde{W}_m], \underline{\widetilde{\mathscr{P}}}_m$, and $\mathcal{B}_m = C_k^H A \mathscr{V}_m$.

27:
$$\widehat{\mathscr{W}}_m = [\widehat{U}_k \quad \mathscr{V}_m], \quad \widehat{\mathscr{V}}_{m+1} = [C_k, \mathscr{V}_m, P_{m-1}, \widetilde{W}_m]$$

$$28: \underbrace{\mathscr{F}}_{m} = \begin{bmatrix} \mathscr{F}_{m} \\ \mathbb{H}_{m} \end{bmatrix} \in \mathbb{C}^{(k+n_{m}+p)\times(k+n_{m})}, \ \mathscr{F}_{m} = \begin{bmatrix} \mathcal{D}_{k} & \mathcal{B}_{m} \\ 0_{(n_{m}+p)\times k} & \mathscr{L}_{m} \end{bmatrix} \in \mathbb{C}^{(k+n_{m})\times(k+n_{m})} \text{ and } \mathbb{H}_{m} = \begin{bmatrix} 0_{p\times k} & \mathcal{G}_{m-1} & E_{m} \\ 0 & \mathcal{D}_{m} \end{bmatrix} \in \mathbb{C}^{p\times(k+n_{m})}$$

- 29: $X_m = X_1 + \widehat{\mathscr{W}}_m Y_m$ 30: $R_m = \widehat{\mathscr{V}}_{m+1} R_m^{LS}$. Check convergence, and go to 37 if satisfied or else proceed.
- 31: if the current family is the first one being solved then
- Compute k harmonic Ritz vectors of A with respect to Range(\mathscr{W}_m) = $[\widehat{U}_k, \mathscr{V}_m]$ and store them in \widetilde{Y}_k . That is, keep k 32: eigenvectors g_j from solving the generalized eigenvalue problem $\underline{\mathscr{F}}_m^H \underline{\mathscr{F}}_m g_j = \theta_j \underline{\mathscr{F}}_m^H \widehat{\mathscr{V}}_{m+1}^H \widehat{\mathscr{W}}_m g_j$ associated with the smallest magnitude eigenvalues θ_i and store in G_k , such that $\widetilde{Y}_k = \widehat{\mathscr{W}}_m G_k$.
- Let [Q, R] be the reduced QR-factorization of $\underline{\mathscr{F}}_m G_k$. $C_k = \widehat{\mathscr{V}}_{m+1}Q, \quad U_k = \widehat{\mathscr{W}}_m G_k R^{-1}$ 33:
- 34:

35: end if

- 36: Restart with $X_1 = X_m$ and $R_1 = R_m$, i.e., go to 13.
- 37: Retain C_k, U_k, \widehat{U}_k and \mathcal{D}_k for the next (i.e., $(\ell + 1)$ st) family of linear systems.

Algorithm 6 IBa-BGCRO-DR FOR SLOWLY-CHANGING LEFT-HAND SIDES AND MASSIVE NUMBER OF RIGHT-HAND SIDES.

- 1: Suppose the ℓ th family of linear systems is currently to be solved. Let the current p linearly independent right-hand sides be $B = [b^{(1)}, b^{(2)}, \dots, b^{(p)}]$ given simultaneously. Choose the maximal dimension m of the underlying block approximation subspace in each cycle, k the desired number of approximate targeted eigenvectors, ε the targeted backward error, X_0 = $[x_0^{(1)}, x_0^{(2)}, \dots, x_0^{(p)}]$ the initial block guess. Let $r_0^{(i)} = b^{(i)} - Ax_0^{(i)}$, $i = 1, \dots, p$. Denote $R_0 = [r_0^{(1)}, r_0^{(2)}, \dots, r_0^{(p)}]$ the initial full-rank block residual. The recast problems are $A(x^{(i)} - x_0^{(i)}) = r_0^{(i)}$, $i = 1, \dots, p$. Set $n_{cycle} = 1$.
- 2: if \widetilde{Y}_k is defined from solving a previous (the $(\ell 1)$ st) family of linear systems then
- 3: Let [Q, R] be the reduced QR-factorization of AY_k .
- $C_k = Q, \quad U_k = \widetilde{Y}_k R^ X_1 = X_0 + U_k C_k^H R_0$ $R_1 = R_0 C_k C_k^H R_0$ 4:
- 5:
- 6:
- 7: else
- Form the initial unitary matrix V_1 from the initial block residual $R_0 = V_1 \Lambda_1$ with reduced QR-factorization. Implement 8: an initial cycle of IB-BGMRES within m matrix-vector products.
- 9: $X_m = X_0 + \mathscr{V}_m Y_m$
- $R_m = \left[\mathscr{V}_m, P_{m-1}, \widetilde{W}_m \right] \left(\tilde{\Lambda}_m \underline{\tilde{\mathscr{I}}}_m Y_m \right)$. Check convergence, and proceed if not satisfied. 10:
- Compute k harmonic Ritz vectors of A with respect to Range(\mathscr{V}_m) and store them in \widetilde{Y}_k . That is, compute k eigenvectors 11: g_j of $\mathscr{L}_m + \mathscr{L}_m^{-H} \mathbb{H}_m^H \mathbb{H}_m$ associated with the smallest magnitude eigenvalues θ_j and store in G_k , such that $\widetilde{Y}_k = \mathscr{V}_m G_k$.
- Let [Q,R] be the reduced $QR\text{-factorization of } \underline{\tilde{\mathscr{F}}}_m G_k$ 12:
- $C_k = \left[\mathscr{V}_m, P_{m-1}, \widetilde{W}_m \right] Q, \quad U_k = \mathscr{V}_m G_k R^{-1}$ Set $X_1 = X_m$ and $R_1 = R_m$. 13:
- 14:
- 15: end if
- 16: if $n_{cycle} = 1$ then
- if an $(\ell 1)$ st family of linear systems has been solved then 17:
- 18: Form the initial unitary matrix V_1 from the initial block residual $R_1 = V_1 \Lambda_1$ with reduced QR-factorization.
- 19: else Let [Q, R] be the reduced QR-factorization of $\tilde{\Lambda}_m - \underline{\tilde{\mathscr{F}}}_m Y_m$. Set $V_1 = \left[\mathscr{V}_m, P_{m-1}, \widetilde{W}_m\right] Q$ and $\Lambda_1 = R$. 20:
- 21: end if
- 22: else
- 23: Let [Q, R] be the reduced QR-factorization of $\Lambda_m - \mathscr{F}_m Y_m$. Set $V_1 = \widehat{\mathcal{V}}_{m+1}Q$ and $\Lambda_1 = R$.
- 24: end if
- 25: $n_{cycle} = n_{cycle} + 1$
- 26: To reduce unnecessary ill-conditioning of the rightmost matrix in (14) or (19), let \mathcal{D}_k be a diagonal scaling matrix such that $\widehat{U}_k = U_k \mathcal{D}_k$, where the columns of \widehat{U}_k have unit norm [?, Section 2.4].
- 27: Perform the block Arnoldi with inexact breakdowns as in Algorithm 3 within $m_d k$ matrix-vector products with the linear operator $(I C_k C_k^H)A$ and solve the least-squares problem as min $\|\Lambda_m \mathscr{F}_m Y\|_F$ for $Y_m \in \mathbb{C}^{(k+n_m) \times p}$ with right-hand $\begin{bmatrix} 0 \\ 0 \\ 0 \end{bmatrix} = \begin{bmatrix} 0 \\ 0 \end{bmatrix}$

sides
$$\Lambda_m = \begin{bmatrix} 0_{k \times p} \\ \Lambda_1 \\ 0_{n_m \times p} \end{bmatrix} \in \mathbb{C}^{(k+n_m+p) \times p}$$
, generating $Y_m, R_m^{LS}, \mathscr{V}_m, [\mathscr{V}_m, P_{m-1}, \widetilde{W}_m], \underline{\mathscr{F}}_m$, and $\mathcal{B}_m = C_k^H A \mathscr{V}_m$.

$$\begin{aligned} 28: \ \widehat{\mathscr{W}_m} &= [\widehat{U}_k \quad \mathscr{V}_m], \quad \widehat{\mathscr{V}_{m+1}} = [C_k, \mathscr{V}_m, P_{m-1}, \widetilde{W}_m] \\ 29: \ \underline{\mathscr{F}_m} &= \begin{bmatrix} \mathscr{F}_m \\ \mathbb{H}_m \end{bmatrix} \in \mathbb{C}^{(k+n_m+p)\times(k+n_m)}, \ \mathcal{F}_m = \begin{bmatrix} \mathcal{D}_k & \mathcal{B}_m \\ \mathbf{0}_{(n_m+p)\times k} & \mathscr{L}_m \end{bmatrix} \in \mathbb{C}^{(k+n_m)\times(k+n_m)} \text{ and } \mathbb{H}_m = \begin{bmatrix} \mathbf{0}_{p\times k} & \mathcal{G}_m \\ \mathbf{0}_{p\times k} & \mathbf{0} & \mathcal{D}_m \end{bmatrix} \in \mathbb{C}^{p\times(k+n_m)} \end{aligned}$$

- 30: $X_m = X_1 + \widehat{\mathscr{W}}_m Y_m$ 31: $R_m = \widehat{\mathscr{V}}_{m+1} R_m^{LS}$. Check convergence, and go to 36 if satisfied or else proceed.
- 32: Compute k harmonic Ritz vectors of A with respect to $\operatorname{Range}(\widehat{\mathscr{W}_m}) = [\widehat{U}_k, \mathscr{V}_m]$ and store them in \widetilde{Y}_k . That is, keep k eigenvectors g_j from solving the generalized eigenvalue problem $\underline{\mathscr{F}}_m^H \underline{\mathscr{F}}_m g_j = \theta_j \underline{\mathscr{F}}_m^H \widehat{\mathscr{V}}_{m+1}^H \widehat{\mathscr{W}}_m g_j$ associated with the smallest magnitude eigenvalues θ_i and store in G_k , such that $\widetilde{Y}_k = \widehat{\mathscr{W}}_m G_k$.
- 33: Let [Q, R] be the reduced QR-factorization of $\underline{\mathscr{F}}_m G_k$.
- 34: $C_k = \widehat{\mathscr{V}}_{m+1}Q, \quad U_k = \widehat{\mathscr{W}}_m G_k R^{-1}$
- 35: Restart with $X_1 = X_m$ and $R_1 = R_m$, i.e., go to 16.
- 36: Retain $\widetilde{Y}_k = U_k$ for the next (i.e., $(\ell + 1)$ st) family of linear systems.

I IB-BGCRO-DR with inexact breakdown detection in the initial residuals R_1 for constant left-hand side and massive number of right-hand sides

Algorithm 7 IB-BGCRO-DR WITH INEXACT BREAKDOWN DETECTION IN INITIAL RESIDU-ALS FOR CONSTANT LEFT-HAND SIDE AND MASSIVE NUMBER OF RIGHT-HAND SIDES.

1: Suppose the ℓ th family of linear systems is currently to be solved. Let the current p linearly independent right-hand sides be $B = [b^{(1)}, b^{(2)}, \dots, b^{(p)}]$ given simultaneously. Choose the maximal dimension m of the underlying block approximation subspace in each cycle, k the desired number of approximate targeted eigenvectors, ε the targeted backward error, $X_0 =$ $[x_0^{(1)}, x_0^{(2)}, \dots, x_0^{(p)}]$ the initial block guess. Let $r_0^{(i)} = b^{(i)} - Ax_0^{(i)}$, $i = 1, \dots, p$. Denote $R_0 = [r_0^{(1)}, r_0^{(2)}, \dots, r_0^{(p)}]$ the initial full-rank block residual. The recast problems are $A(x^{(i)} - x_0^{(i)}) = r_0^{(i)}$, $i = 1, \dots, p$. Set $n_{cycle} = 1$. 2: Following step 2-12 of Algorithm 5 in Appendix G

3: if $n_{cycle} = 1$ then

4: if an $(\ell - 1)$ st family of linear systems has been solved then

Carry out the economic singular value decomposition algorithm to detect inexact breakdown in R_1 5:

$$R_{1} = \mathbb{U}_{1,L}\Sigma_{1}\mathbb{V}_{1,R}^{H} + \mathbb{U}_{2,L}\Sigma_{2}\mathbb{V}_{2,R}^{H} = [\mathbb{V}_{1}, P_{0}] \begin{bmatrix} \Sigma_{p_{1}} & \\ & \Sigma_{q_{1}} \end{bmatrix} \mathbb{V}_{R_{1}}^{H} = [\mathbb{V}_{1}, P_{0}]\hat{\Lambda}_{1},$$
(91)

where $\sigma_{\min}(\Sigma_1) \ge \epsilon_i^{(R)} > \sigma_{\max}(\Sigma_2)$.

6: Set
$$\mathbb{V}_1 = \mathbb{U}_{1,L} \in \mathbb{C}^{n \times p_1}$$
, $P_0 = \mathbb{U}_{2,L} \in \mathbb{C}^{n \times q_1}$ with $p_1 + q_1 = p$ and $\hat{\Lambda}_1 = \begin{bmatrix} \Sigma_{p_1} & \\ & \Sigma_{q_1} \end{bmatrix} \mathbb{V}_{R_1}^H \in \mathbb{C}^{p \times p_1}$.

- 7:
- Compute $R_m^{LS} = \tilde{\Lambda}_m \underline{\tilde{\mathscr{F}}}_m Y_m = \mathscr{V}_{m+1}^H R_m = \left[\mathscr{V}_m, [P_{m-1}, \widetilde{W}_m]\right]^H R_m \in \mathbb{C}^{(n_m+p)\times p}$ the least-squares 8: residuals at the end of of one cycle of Algorithm 3 with operator A. Carry out the economic singular value decomposition algorithm to detect inexact breakdown in R_m^{LS} as shown in equation (91) where R_1 changed into R_m^{LS} .

9: Set
$$\mathbb{V}_1 = \mathcal{V}_{m+1} \cup \mathbb{U}_{1,L} \in \mathbb{C}^{n \times p_1}$$
, $P_0 = \mathcal{V}_{m+1} \cup \mathbb{U}_{2,L} \in \mathbb{C}^{n \times q_1}$ with $p_1 + q_1 = p$ and $\Lambda_1 \in \mathbb{C}^{p \times p_1}$
10: end if

Se Compute $R_m^{LS} = \Lambda_m - \underline{\mathscr{F}}_m Y_m = \widehat{\mathscr{V}}_{m+1}^H R_m = \left[C_k, \mathscr{V}_m, [P_{m-1}, \widetilde{W}_m]\right]^H R_m \in \mathbb{C}^{(k+n_m+p)\times p}$ the least-squares residuals at the end of of one cycle of Algorithm 3 with operator $(I - C_k C_k^H)A$. Carry out the economic singular value $R_m^{LS} = A_m - \underline{\mathscr{F}}_m Y_m = \widehat{\mathscr{V}}_m^H R_m = \left[C_k, \mathscr{V}_m, [P_{m-1}, \widetilde{W}_m]\right]^H R_m \in \mathbb{C}^{(k+n_m+p)\times p}$ the least-squares residuals at the end of of one cycle of Algorithm 3 with operator $(I - C_k C_k^H)A$. Carry out the economic singular value $R_m^{LS} = A_m - \underline{\mathscr{F}}_m Y_m = \widehat{\mathscr{F}}_m Y_m = \widehat{\mathscr{F}}_m Y_m = \left[C_k, \mathscr{V}_m, [P_{m-1}, \widetilde{W}_m]\right]^H R_m \in \mathbb{C}^{(k+n_m+p)\times p}$ the least-squares 12: decomposition algorithm to detect inexact breakdown in R_m^{LS} as shown in equation (91) where R_1 changed into R_m^{LS} . Set $\mathbb{V}_1 = \hat{\mathscr{V}}_{m+1} \mathbb{U}_{1,L} \in \mathbb{C}^{n \times p_1}, P_0 = \hat{\mathscr{V}}_{m+1} \mathbb{U}_{2,L} \in \mathbb{C}^{n \times q_1}$ with $p_1 + q_1 = p$ and $\hat{\Lambda}_1 \in \mathbb{C}^{p \times p}$. 13:

14: end if

- 15: $n_{cycle} = n_{cycle} + 1$. Perform Algorithm 4 to fulfill the initialization of Algorithm 3.
- 16: if the current family is the first one being solved then
- To reduce unnecessary ill-conditioning of the rightmost matrix in (14) or (19), let \mathcal{D}_k be a diagonal scaling matrix such that 17: $\widehat{U}_k = U_k \mathcal{D}_k$, where the columns of \widehat{U}_k have unit norm [?, Section 2.4].
- 18: end if
- 19: Then perform the block Arnoldi with inexact breakdowns as in Algorithm 3 for $j = 2, \ldots, m$ with the linear operator $(I - C_k C_k^H)A$ and update the least-squares right-hand sides (90) as description in Proposition 7, generating \tilde{Y}_m , $\left[\mathscr{V}_{m}, P_{m-1}, \widetilde{W}_{m}\right], \underline{\tilde{\mathscr{I}}}_{m}, Y_{m}, R_{m}^{LS} = \Lambda_{m} - \underline{\mathscr{I}}_{m}Y_{m}, \text{ and } \mathcal{B}_{m} = C_{k}^{H}A\mathscr{V}_{m}.$

$$\begin{aligned} 20: \ & \widehat{\mathscr{W}_m} = [\widehat{U}_k \quad \mathscr{V}_m], \quad \widehat{\mathscr{V}_{m+1}} = [C_k, \mathscr{V}_m, P_{m-1}, \widetilde{W}_m], \\ 21: \ & \underline{\mathscr{F}_m} = \begin{bmatrix} \mathscr{F}_m \\ & \mathbb{H}_m \end{bmatrix} \in \mathbb{C}^{(k+n_m+p)\times(k+n_m)}, \ & \mathcal{F}_m = \begin{bmatrix} \mathcal{D}_k & \mathcal{B}_m \\ & 0_{(n_m+p)\times k} & \mathscr{L}_m \end{bmatrix} \in \mathbb{C}^{(k+n_m)\times(k+n_m)}, \quad & \mathbb{H}_m = \begin{bmatrix} 0_{p\times k} & G_{m-1} & E_m \\ & 0 & D_m \end{bmatrix} \in \mathbb{C}^{p\times(k+n_m)} \end{aligned}$$

$$22: \ & X_m = X_1 + \widehat{\mathscr{W}_m} Y_m \end{aligned}$$

- 23: $R_m = \widehat{\mathscr{V}}_{m+1} R_m^{LS}$. Check convergence, and go to 30 if satisfied or else proceed.
- 24: if the current family is the first one being solved then
- Compute k harmonic Ritz vectors of A with respect to $\operatorname{Range}(\widehat{\mathscr{W}_m}) = [\widehat{U}_k, \mathscr{V}_m]$ and store them in \widetilde{Y}_k . That is, keep k 25: eigenvectors g_j from solving the generalized eigenvalue problem $\underline{\mathscr{F}}_m^H \underline{\mathscr{F}}_m g_j = \theta_j \underline{\mathscr{F}}_m^H \widehat{\mathscr{V}}_{m+1}^H \widehat{\mathscr{W}}_m g_j$ associated with the smallest magnitude eigenvalues θ_i and store in G_k , such that $\widetilde{Y}_k = \widehat{\mathscr{W}}_m G_k$.
- Let [Q, R] be the reduced QR-factorization of $\underline{\mathscr{F}}_m G_k$. 26:

27:
$$C_k = \widehat{\mathscr{V}}_{m+1}Q, \quad U_k = \widehat{\mathscr{W}}_m G_k R^{-1}$$

28: end if

- 29: Restart with $X_1 = X_m$ and $R_1 = R_m$, i.e., go to 3.
- 30: Retain C_k , U_k , \widehat{U}_k and \mathcal{D}_k for the next (i.e., $(\ell + 1)$ st) family of linear systems.

J IB-BGCRO-DR with inexact breakdown detection in the initial residuals R_1 for slowly-changing left-hand side and massive number of right-hand sides

Algorithm 8 IB-BGCRO-DR WITH INEXACT BREAKDOWN DETECTION IN INITIAL RESIDU-ALS FOR SLOWLY-CHANGING LEFT-HAND SIDE AND MASSIVE NUMBER OF RIGHT-HAND SIDES.

Suppose the ℓth family of linear systems is currently to be solved. Let the current p linearly independent right-hand sides be B = [b⁽¹⁾, b⁽²⁾,..., b^(p)] given simultaneously. Choose the maximal dimension m of the underlying block approximation subspace in each cycle, k the desired number of approximate targeted eigenvectors, ε the targeted backward error, X₀ = [x₀⁽¹⁾, x₀⁽²⁾,..., x₀^(p)] the initial block guess. Let r₀⁽ⁱ⁾ = b⁽ⁱ⁾ − Ax₀⁽ⁱ⁾, i = 1,..., p. Denote R₀ = [r₀⁽¹⁾, r₀⁽²⁾,..., r₀^(p)] the initial full-rank block residual. The recast problems are A(x⁽ⁱ⁾ − x₀⁽ⁱ⁾) = r₀⁽ⁱ⁾, i = 1,..., p. Set n_{cycle} = 1.
 Following step 2-15 of Algorithm 6 in Appendix H

- 3: if $n_{cycle} = 1$ then
- 4: if an $(\ell 1)$ st family of linear systems has been solved then
 - Carry out the economic singular value decomposition algorithm to detect inexact breakdown in R_1 as shown in (91). Set $\mathbb{V}_1 = \mathbb{U}_1 \ _L \in \mathbb{C}^{n \times p_1}, P_0 = \mathbb{U}_2 \ _L \in \mathbb{C}^{n \times q_1}$ with $p_1 + q_1 = p$ and $\hat{\Lambda}_1 = \begin{bmatrix} \Sigma_{p_1} & \\ & \Box_{p_1} \end{bmatrix} \mathbb{V}_1^H \in \mathbb{C}^{p \times p_1}$.

$$\mathbb{V}_1 = \mathbb{U}_{1,L} \in \mathbb{C}^{m+1}, \ F_0 = \mathbb{U}_{2,L} \in \mathbb{C}^{m+1} \text{ win } p_1 + q_1 = p \text{ and } \Lambda_1 = \begin{bmatrix} & 1 & \\ & & \Sigma_{q_1} \end{bmatrix} \mathbb{V}_{R_1} \in \mathbb{C}^{m+1}$$
else

6: else

5:

7: Compute $R_m^{LS} = \tilde{\Lambda}_m - \underline{\tilde{\mathscr{F}}}_m Y_m = \mathscr{V}_{m+1}^H R_m = \left[\mathscr{V}_m, [P_{m-1}, \widetilde{W}_m]\right]^H R_m \in \mathbb{C}^{(n_m+p)\times p}$ the least-squares residuals at the end of of one cycle of Algorithm 3 with operator A. Carry out the economic singular value decomposition algorithm to detect inexact breakdown in R_m^{LS} as shown in equation (91) where R_1 changed into R_m^{LS} .

8: Set
$$\mathbb{V}_1 = \mathscr{V}_{m+1}\mathbb{U}_{1,L} \in \mathbb{C}^{n \times p_1}, P_0 = \mathscr{V}_{m+1}\mathbb{U}_{2,L} \in \mathbb{C}^{n \times q_1} \text{ with } p_1 + q_1 = p \text{ and } \hat{\Lambda}_1 = \begin{bmatrix} \Sigma_{p_1} & \\ & \Sigma_{q_1} \end{bmatrix} \mathbb{V}_{R_m^{LS}}^H \in \mathbb{C}^{p \times p}.$$

10: else

11: Compute $R_m^{LS} = \Lambda_m - \underline{\mathscr{F}}_m Y_m = \widehat{\mathscr{V}}_{m+1}^H R_m = \left[C_k, \mathscr{V}_m, [P_{m-1}, \widetilde{W}_m]\right]^H R_m \in \mathbb{C}^{(k+n_m+p)\times p}$ the least-squares residuals at the end of of one cycle of Algorithm 3 with operator $(I - C_k C_k^H)A$. Carry out the economic singular value decomposition algorithm to detect inexact breakdown in R_m^{LS} as shown in equation (91) where R_1 changed into R_m^{LS} .

12: Set
$$\mathbb{V}_1 = \widehat{\mathscr{V}}_{m+1} \mathbb{U}_{1,L} \in \mathbb{C}^{n \times p_1}, P_0 = \widehat{\mathscr{V}}_{m+1} \mathbb{U}_{2,L} \in \mathbb{C}^{n \times q_1} \text{ with } p_1 + q_1 = p \text{ and } \widehat{\Lambda}_1 = \begin{bmatrix} \Sigma_{p_1} & \\ & \Sigma_{q_1} \end{bmatrix} \mathbb{V}_{R_m^{LS}}^H \in \mathbb{C}^{p \times p}$$

- 13: end if
- 14: $n_{cycle} = n_{cycle} + 1$. Perform Algorithm 4 to fulfill the initialization of Algorithm 3.
- 15: To reduce unnecessary ill-conditioning of the rightmost matrix in (14) or (19), let \mathcal{D}_k be a diagonal scaling matrix such that $\hat{U}_k = U_k \mathcal{D}_k$, where the columns of \hat{U}_k have unit norm [?, Section 2.4].
- 16: Then perform the block Arnoldi with inexact breakdowns as in Algorithm 3 for j = 2, ..., m with the linear operator $(I - C_k C_k^H) A$ and update the least-squares right-hand sides (90) as description in Proposition 7, generating \mathscr{V}_m , $\begin{bmatrix} \mathscr{V}_m, P_{m-1}, \widetilde{\mathscr{W}}_m \end{bmatrix}, \underline{\mathscr{F}}_m, Y_m, R_m^{LS} = \Lambda_m - \underline{\mathscr{F}}_m Y_m$, and $\mathcal{B}_m = C_k^H A \mathscr{V}_m$.

$$\begin{array}{l} 17: \ \mathcal{W}_m = [U_k \quad \mathcal{V}_m], \quad \mathcal{V}_{m+1} = [C_k, \mathcal{V}_m, P_{m-1}, W_m] \\ 18: \ \underline{\mathscr{F}}_m = \begin{bmatrix} \mathcal{F}_m \\ \mathbb{H}_m \end{bmatrix} \in \mathbb{C}^{(k+n_m+p)\times(k+n_m)}, \ \mathcal{F}_m = \begin{bmatrix} \mathcal{D}_k & \mathcal{B}_m \\ 0_{(n_m+p)\times k} & \mathcal{L}_m \end{bmatrix} \in \mathbb{C}^{(k+n_m)\times(k+n_m)} \text{ and } \mathbb{H}_m = \begin{bmatrix} 0_{p\times k} & \mathcal{G}_{m-1} & E_m \\ 0 & \mathcal{D}_m \end{bmatrix} \in \mathbb{C}^{p\times(k+n_m)} \\ \end{array}$$

- 19: $X_m = X_1 + \mathscr{W}_m Y_m$
- 20: $R_m = \widehat{\psi}_{m+1} R_m^{LS}$. Check convergence, and go to 25 if satisfied or else proceed.
- 21: Compute k harmonic Ritz vectors of A with respect to Range $(\widehat{\mathscr{W}}_m) = [\widehat{U}_k, \mathscr{V}_m]$ and store them in \widetilde{Y}_k . That is, keep k eigenvectors g_j from solving the generalized eigenvalue problem $\mathscr{F}_m^H \mathscr{F}_m g_j = \theta_j \mathscr{F}_m^H \widehat{\mathscr{V}}_{m+1}^H \widehat{\mathscr{W}}_m g_j$ associated with the smallest magnitude eigenvalues θ_j and store in G_k , such that $\widetilde{Y}_k = \widehat{\mathscr{W}}_m G_k$.
- 22: Let [Q, R] be the reduced QR-factorization of $\underline{\mathscr{F}}_m G_k$.
- 23: $C_k = \widehat{\mathscr{V}}_{m+1}Q, \quad U_k = \widehat{\mathscr{W}}_m G_k R^{-1}$
- 24: Restart with $X_1 = X_m$ and $R_1 = R_m$, i.e., go to 3.
- 25: Retain $Y_k = U_k$ for the next (i.e., $(\ell + 1)$ st) family of linear systems.

K Numerical results for various target accuracy

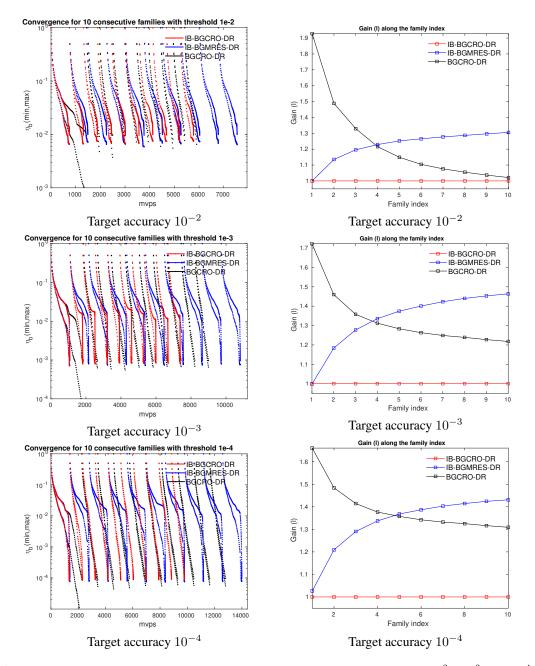


Figure 8: History of Section 4.3 for the behavior in case of different target accuracy $(10^{-2}, 10^{-3} \text{ and } 10^{-4})$ for the families constructed by bidiagonal Matrix 1 with parameters setting as p = 20, $m_d = 300$ and k = 30. Left: convergence histories of IB-BGCRO-DR, BGCRO-DR and IB-BGMRES-DR on the largest/smallest backward errors $\eta_{b^{(i)}}$ at each *mvps* for 10 consecutive families. Right: Gain (1) of the block methods with respect to IB-BGCRO-DR along family index.

L Numerical results for IB-BGMRES-DR-CB

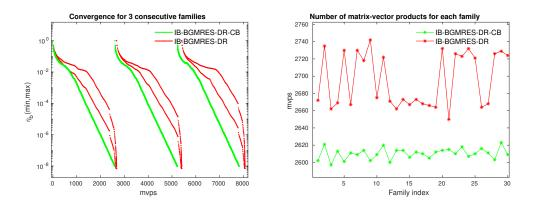


Figure 9: Comparison of IB-BGMRES-DR to IB-BGMRES-DR-CB on families constructed by bidiagonal Matrix 1 with parameters setting as $p^{CB} = 1$, p = 20, $m_d = 300$ and k = 15. Left: convergence histories of largest/smallest backward errors $\eta_{b^{(i)}}$ at each *mvps* for 3 consecutive families. Right: number of consumed *mvps* verse family index.

Family number	Method	mvps	its
	IB-BGMRES-DR	8069	515
3	IB-BGMRES-DR-CB $(p^{CB} = 15)$	7844	561
	IB-BGMRES-DR-CB $(p^{CB} = 1)$	7820	7250
30	IB-BGMRES-DR	80861	5198
	IB-BGMRES-DR-CB $(p^{CB} = 1)$	78308	72608

Table 8: Numerical results of IB-BGMRES-DR, IB-BGMRES-DR-CB with parameter $p^{CB} = 1, 15$ in terms of mvps and its, where the involving parameters for bidiagonal Matrix 1 are set to be $p = 20, m_d = 300$ and k = 30.

M Numerical results for IB-BGMRES-DR-VA

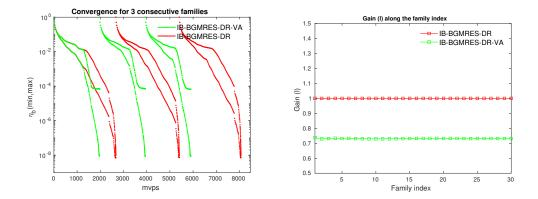


Figure 10: Comparison of IB-BGMRES-DR to IB-BGMRES-DR-VA on families built by bidiagonal Matrix 1 with parameters as p = 20, $m_d = 300$ and k = 15. Left: convergence histories of largest/smallest backward errors $\eta_{b^{(i)}}$ at each mvps for 3 consecutive families. Right: Gain (ℓ) of IB-BGMRES-DR-VA to IB-BGMRES-DR verse family index.

Family number	Method	mvps	its
3	IB-BGMRES-DR	8066	515
	IB-BGMRES-DR-VA	5903	490
30	IB-BGMRES-DR	80717	5191
	IB-BGMRES-DR-VA	59069	4957

Table 9: Numerical results of IB-BGMRES-DR and IB-BGMRES-DR-VA in terms of mvps and its, where the coefficient matrix is bidiagonal Matrix 1 with involving parameters defined as p = 20, $m_d = 300$ and k = 30.



RESEARCH CENTRE BORDEAUX – SUD-OUEST

200 avenue de la Vieille Tour 33405 Talence Cedex Publisher Inria Domaine de Voluceau - Rocquencourt BP 105 - 78153 Le Chesnay Cedex inria.fr

ISSN 0249-6399