

# Framework-aware debugging with stack tailoring

Matteo Marra, Guillermo Polito, Elisa Gonzalez Boix

## ▶ To cite this version:

Matteo Marra, Guillermo Polito, Elisa Gonzalez Boix. Framework-aware debugging with stack tailoring. SPLASH '20: Conference on Systems, Programming, Languages, and Applications, Software for Humanity, Nov 2020, Virtual USA, United States. pp.71-84, 10.1145/3426422.3426982. hal-03043779v1

## HAL Id: hal-03043779 https://inria.hal.science/hal-03043779v1

Submitted on 22 Jan 2021 (v1), last revised 4 Oct 2021 (v2)

**HAL** is a multi-disciplinary open access archive for the deposit and dissemination of scientific research documents, whether they are published or not. The documents may come from teaching and research institutions in France or abroad, or from public or private research centers. L'archive ouverte pluridisciplinaire **HAL**, est destinée au dépôt et à la diffusion de documents scientifiques de niveau recherche, publiés ou non, émanant des établissements d'enseignement et de recherche français ou étrangers, des laboratoires publics ou privés.

# Framework-Aware Debugging with Stack Tailoring

Matteo Marra mmarra@vub.be Vrije Universiteit Brussel Guillermo Polito guillermo.polito@univ-lille.fr Univ. Lille, CNRS, Centrale Lille, Inria, UMR 9189, CRIStAL, Lille, France Elisa Gonzalez Boix egonzale@vub.be Vrije Universiteit Brussel

### Abstract

1 2

3

4

5

6

7

8

9

10

11

12

13

14

15

16

17

18

19

Debugging applications that execute within a framework is not always easy: the call-stack offered to developers is often a mix-up of stack frames that belong to different frameworks, introducing an unnecessary noise that prevents developers from focusing on the debugging task. Moreover, relevant application code is not always available in the call-stack because it may have already returned, or is available in another thread. In such cases, manually gathering all relevant information from these different sources is not only cumbersome but also costly.

In this paper we introduce Sarto, a call-stack instrumenta-20 tion layer that allows developers to tailor the stack to make 21 debugging framework-aware. The goal is to improve the 22 quality and amount information present in the call-stack to 23 reduce debugging time without impacting the execution time. 24 Sarto proposes a set of six stack operations that combined 25 hide irrelevant information, introduce missing information, 26 and relate dispersed debugging sources before this is fed to 27 the debugger. 28

We validate Sarto by applying it to four application cases 29 using inherently different frameworks: unit testing, web 30 server, remote promises and big data processing. We show-31 case our experiences in using Sarto in the different frame-32 works, and perform some performance benchmarks to demon-33 strate that Sarto does not generate noticeable overhead when 34 instrumenting a call-stack. We also show that our solution 35 reduces by half the amount of data stored to debug similar 36 exceptions happening in a parallel setup. 37

 38 CCS Concepts: • Software and its engineering → Application specific development environments; Integrated and visual development environments; Error handling and recovery;
 42 Software testing and debugging.

*Keywords:* stack manipulation, domain specific debugging,
 debugging support

45 ACM Reference Format:

54

55

Matteo Marra, Guillermo Polito, and Elisa Gonzalez Boix. 2018.
 Framework-Aware Debugging with Stack Tailoring. In *Woodstock*

50 © 2018 Association for Computing Machinery.

This is the author's version of the work. It is posted here for your personal
 use. Not for redistribution. The definitive Version of Record was published
 in Woodstock '18: ACM Symposium on Neural Gaze Detection, June 03–05,
 2018, Woodstock, NY, https://doi.org/10.1145/1122445.1122456.

'18: ACM Symposium on Neural Gaze Detection, June 03–05, 2018, Woodstock, NY. ACM, New York, NY, USA, 25 pages. https://doi. org/10.1145/1122445.1122456

### 1 Introduction

Applications often use libraries and frameworks to solve common tasks and focus on the application's concern. Libraries and frameworks solve problems in a wide range of domains: from unit testing (e.g., the xUnit family of frameworks) to scalable parallel execution (e.g., Apache Spark and Hadoop Map/Reduce), passing through concurrency (e.g., Akka actors) or persistence (e.g., Hibernate).

Using an online debugger to debug applications that execute within a framework is not always easy: an online debugger presents the developer with a call-stack representing a chain of method activations, also known as contexts or stack frames, containing runtime information (e.g., the values of variables, and the exact methods/classes/functions found during execution). Although for many programs inspecting the call-stack is enough to find the cause of a bug, applications using frameworks find their call-stacks polluted with frames are interleaved on the stack. Developers then need to understand how to read and navigate such call-stacks, a problem that is worsened by the mix and match of many frameworks in a single application, or the parallel and distributed nature of such frameworks.

Much work in literature proposes debugging solutions tailored to single frameworks. For instance, there are different approaches for debugging actor execution [2, 11, 16], or for debugging distributed parallel execution [9, 13]. Other solutions, such as the moldable debugger [4], provide a more general approach to enable domain-specific debugging by offering different views on the call-stack, that are customizable by developers. This is also a common approach taken by Integrated development environments (IDEs) to offer debugging support to a variety of languages (e.g., Eclipse<sup>1</sup>, Chrome DevTools<sup>2</sup>). Modern IDEs typically communicate with a debugging instrumentation layer on top of the runtime system via a debugger protocol. In this way, if a different debugger needs to be attached, the runtime does not have to be changed. This allows IDEs like Eclipse to offer different views to a call-stack and even to filter stack frames based on predefined properties like packages. However, these solutions

109

110

57

<sup>49</sup> Woodstock '18, June 03–05, 2018, Woodstock, NY

<sup>&</sup>lt;sup>1</sup>http://www.eclipse.org/eclipse/debug

<sup>&</sup>lt;sup>2</sup>https://developers.google.com/web/tools/chrome-devtools

are either not applicable to different domains, or they arespecific to a tool.

113 In this paper we revisit the concept of a call-stack to enable a framework-aware debugging experience. Application de-114 velopers debug a call-stack that is previously *tailored* to the framework(s) they are using, and has the possibility to dive in 116 the original call-stack in case they are interested in the frame-117 work's code. To perform such tailoring we propose Sarto, a 118 119 call-stack instrumentation layer that framework developers use to hide, show or relate debugging information within the 120 121 context of a framework execution. More concretely, Sarto proposes a set of six call-stack operations to (1) cut and (2) 122 concatenate call-stacks, (3) insert framework-specific stack 123 frames, and, when given more than a call-stack, (4) compare 124 two call-stacks to check if they are similar, (5) calculate a 125 126 delta (similar to a diff between two call-stacks), and (6) apply such delta to other similar call-stacks. 127

We implemented Sarto in Pharo Smalltalk, and we applied 128 it to four different frameworks: HTTP, unit testing, promises, 129 130 and Big Data parallel execution. We present a two-fold eval-131 uation of our approach. First, we show our experience in adapting a complex framework to Sarto, and in debugging a 132 tailored application. Second, we conduct performance bench-133 marks to show that our approach is still practical and efficient. 134 Our benchmarks show that Sarto is also a practical approach, 135 136 since it does not introduce noticeable overhead during normal debugging, and that using delta stacks instead of full 137 call-stacks improves debugger performance in parallel and 138 distributed applications. 139

### 2 Motivation

140 141

142

156

Despite the fact that stack traces are key in understanding 143 the execution of a program, finding the root cause of bugs 144 remains difficult. Raw call-stacks are difficult to read: appli-145 cation frames and framework frames are interleaved in the 146 stack, although most developers are often (if not only) con-147 cerned about their own code. Moreover, certain important 148 information may be absent from such a call-stack because it 149 may be contained in methods that already returned or that 150 were executed in another thread. Finally, when debugging 151 parallel or distributed applications, important debugging in-152 formation is scattered in different call-stacks that users need 153 to manually relate. This section details such issues by means 154 of four different use cases. 155

157 2.1 Case 1: Debugging Web Servers

Web servers are frameworks that listen for network HTTP requests, and dispatch the handling of such requests to the corresponding application code. If an error occurs in the application, the call-stack presents the Web server's stack frames below the application's frames. Figure 1 shows an example of such a call-stack when debugging a failing execution in the context of the Zinc HTTP framework of Pharo. 166

167

168

169

192

193

194

195

196

197

198

199

200

201

202

203

204

205

206

207

208

209

210

211

212

213

214

215

216

217

218

219

220

The top two frames of the stack are application frames while the rest, under the dashed red line, are framework frames. When stepping in this execution, the developer easily ends up in framework-related frames.

allinteger /
definedObject Dolt
/alueDelegate handleRequest:
${\sf ManagingMultiThreadedServer}({\sf ZnSingleThreadedSe}\ authenticateAndDelegateRequest$
ManagingMultiThreadedServer(ZnSingleThreadedSe authenticateRequest:do:
${\sf ManagingMultiThreadedServer}({\sf ZnSingleThreadedSe}\ authenticateAndDelegateRequest$
ManagingMultiThreadedServer(ZnSingleThreadedSe handleRequestProtected:
ckClosure on:do:
ManagingMultiThreadedServer(ZnSingleThreadedSe handleRequestProtected:
ckClosure on:do:
ManagingMultiThreadedServer(ZnSingleThreadedSe handleRequestProtected:
ManagingMultiThreadedServer(ZnSingleThreadedSe handleRequest:timing:
${\tt ManagingMultiThreadedServer} ({\tt ZnMultiThreadedServerver}) \\$
${\sf ManagingMultiThreadedServer} ({\sf ZnMultiThreadedSerververteRequestResponseLoopOn}$
CurrentServer(DynamicVariable) value:during:
ckClosure ensure:
CurrentServer(DynamicVariable) value:during:
CurrentServer class(DynamicVariable class) value:during:
${\sf ManagingMultiThreadedServer} ({\sf ZnMultiThreadedSerververteRequestResponseLoopOn}$
ManagingMultiThreadedServer(ZnMultiThreadedSen serveConnectionsOn:
ckClosure ensure:
ManagingMultiThreadedServer(ZnMultiThreadedSen serveConnectionsOn:
ckClosure ifCurtailed:
ManagingMultiThreadedServer(ZnMultiThreadedSen serveConnectionsOn:
ckClosure newProcess

**Figure 1.** Call stack when debugging a failing HTTP server in Pharo

We say in this case that the debugger offers **irrelevant information** to the developer. The information about framework frames is not needed to understand the failing user code, and just adds noise to the debugging experience. Debuggers in mainstream IDEs (e.g., Eclipse's debugger) offer filtering operations to hide such framework frames in the stack. Such filters are either based on a number of predefined characteristics such as type and location (i.e., whether the class of the called method is in one of the project's dependencies, or it is part of given packages) or delegated to the application developer, who may not have enough knowledge to do it correctly.

It is the framework developer who has the knowledge about the framework internals, but she has no control on how the stack should be shaped when debugged.

### 2.2 Case 2: Debugging Unit Tests

Consider a unit test being explicitly called by the developer for debugging purposes. The test fails and the debugger stops on the failing assertion. When debugging this unit test execution, developers are exposed to a call-stack that interleaves application frames and framework frames: the bottom of the stack has application code calling the testing framework, followed by frames of the testing framework, and finally at the top of the stack there is the failing test

279

280

281

282

283

284

285

286

287

288

289

290

291

292

293

294

295

296

297

298

299

300

301

302

303

304

305

306

307

308

309

310

311

312

313

314

315

316

317

318

319

320

321

322

323

324

325

326

327

328

329

330

frame. While the framework frames are not interesting to 221 the application developer, there is one particular method 222 223 that could increase the amount of information for debugging: the setup method. This method activation is usually either 224 225 hidden in between the framework stack frames, or is not even present in the stack anymore. However, the setup method 226 is important for the developer to reason about the execution 227 of the unit test as it contains information on how the test 228 229 fixture was initialized.

In this case, the debugger **misses information**: the stack frames with relevant information are hidden or absent in the stack (e.g., the setup and teardown methods).

### 234 2.3 Case 3: Debugging Promise Executions

233

251

252

253

254

255

256

257

235 Promises are a recurrent programming abstraction in concur-236 rent languages to reconcile asynchronous communication with return values [3]. Many mainstream languages have 237 adopted support for promises, e.g., Java, .NET, Scala and more 238 recently JavaScript. A promise represents the result of an 239 240 asynchronous operation that may, or may not, execute on a 241 different thread. When such execution succeeds, the promise is resolved with a value; if it fails, the promise is marked as 242 failed. Developers add callbacks to handle both succeeding 243 and failing resolutions. 244

Consider a promise created as in Listing 1. The developer
creates a promise from a closure. The promise is executed
on a different thread and is resolved later, possibly with a
failure. In the example, the promise does a division by the
argument n, and a callback is added to intercept failures and
open a debugger.

PromiseRunner>>promiseDivision: n
promise := $[1 / n]$ promise.
promise onFailure: [:err   err debug].

PromiseRunner new promiseDivision: 0.

### Listing 1. A failing promise

258 Let us consider that a promise is created capturing the value n = 0. When debugging this failed promise, developers 259 find themselves with a stack that includes only the promise 260 execution, and not the frames that lead to the creation of 261 the promise, so they cannot trace back the origin of the 262 value zero. This happens because the promise execution 263 and the promise creation happen in different threads with 264 different call-stacks. Moreover, the stack frame that created 265 the promise is not available anymore because it returned 266 right after creating the promise. 267

In this case, the debugger is again missing information that can be **dispersed** over different call-stack(s): part of the application code, potentially related to the error, is in another thread or has already finished executing. This observation lead to different domain-specific debugging techniques whose goal is to reconstruct causal relations in asynchronous communication to offer an *asynchronous track* 

### 2.4 Case 4: Debugging Parallel Executions

Consider again an error happening multiple times when resolving certain HTTP requests in an HTTP server. HTTP servers are classically resilient, and will provide a 500 Internal Server Error as response, staying available to resolve the next request. When an internal server error happens multiple times, debugging those problems requires understanding how those errors are related, as their cause may be related. Even if those call-stacks are identical or even similar, the debugger shows no relation between them. It is up to the developer to verify whether they are related, combine them, debug them singularly, or to abstract information from all of the different exceptions. The information about the bug is again **dispersed** over different similar call-stacks.

trace [7, 12, 17]. In this paper, we explore a more general

solution to relate information present on different stacks.

A similar issue happens in the context of debugging Big Data frameworks. In a Big Data framework, operations on a certain data set are executed in parallel on a cluster of machines, over different portions of the data set. Parallel executions (e.g., for Map/Reduce frameworks) then generate multiple call-stacks.

In both cases, the debugging information is **dispersed** over many call-stacks. To solve this problem, Marra et al. [13] propose a debugging technique tailored for Map/Reduce that aggregates similar exceptions happening in a parallel Map/Reduce application. In this work, we build on that solution and generalize it to other frameworks.

### 2.5 Problem Statement

As mentioned in the introduction, modern IDEs are built around the concept of a common protocol to decouple the IDE and runtime systems, facilitating the construction of new tools. In particular, debuggers communicate via a *debugger protocol* with a debugging infrastructure layer which exposes the necessary information from the runtime, e.g., threads, stack frames, etc. However, the current debugging solutions do not tackle all the recurring problems identified when debugging user code executing within a framework.

In particular, we identify three problems: developers are exposed to (i) irrelevant, (ii) missing or (iii) dispersed information about a bug. In the first case, stack traces are overloaded, presenting more information than needed. In the second and third cases, useful debugging information about framework code is not visible, or is missing from the current call-stack. When debugging information is dispersed over many similar call-stacks, due to an error in a parallel or long resilient execution, developers also need to manually relate the information present in the different call-stacks.

# 331 3 Sarto: a Call-Stack Instrumentation 332 Layer for Framework-Aware Debugging

333 In this work we revise how the debugger and the runtime 334 collaborate to enable a framework-aware debugging expe-335 rience. We propose a call-stack instrumentation layer that 336 tailors call-stacks based on framework information. Frame-337 work developers hook into this instrumentation layer to hide, 338 show or relate debugging information within the context of 339 a framework execution. More concretely, we propose Sarto: 340 a debugging instrumentation layer with a set of six on-stack 341 operations. These operations transform the call-stack be-342 fore it is given to the debugger. As a result, the debugger 343 exposes framework-specific information when debugging a 344 particular framework without having to adapt the underly-345 ing language or runtime. 346

In this section, we first present a general overview of the stack operations, and then describe how the different operations are used to tailor the call-stacks of four different frameworks: HTTP server, unit testing, execution of promises, and parallel execution in a big data context. In particular, we describe how they are used to *hide useless information*, *display useful information*, and *relate dispersed debugging information*.

347

348

349

350

351

352

353

354

367

368

369

370

371

372

373

374

375

376

377

378

379

380

381

382

383

384

385

Terminology. Before delving into the specifics of each 355 356 operation, we provide our definition of a call-stack and of stack frames. A call stack is a linked list of stack frames. A 357 stack frame represents the activation of a method or function: 358 it holds a reference to the method and the current program 359 counter. Each stack frame references the stack frame that 360 361 generated it (i.e., its sender or caller), its arguments, the receiver (i.e., self or this), and the local variables. Figure 2 362 shows a stack frame, with all the references it can hold. A 363 stack frame also references a value stack for intermediate 364 results, not relevant to the scope of this paper, hence not 365 depicted in the figure. 366

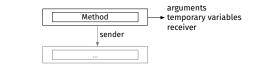


Figure 2. Description of a stack frame.

### 3.1 The Stack Operations

Sarto presents six stack operations to manipulate (one or more) call-stacks, framework-tailoring the debugging information presented by the call-stack. Table 1 briefly summarizes the proposed operations.


*Stack cutting.* The *stack cutting* operation takes a callstack and produces a new call-stack by removing all stack frames in between framework exit and entry points, thus

4

Table 1. Overview of stack operations

0	
Operation	Description
Stack cutting	Produces a new call-stack by filtering out framework code.
Crafting a stack frame	Produces a new call-stack by inserting a custom stack frame in between two other frames.
Concatenating stacks	Produces a new call-stack from two call-stacks to simulate a sequential execution.
Stack Comparison	Compares two exception stacks to determine if they represent two similar exceptions.
Delta Stack Calculation	Produces a delta stack containing only the differences between two similar stacks.
Delta Stack Application	Produces a call-stack from an original stack and a delta stack.

hiding irrelevant framework stack frames. We call *framework entry point* a framework stack-frame that was invoked by application code. Inversely, we call *framework exit point* a framework stack-frame that invokes application code.



**Figure 3.** Representation of a call stack, marking each frame as user code, framework entry/exit point or framework code.

Figure 3 illustrates a call-stack where user code invokes framework code, and in turn framework code invokes user code in a callback. This call-stack presents a sequence of stack frames internal to the framework. In this example, the call to the framework API generated by the user method is the framework entry point, and the method that performs the callback to user code is the framework exit point.

Framework entry and exit points are explicitly marked by framework developers in framework code with method annotations (cf. Section 4). Cutting all framework code between exit and entry points hides all framework code, letting developers concentrate on their application code. Still, entry and exit points are kept in the call-stack to make it explicit that a framework is involved. 386

407

408

409

410

411

412

413

414

415

416

417

418

419

420

421

422

423

424

425

426

427

428

429

430

431

432

433

434

435

436


437

438

439

Crafting a stack frame. The crafting a stack frame operation produces a new call-stack that contains a custom
stack frame inserted in between two other stack frames, thus
introducing information that was otherwise missing. As explained in Section 2.2, this is the case of methods that already
returned or were called in a different thread.

Framework developers define a method that will either
substitute or go under the framework exit point. In this way,
application developers debug call-stacks that are augmented
with relevant information.



**Figure 4.** Representation of a call stack, with a crafted context inserted before the framework exit point.

Figure 4 displays the stack of Figure 3, where the exit point was substituted with a custom context. To avoid incompatibility among stack frames, the stack frames under the exit point are automatically excluded from the call-stack.

**Concatenating stacks.** The *stack concatenation* operation produces a call-stack by concatenating two different call-stacks, thus reconciling two dispersed executions and giving the illusion of a single sequential execution. This is the case of, for example, the call-stack of the remote resolution of a promise (cf. Section 2.3), or more in general, the call-stack of a user code callback within the remote execution of a framework.

Γ	Thread A	Thread B	
	Exception >> signal:		
	Framework >> CallBack	Framework >> APIRemoteCall	
		User >> method	
			i –

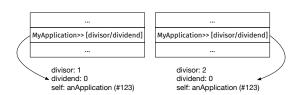
**Figure 5.** Representation of two call stacks during a failing remote execution of a framework call.

Consider Figure 5, displaying two call stacks related to two threads: thread A, in which the framework exit point calls back user code, that then generates an exception; thread B, that presents the call stack including the original user call to the framework entry point. The stack concatenating operation, links the two call stacks using the entry and exit point, present and marked in both the call stacks. In this way, while debugging the developers will see an unique call stack, that includes both the exception raised by the framework exit point, and the user code leading to the framework entry point, implicitly hiding the framework frames that e.g., take care of the network communication. 

Woodstock '18, June 03-05, 2018, Woodstock, NY

[	Exception A Stack	Exception B Stack
	DivideByZero >> signal:	DivideByZero >> signal:
	UserApp >> [:x   x/0]	UserApp >> [:x   x/0]
	Framework >> CallBack	Framework >> CallBack
- 1		

**Figure 6.** Representation of two call stacks upon two similar exceptions.



**Figure 7.** Two stack frames and their variables, in the calculation of the delta stack.

**Stack comparison.** The *stack comparison* operation analyzes two call-stacks and determines whether two call-stacks are *similar*. This is useful in combination with the remaining two operations(*delta stack calculation* and *delta stack application*), explained in following paragraphs. Call-stack comparison identifies similar call-stacks among those that are dispersed across a parallel or distributed execution, or across two or more different executions. This information can then be displayed to application developers, or be used by the debugger to e.g., optimize network transfers.

Two call-stacks are considered *similar* when they are structurally the same, as in the case of Figure 6. More precisely: two call-stacks are similar when, traversing their frames in pair, they present the same sequence of method calls, and in each pair of stack frames the program counter is the same. Variable values such as receiver or arguments nor their types are taken into account.

**Delta stack calculation.** The *delta stack calculation* operation takes two call-stacks and produces a shrunk call-stack that contains only the values that differ from the two callstacks. Given two similar call-stacks, frames are traversed in pair and all their associated values are compared (i.e., receiver, arguments and temporary variables). When they differ, the different values are stored in the delta.

For example, consider Figure 7 showing two similar callstacks, where each frame has different values. In the example, the dividend and the application are equivalent, but the two divisors differ. Figure 8 shows the resulting delta stack calculation for the frame analyzed above. Instead of the full frame, only the list of values that make up the delta is kept. The first variable (divisor), that was 1 in one stack and 2 in the other, is included in the delta. The other two variables (dividend and self) were not different, so they are substituted with a placeholder (marked as # in the figure).

2   #   #

Figure 8. The calculated delta stack frame.

Since only the values that differ are kept, and not the original one, the delta calculation is not a commutative operation.


*Applying a delta stack.* The *apply delta stack* operation produces a new call-stack from a full call-stack and a delta stack. The delta stack must have been created from a similar full call-stack or a copy of it.

In a scenario with many similar remote call-stacks, only the first must be stored entirely. All subsequent similar callstacks are stored as delta stacks instead. Applying the delta stack injects each of the values present in the delta into the original stack. A debugger is set-up quickly and, in case of remote debugging, without transferring the entire call-stack many times over the network.

### 572 3.2 Debugging Framework Code with Sarto

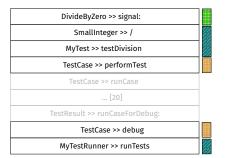
In the remainder of this section we describe how Sarto's stack
operations apply to the four described cases reducing useless
debugging information, augmenting with useful debugging
information, and relating similar yet dispersed debugging
information.

**3.2.1 Hiding Useless Debugging Information.** To hide useless debugging information, we employ the *stack cutting* operation, and we display its effect when debugging an HTTP framework. Figure 9 shows the call-stack of a failing HTTP request in a web server that has been tailored by Sarto. In the figure, framework frames at the bottom of the stack are displayed in gray to illustrate the fact that they have been cut out, while the framework exit point and the user frames are kept in the debugged stack. Application code is isolated from framework code in the debugged execution.



**Figure 9.** Representation of the stack upon an exception in the HTTP Server.

Another practical example is displayed in Figure 10: a unit test framework scenario. The shown call-stack includes both framework entry and exit points: the unit testing framework is invoked by application code, and in turn the framework code invokes application code. While the call-stack, in the top frames, has a similar structure to the one of Figure 9, at the bottom of this stack, after the framework code frames, there are more application frames before the call to the framework entry point. Using Sarto the call-stack presented to the developer include only application frames, cutting off the framework frames between the entry and exit point.



**Figure 10.** Representation of the stack upon an exception in an unit test execution.

**3.2.2 Displaying Useful Debugging Information**. To illustrate the usage of *crafting a stack frame*, we extend the previous unit test framework scenario to augment it with setup and teardown methods. The framework inserts a stack frame with a method containing the code of the setup method (otherwise not present in the call stack), and then a call to the actual test. This method will thus show useful information to the developer, while hiding all of the internal framework calls. Sarto cuts the call-stack at the framework exit point, and inserts the crafted frame with the custom setup method under it. The developer sees the setup next to her test, and is able to re-execute the setup and the single test without having to go through any framework code.

**3.2.3 Relating Dispersed Debugging Information.** Consider again the case of debugging a promise execution as explained in Section 2.3. We use the *stack concatenation* operation to take both call-stacks and link them at the framework entry and exit points, the promise invocation, and the callback to the promise resolution respectively. The result is a single *asynchronous* stack, exposing both the local and remote execution contexts, depicted in Figure 11.

Our approach takes inspiration from Leske et al. [12], who proposed a debugging model for promises in which the call-stack that leads to the generation of the promise is linked to the one of the execution of the promise through proxies. However, our approach potentially applies not only to promises but also to other asynchronous execution models such as the actor model.

**Relating similar debugging information.** To illustrate the usage of the delta stack operations (*stack comparison*,

Framework-Aware Debugging with Stack Tailoring

661

662

663

664

665

666

667

668

669

670

671

672

696

697

698

699

700

701

702

703

704

705

706

707

708

709

710

714

DivideByZero >> signal:
PromiseRunner>> [1/0]
BlockClosure >> promise
romiseRunner>>myFailingPromise

Figure 11. Representation of the instrumented stack of a failing promise, tailored for debugging

673 delta stack calculation, and delta stack application), we ex-674 tended Port, our Map/Reduce Big Data framework. Big Data 675 frameworks present a parallel execution, which may gen-676 erate two or more call-stacks with a similar structure but 677 different values, as shown in Section 2.4. Chances are these 678 similar call-stacks are different instances of a same prob-679 lem or bug, but it is usually the developer's responsibility to 680 tell if two call-stacks are similar or not, and to debug them 681 singularly.

682 We extended Port to detect similar call-stacks with stack 683 comparison and create delta-stacks in those cases on the 684 server side. On the client side where the debugger is de-685 ployed, we group all similar call-stacks into one, and we 686 show the deltas next to it. A representation of such a debug-687 ger UI is shown in Figure 12. When the developer selects a 688 stack frame, the differences in variables are displayed in the 689 debugger, and the developer can select to debug one of them. 690 Starting a debugging session in a delta-stack applies it to the 691 original stack and presents the user with a call-stack that 692 is a copy of the original call-stack generating the problem. 693 This avoids the replay of the executions and minimizes the 694 amount of data that has to be stored (or transferred) for each 695 of the exceptions.

 Exception Stack	Data
DivideByZero >> signal:	x = 0
UserApp >> [:x   x/0]	x = 1 x = 2
Framework >> CallBack	x = 4
 	L

Figure 12. Representation of a debugger showing an instrumented call-stack, with the different possible variables found in the delta stacks.

#### Sarto in Practice 4

In the previous section we defined the 6 call-stack instru-711 712 mentation operations provided by Sarto. By using these operations, framework developers provide a simplified debug-713 ging experience to application developers. In this section, 715

we elaborate on how these operations are used to enable framework-aware debugging tools.

We implemented our approach as a framework written for the Pharo<sup>3</sup> programming language, a modern implementation of the classic Smalltalk programming language. Smalltalk offers a live programming environment, in which the boundaries between language implementation, runtime, applications and tools are pretty thin. When an exception happens or a breakpoint is hit, a debugger is opened. Just before opening the debugger, the runtime reifies the call-stack into objects in the heap. Sarto inserts itself between the debugger and the runtime call-stack reification step: reifications work on the reified call-stack, producing an instrumented call-stack that is then fed to the debugger. In other runtimes, instrumentations could be applied in the debugging instrumentation layer.

Capturing the call-stack to instrument. To include support for Sarto, framework developers need to insert instrumentation calls in the points where failures may happen. At these instrumentation points Sarto will force a reification of the call-stack and capture it for further manipulation. This is the case of, for example, capturing the call stack of a promise calling thread to concatenate it later with the promise resolution call-stack.

Sarto supports two instrumentation points: eager stack captures at some point in the program, and lazy stack captures at interesting debugging points like breakpoints or errors. Eager stack capturing is done through a Sarto primitive that interacts with the runtime. Lazy stack capturing is done, by means of an exception handler. For instance, a web server developer places an exception handler in the framework exit point before calling application code. In general, the custom exception handler should be placed anywhere where it would handle an exception raised in the user code. In Pharo such exception handler is introduced with the on:do: method, equivalent to using a try/catch block.

[...] on: Error do: [:err| StackMachinery manageAndDebug: err].

Defining framework entry and exit points. The framework developer defines framework entry and exit points by adding method annotations<sup>4</sup>. The following snippet of code illustrates how to add such annotation to identify framework exit points. Please note that the procedure to add a framework entry point is equivalent.

1	HTTPServerDelegate>>handleRequest: aRequest
ĺ	<frameworkexitpoint: #http=""></frameworkexitpoint:>
ĺ	

<sup>&</sup>lt;sup>3</sup>http://pharo.org

<sup>4</sup>In Smalltalk, a static method annotation is denoted between lower and greater signs at the beginning of a method definiton

764

765

766

767

768

769

770

Defining custom stack frames. The framework developer
adds a custom stack frame by specifying a mapping between
the frame that should be replaced and the method that will
replace it in the call-stack. The replacement method can be
either an existing method or a method constructed on the
fly, since Pharo allows to compile methods reflectively at
runtime.

The following code snippets show how to replace the
frame of performTest with an existent method (setUp)
or with one crafted by hand (contextForDebuggingSetup).
The framework developer optionally specifies the program
counter to keep the stack consistent.

TestCase>>initialize
TestCase>>initialize substituteContexts
at: #performTest
<pre>put: (SubstituteMethod new methodAt: #setUp})</pre>
TestCase>>initialize
TestCase>>initialize substituteContexts at: #performTest
put: (SubstituteMethod new compiledMethodAt:

783

784

785

786

787

788

789

790

791

792

793

794

795

796

797

798

799

800

801

802

803

804

805

806

807

808

809

810

811

812

813

814

815

816

817

818

819

825

I

#contextForDebuggingSetup ; pcAt: #performTest) }).

An optional flag gives the developer enables developers to keep or hide the given framework entry/exit point in the call-stack, as shown below. If such flag is set to false, the crafted stack frame will substitute an entry/exit point.

TestCase>>initialize substituteContexts at: #performTest put: (SubstituteMethod new compiledMethodAt: #contextForDebuggingSetup ; pcAt: #performTest ; keepMethod: false) }).

Using stack concatenation. Stack concatenation requires framework developers to (i) identify framework entry and exit points, and (ii) explicitly capture the call-stack at an entry point using an eager stack capture. In the case of concurrent promises, as shown in Listing 2 we define the framework entry point in the method promise. We first eagerly capture the call-stack at the entry point (line 3) and then add a callback to the promise (line 5). In case of a failure, the callback will lazily capture the call-stack at that point and concatenate both call-stacks (line 7). We then forward this stack to the debugger (line 8).

1	BlockClosure>>promise
---	-----------------------

- 2 <frameworkEntryPoint: #Promises>
- 3 stack := StackMachinery captureStack.

```
4 promise := Promise from: self.
```

- <sup>821</sup> <sub>5</sub> promise onFailureDo: [:err |
- 822 6 machinery := StackMachinery new.
- combinedStack := machinery combineStackOfRemote:
  err withLocal: stack.

machinery debugError: err withStack: combinedStack)].
 Listing 2. Capturing and debugging the stacks of a promise.

**Restoring the stack.** Our call-stack instrumentation layer stores the original stack before instrumentation in case a developer wants to have access to the original framework frames. When the developer debugs an instrumented callstack and requests the full call-stack, the original stack of the exception is shown and the instrumented call-stack is discarded.

**Debugging with delta stacks.** To use delta stacks, the framework developer lazily captures the call-stacks she is interested in and stores them. If a captured call-stack is similar to an already stored call-stack, she can add the instrumentation code to calculate the delta stack and store that one instead.

To illustrate this, we show how delta stacks are used in the case of multiple consecutive errors happening in a web server. We also have an analogue, but slightly more complex, implementation for a parallel execution framework. When an exception happens, an HTTP server resiliently returns an error as a response, and continues executing. In our approach, we store a copy of such call-stack or a delta-stack if applicable to debug it later.

-
MyRequestHandler>>handleRequest: req
[] on: Error do: [:error
similarError:= errors at: error exceptionID ifFound: [:
similar
compare := stackMachinery compareStackOfException:
error with: similar.
compare if True: [delta := errors at: error exceptionID put:
(stackMachinery calculateDeltaStackBetween: error
and: similar.
deltas at: error exceptionID put: delta.] ]
ifNotFound: [errors at: error exceptionID put: error].
ting 3. Handling errors using delta stacks in an

**Listing 3.** Handling errors using delta stacks in an HTTP server.

Listing 3 shows the code of the request handler of our web server including support for delta stacks. When an error happens, the error handler captures the call-stack and checks if there is already an entry for that call-stack (line 3). If there is, then #compareStackOfException: is called to check whether the exceptions are similar (line 4). If they are, a delta stack is calculated and stored in a different data structure (line 5). On the client side, the framework developer retrieves the exceptions and uses StackMachinery>>#applyDelta: delta toException: exception to do the inverse.

### 5 Implementation Details

In this section, we describe some of the implementation details of our approach. Since the practical usage was already 826

described in Section 4, we now focus on how the stack operations are implemented, as well as how some of the operations
integrate with other debugging models.

In Pharo, the runtime reifies the call-stack on demand [15], 884 885 mostly upon an exception, or when the developer explicitly requests to debug an execution. As defined in Section 3, 886 the stack is reified as a linked list of Context objects, that 887 are linked through the sender variable. A context knows its 888 889 method and its its current program counter. It also holds a reference to the value of the message receiver, all temporary 890 891 variables, and arguments. In our implementation, we rely on the Smalltalk stack API, that offers primitives to cut the 892 stack at a certain context, as well as methods to create stack 893 frames and do other kinds of modifications. 894

### 5.1 Crafting Stack Frames

897 Besides the automatic stack frame reification from the runtime, Pharo supports creating stack frame reifications pro-898 899 grammatically. A Context object is created from a method, 900 a valid program counter (PC) within that method, and, if 901 any, the values of the temporary variables. In our current 902 implementation, we only support crafted stack frames with 903 methods that either do not use temporary variables, or in 904 which the PC is set before temporary variables are initialized. 905 Setting values to temporary variables will be added as future 906 work.

### 5.2 Copying Call-stacks

Our call-stack instrumentation layer makes copies of callstacks to store or serialize them. We implemented the copy
of the call-stack as a deep copy that avoids copying some
special or sharable objects, such as closures and method
objects.

### 915 5.3 Serializing Call-stacks

916 When remote debugging our parallel execution framework 917 or debugging a failing promise, two call-stacks need to be 918 serialized and transferred between processes. Since stack 919 reifications appear to the language as normal heap allocated 920 objects, they can be serialized and transferred like any other 921 object. To serialize, we use Fuel [6], a standard serialization 922 library in Pharo. For network communication between dif-923 ferent threads, we use Zinc<sup>5</sup>, the same HTTP framework we 924 presented as use case. 925

### 5.4 Applicability in other Languages and Runtimes

Implementing a call-stack instrumentation layer as Sarto in
 other runtimes requires the instrumentation layer to have
 access to a reification of the call-stack, or to other instrumen tation to manipulate the call-stack. Most languages in the
 Smalltalk family provide call-stack reifications, which makes
 easy porting Sarto to them. Moreover, recent work shows

```
934 <sup>5</sup>http://zn.stfx.eu/zn/index.html
```

935

that a Smalltalk-like call-stack reification is also efficiently implementable in the Graal VM [?].

On the other hand, Sarto could be also implemented within the debugging instrumentation layers in the IDE such as debugging API of Eclipse or Visual Studio Code: debugger APIs already include some internal representation of callstacks. Instrumentation then may happen on the consumer of such a representation.

### 6 Validation

We validate our solution by applying it to four frameworks with different sets of features and requirements. We first present an overview of our experiences using Sarto and subsequently we discuss the performance benchmarks conducted to show that our solution is practical and efficient. In particular, we show that it does not introduce significant overhead to the execution or debugging, and the usage of delta-stacks improves the storage/network usage when debugging Big Data parallel applications.

### 6.1 Experiences in using Sarto

To validate that our approach works for a variety of different frameworks, we implemented it to debug the following Smalltalk frameworks: Zinc, an HTTP server framework; SUnit, the classic unit testing framework of Smalltalk; TaskIt<sup>6</sup>, a framework for task scheduling (that we adapted for remote execution); and Port [13], a Map/Reduce framework for Big Data applications. Depending on the debugging needs of each framework, a different combination of operations from Sarto was used. Table 2 summarizes which operations are applied for which framework. Three operations are applied, in different combinations, to all of the frameworks: stack cutting, crafting a stack frame and concatenating stacks. The  $\Delta$  (delta) Stack operations row, groups the use of the remaining three operations (stack comparison, delta stack calculation, and delta stack application). This is because they are used in combination, and only when debugging multiple executions that happen either in parallel, or across long computations. In this work, we applied  $\Delta Stack$  operations to the HTTP framework and the Big Data framework.

**Table 2.** Usage of basic stack operations on the four frame-works.

Operation	Zinc	SUnit	TaskIt	Port
Stack cutting	√	$\checkmark$	$\checkmark$	$\checkmark$
Crafting a stack frame		$\checkmark$		$\checkmark$
Concatenating stacks			$\checkmark$	
$\Delta$ Stack operations	$\checkmark$			$\checkmark$

<sup>6</sup>https://github.com/sbragagnolo/taskit

990

936

937

895

896

907

908

6.1.1 Debugging Experience for Port applications. To 991 show the benefits of using Sarto for debugging, we describe 992 993 how it was used for Port applications. Port is a Map/Reduce framework for Pharo Smalltalk that allows developers to 994 995 program and execute Map/Reduce applications in parallel on different single-threaded machines, deployed locally or 996 on a cluster. We employ Port because it is (i) the framework 997 that makes use of most of Sarto's operations and (ii) it is the 998 999 framework that the authors have a prolonged experience in debugging. We now describe how the different operations 1000 1001 contribute to debugging experience in Port.

Stack cutting. Debugging Port applications happens re-1003 motely on a copy of the failed execution which can be con-1004 trolled with Pharo's online debugger. When execution pauses 1005 (due to a failure or breakpoint), the call-stack presents many 1006 stack frames related to the framework called before the ac-1007 tual user code, as in the example described in Section 2.1. 1008 This problem is even more evident in Port applications since 1009 1010 they are expressed as two simple functions (i.e., a map and 1011 a reduced) paralellized by the framework. This means that most stack-frames in the call-stack of a failing map or re-1012 duce do not correspond to the application developer's code. 1013 Thanks to Sarto's stack cutting, not only the developer got a 1014 debugging session focused in the application code, but also 1015 1016 the size of the exception's stack decreased strongly. This also reduced the time to show a debugging session to the devel-1017 oper as less information was transferred over the network. 1018 1019

Crafting a stack frame. Besides stack cutting, crafting 1020 1021 a stack frame helped us to simulate sequentiality between 1022 map and reduce functions for a particular execution (i.e., the current data partition, etc.) enabling step-by-step debugging 1023 of failed computation. To explain the importance of crafting 1024 while debugging Port applications, consider a simple word 1025 count Map/Reduce application. The map function associates 1026 1027 a line of text from a given file to key/value pairs with the 1028 number of times each word appeared in that line. The reduce function adds up the values with the same keys to obtain 1029 how many times each word happened in the whole file. If we 1030 debug the map function, the fact that the call was parallelized 1031 by the framework, the actual call of the developer (map 1032 and then reduce) was never explicitly present in the stack. 1033 Crafting a stack frame allows us to improve the debugging 1034 session since it adds a frame simulating the call to map, 1035 followed by a call to reduce. If the developer steps over the 1036 map, the reduce is executed locally, and on the portion of 1037 the data available in the copy of the stack. This enables 1038 simulating how the execution would continue if the code was 1039 correctly fixed, allowing developers to analyze the state of 1040 the execution (and all its variables) in a step-by-step manner. 1041 1042

Stack comparison and Delta Stack operations. Stack
 comparison and delta stack operations are crucial in Port to

Marra et al.

1046

1047

1048

1049

1050

1051

1052

1053

1054

1055

1056

1057

1058

1059

1060

1061

1062

1063

1064

1065

1066

1067

1068

1069

1070

1071

1072

1073

1074

1075

1076

1077

1078

1079

1080

1081

1082

1083

1084

1085

1086

1087

1088

1089

1090

1091

1092

1093

1094

1095

1096

1097

1098

1099

1100

avoid overwhelming the developer with numerous debugging sessions. When using Port, the same failure may happen at different times during a single parallel execution depending on how a dataset is partitioned, or on the nondeterministic behaviour of the parallel execution. When an exception happens, a debugging session is created and the debugger UI is presented to the developer's machine. Originally, developers would be presented with different debuggers, containing different (but in fact similar) call-stacks, leaving is to the developer to determine how and whether they were related. We employed stack comparison and delta stack calculation to group similar call-stacks and present a single debugger whenever possible. Exception raised by the same method, but on different data, are hence grouped, and the developer can decide which particular execution to debug, without needing to replay. Delta stacks also enable framework-specific debugging, such as debugging on virtual partition, described by Marra et al. [13]. This operation helped us to further reduce at least by half the amount of data that has to be sent over the network when serializing an exception for debugging (cf. Section 6.3).

6.1.2 Framework **Developer's Experience.** Since Port's applications are written around two user-defined functions, it is easy to clearly identify the entry and exit points to be able to reason about the different Sarto's operations, improving the debugging experience. This was not the case for the other frameworks. To identify user-defined stack frames in the other frameworks, we analyzed a series of exceptions found while implementing Port's framework code (as Port employs Zinc, SUnit, and Taskit). By analysing those exceptions, we extrapolated the framework entry and exit points (as identified in Section 3.2) as those methods that actually performed a call back to user code. To our experience, finding the framework entry/exit point was not particularly time consuming, since it happened gradually while debugging the aforementioned frameworks.

Deciding which stack frame to craft, however, was a more complex task than identifying the framework entry/exit points, because it requires a higher level of knowledge on the framework, and the elements to abstract for debugging.

The interface proposed in Section 4 allows developers to define a crafted stack frame by specifying which method should be used in the stack frame, and giving control on what context should be crafted, e.g., whether it should substitute the exit point. This interface, however, may not be specific enough in some cases (e.g., setting the PC at a message send may not be straightforward when the same message may be sent multiple times in the same crafted method). Thus, our experiences with Sarto's crafting method interface indicate that further application to other frameworks is needed to identify recurrent patterns to abstract, and to improve the interface.

#### 6.2 Performance of the Operations 1101

1106

1107

1108

1109

1110

1111

1126

1127

1128

1130

1131

1132

1133

1134

1135

1102 In this section, we evaluate the performance overhead of 1103 exception handling when using our approach. We do so, by 1104 answering three questions: 1105

- 1. Do the stack operations impact the time of exception handling for debugging?
- 2. Are the stack operations affected when increasing the size of the stack?
- 3. Are there advantages when storing a delta stack as opposed to storing all exceptions?

Setup. We perform our benchmarks using Pharo 8.0, on a 1112 MacBook Pro 2017 with a Intel(R) Core(TM) i7-7567U CPU 1113 @ 3.50GHz and 16 GB of RAM DDR3. 1114

1115 6.2.1 Overhead on Exception Handling. To verify the 1116 performance impact of our solution we compare the time 1117 to handle an exception with our approach and without it 1118 in the Zinc and SUnit frameworks. For Zinc, we setup an 1119 HTTP server (with and without the special handler), and we 1120 measure the time between performing an HTTP post request 1121 through a client, and the moment in which the debugger is 1122 opened. Similarly, for SUnit we measure the time between 1123 running the test and the moment in which the debugger is 1124 opened. 1125

For the purposes of this validation, we extended the debugger to store a timestamp just before it is opened. We perform the measurement 25 times for each of the frameworks.

1129 **Table 3.** Time to open a debugger with or without managing the exceptions. Times in milliseconds.

Framework	Managed	$Err_M$	Default	$Err_D$
HTTP Framework	71.5	3.1	103.5	7.74
Unit Testing	28.32	1.5	75.08	4.2

1136 Table 3 shows the results of our benchmark: the managed 1137 column represents the average execution when managing 1138 the exception with Sarto, the unmanaged column represents 1139 the average execution time when managing the exception 1140 with the default handler. The error columns represent the 1141 standard error of the mean. Both managing or not managing 1142 an exception show average delays in the order of maximum 1143 103.5 milliseconds, which we consider small enough for an 1144 interactive debugger. Handling an exception with our instru-1145 mentation layer resulted about 50 milliseconds faster than 1146 the unmanaged one. Although this looks like a performance 1147 improvement, we believe the result is related to traversing 1148 the stack less times. From those results, we conclude that 1149 our instrumentation layer does not introduce a significant 1150 impact in the execution. 1151

6.2.2 Overhead when Increasing Stack Size. This 1152 benchmark measures the influence of the stack size on our 1153 approach. This benchmark is a variation of the previous one, 1154 1155

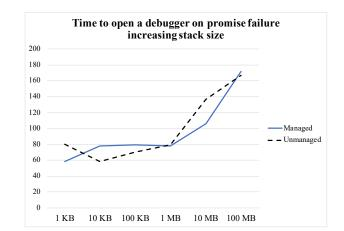


Figure 13. Runtime of a failing promise, when increasing the size of the stack.

and we decided to apply it on a third use case: promises using TaskIt. This use case, in fact, requires a copy of the call-stack, hence it gives a measure of the overall overhead of our approach. We measure the time since a promise is created, until a debugger is opened on a failing promise. Note that, to avoid the influence of network communication, the promise is resolved in the same virtual machine that creates it.

Figure 13 shows the results of our benchmarks. When increasing the size of the stack our approach does not introduce a significant overhead. The black dashed line represents the execution time in the absence of our infrastructure (unmanaged), while the blue line represents the execution time in the presence of Sarto (managed). Both of the trends are linear to the amount of data, although at first sight it may look like the two curves are exponential: we have to consider that the X axis, i.e., the amount of data, is growing exponentially (by a factor of 10).

### 6.3 Memory Usage of Delta Stacks

This benchmark determines the advantages of storing a delta stack as opposed to storing full call-stacks. We performed this benchmark on the parallel execution framework Port, integrating our approach into the existent debugging support. We measure the size of the serialized debugging messages that a debugger receives from a remote cluster. A debugging message includes the exception and its full call-stack cut at the framework exit point. In case of a subsequent exception, a delta stack is sent instead of the full call-stack.

We compare the behavior of two different applications: the first one (Simple Error) produces a division by zero during a map; the second one (Kmeans) is a parallel implementation of the k-means clustering algorithm to calculate statistics on previously recorded tweets. We inject an exception while extracting data from the tweet stream.

1192

1193

1194

1195

1196

1197

1198

1199

1156

1157

1158

1159

1160

1161

1162

1163

1164

1165

1166

1167

1168

1169

1170

1171

1172

1173

1174

1175

1176

1177

1178

1179

1180

1181

1182

1183

1184

1185

1186

1187

1204

1205

1206

1207

1208

1209

The first application presents a short call-stack upon exception, that does not reference heavy data structures, and
shows the basic overhead of our approach. The second application, presents a more realistic call-stack that is deeper
and references heavy data structures.

We run our benchmarks with an increasing number of parallel workers, so the number of exceptions that happen in parallel increase consequently, and measure the impact on the size of a single delta.

For the k-means application we run not only with different numbers of workers, but also on different amounts of data, increasing the size of the stack. We analyze 250 MB of data with 2, 4, and 8 workers, and 1 GB of data with 4 workers. Please note that the benchmarks were executed on a lowspec processor, so we could not further increase the amount of workers or data analyzed.

Table 4. Size of debugging event using Delta Stacks. Sizesare in KB.

1227

1228

1241

1265

1	Application	N <sub>workers</sub>	<i>Exception<sub>size</sub></i>	Delta <sub>size</sub>
2	Simple Error	2	3.505	1.911
3	Simple Error	4	4.437	1.860
4	Simple Error	6	3.254	1.845
5	Simple Error	8	3.744	1.837
6	Kmeans 250 MB	2	494.667	263.747
	Kmeans 250 MB	4	445.053	214.131
	Kmeans 250 MB	8	405.888	232.272
	Kmeans 1 GB	4	442.416	211.458
		•		

1242 Table 4 shows the results of the benchmark on the different scenarios. The first column depicts the scenario, the 1243 second the number of workers, the third the size in KB of 1244 the debugging event including a copy of the full call-stack, 1245 and the last column the size in KB of the debugging event in-1246 1247 cluding only the delta stack. The first scenario error does not seem dependent on the number of workers. Also, the size of 1248 the full debugging event is between 3.2 and 4.3 KB, while the 1249 size of the delta debugging event is around 1.8 KB. Although 1250 the numbers are relatively low for both measurements, our 1251 results show two trends: the size of the delta event is from 1252 1.7 to 2.4 times lower than the full debugging event, and the 1253 delta event introduces a basic memory usage of less than 2 1254 KB with small stacks. 1255

The first trend is visible also when running the measure-1256 1257 ments with the more complex k-means application. As for the simple error application, the results do not look depen-1258 1259 dent on the number of workers. We observe the same ratio between delta event size and full exception: the first is be-1260 tween 1.7 and 2 times lower than the second. The second 1261 trend, instead, is less visible because the basic overhead of 1262 the delta debugging event is hidden by the bigger size of the 1263 call-stacks. 1264

1266

1267

1268

1269

1270

1271

1272

1273

1274

1275

1276

1277

1278

1279

1280

1281

1282

1283

1284

1285

1286

1287

1288

1289

1290

1291

1292

1293

1294

1295

1296

1297

1298

1299

1300

1301

1302

1303

1304

1305

1306

1307

1308

1309

1310

1311

1312

1313

1314

1315

1316

1317

1318

1319

1320

Finally, when increasing the amount of data we can notice that the size of the debugging event does not grow accordingly. This is because of further optimizations to the serialization of the debugging event already present in the framework: big data structures are resized to fit a certain limit, so debugging events (and their deltas) cannot grow unbound.

### 7 Related work

In this section we describe some of the closest related work in the field of debugging domain-specific code and domainspecific debuggers for asyncronous execution and Big Data.

**Debugging domain-specific code.** There exist several work about debugging techniques to help developers debug domain specific code. Classical debuggers, such as GDB or Eclipse's Debugger, offer some primitives to filter stack frames. When debugging Python code in GDB, developers can define different *frame filters* to hide some stack frames from the view. Similarly, Eclipse's debugging support offers a filtering operation, that based on heuristics (e.g., the file or package where the executed method was defined), filters out some stack frames. While these solutions are viable to hide framework stack frames, they are bound by one heuristic that does not let framework developers tailor the stack that will be debugged. Furthermore, these approaches offer no support for relating debugging information.

The moldable debugger [4] provides different visualizations of both the call-stack and the debugged method. Developers extend it to debug different domains such as bytecodes, parsers or notification systems. The moldable debugger has its focus set on the tool: debugger extensions and custom debuggers are mainly implemented by specializing the UI. Our approach shares with this work the domain-tailoring objective, where we focus particularly on framework-aware support in the underlying mechanisms of a debugger. As such, our approach presents 6 operations that, combined differently, can tailor call-stacks not only to display them in a debugger, but also to improve the performance of debugging remote applications.

The Chrome DevTools Protocol [8], is a protocol to communicate information, including debugging information, from a runtime to the IDE. It defines a set of primitives that allow tools to debug different languages, provided that the information passed to a supported tool follows the correct specification. Similarly, Keidel et al. [10] propose an IDE-independent intermediate representation, that can be used by different IDEs, reducing the amount of IDE plugins necessary to debug a single language. While these solutions focus on debugging different languages, or supporting different tools, they do not provide domain-specific solutions to debug user code within a framework execution.

**Debuggers for asynchronous execution.** Debugging 1321 asynchronous executions is difficult, mainly because the ex-1322 1323 ecution of a program spans over many different threads. In the case of promises, the thread that creates the promise has 1324 1325 a relationship with the thread that is executing the promise, but the second is normally not shown in a debugger, that 1326 will allow to debug only the promise execution. Different 1327 domain-specific solutions for better debugging of asynchro-1328 1329 nous execution have been proposed. Dragos et al. [7] focus on capturing stack frames at interesting points (such as fu-1330 1331 ture creation), to show them to the developer when debugging. Similarly, Chrome DevTools [8] supports debugging 1332 of asynchronous stack traces by storing such information 1333 in the stack trace. Other approaches [1, 18] propose a graph 1334 visualization of the state of the promise, based on run-time 1335 information about the asynchronous promise, to help devel-1336 opers understand the execution. The closest work is Leske 1337 et al. [12] which describe an approach in which the stack of 1338 a failing promise execution is linked with the stack of the 1339 1340 promising thread, at the point of the promise creation. The 1341 developer can then debug a single stack that combines both the frames leading to the promise creation, and the ones of 1342 the promise execution. While very similar to our approach, 1343 they employ proxies to stack frames in order to link the two 1344 threads. This means that they do not copy stack frames, but 1345 1346 add a proxy to each of the frames. This makes their approach susceptible to debugging interference due to the use of net-1347 work communication for every operation that needs to be 1348 done [14]. Furthermore, their approach focuses specifically 1349 on promises, and is not directly adaptable to other frame-1350 1351 works: they present an approach to concatenate stack of 1352 promises, while our approach provides five other operations that are combinable and applicable to other scenarios. 1353

Domain specific debuggers for Big Data. Several re-1355 lated work exists in the literature about debugging support 1356 1357 for Big Data frameworks. Most solutions can be classified as either replay solutions, such as Arthur [5], or online solutions 1358 combined with data provenance, such as BigDebug [9]. The 1359 first family of solutions suffer of high replay times. The sec-1360 ond offer online debugging capabilities that partially reduce 1361 the amount of replay by, e.g., inserting simulated breakpoints. 1362 More recently, Marra et al. [13] define a debugging model 1363 to deal with such parallel failures remotely, that involves 1364 serializing the call-stack over the network for debugging. In 1365 their approach, they use different stack operations to reduce 1366 1367 the amount of data serialized over the network, including stack cutting and crafting stack frames. Interestingly, they 1368 1369 use the concept of composite exceptions to relate exceptions that happen in parallel, specifically in the case of the same 1370 exception caused in parallel by multiple data. They devise 1371 1372 an approach where, when two similar exceptions happen, so two or more exceptions that have structurally exactly the 1373 1374 same call-stack, the debugger can calculate some meta-data 1375

1354

1376

1377

1378

1379

1380

1381

1382

1383

1384

1385

1386

1387

1388

1389

1390

1391

1392

1393

1394

1395

1396

1397

1398

1399

1400

1401

1402

1403

1404

1405

1406

1407

1408

1409

1410

1411

1412

1413

1414

1415

1416

1417

1418

1419

1420

1421

1422

1423

1424

1425

1426

1427

1428

1429

1430

to identify one of the two exceptions, so only one full stack is sent over the network. Similarly, our approach presents operations applicable to the domain of Big Data, by tailoring call-stacks using Big Data frameworks to minimize the transfer of data and remove the noise of extra stack frames. However, our solution applies not only to Big Data but to a broader spectrum of frameworks.

### 8 Conclusion

Debugging user code within framework code is not always easy: the call-stack presents irrelevant information, with many stack frames that the developer is not interested in. On the other hand, the call-stack misses important information, with some relevant methods not present at all in the call stack, because they already returned or they executed in another thread. Furthermore, when multiple exceptions happen in parallel or over a sequence of time, limited support is provided to relate the different exceptions in order to ease debugging.

In this paper, we explored introducing different stack operations in the debugging instrumentation layer to enable framework-aware debugging. We introduced *Sarto*, a call-stack instrumentation layer that improves debugging of user code within framework code with six call-stack operations, to tailor the stack accordingly to the framework usage. With Sarto, framework developers define different entry/exit points in their framework code to delimitate the information that may be hidden during debugging. They define custom stack frames to augment call-stacks with missing information. Our solution also offers operations to compose different call-stacks (e.g., to unify the execution of the promise with the promising stack), and to relate and compose different exceptions.

We applied our solution to four different use cases: an HTTP web server, a Unit Testing framework, Promise Executions, and Parallel Executions. They all use a different subset of the 6 operations. To show the validity of our solution we presented our experience in both instrumenting and debugging one of the frameworks (Port) using Sarto. Then, we conducted performance benchmarks to show that our approach does not add noticeable overhead in exception handling, and that delta stacks actually improve performance when debugging multiple exceptions, reducing the memory footprint by half when compared to storing the full stack of all the exceptions.

### Acknowledgments

### References

 Saba Alimadadi, Di Zhong, Magnus Madsen, and Frank Tip. 2018. Finding Broken Promises in Asynchronous JavaScript Programs. *Proc. ACM Program. Lang.* 2, OOPSLA, Article 162 (Oct. 2018), 26 pages. https://doi.org/10.1145/3276532

1487

1488

1489

1490

1491

1492

1493

1494

1495

1496

1497

1498

1499

1500

1501

1502

1503

1504

1505

1506

- [2] Elisa Gonzalez Boix, Carlos Noguera, Tom Van Cutsem, Wolfgang De Meuter, and Theo D'Hondt. 2011. REME-D: A Reflective Epidemic Message-Oriented Debugger for Ambient-Oriented Applications. In *Proceedings of the 2011 ACM Symposium on Applied Computing* (TaiChung, Taiwan) (*SAC '11*). Association for Computing Machinery, New York, NY, USA, 1275àÅ\$1281. https://doi.org/10.1145/1982185.
- 1436 1982463
  1437 [3] Jean-Pierre Briot, Rachid Guerraoui, and Klaus-Peter Lohr. 1998. Concurrency and Distribution in Object-Oriented Programming. 30, 3
- (Sept. 1998), 291âĂŞ329. https://doi.org/10.1145/292469.292470
  [4] Andrei Chis, Marcus Denker, Tudor Gorba, and Oscar Nierstrasz. 2015. Practical domain-specific debuggers using the Moldable Debugger framework. *Computer Languages, Systems & Structures* 44 (2015), 89 –
- 1442
   113. https://doi.org/10.1016/j.cl.2015.08.005 Special issue on the 6th

   1443
   and 7th International Conference on Software Language Engineering

   1444
   [SLE 2013 and SLE 2014].
- [5] Ankur Dave, Matei Zaharia, Scott Shenker, and Ion Stoica. 2013. Arthur:
   Rich Post-Facto Debugging for Production Analytics Applications.
   *Technical report, University of California* (2013).
- [6] Martín Dias, Mariano Martinez Peck, Stéphane Ducasse, and Gabriela Arévalo. 2011. Clustered Serialization with Fuel. In *Proceedings of the International Workshop on Smalltalk Technologies* (Edinburgh, United Kingdom) (*IWST '11*). ACM, New York, NY, USA, Article 1, 13 pages. https://doi.org/10.1145/2166929.2166930
- [7] Iulian Dragos. 2013. Stack Retention in Debuggers For Concurrent
   Programs. http://iulidragos.com/assets/papers/stack-retention.pdf
- [8] Google. [n.d.]. Chrome DevTools Protocol. https://chromedevtools.github.io/devtools-protocol/
- [9] Muhammad Ali Gulzar, Matteo Interlandi, Seunghyun Yoo, Sai Deep Tetali, Tyson Condie, Todd Millstein, and Miryung Kim. 2016. BigDebug: Debugging Primitives for Interactive Big Data Processing in Spark.
  [1457 In Proceedings of the 38th International Conference on Software Engineering (Austin, Texas) (ICSE '16). ACM, New York, NY, USA, 784–795. https://doi.org/10.1145/2884781.2884813
- [10] Sven Keidel, Wulf Pfeiffer, and Sebastian Erdweg. 2016. The IDE Portability Problem and Its Solution in Monto. In *Proceedings of the* 2016 ACM SIGPLAN International Conference on Software Language Engineering (Amsterdam, Netherlands) (SLE 2016). Association for Computing Machinery, New York, NY, USA, 152åŧ162. https://doi. org/10.1145/2997364.2997368
- [11] Ivan Lanese, Naoki Nishida, Adrián Palacios, and Germán Vidal. 2018.
  [1465 CauDEr: A Causal-Consistent Reversible Debugger for Erlang. In *Functional and Logic Programming (FLOPS'18, Vol. 10818)*. Springer, 247–263.
  [1467 https://doi.org/10.1007/978-3-319-90686-7\_16
- [12] Max Leske, Andrei Chiş, and Oscar Nierstrasz. 2016. A Promising Approach for Debugging Remote Promises. In *Proceedings of the 11th Edition of the International Workshop on Smalltalk Technologies* (Prague, Czech Republic) (*IWST'16*). ACM, New York, NY, USA, Article 18, 9 pages. https://doi.org/10.1145/2991041.2991059
- [13] Matteo Marra, Guillermo Polito, and Elisa Gonzalez Boix. 2020. A
   debugging approach for live Big Data applications. Science of Computer Programming 194 (2020), 102460. https://doi.org/10.1016/j.scico.2020.
   102460
- [14] Matteo Marra, Guillermo Polito, and Elisa Gonzalez Boix. 2018. Out-Of-Place Debugging: a debugging architecture to reduce debugging interference. *The Art, Science and Engineering of Programming* 3, 2 (October 2018), pp. 3:1–3:29. https://doi.org/10.22152/programming-journal.org/2019/3/3
  [147] Argent Argent
- [15] Eliot Miranda, ClÄlment BÄlra, Elisa Gonzalez Boix, and Dan Ingalls.
  2018. Two Decades of Smalltalk VM Development: Live VM Development through Simulation Tools. 57–66. https://doi.org/10.1145/
  3281287.3281295
- 1483
- 1484
- 1485

- [16] Kazuhiro Shibanai and Takuo Watanabe. 2017. Actoverse: A Reversible Debugger for Actors. In Proceedings of the 7th ACM SIGPLAN International Workshop on Programming Based on Actors, Agents, and Decentralized Control (Vancouver, BC, Canada) (AGERE 2017). ACM, New York, NY, USA, 50–57. https://doi.org/10.1145/3141834.3141840
- [17] Terry Stanley, Tyler Close, and Mark Miller. 2009. Causeway: A message-oriented distributed debugger. Technical Report. HP Labs. 1–15 pages.
- [18] Haiyang Sun, Daniele Bonetta, Filippo Schiavio, and Walter Binder. 2019. Reasoning about the Node.Js Event Loop Using Async Graphs. In Proceedings of the 2019 IEEE/ACM International Symposium on Code Generation and Optimization (Washington, DC, USA) (CGO 2019). IEEE Press, 61âĂŞ72.

1536 1537