

On the improvement of the in-place merge algorithm parallelization

Bérenger Bramas, Quentin Bramas

▶ To cite this version:

Bérenger Bramas, Quentin Bramas. On the improvement of the in-place merge algorithm parallelization. 2020. hal-02613668

HAL Id: hal-02613668 https://inria.hal.science/hal-02613668

Preprint submitted on 26 May 2020

HAL is a multi-disciplinary open access archive for the deposit and dissemination of scientific research documents, whether they are published or not. The documents may come from teaching and research institutions in France or abroad, or from public or private research centers.

L'archive ouverte pluridisciplinaire **HAL**, est destinée au dépôt et à la diffusion de documents scientifiques de niveau recherche, publiés ou non, émanant des établissements d'enseignement et de recherche français ou étrangers, des laboratoires publics ou privés.

On the improvement of the in-place merge algorithm parallelization

Bérenger Bramas *1,2 and Quentin Bramas 3,4

¹CAMUS Team, Inria Nancy - Grand Est, Nancy, France ²ICPS Team, ICube, Illkirch-Graffenstaden, France ³Network Team, ICube, Illkirch-Graffenstaden, France ⁴University of Strasbourg, France

March 1, 2020

Abstract

In this paper, we present several improvements in the parallelization of the in-place merge algorithm, which merges two contiguous sorted arrays into one with an $\mathcal{O}(T)$ space complexity (where T is the number of threads). The approach divides the two arrays into as many pairs of partitions as there are threads available; such that each thread can later merge a pair of partitions independently of the others. We extend the existing method by proposing a new algorithm to find the median of two partitions. Additionally, we provide a new strategy to divide the input arrays where we minimize the data movement, but at the cost of making this stage sequential. Finally, we provide the so-called linear shifting algorithm that swaps two partitions in-place with contiguous data access. We emphasize that our approach is straightforward to implement and that it can also be used for external (out of place) merging. The results demonstrate that it provides a significant speedup compared to sequential executions, when the size of the arrays is greater than a thousand elements.

1 Introduction

The problem of in-place merging is defined as follows. Having two sorted arrays, A and B, of sizes L_A and L_B respectively, we want to obtain a sorted array C of size $L_A + L_B$, which contains A and B. A naive approach to solve this problem is to have C as an external buffer of size $L_A + L_B$ and to construct it without modifying the sources A and B. However, having an in-place algorithm to perform this operation could be necessary if the amount of available memory is drastically limited relatively to the data size, or could be potentially faster especially if the allocation/deallocation is costly or the given arrays are tiny.

In-place merging, but also sorting based on in-place merge, have been studied for a long time. A so-called fast in-place merging has been proposed [1] and is the most known strategy as it has a linear time complexity regarding the number of elements, which makes it the optimal solution. The main idea of this algorithm is to split the partitions into blocks of size $\sqrt{L_A + L_B}$ and to use one block as a buffer. One of the main assets of the method is that working inside a

 $^{^*}$ Corresponding author, Berenger.Bramas@inria.fr

block with quadratic complexity algorithms will be of linear complexity relatively to $L_A + L_B$. Variations of this algorithm have been proposed [2, 3, 4] where the authors provide an important theoretical study. Shuffle-based algorithms have been proposed [5] where the elements of the A and B are first shuffled before being somehow sorted.

Additionally, the community has provided several in-place merge sorts [6, 7, 8] that either use an algorithm similar to the fast in-place merging or they do not do it in-place by using more than $\mathcal{O}(1)$ space, or even use a classical sort algorithm to merge the partitions resulting in a $\mathcal{O}(N\log(N))$ complexity, where N is the number of elements. Parallel merge sort has also been investigated [9] and is usually implemented by, first, sorting independent parts of the array in parallel, and then using a single thread to merge each pair of previously sorted partitions. Parallel out of place merge of two partitions has also been proposed [10].

Odeh et al. [11] proposed a simple algorithm to find the optimal partition points when merging two arrays. They also provide advanced cache optimizations and obtained significant speedup. However, their approach is not in-place.

The possibly closest related work to our paper is the parallel sort algorithm proposed by Akl et al. [12]. It is based on a parallel in-place merging strategy that is very similar to our approach. They also use an algorithm to find a median value to divide one pair of partitions into two pairs of partitions (from two to four, from four to eight, and so on), such that working on each pair can be done in parallel. In the current work, we extend their strategy to find the median, and we concentrate on the parallelization of the merge, leaving aside the fact that it can be used to sort in parallel.

The contributions of this study are the following:

- Provide a new strategy to find the median in a pair of partitions (where the two partitions have potentially different sizes);
- Provide a new partition exchange algorithm called linear shifting;
- Provide a new method to split the original partitions with the minimum data movement. Note that the method can only be used if the elements to merge can be used to store a marker;
- Study the complexity of our method, and prove the correctness of the circular shifting;
- Describe the full algorithms, giving details on the corresponding implementation ¹ and providing an extensive performance study.

The paper is organized as follows. In Section 2, we provide a brief background related to inplace merging, partitions swapping and divide and conquer parallelization. Then, in Section 3, we describe our parallel strategies and the linear shifting method. We provide the details regarding the complexity of the algorithm in Section 3.5. Finally, we provide the performance results in Section 4.

2 Background

Notations Consider that A and B are two arrays, A < B means that the elements of A are smaller than the elements of B (>, \leq and \geq are defined similarly). |A| denotes the size of A, and A[a:b] denotes the slice of A starting from the element of index a to the element of index b.

¹The complete source code is available at https://gitlab.inria.fr/bramas/inplace-merge . The repository also includes the scripts to execute the same benchmarks as ones presented in this paper and the results.

Merging in-place The so-called fast in-place merging algorithm [1] is the reference for merging in-place as it can do it with linear complexity. The algorithm splits the two input arrays into blocks of size \sqrt{N} , where N is the total number of elements, and uses one of the blocks as a buffer. The algorithm starts by moving the greatest elements of the input, taken from the ends of A and B, in the first block that become the buffer, in front of the input. Then, the algorithm moves the other blocks so that they are lexicographically ordered. Swapping two blocks takes $\mathcal{O}(\sqrt(N))$ operations but the blocks are already almost sorted so in this step has a $\mathcal{O}(N)$ complexity. Then, the smallest element at the right of the buffer is moved to the left the buffer. Doing so, the buffer traverses the input array from left to right and when it reaches the end of the array, all the elements on its left are sorted. Finally, the buffer is sorted, which terminates the merge.

Circular shifting A different in-place merging algorithm was proposed with an algorithmic complexity of $\mathcal{O}(L_A^2 + L_B)$ [13]. The quadratic coefficient of the complexity comes from the fact that the first partition of length L_A can potentially be shifted L_A times. The algorithm performs the following steps. It starts by skipping the elements of A that are smaller than B[0] because they are already at the correct position: we reach a new initial configuration with smaller arrays. Then, when the case A[0] > B[0] is met, the algorithm moves the elements B[0:K] lower than A[0] to their correct position by swapping them with the K first elements of A. It gives the configuration $B_0 A_1 A_0 B_1$, where A_0 and B_0 are of length K, $A_0 \leq A_1$, $B_0 < B_1$, and the elements in B_0 are at the correct position. The algorithm continues by exchanging partitions A_1 and A_0 to reach again an initial configuration with two partitions to merge: $swap(A_1, A_0)B_1 \rightarrow AB_1$. To swap the two partitions, the authors proposed a method called circular shifting, which is an in-place exchange with the minimum data movements. It is known where each element should go: the elements in A_1 have to be shifted to the right by $Length(A_0)$, while the elements in A_0 have to be shifted to the left by $Length(A_1)$. Therefore, the circular shifting starts with the first element and moves it to the right while putting the element to be overwritten in a buffer. Then it moves the element in the buffer to its correct position by performing a swap. The algorithm continues until the element in the buffer is the first element that has been moved, i.e. a cycle is performed when the iteration is back to the first element, as it is illustrated by Figure 1. Several cycles can be needed to complete the entire partition swapping (more precisely $LCM(L_A, L_B)^2$ cycles are needed). Despite its efficiency in terms of complexity and data movements, this algorithm suffers from a poor data locality because it has irregular memory accesses, and goes forward and backward. More details concerning the circular shifting are given in Section 3.4.

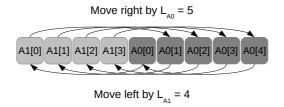


Figure 1: Exchange/swapping of the two partitions A_1 and A_0 using the circular shifting algorithm. In this case, only one cycle is needed. The algorithm can be implemented without temporary using only a swap function between items.

Parallelization of divide and conquer strategies The parallelization of divide and conquer algorithms have been previously done by the community. Among them, the Quick-sort

 $^{^{2}}LCM(a,b)$ denotes the least common multiple of a and b

have been particularly studied [14, 15, 16, 17]. This algorithm sorts an array by dividing it into two partitions, where the first one includes the smallest elements and the second one the largest elements. Then, the same process is recursively applied until all partitions are of size one, and the array sorted. A straightforward parallelization consists of creating one task for each of the recursive calls and to place a synchronization afterward. As possible optimizations, one can limit the number of tasks by stopping the creation of tasks at a certain recursion depth, and to use a different but faster sort algorithm when the partitions are small enough.

Parallel in-place merge and median search Akl et al. [12] have proposed a parallel merge using a divide and conquer strategy that they used to parallelize a sort algorithm. In the first stage, the master thread finds the lower median of partitions A and B (which is the median of C without actually forming it). Then, the master thread delegates the elements of A and B greater than the median to another process, and focuses on the elements lower than the median. After T subdivisions, each thread can merge a pair of partitions without any memory conflict. The proposed algorithm is not in-place, and consequently, there is no discussion about the swapping of partitions. As a remark, we were not able to find the optimal median with the method proposed by the authors in their study and it is not clear to us if the method they describe only works if both partitions are of the same size.

3 In-place merging parallelization

The main idea consists in splitting the first two initial partitions into as many partitions as the number of threads, and to merge these sub-partitions in parallel independently one from another. More formally, we start with the transformation $AB \to A_0B_0A_1B_1...A_{T-1}B_{T-1}$, with $X_i < Y_{i+1}$, where $X, Y \in [A, B]$ and $0 \le i < T$. To obtain this configuration, we propose two different methods. In the first one, we first find the splitting intervals and build the partitions with the minimum number of data move (algorithm sOptMov). In the second, we recursively sub-divide two partitions into four (two pairs of partitions) that can be processed in parallel (algorithm sRecPar). This second method shares many similarities with the algorithm from Akl et al. In both cases, we use a method call FindMedian to find where two partitions should be split and subdivided into fours. After the division stage, each thread of id i merges A_i and B_i . Figure 2 contains an illustration of the two methods using four threads.

3.1 Finding the median to divide two partitions into four (FindMedian)

Considering that two partitions A and B have to be split, the FindMedian algorithm finds a pivot value and two indexes, one for both partitions, such that splitting the partitions A and B to obtain four partitions A_0 , A_1 and B_0 B_1 using the indexes will respect the following properties: $A_0 \leq A_1$ and $B_0 \leq B_1$ by definition, and $A_0 \leq B_1$ and $B_0 \leq A_1$ by construction. To do this, we need to find a pivot value p_v such that $A_0 \leq p_v \leq A_1$ and $B_0 \leq p_v \leq B_1$, but we also want to obtain balanced partitions such that $|A_0| + |B_0| \approx |A_1| + |B_1|$. Finding the optimal median can be done with a $\mathcal{O}(L_A \cdot log(L_B))$ complexity by iterating over the elements of A and consider each of them as the pivot and then find the position of the corresponding pivot in B using binary search.

Instead, we propose to use a double binary search on both partitions. We first put two indexes p_a and p_b in the middle of A and B, respectively, and we compare several criteria. For instance, we compare the elements $A[p_a]$ and $B[p_b]$, but also the sizes of the partitions before and after the pivots to decide how these should be moved with the objective of reducing the difference between $|A_0| + |B_0|$ and $|A_1| + |B_1|$. For example, if $A[p_A] < B[p_B]$, we have to move p_a to a greater element (increasing the index) or move p_B to a lower element (decreasing

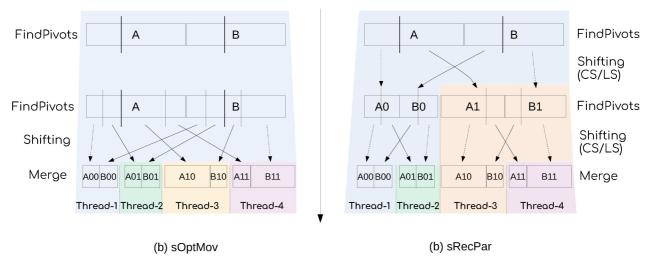


Figure 2: Example to merge two partitions using the sRecPar (a) and sOptMov (b) strategies with 4 threads. (a) With sOptMov, the master thread finds all the pivots one level of division after the other. Then, it shifts all the partitions directly at the right position. Finally, the pairs of partitions are merged by all the threads. (b) With sRecPar, the master thread finds the pivots and shift the two center partitions using either the circular shifting (CS) or the linear shifting (LS). Then, it creates a task to delegate the work on A_1 and B_1 . The same technique is applied by both threads until the desired number of pair of partitions is reached. Finally, the pairs of partitions are merged by all the threads.

the index). Considering that $|A_0| + |B_0| < |A_1| + |B_1|$, we move p_a , hence we increase $|A_0|$ (and decrease $|A_1|$). We continue the process until we cannot go deeper, i.e. at least one of the search intervals is of size 1. The complexity of the algorithm is $\mathcal{O}(\log(L_A) + \log(L_B))$. The Algorithm 1 provides all complete details. Note that we test at the beginning of the algorithm if A < B or A > B to treat these two cases separately. This can be seen as a specialization of the method because we know that the values returned by FindMedian are going to be used to swap the partitions, and thus we are returning indexes that will reduce the workload in the final merge algorithm.

3.2 Division of the arrays with the sOptMov strategy

The sOptMov strategy starts by finding all the pivots, without moving any data, and then moves the data directly in the right position. In this end, the algorithm calls the FindMedian function T-1 times, leading to a $\mathcal{O}(T\cdot(log(L_A)+log(L_B)))$ complexity. Once we know the interval/size of each sub-partition, we can compute where each element has to be moved, and we can move them directly to the right position with a $\mathcal{O}(1)$ space complexity. However, we must allocate an array of intervals of size T that will contain the original positions of the partitions and their destination positions. By doing so, we can know in $\mathcal{O}(log(T))$ where an element at position i should be moved by finding its corresponding partition in the array. The move algorithm performs as follow. It iterates over the elements of the array and tests each of them to know if it has already been moved or if it is at the right position. If the element has not been moved, it performs a move cycle that starts from this element using the array of intervals to know where to move the elements. Such a move cycle is similar to a move cycle in the circular shifting algorithm, except that we have to use the array of intervals to know where each element has to be moved. Consequently, the resulting complexity to move the element is $\mathcal{O}(log(T) \cdot (L_A + L_B))$.

To mark which elements have been moved, it would seem natural to use a secondary array of Boolean, but this is impossible in our case because we want to have a $\mathcal{O}(1)$ space complexity.

_

Algorithm 1: FINDMEDIAN

```
Input: A and B the partitions to split
   Output: p_A and p_B the indexes of the pivots in A and B respectively
 1 Function FindMedian(A, B)
        if |A| = 0 OR |B| = 0 OR A[last] \le B[0] then
         return |A|,0
 3
        if NOT A[0] \le B[last] then
 4
         return 0, |B|
 \mathbf{5}
        left_A \leftarrow 0
 6
        limit_A \leftarrow |A|
 7
        left_B \leftarrow 0
 8
        limit_B \leftarrow |B|
 9
        while left_A < limit_A \ AND \ left_B < limit_B \ AND \ A[p_A] \neq B[p_B] \ do
10
            p_A \leftarrow (limit_A - left_A)/2 + left_A
11
            p_B \leftarrow (limit_B - left_B)/2 + left_B
12
            A0 \leftarrow p_A
13
            A1 \leftarrow |A| - p_A
14
            B0 \leftarrow p_B
15
            B1 \leftarrow |B| - p_B
16
            if A[p_A] < B[p_B] then
17
                 if A0 + B0 < A1 + B1 then
18
                  left_A \leftarrow p_A + 1
19
                 else
20
                  limit_B \leftarrow p_B
21
            else
22
                 if A0 + B0 < A1 + B1 then
\mathbf{23}
                  left_B \leftarrow p_B + 1
                 else
25
                  limit_A \leftarrow p_A
26
        p_A \leftarrow (limit_A - left_A)/2 + left_A
27
        p_B \leftarrow (limit_B - left_B)/2 + left_B
28
        return \{p_A, p_B\}
29
```

C

In this aim, we propose a technique where we store a marker directly in the elements. As a consequence, the sOptMov remains in-place if and only if the data type that is merged can store a marker. For instance, consider that the elements to merge are integers. We can find a marker value by making the difference between the greatest and lowest value in the array M = 1 + MaxVal - MinVal, where MaxVal = Max(array[:]) and MinVal = Min(array[:]). To mark an element, we simply add M to it, and to test if a value is marked, we test if it is greater than MaxVal. The method is valid if MaxVal + M does not overflow, or more precisely, if M + MaxVal - MinVal does not overflow if we scale the values using MinVal. After the data has been moved, the values should be unmarked by subtracting M.

After that the master thread has partitioned the array into T pairs of partitions, it creates one parallel task per pair of partitions and finally waits for the completion of the tasks.

Algorithm 2 provides a simplified implementation of sOptMove. The algorithm starts by evaluating the number of recursive levels that are needed depending on the number of threads at line 4. Then, the master thread finds all the intervals of values that are moved in-place line 12. Finally, a parallel section is created, and each thread merges two sub-partitions into one line 16.

Algorithm 2: PARALLEL MERGE - SOPTMOVE

```
Input: array an array of size elements sorted between 0 and middle, and middle and
           size
   Output: an array that contains the same elements but which is fully sorted
 1 Function sOptMove_parallel_merge(array, middle, size)
      if middle = 0 OR middle = size OR array[middle - 1] \le array[middle] then
 2
 3
         return
      /* Number division levels
                                                                                              */
      depthLimit \leftarrow ffs(nbThreads) - 1
 4
      /* Build an interval structure using the parameters
      intervals[0][0] \leftarrow init\_intervals([0, middle], [middle, size])
 5
      for idxDepth from 0 to depthlimit-1 do
 6
          /* Divide partions from one level to the other
                                                                                              */
          nbSplits \leftarrow pow(1, idxDepth)
 7
          for idxSplit from 0 to nbSplits-1 do
 8
              middleA, middleB \leftarrow
               FindMedianFromInterval(intervals[idxDepth][idxSplit], array)
              intervals[idxDepth + 1][idxSplit \times 2] \leftarrow
10
               left\_interval(currentInterval, middleA, middleB)
              intervals[idxDepth+1][idxSplit \times 2 + 1] \leftarrow
11
               right_interval(currentInterval, middleA, middleB)
      /* Build the partitions from the intervals
                                                                                              */
      finalPositions \leftarrow reorder\_multi(array, intervals[depthLimit][:])
12
      #pragma omp parallel
13
      for idxPartition from 0 to nbThreads-1 do
14
          /* Each thread merges two sub-partitions together
                                                                                              */
          partitionPosition \leftarrow finalPositions[idxPartition]
15
          std::inplace_merge(array + partitionPosition.start, array +
16
           partitionPosition.middle, array + partitionPosition.end)
```

-

3.3 Division of the arrays with the sRecPar strategy

In this strategy, we recursively partition the arrays and create a task for each recursive call. In more details, the master thread finds the pivots to partition A and B, and use them to swap the partitions and obtained $A_0B_0A_1B_1$. Then, the same principle should be applied on A_0B_0 and A_1B_1 separately. Therefore, the master thread creates a task to delegate the work on A_1B_1 , and continues the process on A_0B_0 . The final partitions and intervals are the same as the ones in sOptMov, but in sRecPar the partitions are moved as soon as possible and in parallel. A consequence is that a part of the elements is moved multiple times.

Algorithm 3 provides the details of the sRecPar strategy. First, we compute the depth of the recursive calls at line 7. We want to have one task per thread; hence the depth is equal to log2(T) (considering that the number of threads is a power of two). As long as the size of partitions is greater than a threshold limit and that the depth level is not reached (line 12), we call the FindMedian function to know where to split the partitions (line 13), and then we shift the partitions to obtain four of them (line 16). We create a task to have a thread working on the last two partitions (line 17). Note that we create only one task because there is no need to create a second task and a second recursive call: the current thread is the one that should process the first two partitions and creating a second task would imply significant overhead. The current thread merges its two partitions line 22, and then waits for the completion of the tasks it has created.

A critical operation of this algorithm is the shifting procedure that is used to swap/permute the center partitions. This operation can be implemented in different manners.

3.4 Shifting algorithms (in-place permutation)

As input, the shifting algorithm takes an array composed of two partitions, A and B of lengths L_A and L_B , respectively, and aims to inverse the partitions: the elements of A should be moved to the right by L_B , and the elements of B to the left by L_A .

Linear shifting (LS) The algorithm starts by moving the smallest partition, let us say A, to the appropriate position. In this end, it swaps all the elements of A with those that are currently there, which belong to B, ending in the configuration B_1B_0A . Then the smallest partition A will remain untouched because it has been moved to the correct place. We end up with the same problem but with different data; the largest partition has been split into two parts, the part that has been moved, and the part that has not changed $B_1B_0 \rightarrow AB$. Therefore, we can use the algorithm again. Despite its simplicity and the fact that it does not have to be implemented recursively, this algorithm can have a significant overhead as it potentially moves some of the data multiple times. On the other hand, it uses regular and contiguous memory access, which can make it extremely efficient on modern CPU architectures. Figure 3 presents several iterations of this method.

Circular shifting (CS) We describe the circular shifting to make the paper self-content, but we remind that this algorithm has been proposed by Dudzińki et al [13]. When we have to swap two partitions, we already know where each element of the input array should be moved. The elements of A should be shifted to the right by L_B , whereas the elements of B, should be shifted to the left by L_A . The Figure 1 shows the principle of the circular shifting.

If both partitions have the same length, then we can swap the i^{th} element of A and of B, for all i, $0 \le i < L_A = L_B$.

If one of the two partitions is longer than the other, we will shift some elements inside the source partition itself. For example, if $L_A < L_B$, all of the elements of A will go to the position

Algorithm 3: PARALLEL MERGE - SRECPAR

```
Input: array an array of size elements sorted between 0 and middle, and middle and
           size
   Output: an array that contains the same elements but which is fully sorted
 1 Function sRecPar_parallel_merge(array, middle, size)
      if middle = 0 OR middle = size OR array[middle - 1] \le array[middle] then
 3
         return
      #pragma omp parallel
 4
      #pragma omp master
 5
 6
      /* Number division/recursion levels
                                                                                          */
           depthLimit \leftarrow ffs(nbThreads) - 1
 7
           sRecPar_parallel_merge_core(array, 0, middle, size, 0, depthLimit)
 8
 9
10 Function sRecPar_parallel_merge_core(array, left, middle, size, depth, depthLimit)
      /* If the partitions are not empty
      if currentStart \neq currentMiddle AND currentMiddle \neq currentEnd then
11
          /* Division until depthLimit
          while level \neq depthLimit \ AND \ (currentEnd-currentStart) > SIZE\_LIMIT
12
             /* Find where to divide the current partitions
                                                                                          */
             middleA, middleB \leftarrow FindMedian(\&array[currentStart], currentMiddle -
13
              currentStart, \&array[currentMiddle], currentEnd-currentMiddle)
             sizeRestA \leftarrow currentMiddle - currentStart - middleA
14
             sizeRestB \leftarrow currentEnd - currentMiddle - middleB
15
             /* Shift the values using circular or linear shifting
                                                                                          */
             shift(array + middleA + currentStart, sizeRestA, middleB + sizeRestA)
16
             /* Create a task to have thread working on the righ sub-partitions
                                                                                          */
             \#pragma omp task default(none) firstprivate(array, level, currentStart,
17
              current Middle, current End, middle A, middle B)
             parallel\_merge\_core(array, currentStart + middleA + middleB, currentStart +
18
              middleA + middleB + sizeRestA, currentEnd, level + 1, depthLimit)
             currentEnd \leftarrow currentStart + middleA + middleB
19
             currentMiddle \leftarrow currentStart + middleA
20
             level \leftarrow level + 1
21
          /* Merge the remaining partitions
                                                                                          */
          std::inplace_merge(array + currentStart, array + currentMiddle, array +
22
           currentEnd)
23
          #pragma omp taskwait
```

Λ

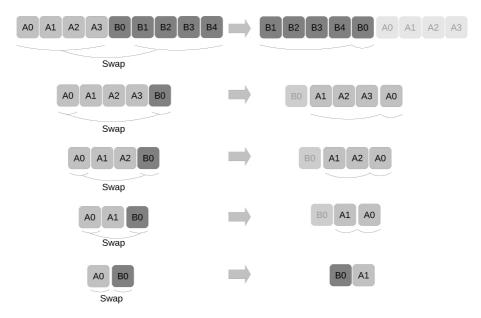


Figure 3: Linear shifting example. The smallest partition on the left is moved by swapping elements with the largest partition. Then, the smallest partition is at the correct position (light gray on the right). The process is applied until all elements have been moved at their correct positions. Note that the notation is updated at each row to use A and B.

originally taken by B, whereas some elements of B will go to the previous part of A and some others on the previous part of B. This comes from the interval relation: B is located in the input array in the indexes interval $[L_A, L_I - 1]$, resp. in the output array in the indexes interval $[0, L_B - 1]$, and $[L_A, L_I - 1] \cap [0, L_B - 1] = [L_A, L_B - 1] \neq \emptyset$.

From this relation, we can move the elements, one after the other. Considering that Input is the array that contains the elements of A and of B. Starting from the first element Input[0], we shift it to the right, by L_B , $Input[0] \rightarrow Input[L_B]$. In order not to lose data, we save the destination element $Input(L_B)$ into a temporary buffer. Then, either the saved element has to be shifted by $-L_A$ (if it belongs to B) or shifted by L_B (if it belongs to A). After shifting the saved element, we replace the temporary buffer by the new destination and repeat the operation, as illustrated in Figure 4(a).

We prove below that the sequence of indexes forms a cycle and goes back to the first position of the loop after several iterations. Then, we can replace the element in the first position with the one in the temporary buffer, since it had been moved at the first iteration.

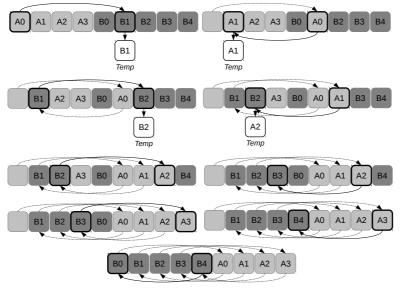
When the first cycle stops, the process is not over because some elements may not have been moved yet. We need to perform additional cycles starting from different indexes, as illustrated in Figure 4(b).

To guarantee that this algorithm is completed, we need to ensure that all of the elements have been moved and moved only once.

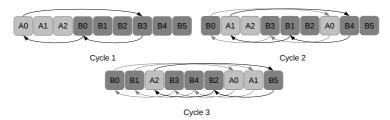
Circular shifting proof of correctness We consider the case where $L_A < L_B$ but the inverse can be proved similarly. To understand the circular shifting process one can follow these steps:

- 1. We start from index i_0 , $0 \le i_0 < L_A$.
- 2. Recursively, for all $k \ge 0$, if $i_k < L_A$, then the destination index of the element at index i_k is the $i_{k+1} = i_k + L_B$ (the element at i_k is shifted by L_B to the right). Otherwise, if $i_k \ge L_A$, then the destination index of the element at index i_k is the $i_{k+1} = i_k L_A$.

Since the number of indexes is finite, there are two integers h and l, h < l such that $i_h = i_l$. One can see that the first times this occurs we have h = 0. Indeed, if h > 0 is the first such



(a) Rearrangement when L_A and L_B are coprime



(b) Shifting when L_A and L_B are not coprime. It consists in three cycles.

Figure 4: Circular shifting examples.

integer, then $i_{h-1} \neq i_{l-1}$, and i_h is the destination index of the element at index i_{h-1} and at index i_{l-1} which contradicts the fact that there is a bijection between the elements of the Input and the Output arrays. Hence, we have $i_0 = i_l$ and

$$i_l = i_0 + x_1 * L_B - x_2 * L_A \tag{1}$$

$$x_1 * L_B = x_2 * L_A \tag{2}$$

with x_1 and x_2 coprime. The solution of this equation is

$$x_1 = \frac{LCM(L_A, L_B)}{L_B}$$
 and $x_2 = \frac{LCM(L_A, L_B)}{L_A}$

where LCM is the least common multiple (LCM).

For instance, if L_A and L_B are coprime, then $x_1 = L_A$ and $x_2 = L_B$, which means that during the first cycle, the L_A elements from A have been shifted by L_B positions to the right and the L_B elements from B have been shifted by L_A to the left before reaching back the first position *i.e.*, all elements are moved when the cycle is finished.

If L_A and L_B are not coprime, we have $x_1 \neq L_A$ and $x_2 \neq L_B$. In this case, only $x_1 + x_2$ elements have been moved to their correct position during the first cycle. To complete the algorithm, we need to perform more cycles but starting at different positions. Since i_0 was arbitrary in the above analysis, we observe that each cycle moves the same number of elements:

$$x_1 + x_2 = \frac{LCM(L_A, L_B)(L_A + L_B)}{L_A L_B}$$
$$= \frac{L_A + L_B}{GCD(L_A, L_B)}$$

Where GCD(a,b) denotes the greatest common divisor of a and b. Moreover, one can see that the sets of indexes visited by two cycles are either identical or disjoint. Indeed, if an index i_k is visited by two cycles starting at i_0 and at i'_0 , then i_{k+1} is also visited by the two cycles. Finally, L_A and L_B are coprime if and only if there exists y_1 and y_2 such that $y_1 * L_B - y_2 * L_A = 1$ i.e., the index $i_0 + 1$ is reached by a cycle if and only if L_A and L_B are coprime. Hence, if L_A and L_B are not coprime, then $i_0 + 1$ is not visited by the cycle starting at i_0 and we can start the next cycle from $i_0 + 1$ to move $x_1 + x_2$ more elements. To verify the condition that $i_0 < L_A$ we can choose $i_0 + 1 \mod L_A$ and the same remains true, or we can simply start the first cycle at $i_0 = 0$.

By the previous analysis, we see that, in order to move all the elements at their correct position, we have to perform t cycles starting at indexes 0, 1, ..., t-1, with $t = (L_A + L_B)/(x_1 + x_2) = GCD(L_A, L_B)$, which corresponds effectively to the smallest positive number t such that $y_1 * L_B - y_2 * L_A = t$.

3.5 Complexities

Linear shifting When swapping two partitions A and B of sizes L_A and L_B , each iteration consists in swapping all the elements of the smallest partition to their correct position. If $L_A = L_B$, each swap locates two elements to their correct positions, so there are exactly L_A swaps. Otherwise, each swap locates only one element to its correct position. The resulting complexity is $\mathcal{O}(L_A + L_B)$, but there are up to $2 \times (L_A + L_B)$ swaps. The memory access pattern is contiguous (linear and regular).

Circular shifting In this case, each element is read once and moved directly to its correct position. We have $t = GCD(L_A, L_B)$ cycles, and one cycle moves $(L_A + L_B)/t$ elements. So, the complexity is also linear, and there are exactly $L_A + L_B$ swaps, but the memory access pattern is irregular. In fact, from one cycle to the next one, the spatial difference is only one, but inside a cycle, each loop may access different parts of the array.

In-place merging If we use the state-of-the-art implementation, then the complexity of merging two partitions in-place in linear.

Parallel in-place merging With the sOptMov strategy, finding the spiting positions and shifting the partitions are two different operations of complexities $\mathcal{O}(T \cdot (log(L_A) + log(L_B)))$ and $\mathcal{O}(log(T) \cdot (L_A + L_B))$, respectively. With the sRecPar strategy, the master thread is the one that perform the more divisions in the creation of the partitions, and the complexity of its work is $\mathcal{O}(log(T) \times (log(L_A) + log(L_B) + L_A + L_B))$. Therefore, the difference between both methods is an order of magnitude T. In both strategies, each thread merges $(L_A + L_B)/T$ elements on average. If we consider that the merge of two partitions is linear and that the number of threads is a constant, the resulting complexity is linear $\mathcal{O}(log(L_A) + log(L_B) + L_A + L_B)$.

4 Performance Study

Hardware The tests have been done on an Intel Xeon Gold 6148 (2,4GHz) Skylake with 20 cores and 48GB of memory. The cache sizes are L1 32K, L2 1024K and L3 28160K. The system also has 48GB additional memory connected to another CPU within the same node.

Software We used the GNU compiler Gcc 8.2.0 and executed the tests by pinning each thread on a single core ($OMP_PLACES=cores\ OMP_NUM_THREADS=T\ OMP_PROC_BIND=TRUE\ OMP_WAIT_POLICY=ACTIVE$). We use up to 16 threads for the parallel versions.

Test cases To evaluate the performance of our methods, we measured the time taken to merge two arrays. We tested with arrays of different sizes, from $S = 2^2$ to $S = 2^{22}$, and for elements of different sizes from 4 to 65540 bytes (note that the size of the array was limited when using elements of 65540 bytes due to main memory capacity). The first 4 bytes are used when comparing elements pairewise. The memory occupancy of an array is given by $S \times element_size$. We split the two partitions at different positions located at 1/4, 1/2 and 3/4 of the whole array, and the elements of each partition are generated using the formula $array[i] = rand_0_1() \times 5 + array[i-1]$, with array[0] = 0. We compared our methods with the fast in-place merging algorithm [1] and with the classic merge with external buffer, where we included the time needed for the allocation, the copy, and the deallocation. Each dot in our graphs are obtained by averaging 50 runs.

We use the C++ standard std::inplace_merge function as a reference, but also in our parallel implementation, i.e. each thread uses this function to merge its partitions.

Results In Figure 5, we provide the theoretical difference between our FindMedian heuristic and the optimal search algorithm. We can see that, for the test cases we use, the difference is not significant. Surprisingly, using the FindMedian method can provide better results when there is more than one level of division (T > 2). This means that the optimal division at the first level is not necessarily optimal when we have to perform multiple divisions. Hence, using the double binary search provides intervals that are as good as the ones obtained with the optimal method in most cases. We also put the results we obtained with the algorithm by Akl et al. It appears that for the first level of division (T = 2), it does not find the optimal median and add a significant overhead. For more than one level of division (T > 2), the overhead decreases but remains important.

In Figure 6, we provide the execution times for the different arrays and element sizes, and we provide the same results by showing the speedup in Figure 7.

The merge with external buffer (\times) is not competitive against the fast in-place merge (\blacksquare) . Looking at the execution time, the method appears to be always slower, and this is indeed obvious when we look at the speedup (Figure 7). The method seems not sensitive to the fitting of the data in the caches, but we can see that the larger the data the slower is the method compared to the fast in-place merge. Therefore, (i) the allocation of a new array, (ii) the fact that this new memory block is not in the cache initially, and (iii) that both arrays may compete to stay in the caches, add a significant overhead, which motivates the use of in-place merging.

If we compare the three parallel methods sRecPar-LS (\blacklozenge), sOptMove (|) and sRecPar-CS (\blacklozenge), we see that they are significantly impacted by the fitting of the data in the caches. For instance, if we look at the execution time, Figure 6, as long as the data fit in the L2 cache the best performance are obtained by sRecPar-LS (\blacklozenge), then sOptMove (|) and finally sRecPar-CS (\blacklozenge) no matter the number of threads (8/16) or the size of the elements (from Figures (a) to (f)). We even see a steady state, and sRecPar-LS takes more or less the same duration to merge 4 elements or the maximum number of elements that fit in L1. Similarly, sRecPar-CS takes the same duration to merge 4 elements or the maximum number of elements that fit in L2. However, if we look at the details for the array of integers, Figure 6(a), we see a jump between 10^2 and 10^3 elements for sRecPar-CS, even if 10^3 should fit in the L1 cache. The only difference between sRecPar-LS and sRecPar-CS is the shifting method used to swap the partitions in the division stage. Consequently, we see the effect of having irregular memory accesses (jumps and in backward/forward directions) when we use the CS method. From the execution time, when

the data does not fit in the L2 cache, we can notice that all the methods appear to have a linear complexity (each line has a unique slope).

If we now look at the parallel methods compared with the fast in-place merge (\blacksquare) in terms of speedup, Figure 7, we see that the parallel methods are never faster than the fast in-place merge if the data fit in the L1 cache. In these configurations, the execution time is between $10^{-7}s$ and $10^{-6}s$, which make it almost impossible to be executed in parallel faster than in sequential. Moreover, our parallel versions have an additional stage - the division of the input array - that the sequential method avoids. Then for the merge of arrays of integers, Figure 7(a), the sRecPar-LS (\spadesuit) provides a speedup when the data does not fit in the L1 cache. For all the other sizes, a parallel method provides a speedup starting when the data almost does not fit in L3. When the elements are small, Figure 7 (a), (b) and (c), sRecPar-LS (\spadesuit) is superior. However, when the elements become larger, the methods are equivalent for 512 integers, and then the order is inverse for elements of sizes 1024 and 16384: sOptMove (|) is faster than sRecPar-CS (\bullet), which is itself faster than sRecPar-LS (\spadesuit). This makes sense, because sOptMove (|) will have the minimum number of data displacement, and sRecPar-CS (\bullet) uses circular shifting in the division stage, which is optimal to swap partitions. Consequently, the best method depends on the size of the elements.

Using 16 (-) threads instead of 8 (-) provides a speedup in most cases, but there is a clear drop in the parallel efficiency as the speedup is much lower than a factor 2. This means that the overhead of dividing the array increases with the number of threads, while the benefit is attenuated.

We notice a jump in the speedup for size 2^{22} and element size 16384 (Figure 7(f)), but from the execution time (Figure 6(f)), we can see that the parallel versions are stable, but the sequential method slowdown. We suspect that NUMA effects are then mitigated thanks to the use of more cache memory in the parallel versions (since each core has its L2 and L1 cache).

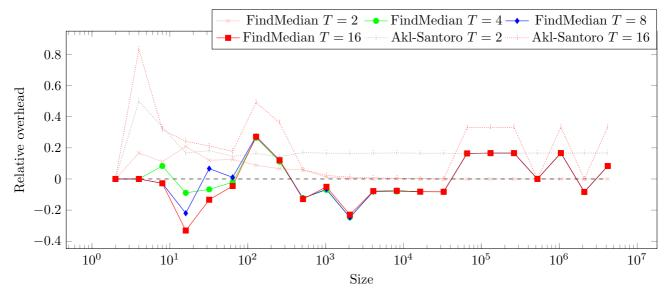


Figure 5: Relative partition size differences between the FindMedian and the optimal search of pivots. The difference is obtained by $(Max_{FindMedian} - Max_{opti})/Max_{opti}$, where $Max_{FindMedian}$ is the size of the largest pair of partitions when using FindMedian, and Max_{opti} is the size of the largest pair of partitions when using the optimal method. The parameter T represent the number of splits of the input array. The same comparison is performed for the algorithm proposed by Akl et al. (Akl-Santoro).

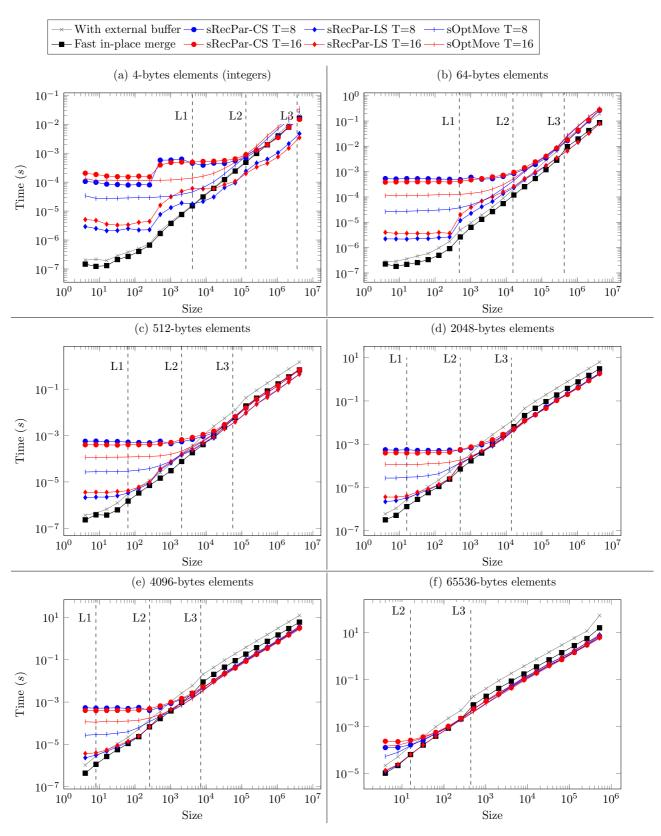


Figure 6: Execution time to merge two partitions store in an array of *Size* elements. The time is obtained by testing three partition configurations 1/4, 1/2, 3/4 of random values within the same range, and performing 50 merge to show only the average. LS and CS acronyms mean linear and circular shifting, respectively. The vertical bars represent the different CPU caches regarding the size of the items.

5 Conclusion

We have proposed new methods to parallelize the in-place merge algorithm. The sOptMove approach splits the input arrays sequentially but with the minimal number of moves, whereas

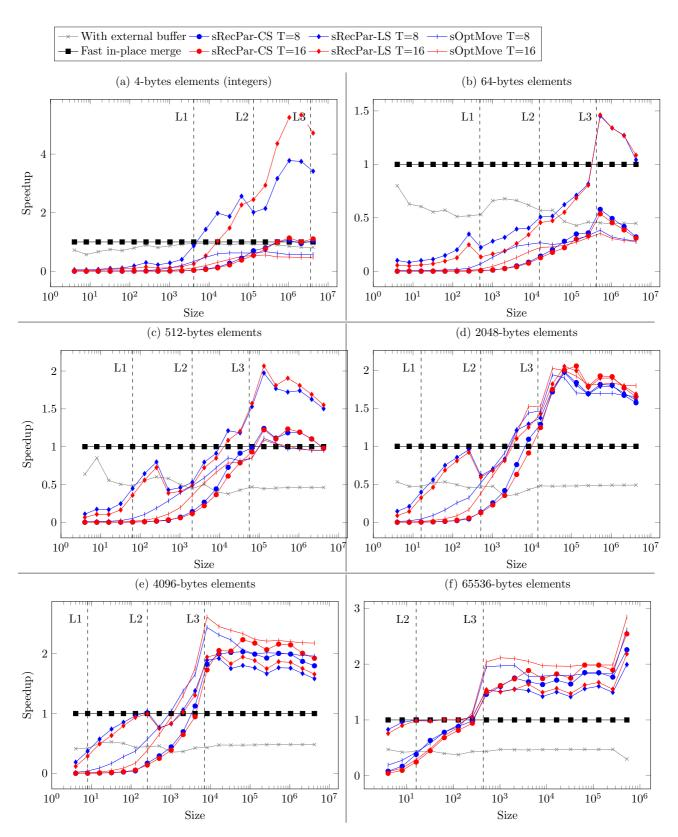


Figure 7: Speedup of the different methods vs. the sequential fast in-place (std::inplace_merge) when merging two partitions store in an array of *Size* elements. The execution times used to compute the speedup are obtained by testing three partition configurations 1/4, 1/2, 3/4 of random values within the same range, and performing 50 merge to show only the average. LS and CS acronyms mean linear and circular shifting, respectively. The vertical bars represent the different CPU caches regarding the size of the items.

the sRecPar approach splits the input arrays in parallel but at the cost of extra moves. Both methods rely on double binary search heuristic to find the median with the aim of dividing two partitions into four. Additionally, we propose a linear shifting algorithm that swaps two partitions with contiguous memory accesses, which appears to be significantly more efficient than the circular shifting. The spacial complexity of our parallel merge is $\mathcal{O}(T)$ and the algorithm complexity is linear if the core merge algorithm used by the thread is also linear. From our performance study, we show that our approaches are competitive compared to the sequential version and allow to obtain a significant speedup on arrays of large elements that do not fit in L3 cache or for arrays of integers that do not fit in the L1 cache. We also demonstrate that our double binary search heuristic is close to the optimal find median search when the array contains regular increasing values of the same scale.

As a perspective, we would like to create a similar implementation on GPUs. This will require the evaluation and adaption of the shifting strategies to find the most suitable strategy for this architecture. We will also have to find a method to ensure that more than one thread group performs the initial partitioning.

Acknowledgments

Experiments presented in this paper were carried out using the Cobra cluster from the Max Planck Computing and Data Facility (MPCDF).

References

- [1] Bing-Chao Huang and Michael A. Langston. Practical in-place merging. Commun. ACM, 31(3):348–352, March 1988.
- [2] Denham Coates-Evelyn. In-place merging algorithms. Technical report, Technical Report, Department of Computer Science, King's College London, 2004.
- [3] Viliam Geffert, Jyrki Katajainen, and Tomi Pasanen. Asymptotically efficient in-place merging. Theoretical Computer Science, 237(1):159 181, 2000.
- [4] Pok-Son Kim and Arne Kutzner. On optimal and efficient in place merging. In Jiří Wiedermann, Gerard Tel, Jaroslav Pokorný, Mária Bieliková, and Július Štuller, editors, SOFSEM 2006: Theory and Practice of Computer Science, pages 350–359, Berlin, Heidelberg, 2006. Springer Berlin Heidelberg.
- [5] Mehmet Emin Dalkilic, Elif Acar, and Gorkem Tokatli. A simple shuffle-based stable inplace merge algorithm. *Procedia Computer Science*, 3:1049 – 1054, 2011. World Conference on Information Technology.
- [6] B-C. Huang and M. A. Langston. Fast Stable Merging and Sorting in Constant Extra Space*. *The Computer Journal*, 35(6):643–650, 12 1992.
- [7] Jyrki Katajainen, Tomi Pasanen, and Jukka Teuhola. Practical in-place mergesort. *Nordic J. of Computing*, 3(1):27–40, March 1996.
- [8] Smita Paira, Sourabh Chandra, and S.K. Safikul Alam. Enhanced merge sort- a new approach to the merging process. *Procedia Computer Science*, 93:982 987, 2016. Proceedings of the 6th International Conference on Advances in Computing and Communications.

- [9] A. Uyar. Parallel merge sort with double merging. In 2014 IEEE 8th International Conference on Application of Information and Communication Technologies (AICT), pages 1–5, Oct 2014.
- [10] Oded Green, Saher Odeh, and Yitzhak Birk. Merge path-a visually intuitive approach to parallel merging. arXiv preprint arXiv:1406.2628, 2014.
- [11] S. Odeh, O. Green, Z. Mwassi, O. Shmueli, and Y. Birk. Merge path parallel merging made simple. In 2012 IEEE 26th International Parallel and Distributed Processing Symposium Workshops PhD Forum, pages 1611–1618, May 2012.
- [12] S. G. Akl and N. Santoro. Optimal parallel merging and sorting without memory conflicts. *IEEE Transactions on Computers*, C-36(11):1367–1369, Nov 1987.
- [13] Kreysztof Dudzińki and Andrzej Dydek. On a stable minimum storage merging algorithm. Information Processing Letters, 12(1):5 – 8, 1981.
- [14] Philippas Tsigas and Yi Zhang. A simple, fast parallel implementation of quicksort and its performance evaluation on sun enterprise 10000. In *Eleventh Euromicro Conference on Parallel, Distributed and Network-Based Processing, 2003. Proceedings.*, pages 372–381. IEEE, 2003.
- [15] D. J. Evans and Nadia Y. Yousif. Analysis of the performance of the parallel quicksort method. *BIT Numerical Mathematics*, 25(1):106–112, Mar 1985.
- [16] Deminet. Experience with multiprocessor algorithms. *IEEE Transactions on Computers*, C-31(4):278–288, April 1982.
- [17] Guy E Blelloch. Programming parallel algorithms. Communications of the ACM, 39(3):85–97, 1996.