

# Hierarchy Builder: algebraic hierarchies made easy in Coq with Elpi

Cyril Cohen, Kazuhiko Sakaguchi, Enrico Tassi

# ▶ To cite this version:

Cyril Cohen, Kazuhiko Sakaguchi, Enrico Tassi. Hierarchy Builder: algebraic hierarchies made easy in Coq with Elpi. 2020. hal-02478907v1

# HAL Id: hal-02478907 https://inria.hal.science/hal-02478907v1

Preprint submitted on 14 Feb 2020 (v1), last revised 23 Sep 2022 (v6)

**HAL** is a multi-disciplinary open access archive for the deposit and dissemination of scientific research documents, whether they are published or not. The documents may come from teaching and research institutions in France or abroad, or from public or private research centers. L'archive ouverte pluridisciplinaire **HAL**, est destinée au dépôt et à la diffusion de documents scientifiques de niveau recherche, publiés ou non, émanant des établissements d'enseignement et de recherche français ou étrangers, des laboratoires publics ou privés.

# Hierarchy Builder: algebraic hierarchies made easy in Cog with Elpi

# Cyril Cohen

- Inria, Université Côte d'Azur, France
- Cyril.Cohen@inria.fr
- Kazuhiko Sakaguchi
- University of Tsukuba, Japan
- sakaguchi@logic.cs.tsukuba.ac.jp

#### Enrico Tassi 9

- Inria, Université Côte d'Azur, France 10
- Enrico.Tassi@inria.fr 11

#### - Abstract 12

It is nowadays customary to organize libraries of machine checked proofs around hierarchies of 13 algebraic structures [2, 6, 8, 16, 18, 23, 27]. One influential example is the Mathematical Components 14 library on top of which the long and intricate proof of the Odd Order Theorem could be fully 15 16 formalized [14].

Still, building algebraic hierarchies in a proof assistant such as Coq [9] requires a lot of manual 17 labor and often a deep expertise in the internals of the prover [13, 17]. Moreover, according to our 18 experience [26], making a hierarchy evolve without causing breakage in client code is equally tricky: 19 even a simple refactoring such as splitting a structure into two simpler ones is hard to get right. 20

21 In this paper we describe  $\mathcal{HB}$ , a high level language to *build* hierarchies of algebraic structures and to make these hierarchies evolve without breaking user code. The key concepts are the ones 22 of factory, builder and abbreviation that let the hierarchy developer describe an actual interface 23 for their library. Behind that interface the developer can provide appropriate code to ensure retro 24 compatibility. We implement the  $\mathcal{HB}$  language in the hierarchy-builder addon for the Coq system 25 using the Elpi [11, 28] extension language. 26

**2012 ACM Subject Classification** General and reference  $\rightarrow$  General literature; General and reference 27

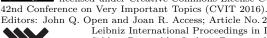
Keywords and phrases Algebraic Hierarchy, Packed Classes, Coq, Elpi, Metaprogramming,  $\lambda$ Prolog 28

Digital Object Identifier 10.4230/LIPIcs.CVIT.2016.23 29

#### 1 Introduction 30

Modern libraries of machine checked proofs are organized around hierarchies of algebraic 31 structures [2, 6, 8, 16, 18, 23, 27]. For example the Mathematical Components library for 32 the Coq system [9] provides a very rich, ever growing, hierarchy of structures such as group, 33 ring, module, algebra, field, partial order, order, lattice... The hierarchy does not only serve 34 the purpose of organizing knowledge, but also to make it easy to exploit it. Indeed the 35 interactive prover can take advantage of the structure of the library and the relation between 36 its concepts to infer part of information usually left implicit by the user, a capability that 37 turned out to be key to tame the complexity and size of the formal proof of the Odd Order 38 Theorem [14]. 39

The hierarchy of the Mathematical Components library is implemented following the 40 discipline of Packed Classes initially introduced in [13] and later also adopted in [2] and 41 [6]. We call Packed Classes a discipline, and not a language, because, in spite of its many 42 virtues, it is unwieldy to use. In particular it leaks to the user many of the technical details 43 of the Coq system. As a result, one needs to be a Coq expert in order to build or modify a 44 hierarchy, and even experts make mistakes as shown in [26]. Another inconvenience of the 45



(i) (ii)

Editors: John Q. Open and Joan R. Access; Article No. 23; pp. 23:1-23:18 Leibniz International Proceedings in Informatics LIPICS Schloss Dagstuhl – Leibniz-Zentrum für Informatik, Dagstuhl Publishing, Germany

© Cyril Cohen and Kazuhiko Sakaguchi and Enrico Tassi:

licensed under Creative Commons License CC-BY

### 23:2 Hierarchy Builder

Packed Classes discipline is that even simple changes to the hierarchy, such as splitting a
 structure into two simpler ones, break user code.

In this paper we describe  $\mathcal{HB}$ , a high level language to *build* hierarchies of algebraic structures and to make these hierarchies *evolve* without breaking user code. The key concepts are the ones of *factory* and *abbreviation* that let the hierarchy developer describe an actual

<sup>51</sup> interface for their library. Behind that interface the developer can provide appropriate code

 $_{52}$  to ensure retro compatibility. We implement the  $\mathcal{HB}$  language by compiling it to a variant

<sup>53</sup> of the Packed Classes discipline, that we call *flat*, in the hierarchy-builder addon for Coq.

<sup>54</sup> We write this addon using the Elpi [11, 28] extension language.

55

64

<sup>56</sup> To sum up, the main contributions of the paper are:

57  $\blacksquare$  the design of the  $\mathcal{HB}$  language,

 $_{58}$  — the compilation of  $\mathcal{HB}$  to the (flat) Packed Classes discipline, and

<sup>59</sup> the implementation of  $\mathcal{HB}$  in the hierarchy-builder addon for Coq.

 $_{60}$  The paper is organized as follows. Via an example we introduce  $\mathcal{HB}$  and its key ideas. We

then describe the discipline of Packed Classes and we show how  $\mathcal{HB}$  can be compiled to it.

<sup>62</sup> We then discuss the implementation of the Coq addon via the Elpi extension language and

 $_{63}$  we position  $\mathcal{HB}$  in the literature.

# **2** $\mathcal{HB}$ by examples: building and evolving a hierarchy

The first version of our hierarchy (that we name V1) features only two structures: Monoid and Ring.  $^{65}$ 

```
Elpi hb.mixin Monoid_of_Type A.
1
       Record axioms := {
2
         zero : A;
3
         add : A \rightarrow A \rightarrow A;
4
                                                   (* `add` is associative.
         addrA : associative add:
                                                                                                    *)
5
                                                   (* `zero` is the left and right neutral
6
         addOr : left_id zero add;
                                                                                                    *)
         addr0 : right_id zero add;
                                                   (*
                                                         element with respect to `add`.
                                                                                                    *)
7
      7
8
    Elpi hb.end.
9
    Elpi hb.structure Monoid Monoid_of_Type.axioms.
10
11
    Elpi hb.mixin Ring_of_Monoid A Monoid.axioms
^{12}
       Record axioms := {
13
14
         one : A;
         opp : A \rightarrow A;
15
         mul : A \rightarrow A \rightarrow A;
16
         addNr : left_inverse zero opp add;
                                                   (* `opp x` is the left and right additive
                                                                                                    *)
17
         addrN : right_inverse zero opp add;
                                                  (*
                                                        inverse of x.
                                                                                                    *)
18
                                                   (* `mul` is associative.
                                                                                                    *)
         mulrA : associative mul;
19
20
         mul1r : left_id one mul;
                                                   (*
                                                       `one` is the left and right neutral
                                                                                                    *)
                                                        element with respect to `mul`.
                                                                                                    *)
         mulr1 : right_id one mul;
                                                   (*
21
         mulrDl : left_distributive mul add;
                                                  (* `mul` is left and right distributive
                                                                                                    *)
^{22}
         mulrDr : right_distributive mul add; (*
                                                         over `add`.
^{23}
      <u></u>.
24
    Elpi hb.end.
^{25}
```

26 Elpi hb.structure Ring Monoid.axioms Ring\_of\_Monoid.axioms.

In order to build a structure we need to declare some factories and later assemble them. One kind of factory supported by  $\mathcal{HB}$ , the simplest one, is called *mixin* and is embodied by a record, by convention named axioms, that gathers operations and properties.

Mixins are declared via the Elpi hb.mixin command that takes a module name, a type variable name and a possibly empty list of factories for that type. The code between lines 1

and 9 declares a mixin that can turn a naked type A into a monoid, hence we chose the
 module name to be Monoid\_of\_Type.

The Elpi hb.structure command takes in input a name S and a possibly empty list of factories. It registers a structure S in the hierarchy placing any definition specific to that structure inside a Coq module named **S**. Line 10 hence forges the Monoid structure.

Line 12 declares a second mixin collecting the operations and properties that are needed in order to enrich a monoid to a ring, hence the name Ring\_of\_Monoid. Indeed this time the type variable A is followed by Monoid.axioms that enriches A with the operations and properties of monoids. As a consequence add and zero can be used to express the new properties.

The last line declares the **Ring** structure to hold all the axioms declared so far. We can now inspect the contents of the hierarchy and then proceed to build a theory about abstract rings, register examples (instances) of ring structures and finally use the abstract theory on these examples.

```
*)
    Print Monoid.type. (* Monoid.type
                                          :=
                                             { sort : Type;
                                                                .. 7
1
    Check @add.
                         (*
                           add
                                              forall M : Monoid.type, M \rightarrow M \rightarrow M
                                                                                                  *)
2
                                              forall R : Ring.type, left_inverse zero opp add *)
    Check @addNr
                         (* addNr
з
4
    Lemma addrC : forall R : Ring.type, commutative (@add R).
5
6
    Proof. (* Proof by Hankel 1867, omitted for brevity *) Qed.
    Definition Z_Monoid_axioms : Monoid_of_Type.axioms Z :=
8
9
      Monoid_of_Type.Axioms Z 0 Z.add Z.add_assoc Z.add_0_1 Z.add_0_r.
10
    Elpi hb.instance Z Z_Monoid_axioms.
11
12
    Definition Z_Ring_axioms : Ring_of_Monoid.axioms Z _ :=
13
14
      Ring_of_Monoid.Axioms Z 1 Z.opp Z.mul
        Z.add_opp_diag_l Z.add_opp_diag_r Z.mul_assoc Z.mul_1_l Z.mul_1_r
15
        Z.mul_add_distr_r Z.mul_add_distr_l.
16
17
    Elpi hb.instance Z Z_Ring_axioms.
18
19
20
    Lemma exercise (m n : Z) : (n + m) - n * 1 = m.
    Proof. by rewrite mulr1 (addrC n) - (addrA m) addrN addr0. Qed.
^{21}
```

We can print the type for monoids as forged by  $\mathcal{HB}$  (line 1). It packs a carrier, called sort, 86 and the collection of operation and properties that we omit for brevity. We can also look 87 at the type of two constants synthesized by  $\mathcal{HB}$  out of the hierarchy declaration. Remark 88 that while the names of the constants come from the names of mixin fields, their types differ. 89 In particular they are quantified over a Monoid.type or Ring.type, and not a simple type A 90 as in the mixins. Moreover we evince that the sort projection is declared as an implicit 91 coercion [24] and is automatically inserted in order to make  $M \rightarrow M \rightarrow M$  a meaningful type 92 for binary operations on the carrier of M. Last, we see that properties are quantified on (hence 93 apply to) the structure they belong to but use, in their statements, operations belonging to 94 simpler structures. For example addNr is a property of a ring but its statement mentions add, 95 the operation of the underlying monoid. 96

We then follow the proof of Hankel [5] to show that ring axioms imply the commutativity of the underlying monoid (line 5). This simple example shows we can populate the theory of abstract rings with new results.

We use the Monoid\_of\_Type.Axioms abbreviation (line 8) in order to build an instance of the Monoid structure for binary integers Z. We then register that monoid instance as the canonical one on Z (line 11) via the command hb.canonical. We can similarly declare that Z forms a ring by using the Ring\_of\_Monoid.Axioms abbreviation (lines 13 and 18).

**CVIT 2016** 

Note that the Ring\_of\_Monoid.Axioms abbreviation is not a plain record constructor for Ring\_of\_Monoid.axioms, since that would require more arguments, namely the monoid ones (see the \_ at line 13). The abbreviation synthesized by  $\mathcal{HB}$  infers them automatically (as in [17, Section 7]) thanks to the hb.canonical declaration given just above. From now on the axioms as well as the abstract theory of rings apply to integers, as shown

<sup>109</sup> in lemma exercise. The details of the proof do not matter here, what is worth pointing out <sup>110</sup> is that in a single statement we mix monoid (e.g. +) and ring (e.g. -) operations and in the <sup>111</sup> proof we use monoid axioms (e.g. addrA), ring axioms (e.g. addrN) and ring lemmas (e.g. <sup>112</sup> addrC), all seamlessly.

## **113** 2.1 Evolution of the hierarchy

<sup>114</sup> We proceed by accommodating the intermediate structure of Abelian groups.

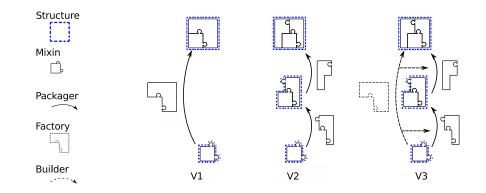
```
Elpi hb.mixin Monoid_of_Type A.
1
       Record axioms := \{ \dots (* unchanged *) \dots \}.
2
    Elpi hb.end
3
    Elpi hb.structure Monoid Monoid_of_Type.axioms.
4
    Elpi hb.mixin AbelianGroup_of_Monoid A Monoid.axioms.
6
       Record axioms := {
7
         opp : A -> A;
8
         addrC : commutative (add : A \rightarrow A \rightarrow A):
9
10
         addNr : left_inverse zero opp add;
       }.
11
12
    Elpi hb.end.
    Elpi hb.structure AbelianGroup Monoid.axioms AbelianGroup_of_Monoid.axioms.
13
14
    Elpi hb.mixin Ring_of_AbelianGroup A AbelianGroup.axioms.
15
       Record axioms := {
16
         one : A:
17
         mul : A \rightarrow A \rightarrow A:
18
         mulrA : associative mul;
19
         mul1r : left_id one mul;
                                                      mulr1 : right_id one mul;
20
^{21}
         mulrDl : left_distributive mul add;
                                                     mulrDr : right_distributive mul add;
       }
^{22}
    Elpi hb.end.
23
    Elpi hb.structure Ring AbelianGroup.axioms Ring_of_AbelianGroup.axioms.
^{24}
25
    \texttt{Lemma addrN} \ \{\texttt{R} \ : \ \texttt{AbelianGroup.type}\} \ : \ \texttt{right\_inverse zero opp add}.
26
    Proof. by move=>x; rewrite addrC addNr. Qed.
27
```

Some operations and properties were moved from the old mixin for rings into a newborn mixin AbelianGroup\_of\_Monoid that gathers the axioms needed to turn a monoid into an Abelian group. Consequently the mixin for rings is now called Ring\_of\_AbelianGroup (instead of Ring\_of\_Monoid) since it expects the type A to be already an Abelian group and hence gathers fewer axioms.

While operations moved from one structure to another, some properties undergo a deep change in their status. The lemma addrC part of the abstract theory of rings is now an axiom of Abelian groups, while addrN is no more an axiom of rings, but rather a theorem of the abstract theory of Abelian groups.

With this new version of the hierarchy, that we name V2, code written for version V1 breaks. For example the declaration of the canonical ring over the integers fails, if only because we do not have a Ring\_of\_Monoid.Axioms abbreviation anymore.

Our objective is to obtain a version of the hierarchy, that we name V3, that does not only feature Abelian groups but that is also backward compatible with V1.



### <sup>129</sup> 2.2 The missing puzzle piece

**Figure 1** The evolution of the hierarchy. V3 is backward compatible with V1, while V2 is not.

The key to make a hierarchy evolve without breaking user code is the full fledged notion 130 of *factory* (the mixins seen so far are degenerate, trivial, factories). Factories, like mixins, 131 are packages for operations and properties but are not directly used in the definition of 132 structures. Instead a factory is equipped with *builders*: user provided pieces of code that 133 extract from the factory the contents of mixins, so that existing abbreviations can be used. 134 As depicted in figure 1 we change again the hierarchy by declaring a Ring\_of\_Monoid factory, 135 that, from the user point of view, will look indistinguishable from the old Ring\_of\_Monoid 136 mixin and hence grant backward compatibility between version V3 and version V1. 137

```
Elpi hb.factory Ring_of_Monoid A Monoid.axioms.
1
      Record axioms := { ... (* unchanged, see page 2 line 13 *) ... }.
2
3
      Variable f : axioms
4
\mathbf{5}
      Lemma addrC : commutative add. Proof. (* The same proof as before *) Qed.
6
7
      Definition to_AbelianGroup_of_Monoid :=
8
        AbelianGroup_of_Monoid.Axioms A (opp f) addrC (addNr f). (* addrN unused *)
9
10
      Elpi hb.instance A to_AbelianGroup_of_Monoid.
11
      Definition to_Ring_of_AbelianGroup :=
12
        Ring_of_AbelianGroup.Axioms A (one f) (mul f)
13
           (mulrA f) (mul1r f) (mulr1 f) (mulrDl f) (mulrDr f).
14
      Elpi hb.instance A to_Ring_of_AbelianGroup.
15
16
    Elpi hb.end.
17
```

The record Ring\_of\_Monoid.axioms is the same we declared as a mixin in version V1. 138 In order to make a factory out of it we equip it with two definitions that embody the 139 builders. The first is to\_AbelianGroup\_of\_Monoid and explains how to build an AbelianGroup 140 structure out of the factory axioms (named f, line 4). This construction is also registered 141 as canonical for A, so that the next construction to\_Ring\_of\_AbelianGroup can call the 142 Ring\_of\_AbelianGroup.Axioms abbreviation that requires A to be an AbelianGroup. It is worth 143 pointing out that the proof of addrC we had in V1 is now required in order to write the 144 builder for Abelian groups, while the addrN field is not used (the same statement is already 145 part of the theory of Abelian groups, see line 26 of the previous code snippet). 146

Thanks to this factory we can now declare Z to be an instance of a ring using the Ring\_of\_Monoid.Axioms abbreviation. The associated builders generate, behind the scenes,

## 23:6 Hierarchy Builder

instances of the Ring\_of\_AbelianGroup.axioms and AbelianGroup\_of\_Monoid.axioms mixins

that in turn are used to build instances of the AbelianGroup and Ring structures. Indeed,

when used in the context of the hierarchy version V3, the command Elpi hb.instance

ISI Z Z\_Ring\_axioms makes Z an instance of *both* structures, and not just the Ring one as in Version V1. Thanks to that the proof of example can use the theory of both structures, for example addrC holds on Abelian groups, addrA holds on monoids, while addr1 holds on rings. As a result the very same proof works on both version V1 and V3.

Last, it is worth pointing out that the new factory makes the following two lines equivalent (the former declares rings in V1) since they both describe the same set of mixins.

```
1 Elpi hb.structure Ring Monoid.axioms Ring_of_Monoid.axioms.
```

2 Elpi hb.structure Ring AbelianGroup.axioms Ring\_of\_AbelianGroup.axioms.

This is another example of client code that would not break: the client of the hierarchy is allowed to declare new structures on top of existing ones.

# 160 **2.3** $\mathcal{HB}$ in a nutshell

 $_{161}$  By using  $\mathcal{HB}$  the hierarchy designer has the following freedoms and advantages.

- <sup>162</sup> Operations and properties (axioms) are made available to the user as soon as they are <sup>163</sup> used in a structure. The hierarchy designer is free to move them from one to another and <sup>164</sup> replace an axiom by a lemma and vice versa.
- Structures cannot disappear but the way they are built may change. The hierarchy designer is free to split structures into smaller ones in order to better factor and reuse parts of the hierarchy and the library that follows it.
- <sup>168</sup> Mixins cannot disappear but can change considerably in their implementation. A mixin <sup>169</sup> can become a full fledged factory equipped with builders to ensure retro compatibility.
- $\mathcal{HB}$  high level commands compile to the discipline of Packed Classes (Coq modules, records, coercions, implicit arguments, canonical structure instances, notations, abbreviations).
- 172 This process lifts a considerable burden from the shoulders of the hierarchy designer and
- the final user who are no longer required to master the details of Packed Classes.

# <sup>174</sup> **3** $\mathcal{HB}$ language

The Coq terms handled by  $\mathcal{HB}$  are subdivided in five categories, the mixins  $\mathcal{M}$ , the factories  $\mathcal{F}$ , builders  $\mathcal{B}$ , the classes  $\mathcal{C}$  and the structures  $\mathcal{S}$ . Mixins, factories and instances are tagged by the user, through the commands Elpi hb.mixin, Elpi hb.factory and Elpi hb.instance, and the user may rely on their implementation. However structures and classes are generated with the command Elpi hb.structure and builders are generated when using Elpi hb.instance while declaring a factory, and the user may only refer to structure types, but should never rely on their implementation, neither should they rely on explicit builders.

# $_{182}$ 3.1 $\mathcal{HB}$ mixins, factories and instances

**Definition 1** ( $\mathcal{M}$ , mixins). A mixin  $m \in \mathcal{M}$  is a Coq record with one or more parameters. The first parameter must be a (T : Type), while the other parameters are mixins applied to Tand possibly n other distinct mixins. I.e.

1 Record m (T : Type)  $\overrightarrow{(p:m T p_{\sigma})}^n$  : Type := { ... }.

where  $\overline{(p:m T p_{\sigma})}^n = \overline{(p_i:m_i T p_{\sigma(i,1)} \dots p_{\sigma(i,n_i)})}_{i \in \{1,\dots,n\}}$ . For all  $i \in \{1,\dots,n\}$  we 186 have  $m_i \in \mathcal{M}$  and its arguments consist in  $n_i$  of the previously quantified mixin parameters 187  $p_k$ , *i.e.* for all  $k \in \{1, ..., n_i\}$ , we have  $\sigma(i, k) \in \{1, ..., i - 1\}$ . 188

▶ **Definition 2** (dep, mixin dependencies). Given  $m \in \mathcal{M}$ , we define  $dep(m) \in \mathscr{P}(\mathcal{M})$  as the 189 set of all mixins that occur as parameters of m, i.e.  $dep(m) = \{m_1, \ldots, m_n\}$ . 190

▶ Remark 3. For all  $i \in \{1, \ldots, n\}$ , we have  $dep(m_i) = \{m_{\sigma(i,1)}, \ldots, m_{\sigma(i,m_i)}\}$ . 191

▶ **Definition 4.** If  $f : \mathcal{X} \to \mathcal{P}(\mathcal{Y})$ , then  $f^* : \mathcal{P}(\mathcal{X}) \to \mathcal{P}(\mathcal{Y})$  is defined as  $f^*(X) = \bigcup_{x \in \mathcal{X}} f(x)$ . 192

▶ **Proposition 5.** dep is transitively closed since records are well typed in the empty context 193 and describes a DAG since Coq does not admit circular definitions:  $dep^{\star}(dep^{\star}(M)) \subseteq$ 194  $dep^{\star}(M)$ 195

▶ **Definition 6** (factories  $\mathcal{F}$ , builders  $\mathcal{B}$  and from). A builder  $\mu \in \mathcal{B}$  is any function which para-196 meters are the carrier type (T: Type), an arbitrary number of distinct mixins  $\{m_1, \ldots, m_n\}$ 197 and an additional argument f, which we call a factory, and which depends on the mixins. Its 198 return type is a mixin  $m_{n+1} \in \mathcal{M}$  i.e. 199

1

Definition f (T : Type)  $\overrightarrow{(p:m T p_{\sigma})}^n$  : Type := ... Definition  $\mu$  (T : Type)  $\overrightarrow{(p:m T p_{\sigma})}^n$  : f T  $p_1 \dots p_n \rightarrow m_{n+1}$  T  $p_{\sigma(n+1,1)}$  ...  $p_{\sigma(n+1,n_i)}$  := ... 2

We define from  $(f, m_{n+1}) = \mu$  to be the (unique) builder for  $m_{n+1}$  from the factory f. 200

▶ **Definition 7** (provides, requires). We define the following functions 201

 $requires(f) = \{m_1, \ldots, m_n\} \in \mathcal{P}(\mathcal{M})$  is the set of mixing a factory  $f \in \mathcal{F}$  depends on. As 202 a consequence all the builders of a given factory have the same set of dependencies. 203

 $provides(f) = \{m | from(f, m) \text{ is defined}\} \in \mathcal{P}(\mathcal{M}) \text{ the set of mixins that a factory } f \in \mathcal{F}$ 204 provides, through its builders. 205

Moreover the following properties hold for all  $f \in \mathcal{F}$ : 206

**1.**  $dep^{\star}(requires(f)) \subseteq requires(f)$ 207

**2.**  $requires(f) \cap provides(f) = \emptyset$ 208

**3.**  $\forall m \in provides(f), \text{ from}(f,m) \text{ is defined}$ 209

Mixins are declared by the user as the fundamental building blocks of a hierarchy. As 210 the next proposition shows they shall not be distinguished from regular factories, since they 211 are a special cases. 212

▶ **Proposition 8** ( $\mathcal{M} \subseteq \mathcal{F}$ ). For all  $m \in \mathcal{M}$  we have requires(m) = dep(m), provides(m) =213  $\{m\} and from(m,m) = \left( fun \ T \ \overline{(p:m \ T \ p_{\sigma})}^n \ (x \ : m \ T \ p_1 \ \dots \ p_n \ ) \implies x \right) \in \mathcal{B}.$ 214

► Coq command to declare a new mixin: 215

Elpi hb.mixin M T  $f_1 \ \ldots \ f_n$ . Record axioms := { ... }. Elpi hb.end. 1

Creates a module M with a record M.axioms, which depends on the mixins requires(M.axioms) = 216 provides<sup>\*</sup> ( $\{f_1, \ldots, f_n\}$ ), and registers this new record both as a mixin and a factory. It also 217 creates a abbreviation M.Axioms. 218

▶ Coq command to declare an instance: Elpi hb.instance  $X b_1 \dots b_k$ , synthesizes terms 219 corresponding to all the mixins that can be built from the  $b_i$ . Indeed if  $b_i : f_i T \ldots$ , then this 220 command creates elements of type  $provides^{\star}(\{f_1,\ldots,f_k\})$ . This command also generates 221 unification hints as described in Section 4. 222

 $_{223}$  **\triangleright Coq command** to declare a new factory and generate new builders:

```
Elpi hb.factory M T f_1 ... f_n.
1
       Record axioms := \{ \ldots \}.
2
       Variable (a : axioms _).
3
4
       Definition b_{n+1} : f_{n+1} T
5
                                      . . . := . . .
       Elpi hb.instance T b_{n+1}.
6
7
       Definition b_{n+k} : f_{n+k} T ... := ...
8
       Elpi hb.instance T b_{n+k}.
9
    Elpi hb.end.
10
```

Creates a module M with a record M.axioms, which depends on the mixins  $requires(M.axioms) = provides^*(\{f_1, \ldots, f_n\})$  and registers this new record as a factory. We then use the factory instances  $b_{n+1}, \ldots, b_{n+k}$  provided by the user and derive builders from them, so that provides(M.axioms) = provides^\*(\{f\_{n+1}, \ldots, f\_{n+k}\}).

It is thus necessary that requires<sup>\*</sup>  $(\{f_{n+1}, \ldots, f_{n+k}\}) \subseteq provides^* (\{f_1, \ldots, f_n\}).$ 

Note that the  $b_i$  are not builders since their return types are not necessarily mixins, but could be a factory. However, since all factories provide mixin through builders, we can obtain builders out of each  $b_i$  by function composition.

## $_{232}$ 3.2 $\mathcal{HB}$ classes and structures

▶ Definition 9 (C, class). A class  $c \in C$  is a Coq record with one parameter (T : Type). The type of each field is a mixin in  $\mathcal{M}$  applied to T and, if needed, any number of other fields:

1 Record c (T : Type) := {  $p_1 : m_1 T$ ; ...;  $p_i : m_i T p_{\sigma(i,1)} \dots p_{\sigma(i,n_i)}$ ; ...}

▶ Definition 10 (def, class definition). We call  $def(c) \in \mathscr{P}(\mathcal{M})$  the set of mixins mentioned in the fields of the class, i.e.  $\{m_1, \ldots, m_n\}$ . Given that class records are well typed in the empty context the set of mixin records is closed transitively. The implementation enforces that no two class records contains the same set of mixins (disregarding the order of the fields), i.e. def is injective.

▶ Programming invariant for def For all  $f \in \mathcal{F}$ :

<sup>241</sup> **1.**  $\exists c \in \mathcal{C}, \ def(c) = requires^{\star}(f) \cup provides^{\star}(f),$ 

242 **2.**  $\exists C \subseteq \mathcal{C}, \ def^{\star}(C) = requires^{\star}(f).$ 

<sup>243</sup> Classes could also be seen as factories.

▶ Proposition 11 ( $C \subseteq F$ ). forall  $m \in def(c)$  we have from $(c, m_i) = p_i$ , and it follows that requires $(c) = \emptyset$ , provides(c) = def(c).

However since classes are generated, their implementation may change, thus users should
not rely on constructors of classes. Hence the only way users may refer to a class is as an
argument of Elpi hb.mixin, Elpi hb.factory or Elpi hb.structure.

▶ Definition 12 (S Structure). A structure  $s \in S$  is a dependent pair: a Coq record where the value of the first field occurs in the type of the second. The first field is (sort : Type) and the second field is (class : c sort) for some  $c \in C$ . As a consequence structures are in bijection with classes.

**Coq command** to declare a class and structure: Elpi hb.structure M  $f_1 \dots f_n$  crafts a class M.class\_of  $\in C$  where  $def(c) = provides^*(\{f_1, \dots, f_n\})$  and the corresponding structure M.type  $\in S$ , together with unification hints as described in Section 4.

**Definition 13** ( $\leq \in C \times C$ , subclass).  $c1 \leq c2$  iff  $def(c2) \subseteq def(c1)$ 

#### 3.3 Automatic inference of mixins 257

Since mixins may change but factories stay the same,  $\mathcal{HB}$  commands must never rely on a 258 particular set of mixins as arguments, and factory arguments must never be given explicitly 259 by the user. As described in Sections 3.1 and 3.2,  $\mathcal{HB}$  commands take a list of factories as 260 arguments, which they expand into lists of mixins behind the scene. However factory types 261 and constructors have mixin arguments that must be inferred automatically when used. To 262 this end, the commands Elpi hb.mixin and Elpi hb.factory generate abbreviations for 263 the user to replace uses of constructors of factories. These commands first create a record 264  $f_{aux}$  with a constructor  $F_{aux}$  and then create abbreviations f and F that automatically 265 fill the mixin arguments of  $f_{aux}$  and  $F_{aux}$  respectively. See [17, Section 7] for a detailed 266 description of how to implement these abbreviations in Coq. 267

```
Record f_{aux} T (p:m T p_{\sigma})^n := F_{aux} \{ \dots \}.
1
```

```
Notation f \mathbf{T} := (f_{aux} \mathbf{T} \dots (* p_1 \dots p_n \text{ inferred when } T \text{ is known } *)).
Notation F \mathbf{T} x_1 \dots x_k := (F_{aux} \mathbf{T} \dots (* p_1 \dots p_n \text{ inferred when } T \text{ is known } *) x_1 \dots x_k).
Definition \mathbf{b} : f \mathbf{T} := F \mathbf{T} x_1 \dots x_n
2
3
4
```

#### 268

#### 4 The target language: Coq with Packed, flat, Classes

The language of packed classes were introduces in [13] and used directly to describe the 269 algebraic hierarchy of the Mathematical Components library. It is based on a disciplined use 270 of records and projections and on the possibility of extending the elaborator of Coq via the 271 declaration of Canonical Structures instances. In this section we describe the *flat* variant of 272 Packed Classes, the target language of  $\mathcal{HB}$ . 273

#### Describing structures with records and projections 4.1 274

We describe mathematical structures with three kinds of dependent records: mixins, classes, 275 and structures. As shown in section 2, a mixin gathers operators and axioms newly introduced 276 by a structure. As in [13, section 2.4][26, section 2], a class record is parametrized by the 277 carrier type (T : Type) and gathers all the operators and axioms of a structure by assembling 278 mixins, and a Structure type (a record) bundles a carrier and its class instance, as follows. 279

```
Module Monoid
1
   Record axioms (T : Type) : Type :=
2
     Class { Monoid_of_Type_mixin : Monoid_of_Type.axioms T; }.
3
   Structure type := Type := Pack { sort : Type; class : axioms sort; }.
4
   End Monoid
5
```

The Monoid module plays the role of a name space and forces us to write qualified names such 280 as Monoid.type; as a consequence we can reuse the same unqualified names for other structures, 281 i.e., class and structure record can always be named as axioms and type respectively. 282

Mixins and classes are internal definitions to structures; in contrast, Monoid.type is part 283 of the interface of the monoid structure. As seen in section 2, we declare Monoid.sort as 284 an implicit coercion and lift monoid operators and axioms from projections for the monoid 285 mixin to definitions and lemmas for Monoid.type as follows. 286

```
Coercion Monoid.sort : Monoid.type >-> Sortclass.
1
2
   Definition zero {T : Monoid.type} : T :=
3
      Monoid_of_Type.zero T (Monoid.Monoid_of_Type_mixin T (Monoid.class T)).
4
   Definition add {T : Monoid.type} : T \rightarrow T \rightarrow T :=
\mathbf{5}
      Monoid_of_Type.add T (Monoid_Monoid_of_Type_mixin T (Monoid.class T)).
6
   Lemma addrA \{T : Monoid.type\} : associative (@add T).
7
    (* Two monoid axioms `addOr` and `addrO` are omitted.
```

Next we define Abelian groups. Since the monoid structure is the bottom of this hierarchy
its class record Monoid.axioms consists just one mixin. In contrast the class record of Abelian
groups consists of two mixins where the second one depends on the former (since Abelian
groups inherit from monoids).

```
Module AbelianGroup.
Record axioms (T : Type) : Type := Class {
Monoid_of_Type_mixin : Monoid_of_Type.axioms T;
AbelianGroup_of_Monoid_mixin : AbelianGroup_of_Monoid.axioms T Monoid_of_Type_mixin; }.
Structure type : Type := Pack { sort : Type; class : axioms sort }.
End AbelianGroup.
```

As in the monoid structure, we declare AbelianGroup.sort as an implicit coercion and lift additive inverse opp and Abelian group axioms. Since Abelian groups inherit from monoids, we also declare an implicit coercion from Abelian groups to monoids. A coercion between structures can be defined in two steps: first a coercion between the class record of the superclass to the class record of the subclass (line 2); and a coercion between structure records (line 4) relying on the first one.

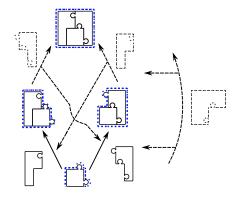
```
1 Coercion AbelianGroup.sort : AbelianGroup.type >-> Sortclass.
2 Coercion AbelianGroup_class_to_Monoid_class (T : Type) (c : AbelianGroup.axioms T) :
3 Monoid.axioms T := Monoid.Class T (AbelianGroup.Monoid_of_Type_mixin T c).
4 Coercion AbelianGroup_to_Monoid (T : AbelianGroup.type) : Monoid.type :=
5 Monoid.Pack (AbelianGroup.sort T) (AbelianGroup.class T).
6
7 Definition opp {T : AbelianGroup.type} : T -> T := ... .
8 (* Two Abelian group axioms `addrC` and `addNr` are omitted. *)
```

Generally, a coercion from a structure A to another structure B can (and should) have the following form, thanks to the corresponding coercion between classes A\_class\_to\_B\_class.

## **4.2 Multiple inheritance**

In order to introduce multiple inheritance, we extend the hierarchy described in section 2.2
 with the structure of semiringsas depicted in figure 2. Semirings introduce the binary
 multiplication operator mul and its identity element one.

```
Elpi hb.mixin SemiRing_of_Monoid A Monoid.axioms.
1
       Record axioms := {
2
         one : A;
з
         mul : A \rightarrow A \rightarrow A;
4
5
         (*
             7 axioms are omitted. *)
      }.
6
    Elpi hb.end.
7
8
9
    Elpi hb.factory Ring_of_AbelianGroup A
         AbelianGroup.axioms
10
       Record axioms := {
11
            2 operators and 5 axioms are omitted. *)
12
         (*
       }.
13
14
    Elpi hb.end.
15
```



Since semirings and Abelian groups do not inherit from each other, the definition of semirings and Abelian groups are quite similar:

**Figure 2** V4 introduces multiple inheritance. For brevity we omit the factories/builders for the upper arrows.

```
Module SemiRing.
Record axioms (T : Type) : Type := Class {
Monoid_of_Type_mixin : Monoid_of_Type.axioms T;
SemiRing_of_Monoid_mixin : SemiRing_of_Monoid.axioms T Monoid_of_Type_mixin; }.
Structure type : Type := Pack { sort : Type; class : axioms sort; }.
End SemiRing.
```

We define implicit coercions from the semiring structure to the carrier and the monoid structure, and we lift semiring operators and axioms as follows:

```
1 Coercion SemiRing.sort : SemiRing.type >-> Sortclass.
2 Coercion SemiRing_to_Monoid : SemiRing.type >-> Monoid.type.
3
4 Definition one {T : SemiRing.type} : T := ... .
5 Definition mul {T : SemiRing.type} : T -> T -> T := ... .
6 (* 7 semiring axioms are omitted. *)
```

The class record is defined by gathering the monoid, Abelian group, and semiring mixins. Since the rings inherit from monoids, semirings, and Abelian groups, we define implicit coercions from the ring structure to those three structures.

```
Module Ring.
1
    Record axioms (T : Type) : Type := Class {
2
      Monoid_of_Type_mixin : Monoid_of_Type.axioms T;
3
      SemiRing_of_Monoid_mixin : SemiRing_of_Monoid.axioms T Monoid_of_Type_mixin;
4
      AbelianGroup_of_Monoid_mixin : AbelianGroup_of_Monoid.axioms T Monoid_of_Type_mixin; }.
5
    Structure type := Pack { sort : Type; class : axioms sort; }.
6
    End Ring.
7
8
    Coercion Ring.sort : Ring.type >-> Sortclass.
9
    Coercion Ring_to_Monoid : Ring.type >-> Monoid.type.
10
    Coercion Ring_to_SemiRing : Ring.type >-> SemiRing.type.
11
12
    Coercion Ring_to_AbelianGroup : Ring.type >-> AbelianGroup.type.
```

#### **4.3** Linking structures and instances via Canonical Structures

The mechanism of Canonical Structures [17, 25] lets the user extend the elaborator of Coq. This software component takes in input a term as written by the user and has to infer all the missing piece of information that is necessary in order to make the term well typed.

A first example of elaboration that requires canonical structures is 0 + 1. After removing all syntactic facilities, the underlying Coq term is (add \_ (zero \_)) (one \_) where \_ stands for an implicit piece of information to be inferred and the constants add and zero come from the monoid structure while one comes from semirings. When the term is type checked each \_ is replaced by a unification variable written  $?_v$ . Respectively, the head and the argument of the top application can be typed as follows:

where  $?_{M}$ : Monoid.type and  $?_{SR}$ : SemiRing.type. In order to type check the applica-322 tion Coq has to unify Monoid.sort ?M with SemiRing.sort ?SR, which is not trivial: it 323 amounts at finding a structure that is both a monoid and a semiring, possibly the smal-324 lest one [26, Sect. 4]. This piece of information can be inferred from the hierarchy and 325 its inheritance relation (Definition 13) and we can tell Coq to exploit it by declaring 326 SemiRing\_to\_Monoid : SemiRing.type -> Monoid.type as canonical. With that hint Coq will 327 pick ?<sub>M</sub> to be SemiRing\_to\_Monoid ?<sub>SR</sub> as the canonical solution for this unification problem. 328 In general, all the coercions between structures must be declared as canonical. 329

Another relevant example of elaboration problem is -1, which hides the term (opp \_) (one \_). Here opp and one are respectively from Abelian groups and semirings, which do not inherit

#### 23:12 Hierarchy Builder

each other but whose smallest common substructure is rings; thus we have to extend the

unifier to solve a unification problem AbelianGroup.sort  $?_{AbG}$  = SemiRing.sort  $?_{SR}$  by instanti-

 $ating ?_{\texttt{AbG}} and ?_{\texttt{SR}} with \texttt{Ring\_to\_AbelianGroup} ?_{\texttt{R}} and \texttt{Ring\_to\_SemiRing} ?_{\texttt{R}} respectively where$ 

 $_{335}$  ?<sub>R</sub> is a fresh unification variable of type Ring.type. This hint can be given as follows:

```
    Canonical AbelianGroup_to_SemiRing (T : Ring.type) :=
    SemiRing.Pack (AbelianGroup.sort (Ring_to_AbelianGroup T)) (Ring.class T)).
```

Similarly, one can apply an algebraic theory to an instance (an example) of that structure, e.g.,  $2 \times 3$  where 2 and 3 have type  $\mathbb{Z}$ . The same mechanism of canonical structures let us extend the unifier to solve SemiRing.type ? =  $\mathbb{Z}$ .

## **5** The implementation in Coq-Elpi

The implementation is based on the Elpi extension language for Coq. In this section we introduce the features of the programming language that came in handy in the development of  $\mathcal{HB}$  and comment a few code snippets.

Coq-Elpi [28] is a Coq plugin embedding Elpi and providing an extensive, high level, API to access and script the Coq system at the vernacular level. This API lives in the coq namespace and lets one easily declare records, coercions, canonical structures, modules, implicit arguments, etc. The most basic Coq data type exposed to Elpi is the one of references to global declarations:

```
1 kind gref type.  % The data type of references to global terms
2 type indt inductive -> gref. % eg: Coq.Init.Datatypes.nat
3 type indc constructor -> gref. % eg: Coq.Init.Datatypes.0
4 type const constant -> gref. % eg: Coq.Init.Peano.plus
```

The arguments of the three constructors are opaque to Elpi, that can only use values of these types via dedicated APIs. For example the API for declaring an inductive type will generate a value of type inductive that is printed as, for example, «nat».

Elpi [11] is a dialect of  $\lambda$ Prolog [19], an higher order logic programming language that makes it easy to manipulate abstract syntax tree with binders. Coq-Elpi takes full advantage of this capability by representing Coq terms in Higher Order Abstract Syntax [20] style, reusing the binder of the programming language in order to represent Coq's ones. Here is an excerpt of the data type of Coq terms:

```
      1
      kind term type.
      % The data type of Coq terms

      2
      type global gref -> term.
      % eg: nat, 0, S, plus, ...

      3
      type fun term -> (term -> term) -> term.
      % eg: fun x : t => b(x)

      4
      type app list term -> term.
      % eg: app [hd/args]

      5
      ... % all other term constructors are omitted for brevity
```

Note that the fun constructor holds a  $\lambda$ Prolog function. In this syntax the Coq term (fun x : nat => x x) becomes (fun (global (indt «nat»)) x\ app[x, x]) where x\ binds x in the body of the function. Substitution of a bound variable for a term can be computed by applying a term (of function type) to an argument.

Data types with binders are also used as input to high level APIs that build terms behind the scenes. For example a Coq record is just an inductive type and the API to declare one must allow the type of a field to depend on the fields that comes before it. Note that the field constructor takes a coercion flag, the name of the field, its type and binds a term in the remaining record declaration.

```
kind indt-decl type.
                                      % The type of an inductive type declaration
1
                    string -> term -> string -> record-decl -> indt-decl.
   type record
2
   type field
                    bool -> string -> term -> (term -> record-decl) -> record-decl.
3
   type end-record record-decl.
4
    ... % constructors for non-record inductive types are omitted for brevity
5
   external pred coq.env.add-indt i:indt-decl, o:inductive.
7
   external pred coq.CS.canonical-projections i: inductive, o:list (option constant).
8
```

The pred keyword documents types and modes (input or output) of the arguments of a predicate, while external signals that the predicate is a builtin (in other words it is implemented in OCaml rather than  $\lambda$ Prolog).

We comment these two builtin predicates and the **indt-decl** type while looking at the code of **declare-structure** that is in charge of scripting the following Coq code:

1 Structure type := Type := Pack { sort : Type; class : axioms sort }.

The following Elpi code builds the declaration, type checks it, adds it to the Coq environment and finally returns the projections for the sort and the class fields.

```
pred declare-structure i:gref, o:term, o:term, o:term.
1
2
    declare-structure ClassName Structure SortProjection ClassProjection :- std.do! [
3
      StructureDeclaration =
4
        record "type" {{ Type }} "Pack" (
\mathbf{5}
          field tt "sort" {{ Type }} s\
6
          field ff "class" (app [global ClassName, s]) _\
7
8
        end-record),
      coq.typecheck-indt-decl StructureDeclaration,
9
      coq.env.add-indt StructureDeclaration StructureName,
10
      coq.CS.canonical-projections StructureName [some SortP, some ClassP],
11
      Structure = global (indt StructureName),
12
      SortProjection = global (const SortP)
13
      ClassProjection = global (const ClassP),
14
    1.
15
```

Note that the binder s\ at line 6 lets one mention the first field in the type of the second. The syntax {{ Type }} is a quotation: it lets one use the syntax of Coq to write an Elpi expression of type term. The API coq.CS.canonical-projections lets us find the projections automatically generated by Coq for a given record. The last detail worth mentioning is that this program makes no use of backtraking: the std.do! combinator signals that.

In the simple case of the structure record, the number of fields, and hence the number of 377 binders, is fixed. On the contrary the class record has one field per mixin and each of them 378 can depend on the previous ones. In order to synthesize terms with binders in an inductive 379 fashion (using a recursive predicate)  $\lambda$ Prolog lets one postulate fresh nominal constants using 380 the pi operator and attach to the nominal some knowledge in the form of a clause via the => 381 operator. This process is called binder mobility: the binder is moved from the data (that we 382 are building) to the program (the context of the current computation). This feature is key 383 to the following code that synthesizes the declaration of the fields of the class record. 384

```
pred synthesize-fields.field-for-mixin i:mixinname, o:term.
1
   pred synthesize-fields i:list mixinname, i:term, o:record-decl.
2
3
   synthesize-fields []
                          Decl :- Decl = end-record.
4
   synthesize-fields [M|ML] T Decl :- std.do! [
5
     get-mixin-modname M ModName, Name is ModName ^ "_mixin",
6
7
     dep1 M Deps,
     std.map Deps synthesize-fields.field-for-mixin Args,
8
9
     Type = app[ global M, T | Args ],
```

```
Decl = (field ff Name Type f\ Fields f),
pi m\
synthesize-fields.field-for-mixin M m =>
synthesize-fields ML T (Fields m)
].
```

The first predicate synthesize-fields.field-for-mixin is used to link a mixin to a nominal that corresponds to the record field for that mixin. It has no clauses in the base program but some clauses are added dynamically by synthesize-fields.

The second predicate proceeds by recursion on the (topologically sorted) list of mixins, and terminates when the list is empty. If the list contains a mixin M then it crafts a Name for it (line 6), fetches its dependencies (line 7) and finds the (previously declared) record fields holding these mixins (line 8). The (std.map L1 P L2) predicate relates the two lists L1 and L2 point wise using the predicate P.

Line 9 builds the type of the field: the mixin name applied to the type (sort) and all its dependencies. Note that the Fields variable, representing the declaration of the next fields, is under the binder for f (the current field). In order to make the recursive call under that binder (line 13) and recursively process ML we postulate a nominal m (line 11) that is a term satisfying any future dependency on the current mixin (line 12) and we replace f by m in Fields by writing (Fields m).

## 399 6 Related work

The most closely related work is the one about Packed Classes [13] on which we build. The 400 main differences are that  $\mathcal{HB}$  is a higher level language that is compiled down to (flat) 401 Packed Classes. The systematic use of factories makes the user interface of a hierarchy stable 402 under the insertion of structures, a property that Packed Classes lacks. Finally many of the 403 intricacies of Packed Classes are hidden to the user by the compilation step, in particular 404 creating all the necessary coercions and canonical structure declarations, especially in the case 405 of diamonds or when merging several libraries, which used to cause the need for a posteriori 406 validation of a hierarchy design [26]. It also opens the way to automatically detect and solve 407 problems tied to non judgmental commutative diagrams when forgetting structure [1]. 408

In [7] Carette and O'Connor describe the language of Theory Presentation Combinators 409 that can be used to describe a hierarchy of algebraic structures. They focus on the categorical 410 semantics of the language that is built upon the category of context. They do not describe 411 any actual compilation to the language of a mainstream interactive prover, indeed they claim 412 their language to be mostly type theory independent. We know they considered targeting 413 type theory and the language of unification hints [4] (a super set of the one of Canonical 414 Structures), but we could not find any written trace of that. Language wise they provides 415 keywords such as **combine** and **over** to share (reuse) a property when defining a new structure. 416 For example in order to avoid restating the commutativity property when defining Abelian 417 groups they combine a commutative monoid and a group forcing the subjacent monoid 418 to coincide: CommutativeGroup := combine CommutativeMonoid , Group over Monoid. 419 In our language  $\mathcal{HB}$  the same role is played by *mixins*. A mixin lets one write once and for 420 all a property and abstract it over types and operations so that it can be reused in all the 421 structures that need it. One operation  $\mathcal{HB}$  allows for but that does not seem to be possible 422 in the setting of Presentation Combinators is the one of replacing an axioms with a lemma 423 and vice versa. As shown in subsection 2.1  $\mathcal{HB}$  supports that. 424

The MMT system [22] provides a framework to describe formal languages in a logical framework, providing good support for binders and notations. It also provides an expressive

ations among them in the form of functors

module system to organize theories and express relations among them in the form of functors.
At the time of writing it provides limited support for elaborating user input taking systematic
advantage of the contents of the theories. The elaborator can be extended by the user writing
Scala code, and in principle use the contents of the libraries to make sense of an incomplete
expressions, but no higher level language or mechanism is provided.

The library of the Mizar system features a hierarchy of algebraic structures [15]. In spite 432 of lacking dependent types, Mizar provides the concept of attributed types and adjectives 433 that can be used to describe the signature of structures as one would do with a dependently 434 typed record and their properties as one would define a conjunctive predicate. The Mizar 435 language also provides the notion of cluster that is used to link structures: by showing that 436 property P implies property Q one can inform automation that structures characterized by 437 P are instances of structures characterized by Q. The foundational theory of Mizar features 438 an extensional notion of equality that makes it easy to share the signature or the properties 439 of structures by just requiring a proof of their equivalence that is in turn used by automation 440 to treat equivalent structures as equal. 441

The concepts of factory and builder presented here is akin to the AbstractFactory and Builder pattern from "the Gang Of Four" design patterns [12] in the sense that factories are used to build an arbitrary number of objects (here mixin instances).

## 445 **7** Conclusion

In this paper we design and implement  $\mathcal{HB}$ , a high level language to describe hierarchies of 446 algebraic structures. The implementation of  $\mathcal{HB}$  is based on the Elpi extension language for 447 the Coq system and is available at https://github.com/math-comp/hierarchy-builder. 448 The implementation amounts to approximately a thousand lines of (commented) Elpi code 449 and tree hundred lines of Coq vernacular. It took less than one month to implement  $\mathcal{HB}$ 450 while it took several years of attempts and fruitful discussions with the other developers of 451 the Mathematical Components library to design it, as well as Coq users and developers and 452 members of Dagstuhl seminar 18341. In particular, discussions with Georges Gonthier, Assia 453 Mahboubi and Florent Hivert were instrumental in coining the concepts formalized here. 454

The *HB* language is only loosely tied to Coq or even Type Theory. We believe it could be adopted with no major change to other tools. Indeed the properties and invariants that link factories, mixins and classes are key to rule out meaningless or ambiguous sentences and are not specific to our logic setting. Moreover most logics feature packing construction similar to records.

The compilation scheme we present in section 4 is tied to dependent records, that are 460 available in Coq but also in other provers based on Type Theory such a Matita [3] and 461 Lean [10]. We chose the flat variant of Packed Classes as the target for  $\mathcal{HB}$  because the 462 Mathematical Components library uses Packed Classes as well: As of today Packed Classes 463 offer the best compromise between flexibility and performance [17, Section 8] in Coq. Of 464 course one could imagine a future were other approaches such as telescopes [21] or unbundled 465 classes [27] would offer equal or better performances in Coq, or in another system. It is a 466 virtue of our work to provide a user language that is separate from the implementation one. 467 We believe it would take a minor coding effort to retarget  $\mathcal{HB}$  to another bundling approach. 468

We leave to future work extending  $\mathcal{HB}$  to support structures parametrized by structures such as the one of module over a ring. We also leave to future work the automatic synthesis of the notion of morphism between structures of the hierarchy.

#### 472 — References

- Reynald Affeldt, Cyril Cohen, Marie Kerjean, Assia Mahboubi, Damien Rouhling, and 1 473 Kazuhiko Sakaguchi. Formalizing functional analysis structures in dependent type theory. 474 working paper or preprint, January 2020. URL: https://hal.inria.fr/hal-02463336. 475 Reynald Affeldt, David Nowak, and Takafumi Saikawa. A hierarchy of monadic effects for 2 476 program verification using equational reasoning. In Mathematics of Program Construction -477 13th International Conference, MPC 2019, Porto, Portugal, October 7-9, 2019, Proceedings, 478 pages 226-254, 2019. URL: https://doi.org/10.1007/978-3-030-33636-3\_9, doi:10.1007/ 479 978-3-030-33636-3\\_9. 480 Andrea Asperti, Wilmer Ricciotti, Claudio Sacerdoti Coen, and Enrico Tassi. The mat-3 481 ita interactive theorem prover. In Automated Deduction - CADE-23 - 23rd Interna-182 tional Conference on Automated Deduction, Wroclaw, Poland, July 31 - August 5, 2011. 483 Proceedings, pages 64-69, 2011. URL: https://doi.org/10.1007/978-3-642-22438-6\_7, 484 doi:10.1007/978-3-642-22438-6\\_7. 485 4 Andrea Asperti, Wilmer Ricciotti, Claudio Sacerdoti Coen, and Enrico Tassi. Hints in 486 unification. In Stefan Berghofer, Tobias Nipkow, Christian Urban, and Makarius Wenzel, 487 editors, Theorem Proving in Higher Order Logics, pages 84–98, Berlin, Heidelberg, 2009. 188 Springer Berlin Heidelberg. 489 5 Gerhard Betsch. On the beginnings and development of near-ring theory. In Near-rings and 490 near-fields. Proceedings of the conference held in Fredericton, New Brunswick, July 18-24, 491 1993, pages 1–11. Mathematics and its Applications, 336. Kluwer Academic Publishers Group, 492 Dordrecht, 1995. 493 6 Sylvie Boldo, Catherine Lelay, and Guillaume Melquiond. Coquelicot: A user-friendly library 494 of real analysis for Coq. Mathematics in Computer Science, 9(1):41-62, 2015. URL: https: 495 //doi.org/10.1007/s11786-014-0181-1, doi:10.1007/s11786-014-0181-1. 496 7 Jacques Carette and Russell O'Connor. Theory presentation combinators. In Johan Jeuring, 497 John A. Campbell, Jacques Carette, Gabriel Dos Reis, Petr Sojka, Makarius Wenzel, and 498 Volker Sorge, editors, Intelligent Computer Mathematics, pages 202–215, Berlin, Heidelberg, 499 2012. Springer Berlin Heidelberg. 500 Cyril Cohen. Formalized algebraic numbers: construction and first-order theory. PhD 8 501 thesis, Ecole Polytechnique X, 2012. URL: https://pastel.archives-ouvertes.fr/ 502 pastel-00780446. 503 9 The Coq Development Team. The Coq Proof Assistant Reference Manual, version 8.11, 504 October 2020. URL: http://coq.inria.fr. 505 Leonardo Mendonça de Moura, Soonho Kong, Jeremy Avigad, Floris van Doorn, and Jakob von 10 506 Raumer. The lean theorem prover (system description). In Automated Deduction - CADE-25 507 - 25th International Conference on Automated Deduction, Berlin, Germany, August 1-7, 2015, 508 Proceedings, pages 378-388, 2015. URL: https://doi.org/10.1007/978-3-319-21401-6\_26, 509 doi:10.1007/978-3-319-21401-6\\_26. 510 Cvetan Dunchev, Ferruccio Guidi, Claudio Sacerdoti Coen, and Enrico Tassi. ELPI: fast, 11 511 embeddable,  $\lambda$ Prolog interpreter. In Logic for Programming, Artificial Intelligence, and 512 Reasoning - 20th International Conference, LPAR-20 2015, Suva, Fiji, November 24-28, 2015, 513 Proceedings, pages 460-468, 2015. URL: https://doi.org/10.1007/978-3-662-48899-7\_32, 514 doi:10.1007/978-3-662-48899-7\\_32. 515 Erich Gamma. Design patterns: elements of reusable object-oriented software. Pearson 12 516 Education India, 1995. 517 13 François Garillot, Georges Gonthier, Assia Mahboubi, and Laurence Rideau. Packaging 518 mathematical structures. In Theorem Proving in Higher Order Logics, 22nd International 519 Conference, TPHOLs 2009, Munich, Germany, August 17-20, 2009. Proceedings, pages 520 327-342, 2009. URL: https://doi.org/10.1007/978-3-642-03359-9\_23, doi:10.1007/ 521
- <sup>522</sup> 978-3-642-03359-9\\_23.

Georges Gonthier, Andrea Asperti, Jeremy Avigad, Yves Bertot, Cyril Cohen, François Garillot,
 Stéphane Le Roux, Assia Mahboubi, Russell O'Connor, Sidi Ould Biha, Ioana Pasca, Laurence

Rideau, Alexey Solovyev, Enrico Tassi, and Laurent Théry. A machine-checked proof of the
odd order theorem. In *Interactive Theorem Proving - 4th International Conference, ITP*2013, Rennes, France, July 22-26, 2013. Proceedings, pages 163–179, 2013. URL: https:

<sup>528</sup> //doi.org/10.1007/978-3-642-39634-2\_14, doi:10.1007/978-3-642-39634-2\\_14.

- Adam Grabowski, Artur Korniłowicz, and Christoph Schwarzweller. On algebraic hierarchies
   in mathematical repository of Mizar. In 2016 Federated Conference on Computer Science and
   Information Systems (FedCSIS), pages 363–371, Sep. 2016.
- Johannes Hölzl, Fabian Immler, and Brian Huffman. Type classes and filters for mathematical analysis in Isabelle/HOL. In Interactive Theorem Proving 4th International Conference, ITP 2013, Rennes, France, July 22-26, 2013. Proceedings, pages 279-294.
   Springer, 2013. URL: https://doi.org/10.1007/978-3-642-39634-2\_21, doi:10.1007/ 978-3-642-39634-2\\_21.
- Assia Mahboubi and Enrico Tassi. Canonical structures for the working coq user. In Interactive Theorem Proving - 4th International Conference, ITP 2013, Rennes, France, July 22-26, 2013.
   Proceedings, pages 19–34, 2013. URL: https://doi.org/10.1007/978-3-642-39634-2\_5, doi:10.1007/978-3-642-39634-2\\_5.
- The mathlib Community. The Lean mathematical library. In Proceedings of the 9th ACM
   SIGPLAN International Conference on Certified Programs and Proofs, CPP 2020, pages
   367—381, New York, NY, USA, 2020. Association for Computing Machinery. URL: https:
   //doi.org/10.1145/3372885.3373824, doi:10.1145/3372885.3373824.
- <sup>545</sup> 19 Dale Miller and Gopalan Nadathur. *Programming with Higher-Order Logic*. Cambridge
   <sup>546</sup> University Press, New York, NY, USA, 1st edition, 2012.
- Frank Pfenning and Conal Elliott. Higher-order abstract syntax. In Proceedings of the ACM
   SIGPLAN 1988 Conference on Programming Language Design and Implementation, PLDI
   '88, page 199–208, New York, NY, USA, 1988. Association for Computing Machinery. URL:
   https://doi.org/10.1145/53990.54010, doi:10.1145/53990.54010.
- Robert Pollack. Dependently typed records in type theory. Formal Aspects of Computing, 13:386–402, 2002. doi:10.1007/s001650200018.
- Florian Rabe and Michael Kohlhase. A scalable module system. Information and Computation, 230:1-54, 2013. URL: http://www.sciencedirect.com/science/article/pii/
   S0890540113000631, doi:https://doi.org/10.1016/j.ic.2013.06.001.
- Damien Rouhling. Formalisation Tools for Classical Analysis A Case Study in Control Theory.
   PhD thesis, Université Côte d'Azur, 2019. URL: https://hal.inria.fr/tel-02333396.
- Amokrane Saïbi. Typing algorithm in type theory with inheritance. In 24th ACM SIGPLAN-SIGACT Symposium on Principles of Programming Languages (POPL 1997), Paris, France, 15–17 January 1997, pages 292–301. ACM, 1997.
- Amokrane Saïbi. Outils Génériques de Modélisation et de Démonstration pour la Formalisation
   des Mathématiques en Théorie des Types. Application à la Théorie des Catégories. (Formalization of Mathematics in Type Theory. Generic tools of Modelisation and Demonstration.
   Application to Category Theory). PhD thesis, Pierre and Marie Curie University, Paris, France,
   1999. URL: https://tel.archives-ouvertes.fr/tel-00523810.
- 566 26 Kazuhiko Sakaguchi. Validating mathematical structures, 2020. arXiv:2002.00620.
- Bas Spitters and Eelis van der Weegen. Type classes for mathematics in type theory. Mathemat *ical Structures in Computer Science*, 21(4):795–825, 2011. doi:10.1017/S0960129511000119.
- Enrico Tassi. Coq-Elpi, Coq plugin embedding Elpi. https://github.com/LPCIC/coq-elpi,
   2020.

```
571 A Coq reference
```

```
Section OperationProperties.
1
    Variable T : Type.
2
3
    Variable e : T.
    Variable inv : T \rightarrow T.
 4
    Variable op : T \rightarrow T \rightarrow T.
 5
    Variable add : T \rightarrow T \rightarrow T.
6
    Definition left_id := forall x, op e x = x.
8
    Definition right_id := forall x, op x e = x.
9
10
   Definition left_inverse := forall x, op (inv x) x = e.
11
12
    Definition commutative := forall x y, op x y = op y x.
^{13}
    Definition associative := forall x y z, op x (op y z) = op (op x y) z.
14
15
    Definition left_distributive := forall x y z, op (add x y) z = add (op x z) (op y z).
16
    Definition right_distributive := forall x y z, op x (add y z) = add (op x y) (op x z).
17
```

# 572 **B Proof of addrC**

```
Lemma addrC \{R \ : \ Ring.type\} : commutative (@add R).
1
\mathbf{2}
    Proof.
    have innerC (a b : R) : (a + b) + (a + b) = (a + a) + (b + b).
3
      by rewrite -[a+b]mul1r -mulrDl mulrDr !mulrDl !mul1r.
4
\mathbf{5}
    have addKl (a b c : R) : a + b = a + c \rightarrow b = c.
     apply: can_inj (add a) (add (-a))
6
      by move=> x; rewrite addrA addNr addOr.
\overline{7}
8
    have addKr (a b c : R) : b + a = c + a \rightarrow b = c.
     apply: can_inj (add ^~ a) (add ^~ (-a))
9
                                                          - - .
      by move=> x; rewrite /= -addrA addrN addrO.
10
    move=> x y; apply: addKl (x) _ _ ; apply: addKr (y) _ _ . by rewrite -!addrA [in RHS] addrA innerC !addrA.
11
12
    Qed.
13
```