







## **Next Generation of Collaborative Robots**



## French-Japanese Conference

26 February 2014 Embassy of France in Japan, Tokyo



## Vision based Control of multi-arms systems

Authors P. Martinet, A. Abou Moughlbay, P. Long, W. Khalil

**Ecole Centrale de Nantes** Researcher at IRCCvN Nantes

Philippe.Martinet@irccyn.ec-nantes.fr http://www.irccyn.ec-nantes.fr/~martinet









Philippe Martinet

NGCR2014 Tokyo, Japan February 26th, 2014 **Vision-based control of** multi arms systems











INS2I **INSB** 











Philippe Martinet

NGCR2014 Tokyo, Japan February 26th, 2014





# Content

# **✓IRCCyN**

- **✓ Robotics Team**
- **✓** Presentation
- **✓EMARO**





Philippe Martinet

NGCR2014 Tokyo, Japan February 26th, 2014 Vision-based control of multi arms systems









INSB





The IRCCyN, «Institut de Recherche en Communications et Cybernétique de Nantes » is a Joint Research Unit, UMR CNRS 6597 (UMR, stands for «Unité Mixte de Recherche») which has been recognized and granted by the CNRS (Centre National de la Recherche Scientifique) for 45 years.

IRCCyN kept its A+ notation from the AERES (national agency).

The local administrations of IRCCyN are: « Ecole Centrale de Nantes », «Université de Nantes» and «Ecole des Mines de Nantes», all members of the PRES L'UNAM (« Pôle de Recherche et d'Enseignement Supérieur Nantes, Angers, Le Mans »).









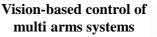
























The institute presently gathers more than 260 members: about 100 permanent researchers, 17 permanent administrative and technical staff, more than 100 PhD students, between 5 and 10 Post-Docs, and about 35 researchers or engineers with temporary contracts.

Thanks to various supports, several positions are also regularly opened for welcoming visiting professors, researchers, and students.

IRCCyN is installed, with offices and technical platforms, on several campus of the city of Nantes, in close connection with the three local higher education and research institutions. The main building is hosted by Ecole Centrale de Nantes, with offices for about 160 persons, a large laboratory for experiments, an auditorium and several meeting rooms.















NGCR2014 Tokyo, Japar February 26th, 2014 Vision-based control of multi arms systems









INSB



The research performed in IRCCyN is not only of fundamental type with main objective to create new knowledge; indeed the institute also keeps a deep involvement in technological issues: methods and tools are, and have been for years, developed to bring solutions to practical problems raised by industrial or social entities. This nicely covers both "top down" and "bottom up" processes, and offers opportunities for real applications of academic works and for the emergence of hard technical issues which open new and challenging research directions.

The scientific production in those various fields finds its expression in books, journals, and international conferences, as well as in patents, or software licences. In 2009, IRCCyN got the national price "Trophées de l'Innovation" given by INPI (National Institute for Industrial Property). Some researchers also contributed to the creation of several Start-ups.



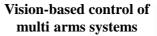




















INS2I INSR



The scientific domains which are tackled within our 11 research teams cover a rather wide thematic spectrum, including:

- control of complex systems
- signal and image processing
- video communication and handwriting recognition
- robotics and mechanical systems with joints
- computer aided mechanical design
- customer driven design
- modelling and optimisation of production processes
- virtual engineering for the improvement of industrial performance
- real time systems
- modelling and checking for embedded systems
- bio-informatics
- logistics and production systems
- discrete events and hybrid systems
- cognitive psychology and ergonomics.



Philippe Martinet NGCR2014 Tokyo, Japan February 26th, 2014

Vision-based control of multi arms systems









INS2I INSB



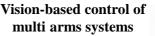
IRCCyN has got a longstanding tradition for industrial partnerships. Contracts are presently active with: AEROFORME, AIRBUS, AKER YARDS, AYRTON, BESNE, CEA, CGE, COURANT, DASSAULT, EDF, FAMAT, FRANCE TELECOM, HALGAND, JALLAIS, KEOSYS, MNM, PSA, RENAULT, SIREHNA, SITIA, SNCF, SYSTEM+, TDF, THALES, THOMSON, TMG, VITEC, ...

Through most of its research teams, IRCCyN is member of several European Consortia and Networks, as well as national projects regularly selected and granted by ANR ("Agence Nationale pour la Recherche"). The institute is also involved, as an academic partner, in 10 French "Pôles de Compétitivité" (among which «Solutions Communicantes Sécurisées», «System@tic Paris Région», «Images & Réseaux», «Mov'eo», «iDforCAR», and «EMC2».

IRCCyN is involved in national highly competitive projects among which: ROBOTEX (Platform for Excellence in Robotics) and IRT Jules Verne (Technological Research Institute)



















IRCCyN is also engaged in a large number of international bilateral cooperation actions, in particular with Mexico, Czech Republic, China, Korea, Poland, Italy, South Africa, Malaysia, Unites States of America, Russia, Spain, ...

Finally, as concerns research training, IRCCyN welcomes an important number of Master and PhD students, most of them registered locally in the partner institutions, university or engineering schools. IRCCyN plays a key role in three doctoral schools, two in Nantes: STIM in Information Technologies ("Sciences et Technologies de l'Information et de Mathématique", and SPIGA in Mechanical Sciences ("Sciences pour l'Ingénieur, Géosciences, Architecture »", and one in Rennes: SHS in Human and Social Sciences ("Sciences Humaines et Sociales").

http://www.irccyn.ec-nantes.fr







Philippe

Tokyo, Japan

Vision-based control of multi arms systems





# Content


- **✓IRCCyN**
- **✓ Robotics Team**
- **✓** Presentation
- **✓EMARO**




























# ROBOTICS research team

Leader: Philippe Wenger



IRCCYN - CNRS/ECN

http://www.irccyn.ec-nantes.fr

February 2014 Philippe Martinet



















Philippe Martinet

NGCR2014 Tokyo, Japan February 26th, 2014

Vision-based control of multi arms systems





# Robotics Team at IRCCYN

## Head: P. Wenger (52 members)

3DR, 2CR, 7PR, 6MCF, 1IR, 27 PhD, 6IR, 1 Ater

- Y. Aoustin, MC (HDR) Nantes University
- V. Arakelyan, PR INSA Rennes
- F. Boyer, PR EMN
- S. Briot, CR CNRS
- · J-C. Cadiou . PR Nantes University
- · S. Caro, CR CNRS
- · D. Chablat, DR CNRS
- · C. Chevallereau, DR CNRS
- · A. Chriette, MC ECN
- · M. Gautier, PR Nantes University
- · W. Khalil, PR ECN
- · P. Lemoine, IR ECN
- G. Levey, MC EMN
- P. Martinet, PR ECN
- · A. Pashkevich, PR EMN M. Porez, MC EMN
- P-P. Robet, MC IUT St Nazaire
- S. Sakka, MC Poitiers University
- · P. Wenger, DR CNRS






Tokyo, Japan February 26th, 2014







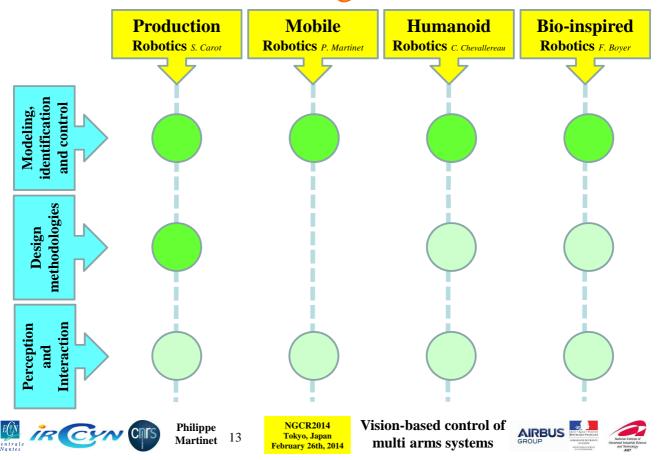




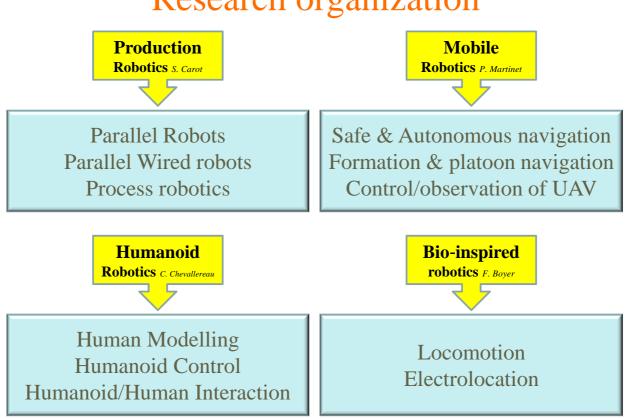




# Research organization



# Research organization













# Content

- **✓IRCCyN**
- ✓ Robotics Team
- **Presentation**
- **✓EMARO**







Tokyo, Japan February 26th, 2014 Vision-based control of multi arms systems













## **Next Generation of Collaborative Robots**



## French-Japanese Conference

26 February 2014 Embassy of France in Japan, Tokyo



# Vision based Control of multi-arms systems

Authors P. Martinet, A. Abou Moughlbay, P. Long, W. Khalil

**Ecole Centrale de Nantes** Researcher at IRCCvN Nantes

Philippe.Martinet@irccyn.ec-nantes.fr http://www.irccyn.ec-nantes.fr/~martinet







Philippe Martinet







## Vision based Control of multi-arms systems

Authors P. Martinet, A. Abou Moughlbay, P. Long, W. Khalil

# **Content of presentation**

## Introduction

## **Theoretical concepts**

# Some applications

## **Conclusion**



Philippe
Mortingt 1

NGCR2014 Tokyo, Japan February 26th, 2014 Vision-based control of multi arms systems





Introduction

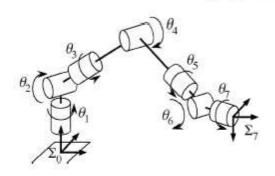
Theoretical concepts

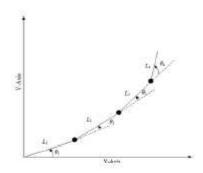
Some applications

Conclusion

## Redundancy

- Robotic System
  - Kinematic Redundancy [Nak90]





- Actuation Redundancy
- Task Redundancy
- Sensor Redundancy













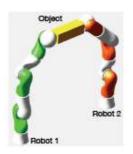
#### **Theoretical** concepts

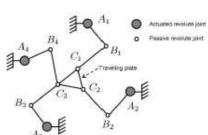
## Some applications

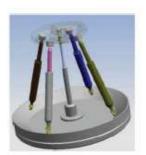
#### **Conclusion**

## **Redundancy**

- Robotic System
  - Kinematic Redundancy
  - Actuation Redundancy [BH95]







- Task Redundancy
- Sensor Redundancy







Philippe

NGCR2014 Tokyo, Japan February 26th, 2014 Vision-based control of multi arms systems





Introduction

**Theoretical** concepts

Some applications


Conclusion

## **Redundancy**

- Robotic System
  - Kinematic Redundancy
  - Actuation Redundancy
- Task Redundancy [PSdP10]







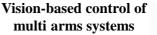
Sensor Redundancy
















#### **Theoretical** concepts

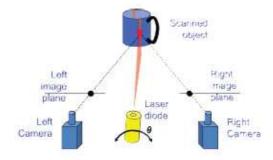
## Some applications

#### Conclusion

## **Redundancy**

- Robotic System
  - Kinematic Redundancy
  - Actuation Redundancy
- Task Redundancy
- Sensor Redundancy [CKP+10]











NGCR2014 Tokyo, Japan February 26th, 2014

Vision-based control of multi arms systems





Introduction

**Theoretical** concepts

Some applications

Conclusion

## Benefit from robotic system's redundancy to execute several service tasks simultaneously

#### Classic Approaches

- Simple robotic systems to execute well-defined tasks
- Robot's reconfiguration for task sequencing
- Use of optimization to execute simultaneous tasks

#### Objectives

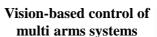
- Global formalism to control all robotic platforms
- Redundancy identification and resolution
- Development of a global control law for tasks execution















## **Methodology**

## Multi Control Points Approach

- Control points definition
- Generic tasks/constraints
- Use of sensors' data
- Global control law
  - Redundancy resolution
  - Task sequencing

## **Applications**

- → Multi-arm, humanoids and single manipulator platforms
- → Equilibrium, localization, grasping, tracking ...
- → Encoders, vision, odometry, force sensors ...
- → Service and assistive robotic scenarios







Philippe

Tokyo, Japan February 26th, 2014

Vision-based control of multi arms systems





Introduction

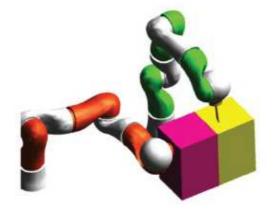
**Theoretical** concepts

Some applications

**Conclusion** 

Multi control point approach

Generic Approach












Philippe










**Theoretical** concepts

Some applications

**Conclusion** 

## Multi control point approach

Generic Approach









Philippe

NGCR2014 Tokyo, Japan February 26th, 2014 Vision-based control of multi arms systems





Introduction


**Theoretical** concepts

Some applications

**Conclusion** 

- Multi control point approach
- Embedded and external sensors

Generic Approach





















## **Theoretical** concepts

## Some applications

#### **Conclusion**

## Multi control point approach

- Generic Approach
- Embedded and external sensors
- Control points definition









Philippe

NGCR2014 Tokyo, Japan February 26th, 2014 Vision-based control of multi arms systems





#### Introduction

**Theoretical** concepts

Some applications

**Conclusion** 

## Multi control point approach

- Generic Approach
- 2 Embedded and external sensors
- Control points definition



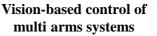
















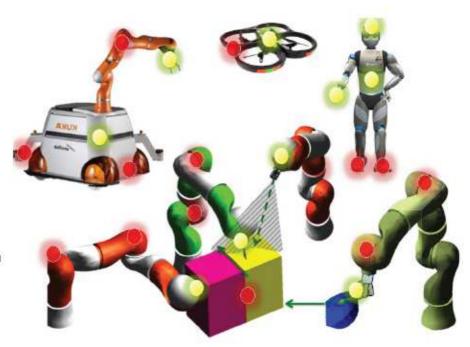
## **Theoretical** concepts

## Some applications

#### **Conclusion**

## Multi control point approach

- Generic Approach
- Embedded and external sensors
- Control points definition
- Task definition
- 6 Constraint definition









Philippe

NGCR2014 Tokyo, Japan February 26th, 2014 Vision-based control of multi arms systems





#### Introduction

**Theoretical** concepts

Some applications

**Conclusion** 

## Multi control point approach

- Generic Approach
- Embedded and external sensors
- Control points definition
- Task definition
- Constraint definition
- Redundancy identification
- Global control law















## Task/constraint definition

Kinematic Task Definition

$$\dot{\mathbf{q}} = -\lambda\;(\mathbf{L_s}\;^{\mathbf{s}}\mathbf{W_{cp}}\;^{\mathbf{cp}}\mathbf{J_q})^+\;(\mathbf{s}-\mathbf{s}^*)$$

- Positioning task
- Target following
- Cooperative task
- Visibility task



Tokyo, Japan February 26th, 2014

Joint Limits Avoidance

$$\mathbf{H}(\mathbf{q}) = \frac{1}{2} \sum_{i=1}^{N} \left( \frac{q_i - q_{i,mid}}{q_{i,max} - q_{i,min}} \right)^2$$

Collision Avoidance

$$\mathbf{C}(\mathbf{q}) = \begin{cases} \sum\limits_{i \in C_p} (\delta_i(q) - a_i)^2 & \text{if } \delta_i(q) < a_i \\ 0 & \text{otherwise} \end{cases}$$

Occlusion Avoidance

$$g_s = -(L_s W J_q)^+ \begin{pmatrix} -2\beta d_x e^{-\beta d^2} \\ -2\beta d_y e^{-\beta d^2} \end{pmatrix}$$

Performance indices

Singularity parameter:  $W_{ps} = \sqrt{\frac{1}{\sigma_2 \dots \sigma_m^2}}$ 

Kinetic Energy: 
$$E_c = \sum_{i=1}^{n} \frac{1}{2} \dot{\mathbf{q}}_i^{\mathsf{T}} \dot{\mathbf{q}}_i$$

Vision-based control of GROUP





Introduction

**Theoretical** concepts

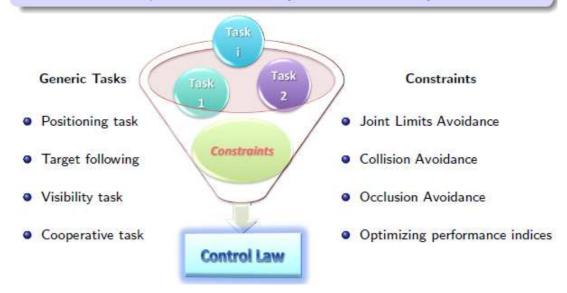
Some applications

Conclusion

## Task sequencing

#### The Goal

Define a control law and a task sequencing formalism to execute several prioritized tasks by the redundant system















**Theoretical** concepts

Some applications

**Conclusion** 

## Task sequencing and redundancy resolution

## The Goal

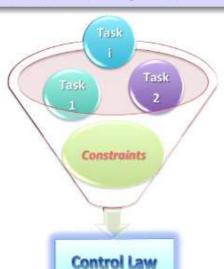
Define a control law and a task sequencing formalism to execute several prioritized tasks by the redundant system

## Kinematic Control Law

$$\dot{\mathbf{q}} = -\lambda \; (\mathbf{L_s} \; ^s\mathbf{W_{cp}} \; ^{cp}\mathbf{J_q})^+ \; (\mathbf{s} - \mathbf{s}^*)$$

#### Task Definition:

$$e_i = s_i - s_i^* \longrightarrow \left(\dot{e_i}, \; \textbf{J}_i\right)$$









NGCR2014 Tokyo, Japan February 26th, 2014 Vision-based control of multi arms systems





Introduction

**Theoretical** concepts

Some applications

Conclusion

**Redundancy resolution methods** 

Hybrid Control Commutative Control


Hierarchical Control





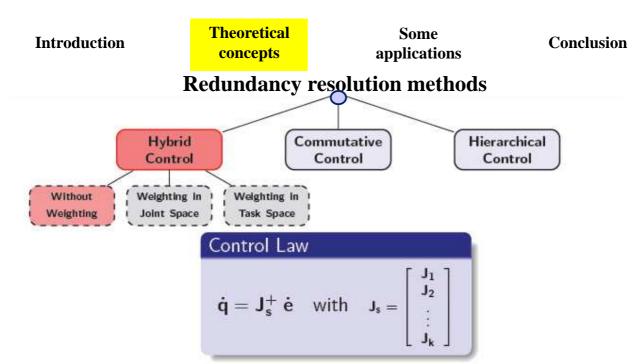












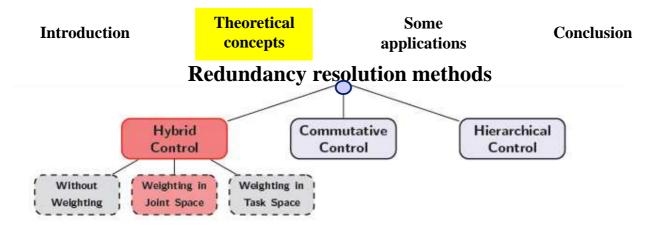
- Use of augmented Jacobian only
- No hierarchy between tasks
- Application:
  - Hybrid visual servoing scheme with 2D and 3D data [MLS+00]



Philippe Martinet 35 NGCR2014 Tokyo, Japan February 26th, 2014 Vision-based control of multi arms systems









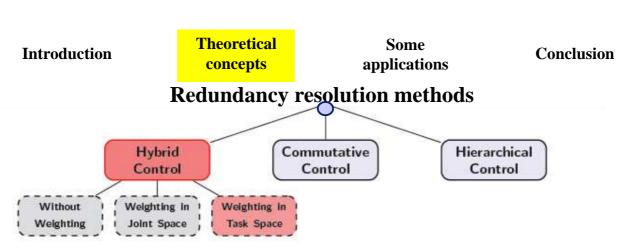
## Application:

 Performance of an end-effector trajectory, obstacle avoidance and joint limits avoidance [XZW10]









Control Law  $\dot{q} = (H \; J_s)^+ \; H \; \dot{e}$ 

- Fixed value on each sensor Constant SG07
- ♦ Dynamic  $\rightarrow$  Use inertia matrix to minimize  $E_c$  [Kha87]
- ♦ Experimental → Use LQ to minimize some criteria [PNK92]
- → Control tasks/constraints priority [KC11] Variable

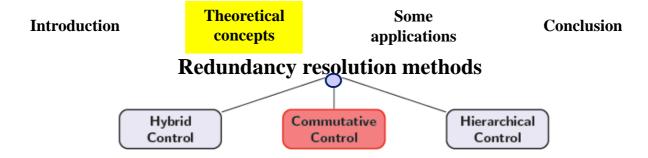


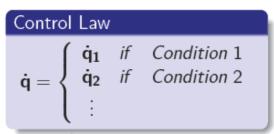
Philippe Martinet 37

NGCR2014 Tokyo, Japan February 26th, 2014 Vision-based control of multi arms systems









- No simultaneous task execution
- No hierarchy or coupling between tasks
- Simple approach but complicated transitions
- Application:
  - Switch between visibility & obstacle avoidance [CSC11]
  - Switch between target following & collision avoidance [Ben11]





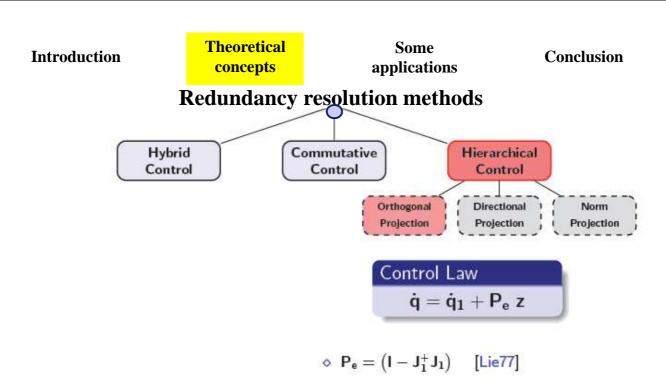




Vision-based control of AIRBUS Lands multi arms systems







- $\diamond$  Lyapunov stability function:  $\mathcal{L}_{(P_e)} = \|e\|^2$
- $\diamond$  Stability condition:  $\dot{\mathcal{L}}_{(P_{\mathbf{e}})} = -\lambda \left\| \mathbf{e} \right\|^2 < 0$

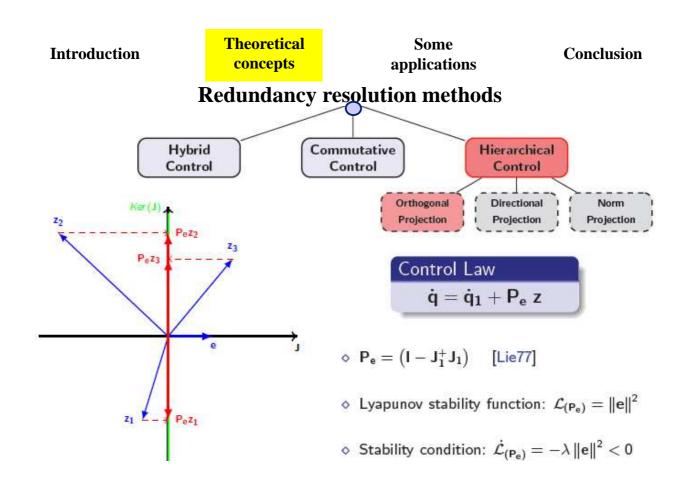


Philippe Martinet

NGCR2014 Tokyo, Japan February 26th, 2014 Vision-based control of GROUP







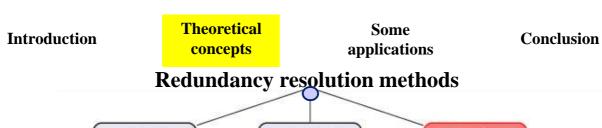


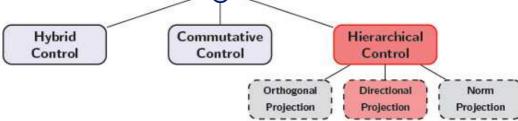
Philippe Martinet 40

NGCR2014 February 26th, 2014



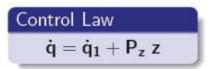






Goal

Enable the secondary task motions that achieve a faster completion of the main task



- ⋄ Non-linear projector P₂ to enlarge the projection free space [MC09]
- $\diamond$  Lyapunov stability proof:  $\dot{\mathcal{L}}_{(P_z)} < \dot{\mathcal{L}}_{(P_e)}$



Philippe Martinet 41

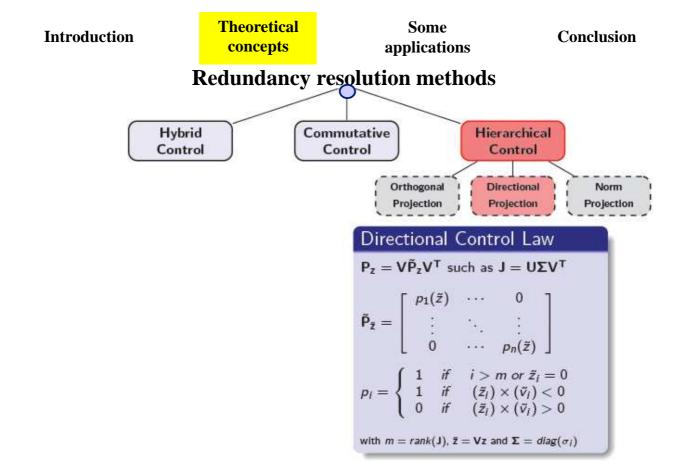
Tokyo, Japan

Vision-based control of multi arms systems









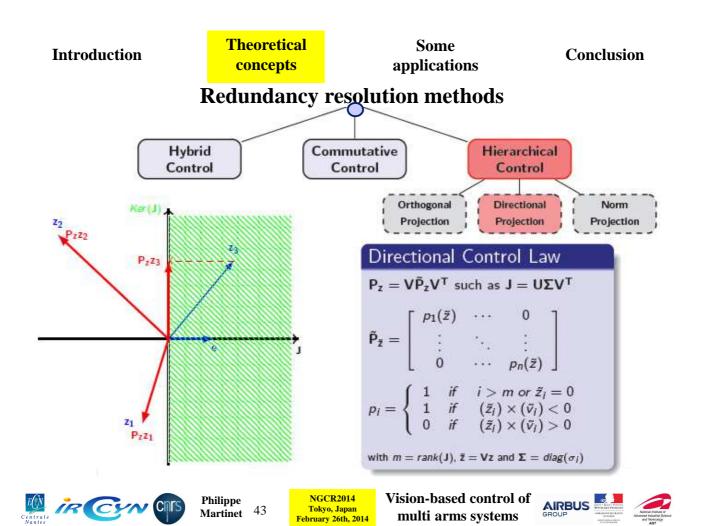


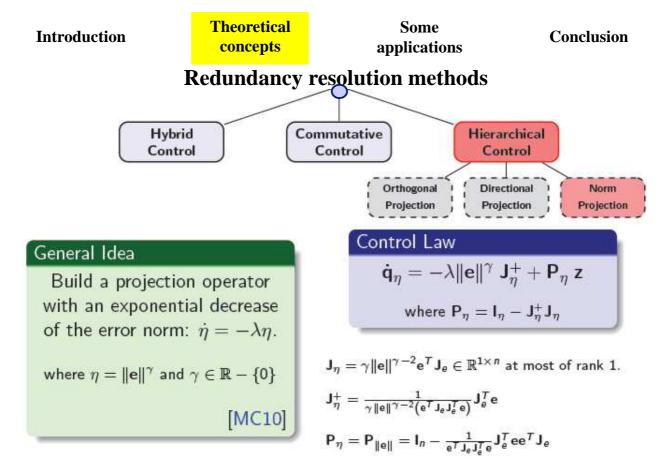








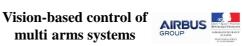
















Orthogonal

Projection

## **Redundancy resolution methods**





Directional Projection

Hierarchical

Control

Norm Projection

## Stability problem

Due to singularity of  $J_{\|e\|}$  when  $e \to 0$ .

## Switching between $\mathbf{P}_{\eta}$ and $\mathbf{P}_{e}$ to ensure convergence

$$\mathsf{P}_{\lambda} = \bar{\lambda} \left( \left\| \mathsf{e} \right\| \right) \mathsf{P}_{\left\| \mathsf{e} \right\|} + \left( 1 - \bar{\lambda} \left( \left\| \mathsf{e} \right\| \right) \right) \mathsf{P}_{e} \quad \text{with } \bar{\lambda} = \left\{ \begin{array}{ccc} 1 & \text{if} & \mathsf{e}_1 < \left\| \mathsf{e} \right\| \\ \frac{\lambda \left( \left\| \mathsf{e} \right\| \right) - \lambda_0}{\lambda_1 - \lambda_0} & \text{if} & \mathsf{e}_0 \leq \left\| \mathsf{e} \right\| \leq \mathsf{e}_1 \\ 0 & \text{if} & \left\| \mathsf{e} \right\| < \mathsf{e}_0 \end{array} \right.$$

such that 
$$\lambda\left(\|\mathbf{e}\|\right) = \frac{1}{1 + \exp\left(-12\frac{\|\mathbf{e}\| - \mathbf{e}_0}{\mathbf{e}_1 - \mathbf{e}_0} + 6\right)}$$
,  $\lambda_0 = \lambda\left(\mathbf{e}_0\right) \approx 0$  and  $\lambda_1 = \lambda\left(\mathbf{e}_1\right) \approx 1$ .







Philippe Martinet 45

NGCR2014 Tokyo, Japan February 26th, 2014 Vision-based control of multi arms systems





#### Introduction

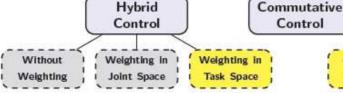
**Theoretical** concepts

Some applications

Conclusion

## Control laws comparison

Control



Orthogonal Projection

Directional Projection

Hierarchical

Control

Norm Projection

#### Tasks definition:

#### System-Application relation:

#### Robot's choice:

- T<sub>1</sub> → EF's position and orientation
- Indeterminate
- Planar Robots (7R, 5R, 4R)
- T<sub>2</sub> → Interm. point's position Over-specified
- LWR Kuka Robot

## Comparison Criteria

- Trajectory
- Convergence time
   Parameter tuning

- Error variation
- Singularity index
- Unreachable task

- Projector's rank
- Kinetic energy
- Incompatible tasks







Philippe Martinet 46







Projector's rank

Convergence time

Parameter tuning

Unreachable task

Incompatible tasks

Over-specified case

Joint velocity

## **Comparison results**

Orthogonal Projection	Directional Projection	Norm Projection	Hybrid Control
Fixed	Variable	Variable	Variable
Acceptable	Unacceptable	Acceptable	Acceptable
Easy	Hard	Average	Hard
Bad	Good	Bad	Average
Bad	Good	Bad	Bad

Best

Discontinuity







NGCR2014 Tokyo, Japan February 26th, 2014 Vision-based control of multi arms systems

Good

Acceptable





Average

Acceptable

Introduction

Theoretical concepts

Good

Acceptable

Some applications

Conclusion

Unified projection operator Pw

#### Problem

- Discontinuity in q
- No exact convergence of z

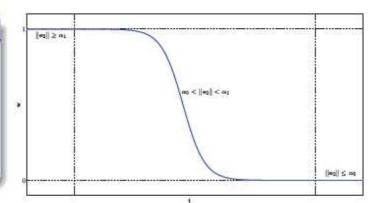
#### Solution

- Benefit from advantages of Pe and Pz
- Control the direction of the projection

## Control Law

$$\dot{q}=\dot{q}_1+P_w~z$$

$$p_{i} = \begin{cases} 1 & \text{if} & i > m \text{ or } \tilde{z}_{i} = 0 \\ w & \text{if} & (\tilde{z}_{i}) \times (\tilde{v}_{i}\sigma_{i}) < 0 \\ 0 & \text{if} & (\tilde{z}_{i}) \times (\tilde{v}_{i}\sigma_{i}) > 0 \end{cases}$$



$$w = \left\{ \begin{array}{ccc} \frac{1}{1} & \text{if} & \|\mathbf{e}_2\| \geq \alpha_1 \\ \frac{1}{1 + \exp\left(20\frac{\|\mathbf{e}_2\| - \alpha_1}{\alpha_0 - \alpha_1} - 10\right)} & \text{if} & \alpha_0 < \|\mathbf{e}_2\| < \alpha_1 \\ 0 & \text{if} & \|\mathbf{e}_2\| \leq \alpha_0 \end{array} \right.$$







Philippe Martinet







Unified projection operator P<sub>w</sub>

#### Problem

- Discontinuity in q
- No exact convergence of z

#### Solution

- Benefit from advantages of Pe and Pz
- Control the direction of the projection

## Control Law

$$\dot{q} = \dot{q}_1 + P_w z$$

$$p_{i} = \begin{cases} 1 & \text{if} & i > m \text{ or } \tilde{z}_{i} = 0 \\ w & \text{if} & (\tilde{z}_{i}) \times (\tilde{v}_{i}\sigma_{i}) < 0 \\ 0 & \text{if} & (\tilde{z}_{i}) \times (\tilde{v}_{i}\sigma_{i}) > 0 \end{cases}$$

$$\mathbf{w} = \left\{ \begin{array}{ccc} \frac{1}{1} & \text{if} & \|\mathbf{e}_2\| \geq \alpha_1 \\ \frac{1}{1 + \exp\left(20\frac{\|\mathbf{e}_2\| - \alpha_1}{\alpha_0 - \alpha_1} - 10\right)} & \text{if} & \alpha_0 < \|\mathbf{e}_2\| < \alpha_1 \end{array} \right.$$

$$\mathbf{w} = \left\{ \begin{array}{ccc} \frac{1}{1 + \exp\left(20\frac{\|\mathbf{e}_2\| - \alpha_1}{\alpha_0 - \alpha_1} - 10\right)} & \text{if} & \|\mathbf{e}_2\| \leq \alpha_0 \end{array} \right.$$

$$\mathbf{p} = \left\{ \begin{array}{ccc} \mathbf{p} & \mathbf{p} \\ \mathbf{m} & \mathbf{p} \end{array} \right.$$

$$\mathbf{p} = \left\{ \begin{array}{ccc} \mathbf{p} & \mathbf{p} \\ \mathbf{m} & \mathbf{p} \end{array} \right.$$

$$\mathbf{p} = \left\{ \begin{array}{ccc} \mathbf{p} & \mathbf{p} \\ \mathbf{m} \end{array} \right.$$

$$\mathbf{p} = \left\{ \begin{array}{ccc} \mathbf{p} & \mathbf{p} \\ \mathbf{p} & \mathbf{p} \end{array} \right.$$

$$\mathbf{p} = \left\{ \begin{array}{ccc} \mathbf{p} \\ \mathbf{p} \end{array} \right.$$

$$\mathbf{p} = \left\{ \begin{array}{ccc} \mathbf{p} \\ \mathbf{p} \end{array} \right.$$

$$\mathbf{p} = \left\{ \begin{array}{ccc} \mathbf{p} \\ \mathbf{p} \end{array} \right.$$

$$\mathbf{p} = \left\{ \begin{array}{ccc} \mathbf{p} \\ \mathbf{p} \end{array} \right.$$

$$\mathbf{p} = \left\{ \begin{array}{ccc} \mathbf{p} \\ \mathbf{p} \end{array} \right.$$

$$\mathbf{p} = \left\{ \begin{array}{ccc} \mathbf{p} \\ \mathbf{p} \end{array} \right.$$

$$\mathbf{p} = \left\{ \begin{array}{ccc} \mathbf{p} \\ \mathbf{p} \end{array} \right.$$

$$\mathbf{p} = \left\{ \begin{array}{ccc} \mathbf{p} \\ \mathbf{p} \end{array} \right.$$

$$\mathbf{p} = \left\{ \begin{array}{ccc} \mathbf{p} \\ \mathbf{p} \end{array} \right.$$

$$\mathbf{p} = \left\{ \begin{array}{ccc} \mathbf{p} \\ \mathbf{p} \end{array} \right.$$

$$\mathbf{p} = \left\{ \begin{array}{ccc} \mathbf{p} \\ \mathbf{p} \end{array} \right.$$

$$\mathbf{p} = \left\{ \begin{array}{ccc} \mathbf{p} \\ \mathbf{p} \end{array} \right.$$

$$\mathbf{p} = \left\{ \begin{array}{ccc} \mathbf{p} \\ \mathbf{p} \end{array} \right.$$

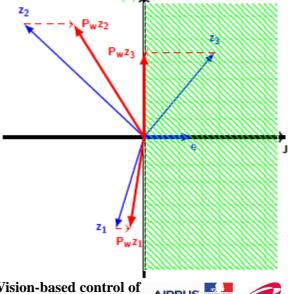
$$\mathbf{p} = \left\{ \begin{array}{ccc} \mathbf{p} \\ \mathbf{p} \end{array} \right.$$











Vision-based control of multi arms systems





Introduction

**Theoretical** concepts

Some applications

Conclusion

Generalized projection operator  $P_{\beta}$ 

#### Problem

- Discontinuity due to SVD
- Discontinuity in q
- No exact convergence of z

#### Solution

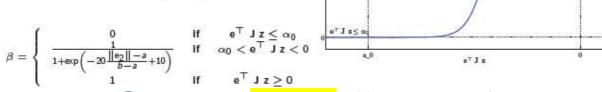
- Simple projection operator
- Exact regulation of the tasks
- Large stability condition:  $\dot{\mathcal{L}}_{(P_B)} < \dot{\mathcal{L}}_{(P_e)}$

 $a_0 < e^T J z \le 0$ 

#### Control Law

$$\begin{split} \dot{\mathbf{q}} &= \dot{\mathbf{q}}_1 + \mathsf{P}_\beta \, \dot{\mathbf{q}}_2 \\ &= \dot{\mathbf{q}}_1 + \left(\mathsf{I} - \beta \, \mathsf{J}_1^+ \, \mathsf{J}_1\right) \dot{\mathbf{q}}_2 \end{split}$$

Stability condition:  $(1 - \beta) e^{\top} J z \leq 0$ 









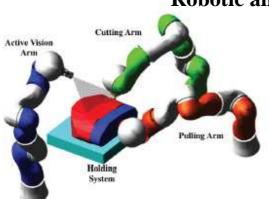
Vision-based control of multi arms systems





a<sup>⊤</sup> J s≥ 0

**Robotic and software platforms** 







- Multi-arm robot
- 21 DOF
- 10 Control points
- Applied tasks:
  - o Cutting/Pulling task
  - Visibility task
  - o (Self) Collision avoidance
  - Occlusion avoidance

- HRP-2 Humanoid robot
   NAO Humanoid robot
- 30 DOF
- 6 Control points
- Applied tasks:
  - Equilibrium task
  - o Grasping task
  - Head servoing task
  - Object tracking

- 25 DOF
- 3 Control points
- Applied tasks:
  - Localization task
  - Grasping task
  - Robot/Object tracking
  - Visibility task



Philippe Martinet 51

NGCR2014 Tokyo, Japan February 26th, 2014 Vision-based control of multi arms systems







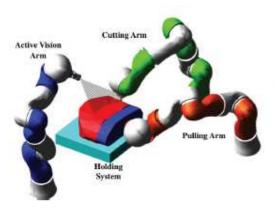
Introduction

**Theoretical** concepts

Some applications

Conclusion

## Robotic and software platforms







External Sensors

Software Environments























## Some applications

#### Conclusion

## **ARMS** project











## Objective

- Conception of a multi-arm platform
- Meat cutting and muscle separation











Philippe Martinet

NGCR2014 Tokyo, Japan February 26th, 2014

Vision-based control of multi arms systems





Introduction

**Theoretical** concepts

Active Vision

Arm

Some applications

**Cutting Arm** 

Holding

System

Conclusion

## **ARMS project: Application scenario**

#### Robotic Platform:

- Holding System
- Cutting arm (7 DOF)
- Pulling arm (7 DOF)
- Vision arm (7 DOF)

#### Task Definition:

- Cutting task
- Pulling task
- Visibility task

#### System's Constraints:

- Self collision
- EF and joints collision
- Occlusion avoidance
- Joint limits avoidance







Philippe Martinet 54



Vision-based control of multi arms systems



**Pulling Arm** 



Active Vision

Some applications

**Cutting Arm** 

**Conclusion** 

## **ARMS project: Application scenario**

#### 21 DOF Robotic Platform

#### Primary Tasks:

Cutting task (6 DOF)

Pulling task (6 DOF)

Visibility task (4 DOF)

#### System's Constraints:

- Self collision (3)
- Robots collision (6)
- Occlusion (1)
- Joint limits (3)

Redundancy Resolution:

Use of the Generalized Projector  $P_{\beta}$ 







Philippe Martinet

NGCR2014 Tokyo, Japan February 26th, 2014

Holding

System

Vision-based control of multi arms systems



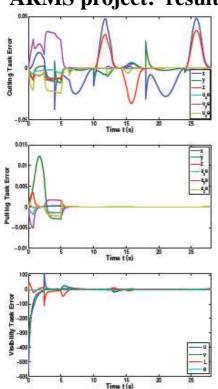
**Pulling Arm** 





**Theoretical** concepts

**ARMS project: results** 

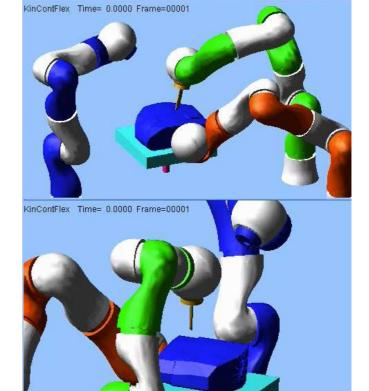


NGCR2014 Tokyo, Japan February 26th, 2014 Martinet 56

Philippe

Some applications

**Conclusion** 



AIRBUS

Vision-based control of

multi arms systems

Some applications

**Conclusion** 

## **HRP2**: application scenario

## Objective

Benefit from the system's redundancy to control the entire robot body in order to execute grasping tasks



Priority	Task name	DOF	Control points
1	Equilibrium	3	6
2	Posture Task	6	1 and 2
3	Grasp Left	3	3
4	Grasp Right	6	4
5	Visibility Task	2	(5)
6	Gripper Task	2 × 1	3 and 4







Philippe Martinet

NGCR2014 Tokyo, Japan February 26th, 2014 Vision-based control of multi arms systems







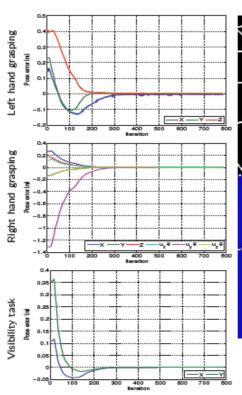
Introduction


**Theoretical** concepts

Some applications

**Conclusion** 

## HRP2: results





- o Left Hand Grasping: 490 mm
- o Right Hand Grasping: 350 mm, 75°
- o Visibility Task: 380 mm

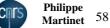
NGCR2014 Tokyo, Japan February 26th, 2014











Some applications

Conclusion

#### Assistive and service tasks

## Objective

Use of embedded and external sensors for localization, navigation, and object manipulation in a smart home environment

#### Application 1:

Use of external RGBD sensor to navigate towards a detected object









Philippe

NGCR2014 Tokyo, Japan February 26th, 2014

#### Application 2:

Use of embedded camera to grasp an object with Nao robot



Vision-based control of multi arms systems





Introduction

**Theoretical** concepts

Some applications

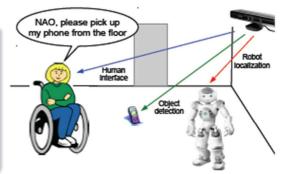
Conclusion

#### Assistive and service tasks

#### Goal

Real-time tracking of the robot while walking

- Track 3D objects in continuous point cloud data sequences.
- Control the direction of walking in the plane:  $(X, Y, \theta)$





#### Materials

- 3D scene analysis using Kinect sensor
- Point Cloud Library: open project for 3D point cloud processing.
- Use ROS to create an interface between Kinect, NAO, and PCL
















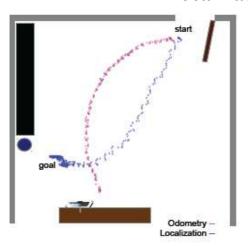



**Theoretical** concepts

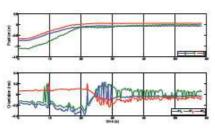
Some applications

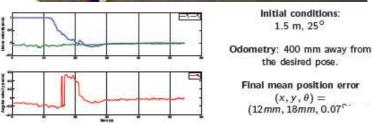
Conclusion

## Localization and Assistive tasks













Philippe Martinet

Tokyo, Japan February 26th, 2014

Vision-based control of multi arms systems





Introduction

**Theoretical** concepts

Some applications

Conclusion

## Manipulation with NAO

Goal

Use robot's camera to track and grasp objects

## ① Object's Tracking Task

- Use rough model of objects
- Calculate object's 3D pose using MBT technique

## 2 Visibility Task

2 DOF task to control head's Yaw and Pitch

$$\mathbf{s} = (x, y)$$

$$\mathbf{L}_{\mathbf{s}} = \begin{bmatrix} -\frac{1}{Z} & 0 & \frac{x}{Z} & xy & -(1+y^2) & y \\ 0 & -\frac{1}{Z} & \frac{y}{Z} & 1+x^2 & -xy & -x \end{bmatrix}$$

## ③ Grasping Task

- Move the robot's arm to grasp the desired object
- Control of the gripper's pose and Yaw orientation (4 DOF)
- Visual primitive:

$$s = (t, u\theta)$$













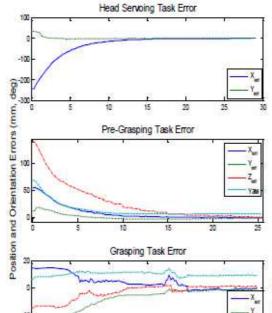


**Theoretical** concepts

Some applications

Conclusion

## Manipulation with NAO





# Time (sec)

Visibility task:

- o Initial error: 300 mm
- o Execution time: 18 sec
- o Final error: 0.8 mm

Grasping task:

- o Initial error: 150 mm, 80°
- o Execution time: 30 sec o Final error: 0.2 mm, 2°







Philippe Martinet

NGCR2014 Tokyo, Japan February 26th, 2014 Vision-based control of multi arms systems





Introduction

**Theoretical** concepts

Some applications

Conclusion

#### Conclusion

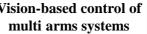
- General control approach for all robotic systems
- Identification of possible sources of redundancy
- Comparison of redundancy resolution methods
- Use of the appropriate method
- Validation of the efficiency of the developed formalism by simulations and experiments















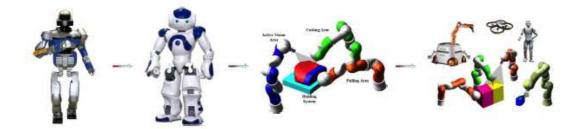
#### **Future works**

## Redundancy Resolution

- · Benefit from the redundancy study
- Extension of redundancy resolution to the dynamic case

## **Applications**

- Application in real time of complete scenarios
- Application to complex systems and robust humanoids









Philippe Martinet NGCR2014 Tokyo, Japan February 26th, 2014 Vision-based control of multi arms systems





Introduction

Theoretical concepts

Some applications

Conclusion

# Any questions



http://www.irccyn.ec-nantes.fr/~martinet



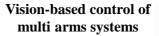
Philippe.Martinet@irccyn.ec-nantes.fr















# Content

- **✓IRCCyN**
- **✓ Robotics Team**
- **✓** Presentation
- **EMARO**



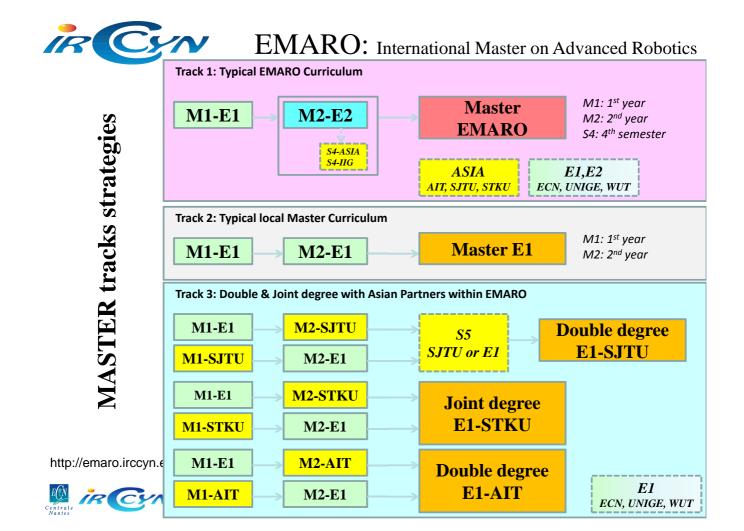


Philippe

Tokyo, Japan February 26th, 2014





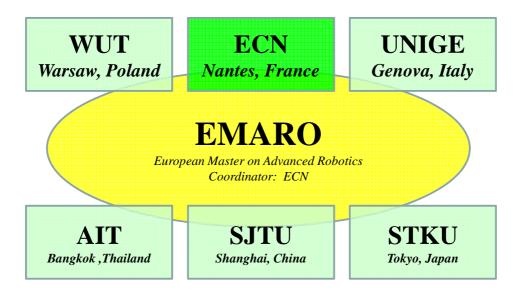




# EMARO: International Master on Advanced Robotics

Coordinators: W. Khalil and P. Martinet

## **Consortium in 2014**



http://emaro.irccyn.ec-nantes.fr/







Philippe Martinet 69 NGCR2014 Tokyo, Japan February 26th, 2014 Vision-based control of multi arms systems





(2/3)