
ICRA 2016

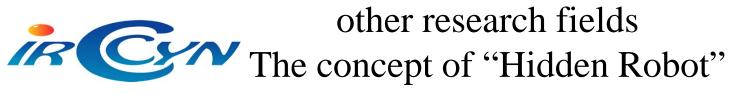
IEEE International Conference on Robotics and Automation Stockholm, Sweden 16-21 May

ICRA16 Workshop on

Application of the theoretical background in Parallel Robotics to other research areas



Advanced control of parallel robots and its extension to



Dr. Sébastien BRIOT (IRCCyN Nantes, CNRS)

Nantes

Prof. Philippe MARTINET
(IRCCyN Nantes, École Centrale Nantes)

Content

• Part I Vision Based Control P. Martinet

- Introduction
- Vision Based control
- Application to Parallel robot
- Illustrations

• Part II The concept of Hidden Robot S. Briot

- Concept of Hidden Robot
- Controllability analysis
- Extension of the concept
- Conclusion





Introduction

0000

- Vision Based Control
- Application to Parallel Robot
- Illustrations

Motivations:

Use exteroceptive sensors which allow to measure directly in task space

Explore the potentialities of vision sensor (but not only)

Try to answer some questions:

- What is the real state for a complex system?
- What is the real state for a parallel robot?
- Is it possible to control by vision only in kinematics/dynamics?
- Is it accurate enough?
- Does it work in a big workspace?

Can we define a generic and integrated formalism for modelling/Identification and control (MICMAC) for complex machines (Parallel robots)? In kinematics ? ... Dynamics ?

Research done at LASMEA 2000-2011 (Pascal Institute in Clermont-Fd)



Nicolas Andreff



Pierre Renaud



Tej Dallej



Erol Özgür



Ludovic Magerand



Arnaud Marchadier Flavien Paccot Master





Redwan Dahmouche





Omar Ait-Aider



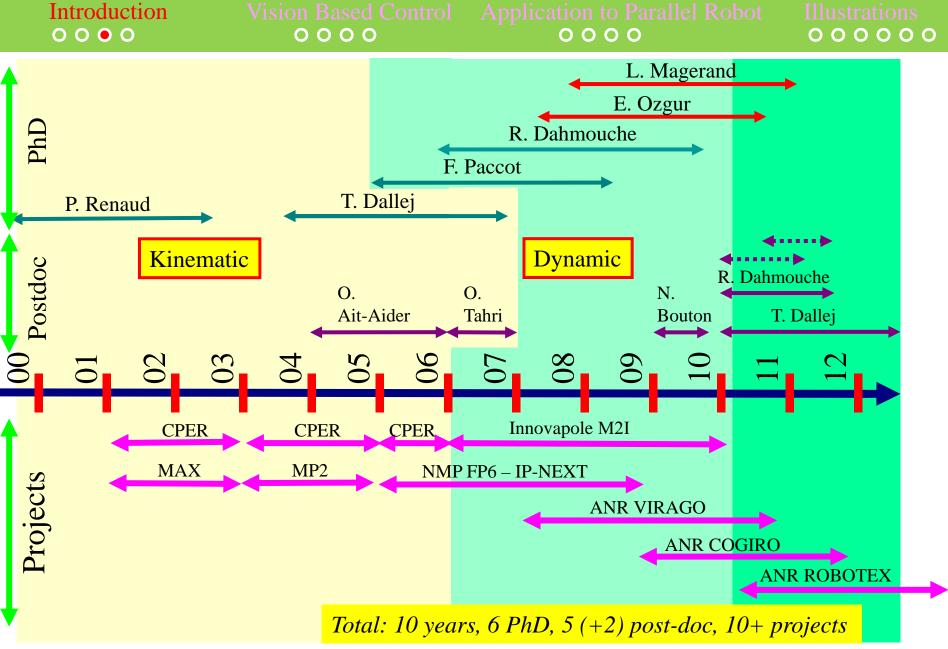
Omar Tahri



Nicolas Bouton



Tej Dallej



Introduction • • • •

Vision Based Control O O O

Application to Parallel Robot

Illustrations
OOOOO



I4R-LIRMM



I4L-LIRMM



Orthoglide-IRCCYN



T3R1



Quattro



H4-LIRMM

Gough-Stewart



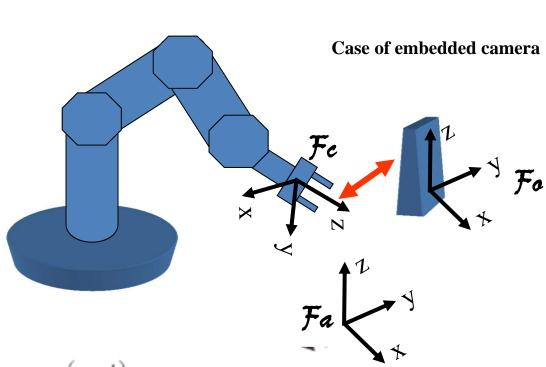
Reelaxe8 – LIRMM Fatronik

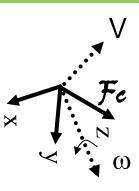


3T3R



3RRR





x: 3D pose

$$\mathbf{s} = \mathbf{s}(\mathbf{x},t)$$

Interaction matrix

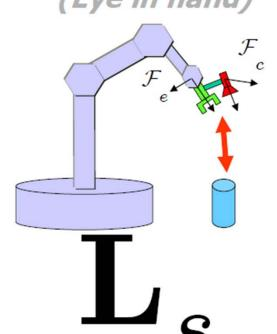
$$\dot{\mathbf{s}} = \frac{\partial \mathbf{s}}{\partial \mathbf{x}} \frac{d\mathbf{x}}{dt} + \frac{\partial \mathbf{s}}{\partial t}$$
 $\dot{\mathbf{s}} = \mathbf{L}_s \mathbf{v} + \frac{\partial \mathbf{s}}{\partial t}$

If (fixed object)
$$\frac{\partial s}{\partial t} = 0$$



$$\dot{ ext{s}} = ext{L}_s ext{v}$$

Embedded camera (Eye in hand)



$$\star$$
 \mathcal{F}_c Camera frame

$$\star$$
 \mathcal{F}_e End effector frame

$$\dot{s} = L_s v$$
 Camera intrinsic parameters

In \mathcal{F}_c

$$\mathbf{v} = -\lambda \mathbf{L}_{\mathsf{s}}^{+} (\mathbf{s} - \mathbf{s}^{*})$$

$$\dot{\mathbf{x}} = \mathbf{L}_{\mathbf{x}} \mathbf{v}_{e}$$

$$\mathbf{v}_e = {}^e\mathbf{V}$$
 $\mathbf{\hat{v}}$ Camera extrinsic parameters

$$\dot{\mathbf{q}} = \mathbf{J}(\mathbf{q})^{-1} \ \mathbf{L}_{\mathbf{x}} \ \mathbf{v}_{e} = \mathbf{J}(\mathbf{q})^{-1} \ \mathbf{L}_{\mathbf{x}} \ ^{e}\mathbf{V} \ \mathbf{v}$$

Robot jacobian expressed in ${\cal F}$

Classical Visual servoing concentrates on modelling the interaction between

- Embedded sensor and environment (case of Eye In Hand)
- Gripper and object (case of Eye to Hand)

S can be a feature of different nature: 3D/2D/Hybrid

which

- characterizes the interaction with the environment (relative situation between the end effector and the environment)
- don't characterize any the internal state of the robot

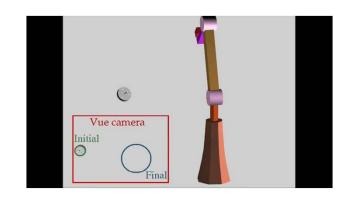
Generally, we define a task error,

and we impose an exponential decrease of the error which gives a proportional control law

$$egin{aligned} \dot{\mathbf{s}} &= \mathbf{L}_s \mathbf{v} \ \mathbf{e} &= C(\mathbf{s}(t) - \mathbf{s}^*) \ \dot{\mathbf{e}} &= -\lambda \mathbf{e} \ \mathbf{v} &= -\lambda \mathbf{e} \ \mathbf{v} &= -\lambda \mathbf{L}_s^+ (\mathbf{s}(t) - \mathbf{s}^*) \end{aligned}$$

e must be a diffeomorphism with the state of the system

L⁺ must be not singular with no degenerated cases



(s-s*) must be not in the kernel of L⁺ (case of local minima)

Serial robots and parallel robots

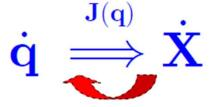
Serial robots

 $\mathbf{q} \stackrel{\mathbf{f}(\mathbf{q})}{\Longrightarrow} \mathbf{X}$

Kinematic Modelling

$$\mathbf{g}(\mathbf{q})$$

$$\begin{aligned} \mathbf{q} & \Rightarrow & \mathbf{X} = \mathbf{f}(\mathbf{q}) \\ \mathbf{f}(\mathbf{q}) & \Rightarrow & \mathbf{g}(\mathbf{q}) = \mathbf{f}^{(-1)}(\mathbf{q}) \end{aligned}$$




Jacobian Matrix

$$\begin{split} \dot{\mathbf{X}} &= \mathbf{J}(\mathbf{q})\dot{\mathbf{q}} \\ \mathbf{J}(\mathbf{q}) &\Rightarrow & \mathbf{J}^{(-1)}(\mathbf{q}) \end{split}$$

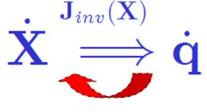
 $J^{(-1)}(q)$

Parallel robots



$$\mathbf{X} \Rightarrow \mathbf{q} = \mathbf{g}(\mathbf{X})$$

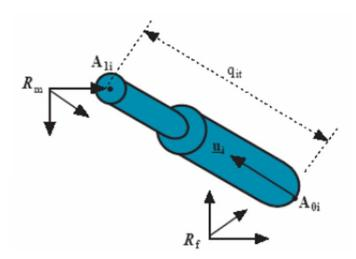
 $\mathbf{g}(\mathbf{X}) \Rightarrow \mathbf{f}(\mathbf{X}) = \mathbf{g}^{(-1)}(\mathbf{X})$



$$\mathbf{J}_{inv}^{(-1)}(\mathbf{X})$$

$$\dot{\mathbf{q}} = \mathbf{J}_{inv}(\mathbf{X})\dot{\mathbf{X}}$$
$$\mathbf{J}_{inv}(\mathbf{X}) \Rightarrow \mathbf{J}_{inv}^{(-1)}(\mathbf{X})$$

Kinenamic Vision Based control using leg observation



$$\dot{q} = ^m D_m^{inv} \cdot ^m au_m \qquad ^{^m} D_m^{^{inv}} = \left(egin{array}{cccc} ^{^m} \underline{u}_1^T & ^{^m} A_{01} imes ^m \underline{u}_1^T \\ ^{^m} \underline{u}_2^T & ^{^m} A_{02} imes ^m \underline{u}_2^T \\ \vdots & & \vdots \\ ^{^m} \underline{u}_6^T & ^{^m} A_{06} imes ^m \underline{u}_6^T \end{array}
ight)$$

 \mathbf{M}_{i}^{T} is obviously of rank 2

$$\begin{array}{lll}
e_{i} & = & \frac{m}{\underline{u}_{i}} \times \frac{m}{\underline{u}_{di}} \\
& = & -\frac{m}{\underline{u}_{di}} \times \frac{m}{\underline{u}_{i}} \\
& = & \left[\frac{m}{\underline{u}_{di}}\right]_{\times}^{m} \underline{u}_{i}
\end{array} \qquad \begin{array}{ll}
\dot{e}_{i} & = & -\left[\frac{m}{\underline{u}_{di}}\right]_{\times}^{\cdot} \cdot \frac{m}{\underline{u}_{i}} \\
& = & -\left[\frac{m}{\underline{u}_{di}}\right]_{\times}^{\cdot} M_{i}^{T} \cdot m \tau_{m}
\end{array}$$

$$E = (\mathbf{e}_{1}^{T}, ..., \mathbf{e}_{6}^{T})^{T} \qquad N_{i}^{T} = -\left[\frac{m}{\underline{u}_{di}}\right]_{\times} M_{i}^{T} \text{ and } N^{T} = (N_{1}, ..., N_{6})^{T}$$

$$\dot{E} = -\lambda E \qquad \qquad \dot{q} = -\lambda^m D_m^{inv} N^{T+} E$$

ICRA16 Workshop on "Application of the theoretical background in Parallel Robotics to other research areas "

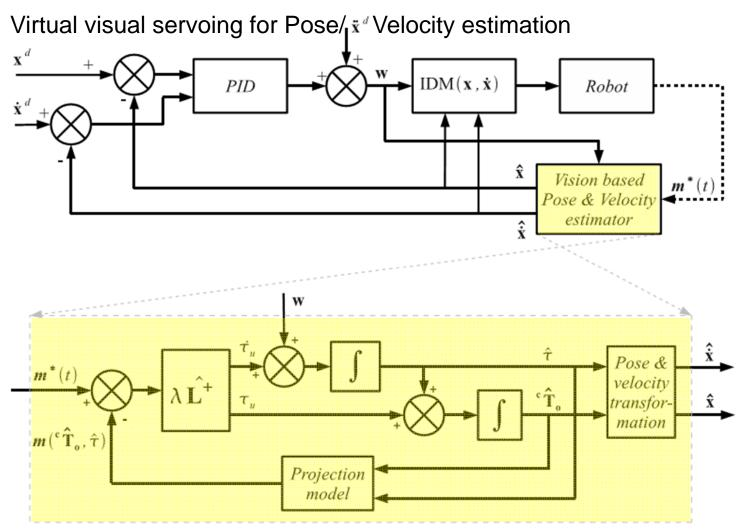
Advanced control of parallel robots and its extension to other research fields

The concept of "Hidden Robot"

P. Martinet, S. Briot ICRA16, Stockholm, May 16th 2016

Dynamic Cartesian Based control

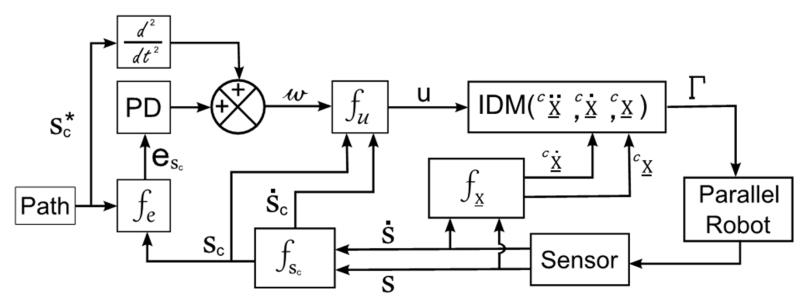
[Dahmouche10,12]



Dynamic Sensor Based Control

[Özgür10]

Generic Control Space



> CTC* in the legs direction space (LS-CTC)

u, i

$$\mathbf{e} = f_e(\mathbf{s}^*, \mathbf{s}) = \mathbf{s}^* - \mathbf{s}$$

> CTC* in cartesian space (CS-CTC)

X, X


 $\mathbf{u} = f_u(\mathbf{L}_s, \dot{\mathbf{L}}_s, \dot{\mathbf{s}}, \boldsymbol{\omega}) = \dot{\mathbf{L}}_s \dot{\mathbf{s}} + \mathbf{L}_s \boldsymbol{\omega}$

> CTC* in image space (Edges) (ES-CTC)

n, n

[Özgür11]

Kinematic Vision Based Control of Gough Stewart Platform



Control of parallel robot using legs observation

Kinematic Vision Based Control of Gough Stewart Platform

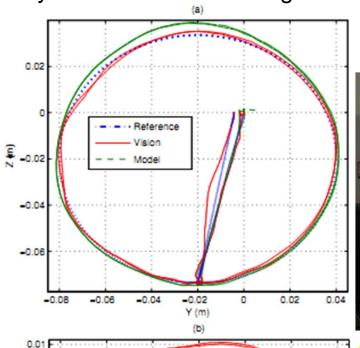
[Dallej06] [Dalle06]



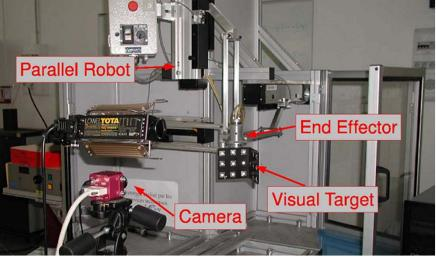
Control of parallel robot using legs observation

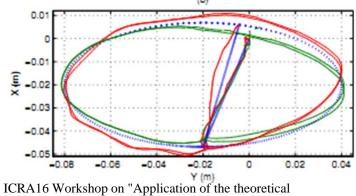
[Dahmouche10]

Dynamic control of orthoglide at 400Hz (Acquisition 4khz, CMOS Camera)



0000





background in Parallel Robotics to other research areas "


First time that we show that Dynamic Vision Based Control is better than Dynamic Model Based Control

ed control of parallel robots and its extension to other research fields The concept of "Hidden Robot"

Dynamic Cartesian Based control

[Dahmouche10]

Dynamic control of orthoglide at 400Hz (Acquisition 4khz, CMOS Camera)

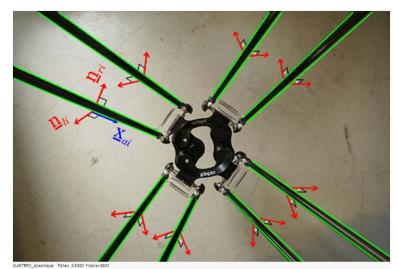


Advanced control of parallel robots and its extension to other research fields

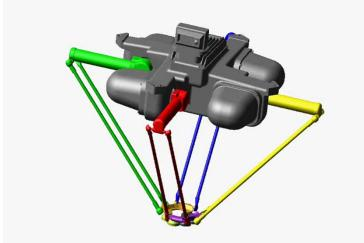
The concept of "Hidden Robot"

Dynamic Vision Based Control of Quattro robot

[Özgür10]









ICRA16 Workshop on "Application of the theoretical background in Parallel Robotics to other research areas "


Advanced control of parallel robots and its extension to other research fields

The concept of "Hidden Robot"

P. Martinet, S. Briot ICRA16, Stockholm, May 16th 2016

Vision Based Control of Parallel cable driven robot

[Dallej11, Dallej12]



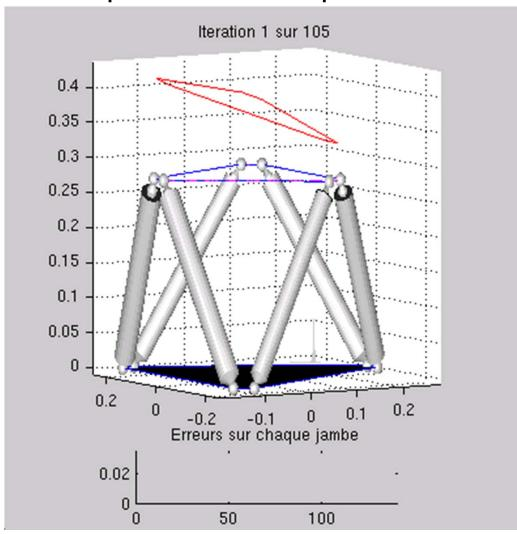
Real Axe8COGIRO project 2011

Advanced control of parallel robots and its extension to other research fields

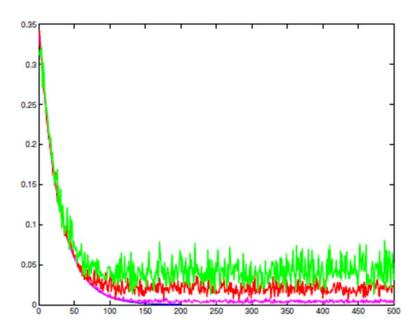
The concept of "Hidden Robot"

Large-Dimension Cable-Driven Parallel RobotsCOGIRO project 2012

Some problems and questions in Kinematic Vision Based Control

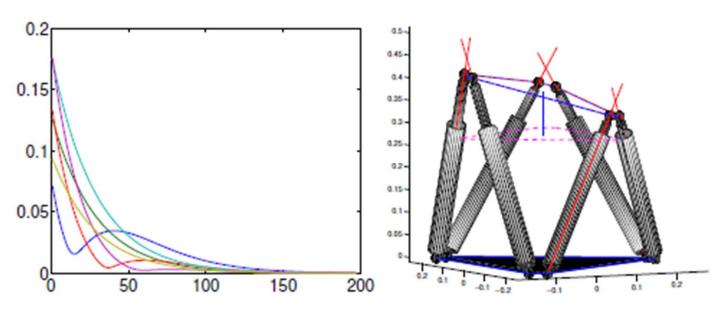






Robustness to noise: sum of squares of the errors E^TE *vs* time with a noise amplitude of 0.01 deg (dashed), 0.05 deg (dashed) and 0.1 deg (dash-dotted).

Some problems and questions in Kinematic Vision Based Control



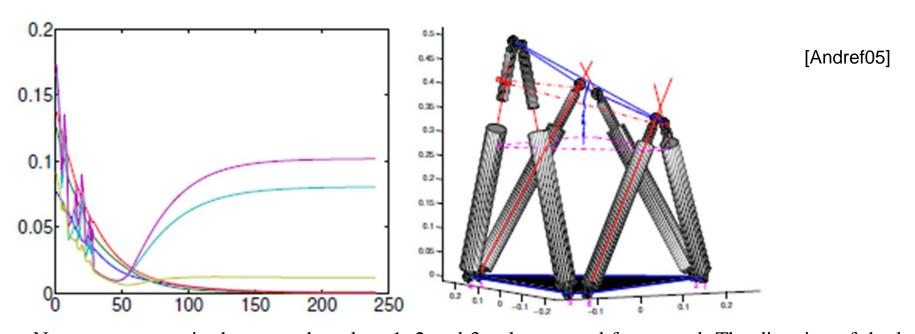
[Andref05]

Lucky convergence in the case where legs 2, 4 and 6 only are used for control

3 legs represents 3*2 d.o.f controlled

Does the 3 selected legs directions represent the state of the Robot?

Some problems and questions in Kinematic Vision Based Control



Non-convergence in the case where legs 1, 2 and 3 only are used for control. The direction of the legs are superimposed (red) on the cylinders. A leg has converged to its desired orientation if its direction crosses the endeffector in the desired pose at the joint location. Notice that this happens only for the 3 controlled legs.

3 legs represents 3*2 d.o.f controlled. The 3 other legs converge to another equilibrium

How to choose the right set of 3 legs?

Why we are converging to another cartesian pose?

ICRA16 Workshop on "Application of the theoretical

background in Parallel Robotics to other research areas "

Some problems and questions in Kinematic Vision Based Control

What is the state of a parallel robot?

How to choose the right set of legs? (for control? For end effector pose estimation?)

Why we are converging to another cartesian pose?

Part II The concept of Hidden Robot

- Concept of Hidden Robot
- Controllability analysis
- Extension of the concept
- Conclusion