

A demo-genetic model of root-knot nematod dynamics with applications to the deployment of plant resistance

Ludovic Mailleret, Samuel Nilusmas, Suzanne Touzeau, Vincent Calcagno, Caroline Djian-Caporalino, Philippe Castagnone-Sereno

▶ To cite this version:

Ludovic Mailleret, Samuel Nilusmas, Suzanne Touzeau, Vincent Calcagno, Caroline Djian-Caporalino, et al.. A demo-genetic model of root-knot nematod dynamics with applications to the deployment of plant resistance. Journée MODECO - Modélisation des Dynamiques Ecologiques, Jul 2019, Nice, France. hal-02393318

HAL Id: hal-02393318 https://inria.hal.science/hal-02393318

Submitted on 6 Dec 2019

HAL is a multi-disciplinary open access archive for the deposit and dissemination of scientific research documents, whether they are published or not. The documents may come from teaching and research institutions in France or abroad, or from public or private research centers.

L'archive ouverte pluridisciplinaire **HAL**, est destinée au dépôt et à la diffusion de documents scientifiques de niveau recherche, publiés ou non, émanant des établissements d'enseignement et de recherche français ou étrangers, des laboratoires publics ou privés.

A demo-genetic model of root-knot nematode dynamics with applications to the deployment of plant resistance

Ludovic Mailleret

with S. Nilusmas, S. Touzeau, V. Calcagno, C. Caporalino, P. Castagnone

M2P2 & IPN, UMR ISA, INRA, CNRS, Université Côte d'Azur Biocore, Inria Sophia Antipolis Méditerranée











Introduction





Nematodes

- very small slender worms (0.1-2.5 mm)
- over 40,000 species, present in virtually any ecosystem
- free living and parasites of animals and plants

Plant parasitic nematodes

- \sim 4,000 species, causing billions of dollars of crop losses each year (temperate & tropical agrosystems
- root knot nematodes (RKN) rank first in terms of damage at the world scale

Root knot nematodes

- polyphagous (> 5,000 host plants), distributed worlwide, but sedentary
- cause galls on roots, which alter plants development





Introduction





Nematodes

- very small slender worms (0.1-2.5 mm)
- over 40,000 species, present in virtually any ecosystem
- free living and parasites of animals and plants

Plant parasitic nematodes

- \sim 4,000 species, causing billions of dollars of crop losses each year (temperate & tropical agrosystems)
- root knot nematodes (RKN) rank first in terms of damage at the world scale

Root knot nematodes

- polyphagous (> 5,000 host plants), distributed worlwide, but sedentary
- cause galls on roots, which alter plants development





Introduction









Nematodes

- very small slender worms (0.1-2.5 mm)
- over 40,000 species, present in virtually any ecosystem
- free living and parasites of animals and plants

Plant parasitic nematodes

- \sim 4,000 species, causing billions of dollars of crop losses each year (temperate & tropical agrosystems)
- root knot nematodes (RKN) rank first in terms of damage at the world scale

Root knot nematodes

- polyphagous (> 5,000 host plants), distributed worlwide, but sedentary
- cause galls on roots, which alter plants development





RKN control methods

Long relied on hardcore chemical use

- soil fumigation
- restricted or banned

Biological control offers limited options

Resistant plant based contro

- powerful eco-friendly method
- few R-genes
- R can be broken down by virulent strains, which limits the durability of the method

Aim of this work

 understand if and how it is possible to optimize the use of resistant cultivars to control RKN in seasonal agrosystems (market gardening)







RKN control methods

Long relied on hardcore chemical use

- soil fumigation
- restricted or banned

Biological control offers limited options

Resistant plant based control

- · powerful eco-friendly method
- few R-genes
- R can be broken down by virulent strains, which limits the durability of the method

Aim of this work

 understand if and how it is possible to optimize the use of resistant cultivars to control RKN in seasonal agrosystems (market gardening)









RKN control methods

Long relied on hardcore chemical use

- soil fumigation
- restricted or banned

Biological control offers limited options

Resistant plant based control

- · powerful eco-friendly method
- few R-genes
- R can be broken down by virulent strains, which limits the durability of the method

Aim of this work

 understand if and how it is possible to optimize the use of resistant cultivars to control RKN in seasonal agrosystems (market gardening)





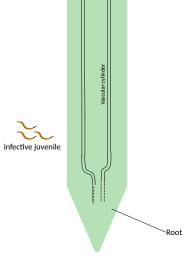




In the soil, near a plant root

- free living infective juveniles
- contact with the root and penetrate it
- giant cells formation
- maturate and produce eggs (clonal)
- released into the soil and hatch

- parasites with a free-living stage
- causing an epidemic within a population of roots



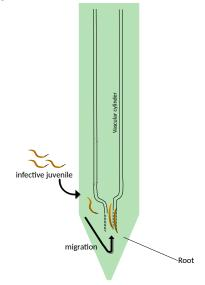




In the soil, near a plant root

- free living infective juveniles
- contact with the root and penetrate it
- giant cells formation
- maturate and produce eggs (clonal)
- released into the soil and hatch

- parasites with a free-living stage
- causing an epidemic within a population of roots

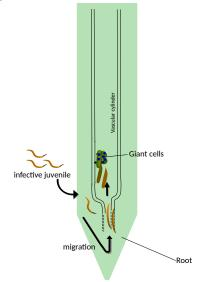




In the soil, near a plant root

- free living infective juveniles
- contact with the root and penetrate it
- giant cells formation
- maturate and produce eggs (clonal)
- released into the soil and hatch

- parasites with a free-living stage
- causing an epidemic within a population of roots



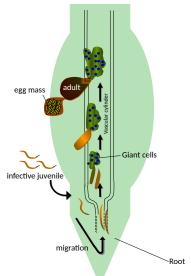




In the soil, near a plant root

- free living infective juveniles
- · contact with the root and penetrate it
- giant cells formation
- maturate and produce eggs (clonal)
- released into the soil and hatch

- parasites with a free-living stage
- causing an epidemic within a population of roots

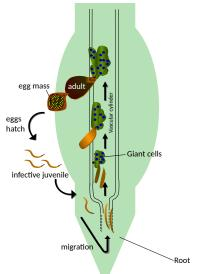




In the soil, near a plant root

- free living infective juveniles
- contact with the root and penetrate it
- giant cells formation
- maturate and produce eggs (clonal)
- released into the soil and hatch

- parasites with a free-living stage
- causing an epidemic within a population of roots



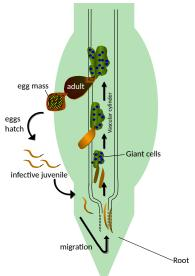




In the soil, near a plant root

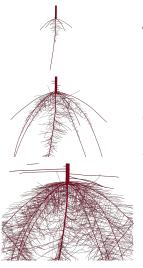
- free living infective juveniles
- contact with the root and penetrate it
- giant cells formation
- maturate and produce eggs (clonal)
- released into the soil and hatch

- parasites with a free-living stage
- causing an epidemic within a population of roots





An epidemic among a growing population



Along the course of a season

- plant root system grows
- recruits new infective nematodes

Nematode infection represses plant roots development

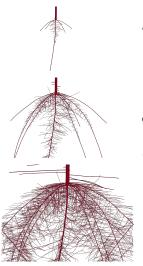
An unusual epidemic

- parasites with a free-living stage
- developing on a growing population
- whose growth is negatively affected by infectior
- in a seasonal context





An epidemic among a growing population



Along the course of a season

- plant root system grows
- recruits new infective nematodes

Nematode infection represses plant roots development

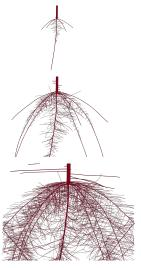
An unusual epidemic

- parasites with a free-living stage
- developing on a growing population
- whose growth is negatively affected by infectior
- in a seasonal context





An epidemic among a growing population



Along the course of a season

- plant root system grows
- recruits new infective nematodes

Nematode infection represses plant roots development

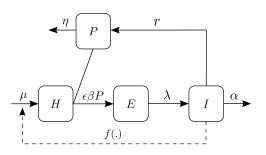
An unusual epidemic

- parasites with a free-living stage
- developing on a growing population
- whose growth is negatively affected by infection
- in a seasonal context





Compartmental model



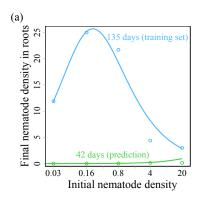
$$\begin{cases} \dot{P} = -\beta PH - \eta P + rI \\ \dot{H} = \mu f(H, E, I) - \epsilon \beta PH \\ \dot{E} = \epsilon \beta PH - \lambda E \\ \dot{I} = \lambda E - \alpha I \end{cases}$$

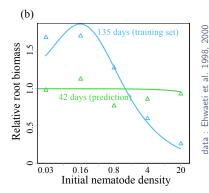
- P free living nematodes
- *H* healthy root sites
- E maturating nematodes
- I egg laying nematodes





Model fitting





Parameterization

- most parameter values were found in literature
- some had to be estimated from experimental data: β, f(.)

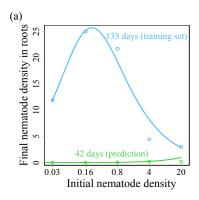
Scenarios derivation


- \pm 30% parameters
- low, medium (default), high extreme scenarios



(n-

Model fitting





Parameterization

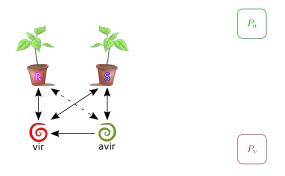
- most parameter values were found in literature
- some had to be estimated from experimental data: β, f(.)

Scenarios derivation

- ± 30% parameters
- low, medium (default), high, extreme scenarios



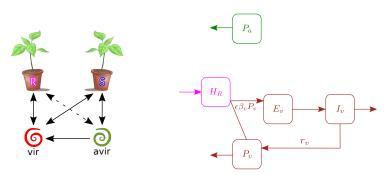
(n



- plants are either R or S
- nematode pop. structured in avirulent and virulent phenotypes
- avirulents do not develop on R plants
- both avirulents and virulents develop on S plants
- ullet a fraction δ of avirulent offspring turns into virulent



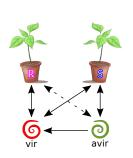


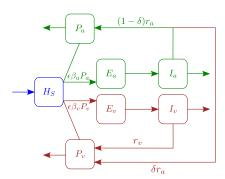


- plants are either R or S
- nematode pop. structured in avirulent and virulent phenotypes
- avirulents do not develop on R plants
- both avirulents and virulents develop on S plants
- a fraction δ of avirulent offspring turns into virulent





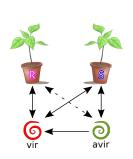


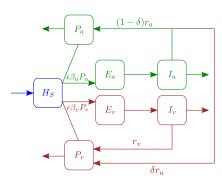


- plants are either R or S
- nematode pop. structured in avirulent and virulent phenotypes
- avirulents do not develop on R plants
- both avirulents and virulents develop on S plants
- a fraction δ of avirulent offspring turns into virulent








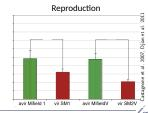


Fitness costs of virulence

• infectiveness: $\beta_v = (1 - w_\beta)\beta_a$

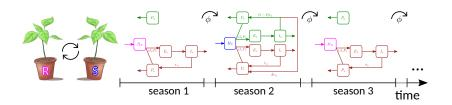
• reproduction: $r_v = (1 - w_r)r_a$







Seasonal context, crop rotations, optimization



Seasonal agrosystems

- crops planted and harvested sequentially over time
- cultivar rotations to enhance crop yield (vs. pure S and pure R)

Yield proxy


Cumulated Healthy Root Density

$$\overline{CHRD} = \frac{1}{n} \sum_{\text{seasons}} \int_0^T H(\tau) d\tau$$





Seasonal context, crop rotations, optimization



Seasonal agrosystems

- crops planted and harvested sequentially over time
- cultivar rotations to enhance crop yield (vs. pure S and pure R)

Yield proxy


Cumulated Healthy Root Density

$$\overline{CHRD} = \frac{1}{n} \sum_{\text{seasons}} \int_0^T H(\tau) d\tau$$





Seasonal context, crop rotations, optimization



Seasonal agrosystems

- crops planted and harvested sequentially over time
- cultivar rotations to enhance crop yield (vs. pure S and pure R)

Yield proxy

Cumulated Healthy Root Density

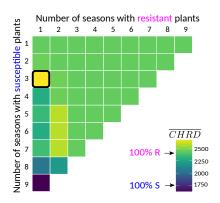
$$\overline{\textit{CHRD}} = \frac{1}{n} \sum_{\text{seasons}} \int_0^T H(\tau) d\tau$$





Optimal cultivar rotation

default scenario, 10 seasons



 computation of all periodic crop rotations over given time horizon

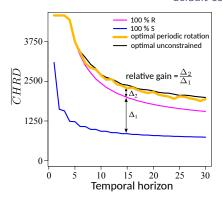
best rotation > pure R > pure S





Optimal cultivar rotation

default scenario



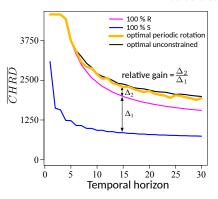
- R efficacy quickly drops with temporal horizon
- optimal periodic rotation nearly as efficient as the best strategy

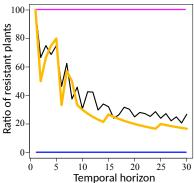
 optimal R plants ratio much lower than agricultural practice (pure R)



Optimal cultivar rotation

default scenario





- R efficacy quickly drops with temporal horizon
- optimal periodic rotation nearly as efficient as the best strategy

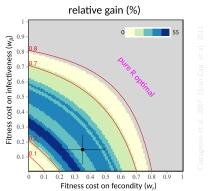
 optimal R plants ratio much lower than agricultural practice (pure R)





R characteristics: fitness costs of virulence

default scenario, 15 seasons



- no advantage of rotations when high or low fitness costs
- experimental data (*Mi*-tomato):
 >30% gain with optimal rotation:

• w_r and w_β have symmetrical influence but interact negatively

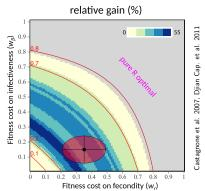
$$R_{0,\nu} = f(1 - (1 - w_{\beta})(1 - w_{r})) = f(w)$$





R characteristics: fitness costs of virulence

default scenario, 15 seasons



- no advantage of rotations when high or low fitness costs
- experimental data (Mi-tomato):
 >30% gain with optimal rotations

• w_r and w_β have symmetrical influence but interact negatively

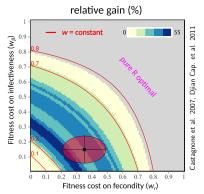
$$R_{0,\nu} = f(1 - (1 - w_{\beta})(1 - w_{r})) = f(w)$$





R characteristics: fitness costs of virulence

default scenario, 15 seasons



- no advantage of rotations when high or low fitness costs
- experimental data (Mi-tomato):
 >30% gain with optimal rotations

• w_r and w_β have symmetrical influence but interact negatively

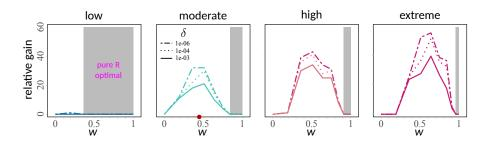
$$R_{0,\nu} = f(1-(1-w_{\beta})(1-w_{r})) = f(w)$$





Fitness cost \times epidemiological scenarios

15 seasons, different virulence emergence rates



- strong influence of disease severity on advantage of rotations: increases with severity
- gain maximized for medium fitness costs

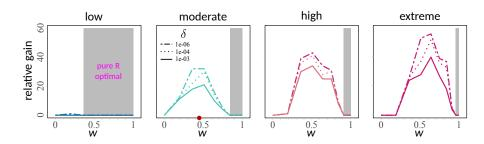
 mild influence of virulence emergence rate on advantage of rotations: decreases with rate





Fitness cost \times epidemiological scenarios

15 seasons, different virulence emergence rates



- strong influence of disease severity on advantage of rotations: increases with severity
- gain maximized for medium fitness costs

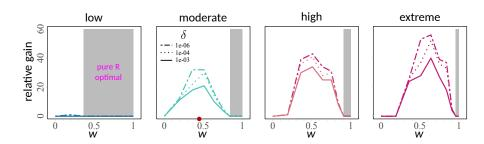
 mild influence of virulence emergence rate on advantage of rotations: decreases with rate





Fitness cost \times epidemiological scenarios

15 seasons, different virulence emergence rates



- strong influence of disease severity on advantage of rotations: increases with severity
- gain maximized for medium fitness costs

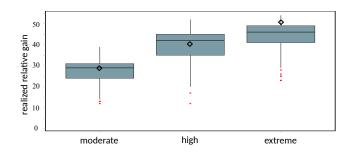
 mild influence of virulence emergence rate on advantage of rotations: decreases with rate





Robustness

15 seasons, $\pm 10\%$ on all parameter values



- sub-optimal rotations always outperform pure R strategies
- benefit of optimal rotations little affected by uncertainty on parameters





Alternating R and S cultivars

- more efficient than classical agricultural practice
- optimal periodic rotations approach best deployment performance

Fitness costs of virulence

- interact negatively
- 1 large cost + 1 small cost > 2 medium costs

Optimal rotations significantly outperform pure R

- when nematode infestation is moderate to severe
- when fitness costs are medium
- over longer time scales (not shown)

Robustness





Alternating R and S cultivars

- more efficient than classical agricultural practice
- optimal periodic rotations approach best deployment performance

Fitness costs of virulence

- interact negatively
- 1 large cost + 1 small cost > 2 medium costs

Optimal rotations significantly outperform pure R

- when nematode infestation is moderate to severe
- when fitness costs are medium
- over longer time scales (not shown)

Robustness





Alternating R and S cultivars

- more efficient than classical agricultural practice
- optimal periodic rotations approach best deployment performance

Fitness costs of virulence

- interact negatively
- 1 large cost + 1 small cost > 2 medium costs

Optimal rotations significantly outperform pure R

- when nematode infestation is moderate to severe
- when fitness costs are medium
- over longer time scales (not shown)

Robustness





Alternating R and S cultivars

- more efficient than classical agricultural practice
- optimal periodic rotations approach best deployment performance

Fitness costs of virulence

- interact negatively
- 1 large cost + 1 small cost > 2 medium costs

Optimal rotations significantly outperform pure R

- when nematode infestation is moderate to severe
- when fitness costs are medium
- over longer time scales (not shown)

Robustness





Thank You!





Appendix: $R_{0,\nu}$

Season-to-season basic reproduction number of virulent nematodes

$$R_{0,v} = \phi \exp \left(\left[\left((\mathbf{1} - \mathbf{w}_{\beta})(\mathbf{1} - \mathbf{w}_{r}) \frac{\epsilon r}{\alpha} - 1 \right) \left(H_{0} + \frac{\mu T}{2} \right) \beta - \eta \right] T \right)$$

- obtained from the \dot{P}_{v}/P_{v} dynamics
- in the limit $P_a, P_v \rightarrow 0$
- assuming E and I at quasi-equilibrium

