

The relational and informational organisation in the orbital and medial prefrontal cortex A study using virtual experimentation

Bhargav Teja Nallapu, Frédéric Alexandre

▶ To cite this version:

Bhargav Teja Nallapu, Frédéric Alexandre. The relational and informational organisation in the orbital and medial prefrontal cortex A study using virtual experimentation. NeuroFrance, the international conference of the french society of Neuroscience, May 2019, Marseille, France. 2019. hal-02388181

HAL Id: hal-02388181 https://inria.hal.science/hal-02388181

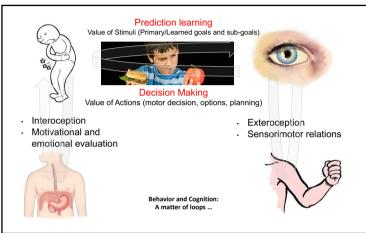
Submitted on 1 Dec 2019

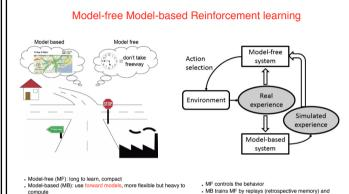
HAL is a multi-disciplinary open access archive for the deposit and dissemination of scientific research documents, whether they are published or not. The documents may come from teaching and research institutions in France or abroad, or from public or private research centers. L'archive ouverte pluridisciplinaire **HAL**, est destinée au dépôt et à la diffusion de documents scientifiques de niveau recherche, publiés ou non, émanant des établissements d'enseignement et de recherche français ou étrangers, des laboratoires publics ou privés.

The relational and informational organisation in the orbital and medial prefrontal cortex

A study using virtual experimentation Bhargav Teja Nallapu, Frederic Alexandre bhargav.teja-nallapu@inria.fr

INRIA, Institute of Neurodegenerative Diseases, LaBRI Bordeaux

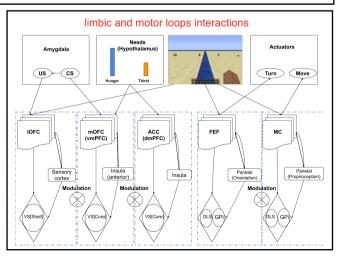




With forward models, goal-driven strategies more tractable than

Role of the limbic loops: Foraging or decision between several targets?

IOFC: learns values of stimuli (pavlov); menu dependent; sensory representation of rewards, consummatory behavior, Model Based; select the best two options mOFC: reward representation for preparatory behavior (operant, Model Free), integrate levels of need; value difference signal; decide for the goal ACC: integrate cost of effort to decide for the action; inverse value difference signal; if strong signal of conflict, ask for a switch



Autonomous learning

We define our goals by ourselves

- detection of primary reinforcers
- learning of secondary reinforcers
- attentional processes

We have a motivation to act :

- Fundamental needs
- · intrinsic motivation
- goal-driven behavior

and

- We self-evaluate our performances
- We associate different kinds of learning and information representation
- We cumulate and re-exploit previously learnt knowledge and strategies in different context

Defining executive control for a cognitive agent in ecological conditions by autonomous learning

- Role of the loops between the frontal cortex and the basal ganglia for predicting values, decision making and planning
- The limbic loops decide for the goal and the action
- The associative loops bias the default behavior
- The motor loops execute the behavior
- Forward models associated with limbic and associative loops

28... Sensory Cortex

Sensory Cortex Sensory Cortex Action space Action space Action space Timble Cortex Timble

References

[Alexander et al., 1986] Alexander, G., DeLong, M., and Strick, P. (1986). Parallel organization of functionally segregated circuits linking basal ganglia and cortex. An Rev. Neurosci., 9:357–381. [Johnson et al., 2016] Johnson, M., Hofmann, K., Hutton,

T., and Bignell, D. (2016). The malmo platform for artificial intelligence experimentation

[Krack et al., 2010] "Deep brain stimulation: from neurology to psychiatry?." Trends in neurosciences 33.10 (2010): 474-484.

[Rushworth MFS, et al.. 2012] Valuation and decisionmaking in frontal cortex: one or many serial or parallel systems?, Curr Opin Neurobiol (2012)

