

# About Two Disinherited Sides of Statistics: Data Units and Computational Saving

Christophe Biernacki, Alexandre Lourme, Maxime Brunin, Alain A. Celisse

## ▶ To cite this version:

Christophe Biernacki, Alexandre Lourme, Maxime Brunin, Alain A. Celisse. About Two Disinherited Sides of Statistics: Data Units and Computational Saving. Statlearn 2017, Apr 2017, Lyon, France. pp.1-56. hal-01665905

## HAL Id: hal-01665905 https://inria.hal.science/hal-01665905

Submitted on 18 Dec 2017

**HAL** is a multi-disciplinary open access archive for the deposit and dissemination of scientific research documents, whether they are published or not. The documents may come from teaching and research institutions in France or abroad, or from public or private research centers. L'archive ouverte pluridisciplinaire **HAL**, est destinée au dépôt et à la diffusion de documents scientifiques de niveau recherche, publiés ou non, émanant des établissements d'enseignement et de recherche français ou étrangers, des laboratoires publics ou privés.

### About Two Disinherited Sides of Statistics: Data Units and Computational Saving

### C. Biernacki

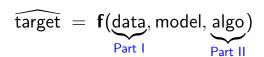
8<sup>th</sup> ed. of the STATLEARN workshop "Challenging problems in Statistical Learning" April 6-7, 2017, Lyon (France)







Synopsis of the talk



Units in model-based clustering 0000 000 00000 Units in model-based co-clustering 000 0000 00000

## Part I

## Unifying Data Units and Models in Statistics Focus on (Co)-Clustering

Joint work with A. Lourme (Bordeaux University)

Units in model-based clustering 0000 000 00000

Units in model-based co-clustering 000 0000 00000

### Quizz!

$$y = \beta x^2 + e$$

- Is it a linear regression on co-variates (x<sup>2</sup>)?
- Is it a quadratic regression on co-variates x?

## Both!

Units in model-based co-clustering 000 0000 00000

### Take home message

Units are entirely interrelated with models

This part:

- Be aware that interpretation of ("classical") models is unit dependent
- $\blacksquare$  Models should even be revisited as a couple units  $\times$  "classical" models
- Opportunity for cheap/wide/meaningful enlarging of "classical" model families
- Focus on model-based (co-)clustering but larger potential impact

### General (model-based) statistical framework

#### Data:

Whole data set composed by n objects, described by d variables

 $\mathbf{x} = (\mathbf{x}_1, \dots, \mathbf{x}_n)$  with  $\mathbf{x}_i = (x_{i1}, \dots, x_{id}) \in \mathbb{X}$ 

Each x<sub>i</sub> value is provided with a unit id

We note "id" since units are often user defined (a kind of canonical units)

Model:

• A  $\mathsf{pdf}^1$  family, indexed by  $\mathbf{m} \in \mathbb{M}^2$ 

$$\boldsymbol{p}_{\boldsymbol{\mathsf{m}}} = \{ \cdot \in \mathbb{X} \mapsto \boldsymbol{p}(\cdot; \boldsymbol{\theta}) : \boldsymbol{\theta} \in \boldsymbol{\Theta}_{\boldsymbol{\mathsf{m}}} \}$$

With  $p(\cdot; \theta)$  a (parametric) pdf and  $\Theta_m$  a space where evolves this parameter

Target:

$$\widehat{\mathsf{target}} = \mathbf{f}(\mathbf{x}, \mathsf{p}_{\mathbf{m}})$$

Unit id is hidden everywhere and could have consequences on the target estimation!

<sup>&</sup>lt;sup>1</sup>probability density function

<sup>&</sup>lt;sup>2</sup>Often, the index  $\mathbf{m}$  is confounded with the distribution family itself as a shortcut

Units in model-based clustering 0000 000 00000 Units in model-based co-clustering 000 0000 00000

### Changing the data units

Principle of data units transformation u:

$$\begin{array}{rcccc} u: & \mathbb{X} = \mathbb{X}^{id} & \longrightarrow & \mathbb{X}^u \\ & x = x^{id} = id(x) & \longmapsto & x^u = u(x) \end{array}$$

- $\blacksquare$  u is a bijective mapping to preserve the whole data set information quantity
- We denote by  $\mathbf{u}^{-1}$  the reciprocal of  $\mathbf{u}$ , so  $\mathbf{u}^{-1} \circ \mathbf{u} = \mathbf{id}$
- Thus, id is only a particular unit u
- Often a meaningful restriction<sup>3</sup> on **u**: it proceeds lines by lines and rows by rows

$$\mathbf{u}(\mathbf{x}) = (\mathbf{u}(\mathbf{x}_1), \dots, \mathbf{u}(\mathbf{x}_n)) \quad \text{with} \quad \mathbf{u}(\mathbf{x}_i) = (\mathbf{u}_1(x_{i1}), \dots, \mathbf{u}_d(x_{id}))$$

- Advantage to respect the variable definition, transforming only its unit
- **u**( $\mathbf{x}_i$ ) means that **u** applied to the data set  $\mathbf{x}_i$ , restricted to the single individual *i*
- **u**<sub>j</sub> corresponds to the specific (bijective) transformation unit associated to variable j

<sup>&</sup>lt;sup>3</sup>Possibility to relax this restriction, including for instance linear transformations involved in PCA (principal component analysis). But the variable definition is no longer respected.

### Revisiting units as a modelling component

Explicitly exhibiting the "canonical" unit id in the model

 $\mathsf{p}_{\mathsf{m}} = \{ \cdot \in \mathbb{X} \mapsto \mathsf{p}(\cdot; \boldsymbol{\theta}) : \boldsymbol{\theta} \in \Theta_{\mathsf{m}} \} = \{ \cdot \in \mathbb{X}^{\mathsf{id}} \mapsto \mathsf{p}(\cdot; \boldsymbol{\theta}) : \boldsymbol{\theta} \in \Theta_{\mathsf{m}} \} = \mathsf{p}_{\mathsf{m}}^{\mathsf{id}}$ 

- Thus the variable space and the probability measure are embedded
- As the standard probability theory: a couple (variable space, probability measure)!
- Changing id into  $\mathbf{u}$ , while preserving  $\mathbf{m}$ , is expected to produce a new modelling

$$\mathsf{p}_{\mathsf{m}}^{\mathsf{u}} = \{ \cdot \in \mathbb{X}^{\mathsf{u}} \mapsto \mathsf{p}(\cdot; \boldsymbol{\theta}) : \boldsymbol{\theta} \in \Theta_{\mathsf{m}} \}.$$

A model should be systematically defined by a couple (u,m), denoted by  $p_m^u$ 

### Interpretation and identifiability of $p_m^u$

Standard probability theory (again): there exists a measure  $u^{-1}(m)$  s.t.<sup>4</sup>

$$u^{-1}(m)\in\{m'\in\mathbb{M}:p^{id}_{m'}=p^u_m\}$$

There exists two alternative interpretations of strictly the same model:

- p<sup>u</sup><sub>m</sub>: data measured with unit u arise from measure m;
- **p** $_{u^{-1}(m)}^{id}$ : data measured with unit id arise from measure  $u^{-1}(m)$
- Two points of view:

### Statistician

The model  $p_m^u$  is not identifiable over the couple (m, u)

### Practitioner

Freedom to choose the interpretation which is the most meaningful for him

<sup>&</sup>lt;sup>4</sup>This set is usually restricted to a single element

Units in model-based clustering 0000 000 00000

Units in model-based co-clustering 000 0000 00000

### Opportunity for designing new models

Great opportunity to build easily numerous new meaningful models p<sub>m</sub><sup>u</sup>!

- Just combine a standard model family  $\{\mathbf{m}\}$  with a standard unit family  $\{\mathbf{u}\}$
- New family can be huge! Combinatorial problems can occur...
- Some model stability can exist in some (specific) cases:  $\mathbf{m} = \mathbf{u}^{-1}(\mathbf{m})$

### Model selection

As any model, possible to choose between  $p_{\textbf{m}_1}^{\textbf{u}_1}$  and  $p_{\textbf{m}_2}^{\textbf{u}_2}$ 

However, caution when using likelihood-based model selection criteria (as BIC)

- Prohibited to compare  $\mathbf{m}_1$  in unit  $\mathbf{u}_1$  and  $\mathbf{m}_2$  in unit  $\mathbf{u}_2$
- But allowed after transforming in identical unit id
- Thus compare their equivalent expression:  $p_{u_1^{-1}(m_1)}^{id}$  and  $p_{u_2^{-1}(m_2)}^{id}$
- Example for abs. continuous x and differentiable u, the density transform in id is:

$$\mathsf{p}^{\mathsf{id}}_{\mathsf{u}^{-1}(\mathsf{m})} = \{ \cdot \in \mathbb{X}^{\mathsf{id}} \mapsto \mathsf{p}(\mathsf{u}(\cdot); \boldsymbol{\theta}) \ \times \ |\mathsf{J}^{\mathsf{u}}(\cdot)| : \boldsymbol{\theta} \in \Theta_{\mathsf{m}} \}$$

with  $J^u(\cdot)$  the Jacobian associated to the transformation u

### Focus on the clustering target

A current challenge is to enlarge model collection. . . and units could contribute to it!

Model: mixture model **m** of parameter  $\boldsymbol{\theta} = \{\pi_k, \boldsymbol{\alpha}_k\}_{k=1}^{g}$ 

$$\mathsf{p}_{\mathsf{m}}(\boldsymbol{x};\boldsymbol{\theta}) = \sum_{k=1}^{g} \pi_k \mathsf{p}(\boldsymbol{x};\boldsymbol{\alpha}_k)$$

- g is the number of clusters
- Clusters correspond to a hidden partition  $\mathbf{z} = (z_1, \ldots, z_n)$ , where  $z_i \in \{1, \ldots, g\}$
- $\pi_k = p(Z = k)$  and  $p(\mathbf{x}; \alpha_k) = p(\mathbf{X} = \mathbf{x} | Z = k)$

**Target**: estimate **z** (and often g)

- Estimate  $\hat{\theta}_{m}$  by maximum likelihood (typically)
- Estimate z by the MAP principle 2̂<sub>i</sub> = arg max<sub>k∈{1,...,g</sub>} p(Z<sub>i</sub> = k|X<sub>i</sub> = x<sub>i</sub>; θ̂<sub>m</sub>)
   Estimate g by BIC or ICL criteria typically (maximum likelihood based criteria)

Units in model-based clustering ••••• ••••• •••••• Units in model-based co-clustering 000 0000 00000

### Outline

#### 1 Introduction

#### 2 Units in model-based clustering

#### Scale units and parsimonious Gaussians

Non scale units and Gaussians

Units and Poissons

#### 3 Units in model-based co-clustering

Model for different kinds of data

Units and Bernoulli

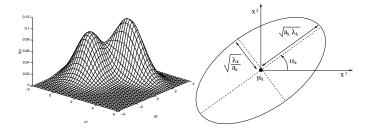
Units and multinomial

### 14 spectral models on $\Sigma_k$

 $\mathbb{X} = \mathbb{R}^d$ 

- d-variate Gaussian model **m**:  $p_m(\cdot; \alpha_k) = \mathcal{N}_d(\mu_k, \Sigma_k)$
- [Celeux & Govaert, 1995]<sup>5</sup> propose the following eigen decomposition





<sup>&</sup>lt;sup>5</sup>Celeux, G., and Govaert, G.. Gaussian parsimonious clustering models. Pattern Recognition, 28(5), 781-793 (1995).

Units in model-based clustering OOOO OOOO OOOOO Units in model-based co-clustering 000 0000 00000

### Scale unit invariance

• Consider scale unit transformation  $\mathbf{u}(\mathbf{x}) = \mathbf{D}\mathbf{x}$ , with diagonal  $\mathbf{D} \in \mathbb{R}^{d \times d}$ 

Very current transformation: standard units (mm, cm), standardized units

- Biernacki & Lourme, 2014] listed models where invariance holds (8 among 14)
  - The general model is invariant:

$$[\lambda_k \boldsymbol{S}_k \boldsymbol{\Lambda}_k \boldsymbol{S}'_k] = \boldsymbol{\mathsf{u}}^{-1}([\lambda_k \boldsymbol{S}_k \boldsymbol{\Lambda}_k \boldsymbol{S}'_k])$$

An example of not invariant model:

$$[\lambda_k \boldsymbol{S} \boldsymbol{\Lambda}_k \boldsymbol{S}'] \neq \boldsymbol{\mathsf{u}}^{-1}([\lambda_k \boldsymbol{S} \boldsymbol{\Lambda}_k \boldsymbol{S}'])$$

Do not forget to compare all models  $\mathbf{m}' = \mathbf{u}^{-1}(\mathbf{m})$  in unit id for BIC / ICL validity

Use the Rmixmod package

### Illustration on the Old Faithful geyser data set

- All models are with free proportions  $(\pi_k)$
- All ICL values are expressed with the initial unit id=min×min
- We observe the effect of unit on the ICL ranking for some models
- Cheap opportunity to enlarge the model family!

	$\mathbf{id} = (min,min)$		$\mathbf{u}^{scale_1} = (sec, min)$		$\mathbf{u}^{scale_2} = (stand,stand)$	
family	m	ICL <sup>id</sup>	m	ICL <sup>id</sup>	m	ICL <sup>id</sup>
All mod.	$[\lambda_k \boldsymbol{S} \boldsymbol{\Lambda}_k \boldsymbol{S}']$	1 160.3	$[\lambda_k \boldsymbol{S} \boldsymbol{\Lambda}_k \boldsymbol{S}']$	1 158.7	$[\lambda_k \boldsymbol{S}_k \boldsymbol{\Lambda} \boldsymbol{S}'_k]$	1 160.3
General mod.	$[\lambda_k \boldsymbol{S}_k \boldsymbol{\Lambda}_k \boldsymbol{S}_k']$	1 161.4	$[\lambda_k \boldsymbol{S}_k \boldsymbol{\Lambda}_k \boldsymbol{S}_k']$	1 161.4	$[\lambda_k \boldsymbol{S}_k \boldsymbol{\Lambda}_k \boldsymbol{S}_k']$	1 161.4

### Outline

#### 1 Introduction

#### 2 Units in model-based clustering Scale units and parsimonious Gaussians Non scale units and Gaussians

Units and Poissons

#### 3 Units in model-based co-clustering

Model for different kinds of data

- Units and Bernoulli
- Units and multinomial

### Prostate cancer data of [Biar & Green, 1980]<sup>8</sup>

- Individuals: 506 patients with prostatic cancer grouped on clinical criteria into two Stages 3 and 4 of the disease
- Variables: d = 12 pre-trial variates were measured on each patient, composed by
  - Eight continuous variables (age, weight, systolic blood pressure, diastolic blood pressure, serum haemoglobin, size of primary tumour "SZ", index of tumour stage and histolic grade, serum prostatic acid phosphatase "AP")
  - Two ordinal variables (performance rating, cardiovascular disease history)
  - Two categorical variables with various numbers of levels (electrocardiogram code, bone metastases)
- Some missing data: 62 missing values ( $\approx 1\%$ )
- Two historical units for performing the clustering task:
  - Raw units id: [McParland & Gormley, 2015]<sup>6</sup>
  - Transformed data u: since SZ and AP are skewed, [Jorgensen & Hunt, 1996]<sup>7</sup> propose

$$\mathbf{u}_{SZ} = \sqrt{\cdot}$$
 and  $\mathbf{u}_{AP} = \ln(\cdot)$ 

 $<sup>^{6}\</sup>text{McParland},$  D. and Gormley, I. C. (2015). Model based clustering for mixed data: clustmd. arXiv preprint arXiv:1511.01720.

<sup>&</sup>lt;sup>7</sup> Jorgensen, M. and Hunt, L. (1996). Mixture model clustering of data sets with categorical and continuous variables. In Proceedings of the Conference ISIS, volume 96, pages 375–384.

<sup>&</sup>lt;sup>8</sup>Byar DP, Green SB (1980): Bulletin Cancer, Paris 67:477-488

Units in model-based clustering ○○○○ ○○○○ ○○○○○ Units in model-based co-clustering 000 0000 00000

### Clustering with the MixtComp software [Biernacki et al., 2016]<sup>9</sup>

Model m in Mixtcomp: full mixed data x = (x<sup>cont</sup>, x<sup>cat</sup>, x<sup>ordi</sup>, x<sup>int</sup>, x<sup>rank</sup>) (missing data are allowed also) are simply modeled by inter conditional independence

$$\mathsf{p}(\mathsf{x}; \boldsymbol{\alpha}_k) = \mathsf{p}(\mathsf{x}^{cont}; \boldsymbol{\alpha}_k^{cont}) \times \mathsf{p}(\mathsf{x}^{cat}; \boldsymbol{\alpha}_k^{cat}) \times \mathsf{p}(\mathsf{x}^{ordi}; \boldsymbol{\alpha}_k^{ordi}) \times \dots$$

In addition, for symmetry between types, intra conditional independence for each Results:

- New units u<sub>SZ</sub> and u<sub>AP</sub> are selected by ICL
- New units allow to select two groups and provides a lower error rate




Table : MixtComp model on raw units: 11% misclassified

Table : MixtComp model on new units: 9% misclassified

 $<sup>^{9}\</sup>mbox{MixtComp}$  is a clustering software developped by Biernacki C., lovleff I. and Kubicki V. and freely available on the MASSICCC web platform https://massiccc.lille.inria.fr/

Units in model-based clustering

Units in model-based co-clustering 000 0000 00000

### Outline

#### 1 Introduction

#### 2 Units in model-based clustering

Scale units and parsimonious Gaussians

- Non scale units and Gaussians
- Units and Poissons

#### 3 Units in model-based co-clustering

Model for different kinds of data

- Units and Bernoulli
- Units and multinomial

### Which units for count data?

- Count data:  $x \in \mathbb{N}$
- Standard model **m** is Poisson:  $p(\cdot; \alpha_k) = \mathcal{P}(\lambda_k)$
- *d*-variate case  $\mathbf{x} = (x^1, \dots, x^d) \in \mathbb{N}^d$  and conditional independence by variable
- Two standards unit transformations (by variable  $j \in \{1, \dots, d\}$ ):
  - Shifted observations:  $\mathbf{u}(x^j) = x^j a_j$  with  $a_j \in \mathbb{N}$
  - Scaled observations:  $\mathbf{u}(x^j) = b_j x^j$  with  $b_j \in \mathbb{N}^*$

### Shifted example

- id: total number of educational years
- **u**<sub>shift</sub> $(\cdot) = (\cdot) 8$ : university number of educational years<sup>a</sup>

<sup>a</sup>Eight is the number of years spent by english pupils in a secondary school.

### Scaled example

- id: total number of educational years
- **u**<sub>scaled</sub>(·) = 2 × (·): total number of educational semesters

Units in model-based clustering

Units in model-based co-clustering 000 0000 00000

### Medical data

- R dataset rwm1984COUNT of [Rao et al., 2007, p.221]<sup>10</sup> and studied in [Hilbe, 2014]<sup>11</sup>
- n = 3874 patients that spent time into German hospitals during year 1984
- Patients are described through eleven mixed variables
- **m**: a MixtComp model combining Gaussian, Poisson and multinomial distributions

	variables	type	model
1	number of visits to doctor during year	count	Poisson
2	number of days in hospital	count	Poisson
3	educational level	categorical	multinomial
4	age	count	Poisson
5	outwork	binary	Bernoulli
6	gender	binary	Bernoulli
7	matrimonial status	binary	Bernoulli
8	kids	binary	Bernoulli
9	household yearly income	continous	Gaussian
10	years of education	count	Poisson
11	self employed	binary	Bernoulli

<sup>&</sup>lt;sup>10</sup>Rao, C. R., Miller, J. P., and Rao, D. C. (2007). Handbook of statistics: epidemiology and medical statistics, volume 27. Elsevier.

<sup>&</sup>lt;sup>11</sup>Hilbe, J. M. (2014). Modeling count data. Cambridge University Press.

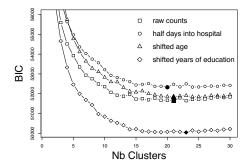
Units in model-based co-clustering 000 0000 00000

### Several units for count data

Four unit systems are sequentially considered differing over the count data

- u<sub>1</sub> = id: original unit
- u<sub>2</sub>: the time spent into hospital is counted in half days instead of days
- $\blacksquare$  u<sub>3</sub>: the minimum of the age series is deduced from all ages leading to shifted ages
- $\blacksquare$  u<sub>4</sub>: the min. of years of edu. is deduced from the series leading to shifted years of edu.

BIC selects 23 clusters obtained under shifted years of education



### Specific transformation for RNA-seq data

- A sample of RNA-seq gene expressions arising from the rat count table of http://bowtie-bio.sourceforge.net/recount/
- 30000 genes described by 22 counting descriptors
- Remove genes with low expression (classical): 6173 genes finally
- Two different processes for dealing with data:
  - Standard [Rau *et al.*, 2015]<sup>12</sup>:  $\mathbf{u} = \mathbf{id}$  and  $\mathbf{m}$  is Poisson mixture
  - "RNA-seq unit" [Gallopin et al., 2015]<sup>13</sup>:

 $\mathbf{u}(\cdot) = ln(scaled normalization(\cdot))$ 

is a transformation being motivated by genetic considerations and **m** is Gaussian mixture Experiment with 30 clusters (as in [Gallopin *et al.*, 2015])

model	data	BIC
Poisson	raw unit	2 615 654
Gaussian	transformed	909 190

<sup>&</sup>lt;sup>12</sup>Rau, A., Maugis-Rabusseau, C., Martin-Magniette, M.-L. and Celeux, G. (2015). Co-expression analysis of high-throughput transcriptome sequencing data with Poisson mixture models. Bioinformatics, 31 (9), 1420-1427.

<sup>&</sup>lt;sup>13</sup>Gallopin, M., Rau, A., Celeux, G., and Jaffrézic, F. (2015). Transformation des données et comparaison de modèles pour la classification des données rna-seq. In 47èmes Journées de Statistique de la SFdS.

Jnits in model-based clustering 0000 000 00000 Units in model-based co-clustering OO OOO OOO OOO

### Outline

#### 1 Introduction

#### 2 Units in model-based clustering

Scale units and parsimonious Gaussians

Non scale units and Gaussians

Units and Poissons

#### 3 Units in model-based co-clustering

#### Model for different kinds of data

Units and Bernoulli

Units and multinomial

Units in model-based co-clustering

### Co-clustering framework

■ It corresponds to the following specific mixture model **m** [Govaert and Nadif, 2014]<sup>14</sup>:

$$\mathsf{p}(\mathbf{x}; \boldsymbol{\theta}) = \sum_{(\mathbf{z}, \mathbf{w})} \prod_{i, j} \pi_{z_i} \rho_{w_j} \mathsf{p}(x_i^j; \boldsymbol{\alpha}_{z_i w_j})$$


- **z**: partition in g<sub>r</sub> rows
- w: partition in g<sub>c</sub> columns
- **z**  $\perp$  **w** and  $x_i^j | (z_i, w_j) \perp x_{i'}^{j'} | (z_{i'}, w_{j'})$
- Distribution  $p(\cdot; \alpha_{z_i w_i})$  depends on the kind of data
  - Binary data:  $x_i^j \in \{0, 1\}, p(\cdot; \alpha_{kl}) = \mathcal{B}(\alpha_{kl})$
  - Categorical data with *m* levels:
    - $\mathbf{x}_{i}^{j} = \{x_{i}^{jh}\} \in \{0,1\}^{m}$  with  $\sum_{h=1}^{m} x_{i}^{jh} = 1$  and  $p(\cdot; \boldsymbol{\alpha}_{kl}) = \mathcal{M}(\boldsymbol{\alpha}_{kl})$  with  $\boldsymbol{\alpha}_{kl} = \{\alpha_{k}^{jh}\}$
  - Count data:  $x_i^j \in \mathbb{N}$ ,  $p(\cdot; \alpha_{kl}) = \mathcal{P}(\mu_k \nu_l \gamma_{kl})$
  - Continuous data:  $x_i^j \in \mathbb{R}$ ,  $p(\cdot; \alpha_{kl}) = \mathcal{N}(\mu_{kl}, \sigma_{kl}^2)$
- BlockCluster [Bhatia et al., 2015]<sup>15</sup> is an R package for co-clustering

 $<sup>^{14}\</sup>text{G}.$  Govaert and M. Nadif (2014). Co-clustering: models, algorithms and applications. ISTE, Wiley. ISBN 978-1-84821-473-6.

<sup>&</sup>lt;sup>15</sup>P. Bhatia, S. Iovleff, G. Govaert (2015). Blockcluster: An R Package for Model Based Co-Clustering. *Journal of Statistical Software*, in press.

Units in model-based clustering 0000 000 00000 Units in model-based co-clustering OOO 0000 0000

### Binary illustration



Units in model-based clustering 0000 000 00000 Units in model-based co-clustering OOO OOO OOO

### Outline

#### 1 Introduction

#### 2 Units in model-based clustering

Scale units and parsimonious Gaussians

Non scale units and Gaussians

Units and Poissons

#### 3 Units in model-based co-clustering

Model for different kinds of data

#### Units and Bernoulli

Units and multinomial

Units in model-based co-clustering

### SPAM E-mail Database<sup>17</sup>

- n = 4601 e-mails composed by 1813 "spams" and 2788 "good e-mails"
- d = 48 + 6 = 54 continuous descriptors<sup>16</sup>
  - 48 percentages that a given word appears in an e-mail ("make", "you'...)
  - 6 percentages that a given char appears in an e-mail (";", "\$"...)
- Transformation of continuous descriptors into binary descriptors

$$x_i^j = \begin{cases} 1 & \text{if word/char } j \text{ appears in e-mail } i \\ 0 & \text{otherwise} \end{cases}$$

### Two different units considered for variable $j \in \{1, \dots, 54\}$

■ id<sub>j</sub>: see the previous coding

**u**<sub>j</sub> $(\cdot) = 1 - (\cdot)$ : reverse the coding

 $\mathbf{u}_j(x_i^j) = \left\{ egin{array}{cc} 0 & ext{if word/char } j ext{ appears in e-mail } i \ 1 & ext{otherwise} \end{array} 
ight.$ 


<sup>&</sup>lt;sup>16</sup>There are 3 other continuous descriptors we do not use

<sup>&</sup>lt;sup>17</sup>https://archive.ics.uci.edu/ml/machine-learning-databases/spambase/


Units in model-based co-clustering

### Select the whole coding $\mathbf{u} = (\mathbf{u}_1, \dots, \mathbf{u}_d)$

- Fix  $g_l = 2$  (two individual classes) and  $g_r = 5$  (five variable classes)
- Use co-clustering in a clustering aim: just interested in indiv. classes (spams?)
- Use a "naive" algorithm to find the best u by ICL (2<sup>54</sup> possibilities)



initial unit id ICL=92682.54 error rate=0.1984



best unit u ICL=92524.57 error rate=0.2008

Units in model-based co-clustering OOO OOOO OOOO

### Result analysis of the e-mail database

- Just one variable (j = 19: "you") has a reversed coding in **u**
- Thus variable "you" has not the same coding as other variables in its column class
- Poor ICL increase with u

### Conclusion for the e-mail database

- Here initial units id have a particular meaning for the user: do not change!
- In case of unit change, it becomes essentially technic (as Manly unit is)

Units in model-based clustering 0000 000 00000 Units in model-based co-clustering

### Outline

#### 1 Introduction

#### 2 Units in model-based clustering

Scale units and parsimonious Gaussians

Non scale units and Gaussians

Units and Poissons

#### 3 Units in model-based co-clustering

Model for different kinds of data

Units and Bernoulli

Units and multinomial

### Congressional Voting Records Data Set<sup>19</sup>

- Votes for each of the n = 435 U.S. House of Representatives Congressmen
- Two classes: 267 democrats, 168 republicans
- d = 16 votes with m = 3 modalities [Schlimmer, 1987]<sup>18</sup>:
  - "yea": voted for, paired for, and announced for
  - "nay": voted against, paired against, and announced against
  - "?": voted present, voted present to avoid conflict of interest, and did not vote or otherwise make a position known
    - 1. handicapped-infants
    - 2. water-project-cost-sharing
    - 3. adoption-of-the-budget-resolution
    - 4. physician-fee-freeze
    - 5. el-salvador-aid
    - 6. religious-groups-in-schools
    - 7. anti-satellite-test-ban
    - 8. aid-to-nicaraguan-contras

- 9. mx-missile
- 10. immigration
- 11. synfuels-corporation-cutback
- 12. education-spending
- 13. superfund-right-to-sue
- 14. crime
- 15. duty-free-exports
- 16. export-administration-act-south-africa

<sup>18</sup>Schlimmer, J. C. (1987). Concept acquisition through representational adjustment. Doctoral dissertation, Department of Information and Computer Science, University of California, Irvine, CA.

<sup>19</sup>http://archive.ics.uci.edu/ml/datasets/Congressional+Voting+Records

### Allowed user meaningful recodings

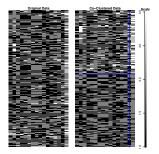
- "yea" and "nea" are arbitrarily coded (question dependent), not "?"Example:
  - 3. adoption-of-the-budget-resolution = "yes"  $\Leftrightarrow$  3. rejection-of-the-budget-resolution = "no"
- However, "?" is not question dependent

Thus, two different units considered for variable  $j \in \{1, ..., 16\}$  **i**d<sub>j</sub>:  $x_i^j = \begin{cases} (1,0,0) & \text{if voted "yea" to vote } j \text{ by congressman } i \\ (0,1,0) & \text{if voted "nay" to vote } j \text{ by congressman } i \\ (0,0,1) & \text{if voted "?" to vote } j \text{ by congressman } i \end{cases}$   $\mathbf{u} = (\mathbf{u}_1, \dots, \mathbf{u}_d): \text{ reverse the coding only for "yea" and "nea"}$   $\mathbf{u}_j(x_i^j) = \begin{cases} (0,1,0) & \text{if voted "yea" to vote } j \text{ by congressman } i \\ (1,0,0) & \text{if voted "nay" to vote } j \text{ by congressman } i \\ (0,0,1) & \text{if voted "nay" to vote } j \text{ by congressman } i \\ (0,0,1) & \text{if voted "?" to vote } j \text{ by congressman } i \end{cases}$ 

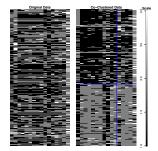
Units in model-based co-clustering

### Select the whole coding $\mathbf{u} = (\mathbf{u}_1, \dots, \mathbf{u}_d)$

- Fix  $g_l = 2$  (two individual classes) and  $g_r = 2$  (two variable classes)
- Use co-clustering in a clustering aim: just interested in political party
- Use a comprehensive algorithm to find the best u by ICL ( $2^{16} = 65536$  cases)



initial unit id ICL=5916.13 error rate=0.2850



best unit u ICL=5458.156 error rate=0.1034

Units in model-based clustering 0000 000 00000 Units in model-based co-clustering

### Result analysis of the Congressional Voting Records Data Set

Five variables has a reversed coding in u:

- 3. adoption-of-the-budget-resolution
- 7. anti-satellite-test-ban
- 9. aid-to-nicaraguan-contras
- 10. mx-missile
- 16. duty-free-exports
- Thus be aware to change the meaning of them when having a look at the figure!
- Significant ICL and error rate improvements with u

#### Conclusion for the Congressional Voting Records

- Here initial units id where arbitrary fixed: make sense to change!
- In addition, good improvement...

# Part II

# Computation Time/Accuracy Trade-off Focus on Linear Regression

Joint work with M. Brunin & A. Célisse (Lille University & CNRS & Inria)

### An unexpected behaviour...

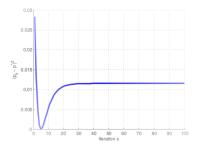
### Standard idea

The larger is the iteration number, the better is the resulting estimate

#### Not so certain...

An early stopping rule could reduce computation time while increasing accuracy

Ex.: two Gaussian univariate mixture, just proportions unknown (convex), use EM



### Take home message

Early stopping of some estimation algorithms could be statistically efficient while preserving computational time

This part:

- Identify bias/variance influence throughout the algorithm iterations
- Define an early stopping rule reaching the bias/variance trade-off
- Focus on linear regression but expected to be (much) more general

# Outline

#### 1 Introduction

2 Understanding the algorithm dynamic

3 First attempts for a stopping rule

4 Numerical simulations

### Linear regression

Usual linear regression model:

$$\mathbf{Y} = \mathbf{X}\boldsymbol{\theta}^* + \boldsymbol{\epsilon},$$

with  $\mathbf{X} \in \mathcal{M}_{n,d}(\mathbb{R})$ ,  $\operatorname{rg}(\mathbf{X}) = d$  (n > d),  $\theta^* \in \mathbb{R}^d$ ,  $\epsilon \sim \mathcal{N}_n(\mathbf{0}, \sigma^2 \mathbf{I}_n)$ 

Usual Ordinary Least Squares (OLS) parameter estimate:

$$\hat{\theta} = \arg\min_{\boldsymbol{\theta} \in \mathbb{R}^d} \underbrace{\frac{1}{2n} \|\mathbf{Y} - \mathbf{X}\boldsymbol{\theta}\|_{2,n}^2}_{g(\boldsymbol{\theta})} = (\mathbf{X}'\mathbf{X})^{-1}\mathbf{X}'\mathbf{Y}$$

Usual OLS prediction estimate:

$$\hat{\mathbf{Y}} = \mathbf{X}\hat{\mathbf{ heta}}$$

**Usual** oracle predictive accuracies of  $\hat{\theta}$  ( $\mathbf{Y}^* = \mathbf{X} \boldsymbol{\theta}^*$ , MSE=Mean Squared Error):

$$\Delta\left(\hat{\mathbf{Y}}\right) = \frac{1}{n} \left\|\hat{\mathbf{Y}} - \mathbf{Y}^*\right\|_{2,n}^2 \quad \text{or} \quad \text{MSE}\left(\hat{\mathbf{Y}}\right) = \text{E}\left[\Delta\left(\hat{\mathbf{Y}}\right)\right]$$

### Alternative estimate of the OLS

Find an estimator that performs better in terms of predictive accuracy than OLS  $\hat{ heta}$ 

Use a gradient descent algorithm to minimise  $g(\theta)$  (with fixed step  $\alpha$ ):

$$\forall k \geq 0, \quad \hat{\theta}^{(k+1)} = \hat{\theta}^{(k)} - \alpha \nabla g(\hat{\theta}^{(k)})$$

New parameter estimate (this one obtained at iteration *k*):

$$\hat{\theta}^{(k)} = \left(\mathbf{I}_d - \left(\mathbf{I}_d - \frac{\alpha}{n}\mathbf{X}'\mathbf{X}\right)^k\right)\hat{\theta} + \left(\mathbf{I}_d - \frac{\alpha}{n}\mathbf{X}'\mathbf{X}\right)^k\theta^{(0)} \qquad (\stackrel{k \to \infty}{\longrightarrow} \hat{\theta})$$

■ New predictive estimate (this one obtained at iteration *k*):

$$\hat{\mathbf{Y}}^{(k)} = \mathbf{X}\hat{\theta}^{(k)} \qquad (\overset{k \to \infty}{\longrightarrow} \hat{\mathbf{Y}})$$

### Expected predictive gain of the new estimate

Stopping at  $k < \infty$  can be better than the OLS  $(k = \infty)!$ 

Result on MSE:

$$\overline{k} = \operatorname*{argmin}_{k \in \mathbb{N}} \left\{ \mathrm{MSE}\left( \hat{\mathbf{Y}}^{(k)} \right) \right\} \quad \Rightarrow \quad \mathrm{MSE}\left( \hat{\mathbf{Y}}^{(\overline{k})} \right) < \mathrm{MSE}\left( \hat{\mathbf{Y}} \right)$$

Result on  $\Delta$  (holds with high probability):

$$k^* = \operatorname*{argmin}_{k \in \mathbb{N}} \left\{ \Delta \left( \hat{\mathbf{Y}}^{(k)} 
ight) 
ight\} \quad \Rightarrow \quad \Delta \left( \hat{\mathbf{Y}}^{(k^*)} 
ight) < \Delta \left( \hat{\mathbf{Y}} 
ight)$$

How to estimate the optimal iteration  $\overline{k}$  or  $k^*$ ?

# Scope of the current study

This is a toy study

Since the OLS is available in closed-form, its computational time is the best

But a prospective study

- Allows to mimic algorithm dependent estimates (numerous: closed-form is rare!)
- Allows to understand some fundamental factors acting in the estimate accuracy
- Allows to glimpse expected difficulties for estimating optimal values of k

Thus, a step before a future generic method for computational/accuracy trade-off...

# Outline

#### 1 Introduction

**2** Understanding the algorithm dynamic

3 First attempts for a stopping rule

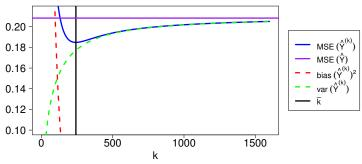
4 Numerical simulations

### Trade-off bias variance for the MSE

$$MSE\left(\hat{\mathbf{Y}}^{(k)}\right) = \underbrace{\frac{1}{n} \left\| \mathbf{S}^{k} \mathbf{P}'\left(\mathbf{Y}^{(0)} - \mathbf{Y}^{*}\right) \right\|_{2,n}^{2}}_{\text{bias}\left(\hat{\mathbf{Y}}^{(k)}\right)^{2}} + \underbrace{\frac{\sigma^{2}}{n} \text{Tr}\left(\left(\mathbf{I}_{n} - \mathbf{S}^{k}\right)^{2}\right)}_{\text{var}\left(\hat{\mathbf{Y}}^{(k)}\right)}$$

where 
$$\mathbf{K} = \frac{1}{n}\mathbf{X}\mathbf{X}' = \mathbf{P}\mathbf{\Lambda}\mathbf{P}'$$
;  $\mathbf{S} = \mathbf{I}_n - \alpha\mathbf{\Lambda}$ ;  $\alpha = 0.01 \in \left]0, \frac{1}{\hat{\lambda}_1}\right[; \hat{\lambda}_1 = \|\mathbf{K}\|_2$ 

For d = 20 n = 30



### Something more on optimal values of k

There exists  $M_1$ ,  $M_2$ ,  $M_3$ ,  $M_4 > 0$  such as, with high probability, for large n,

 $M_1 + M_2 \log(n) \le k^* \le M_3 + M_4 \log(n).$ 

- Thus it suggests to perform "few" iterations for small samples sizes
- Somewhat consistent with the fact that the OLS  $(k = \infty)$  is a "large n" estimate
- But even for large n values,  $k^*$  has not to be too high
- And if we perform too many iterations, we have the following variance effect:

$$\forall k \in \mathbb{N}, \quad \mathrm{MSE}\left(\hat{\mathbf{Y}}^{(k)}\right) \geq \frac{\sigma^2}{4n} \sum_{j=1}^d \min\left\{1, \left(k\alpha \hat{\lambda}_j\right)^2\right\}$$

# Outline

#### 1 Introduction

2 Understanding the algorithm dynamic

3 First attempts for a stopping rule

4 Numerical simulations

# Controlling bias/variance in $\Delta$

Controlling  $\Delta$  could be possible by (hopefully sharp) inequalities

Highlighting (squared) bias and variance in  $\Delta$ :  $\forall k \ge 0$ 

$$\Delta\left(\hat{\mathbf{Y}}^{(k)}\right) \leq \underbrace{\frac{2}{n} \left\| E\left[\hat{\mathbf{Y}}^{(k)}\right] - \mathbf{Y}^{*} \right\|_{2,n}^{2}}_{B_{k}^{2}} + \underbrace{\frac{2}{n} \left\| \hat{\mathbf{Y}}^{(k)} - E\left[\hat{\mathbf{Y}}^{(k)}\right] \right\|_{2,n}^{2}}_{V_{k}}$$

We have now to control also  $B_k^2$  and  $V_k$ ...

Controlling the squared bias  $B_k^2$ 

If  $\left\| oldsymbol{ heta}^* 
ight\|_{2,d} \leq 1$  and  $oldsymbol{ heta}^{(0)} = 0$ ,  $orall k \in \mathbb{N}$ 

$$B_k^2 \le 2\hat{\lambda}_1 \mathrm{e}^{-2k\alpha\hat{\lambda}_d} := B_k^{2,\mathrm{sup}}$$

This upper bound seems to be sharp enough to capture the exponential algorithm dynamic of the (squared) bias observed on the figures!

### Controlling the variance $V_k$

 $\exists C_1 > 0$ , with probability at least  $1 - e^{-y}$ ,  $\forall k \in \{0 \dots k_{\max}\}$ 

$$V_k \leq \underbrace{2 \in [V_k]}_{\text{main term}} + C_1 \frac{(y + \log (k_{\max} + 1))}{n}$$

and

$$2\mathbb{E}\left[V_{k}\right] \leq \frac{4\sigma^{2}}{n} \sum_{j=1}^{d} \min\left\{1, \left(k\alpha\hat{\lambda}_{j}\right)^{2}\right\} := V_{k}^{\sup}$$

- This upper bound seems to be sharp enough to capture the quadratic then asymptote algorithm dynamic of the variance observed on the figures!
- kmax: not dangerous since it corresponds to the maximum iterations that the practitioner can perform in the real world and it is involved only through a logarithm scale

### Stopping rule to estimate $k^*$

From previous results, we have with probability at least  $1 - e^{-y}$ ,  $\forall k \in \{0 \dots k_{\max}\}$ ,

$$\Delta\left(\hat{\mathbf{Y}}^{(k)}\right) \leq B_k^{2,\sup} + 2\mathrm{E}\left[V_k\right] + C_1 \frac{\left(y + \log\left(k\max + 1\right)\right)}{n}$$

From it, we propose the two following estimates for  $k^*$ :

$$\hat{k}_1 = \min\left\{k \in \mathbb{N} : B_{k+1}^{2, \sup} + 2\hat{\mathbb{E}}\left[V_{k+1}\right] > B_k^{2, \sup} + 2\hat{\mathbb{E}}\left[V_k\right]\right\}$$

$$\hat{k}_{2} = \min\left\{k \in \mathbb{N} : B_{k+1}^{2, \sup} + \hat{\mathbb{E}}\left[V_{k+1}\right] > B_{k}^{2, \sup} + \hat{\mathbb{E}}\left[V_{k}\right]\right\}$$

where  $\hat{\mathbf{E}}[V_k] = \frac{2\hat{\sigma}^2}{n} \sum_{j=1}^d \left(1 - \left(1 - \alpha \hat{\lambda}_j\right)^k\right)^2$ 

Note: not completely satisfactory since estimate  $\hat{\sigma}^2$  is required...

# Outline

#### 1 Introduction

2 Understanding the algorithm dynamic

**3** First attempts for a stopping rule

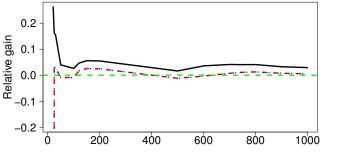
#### 4 Numerical simulations

# Definition of the relative gain

$$\operatorname{GainRel}\left(\hat{\mathbf{Y}}^{\left(\hat{k}\right)}\right) = \frac{\operatorname{MSE}\left(\hat{\mathbf{Y}}\right) - \operatorname{MSE}\left(\hat{\mathbf{Y}}^{\left(\hat{k}\right)}\right)}{\operatorname{MSE}\left(\hat{\mathbf{Y}}\right)} \cdot$$

### Relative gain as a function of *n* for d = 20

For d = 20





n

- Estimates  $\hat{k}_1$  and  $\hat{k}_2$  with confounded behaviour
- Strong correlation with the behaviour of  $k^*$
- Potential gain higher for small n but not too small for (quite) large n
- n = 21: unexpected problem for  $\hat{k}_1$  and  $\hat{k}_2$  ( $\hat{\sigma}^2$ ?)
- $n \ge 22$ : not completely satisfactory but not so bad for a first attempt...

# Thank's!

56/56