

# Fixed-Parameter Tractable Sampling for RNA Design with Multiple Target Structures

Stefan Hammer, Yann Ponty, Wei Wang, Sebastian Will

#### ▶ To cite this version:

Stefan Hammer, Yann Ponty, Wei Wang, Sebastian Will. Fixed-Parameter Tractable Sampling for RNA Design with Multiple Target Structures. RECOMB 2018 – 22nd Annual International Conference on Research in Computational Molecular Biology, Apr 2018, Paris, France. hal-01631277v1

## HAL Id: hal-01631277 https://inria.hal.science/hal-01631277v1

Submitted on 9 Nov 2017 (v1), last revised 31 Mar 2018 (v2)

**HAL** is a multi-disciplinary open access archive for the deposit and dissemination of scientific research documents, whether they are published or not. The documents may come from teaching and research institutions in France or abroad, or from public or private research centers.

L'archive ouverte pluridisciplinaire **HAL**, est destinée au dépôt et à la diffusion de documents scientifiques de niveau recherche, publiés ou non, émanant des établissements d'enseignement et de recherche français ou étrangers, des laboratoires publics ou privés.

### Fixed-Parameter Tractable Sampling for RNA Design with Multiple Target Structures

Stefan Hammer<sup>1,2,3</sup>, Yann Ponty<sup>4,5,⋆</sup>, Wei Wang<sup>4</sup>, and Sebastian Will<sup>2</sup>

- University Leipzig, Department of Computer Science and Interdisciplinary Center for Bioinformatics, 04107 Leipzig, Germany
- University of Vienna, Faculty of Chemistry, Department of Theoretical Chemistry, 1090 Vienna, Austria
   University of Vienna, Faculty of Computer Science, Research Group Bioinformatics and Computational Biology, 1090 Vienna, Austria
  - $^4\,$  CNRS UMR 7161 LIX, Ecole Polytechnique, Bat. Turing, 91120 Palaiseau, France  $^5\,$  AMIBio team, Inria Saclay, Bat Alan Turing, 91120 Palaiseau, France
    - \* To whom correspondence should be addressed: yann.ponty@lix.polytechnique.fr

Abstract. The design of multi-stable RNA molecules has important applications in biology, medicine, and biotechnology. Synthetic design approaches largely benefit from effective in-silico methods, which can tremendously impact their cost and feasibility. Here, we revisit a central ingredient of most in-silico design methods: the sampling of sequences for multi-target design. We establish the #P-hardness of uniform sampling, and introduce RNARedPrint, a tree decomposition-based algorithm for efficient, fixed parameter tractable sampling. By modeling the problem as a constraint network, RNARedPrint supports generic Boltzmann-weighted sampling for arbitrary additive RNA energy models; this enables generating designs meeting specific goals like expected free energies or GC-content. Finally, we empirically study general properties of the approach and generate biologically relevant multi-target Boltzmann-weighted designs for a common design benchmark. In particular, we show significant improvements over seed sequences generated by uniform sampling, the previously best available sampling strategy for multi-target design. Our software is freely available at: https://github.com/yannponty/RNARedPrint

Keywords: Multi-target RNA Design, Counting Complexity, Boltzmann Sampling

#### 1 Introduction

Synthetic biology endeavors the engineering of artificial biological systems, promising broad applications in biology, biotechnology and medicine. Centrally, this requires the design of biological macromolecules with highly specific properties and programmable functions. In particular, RNAs present themselves as well-suited tools for rational design targeting specific functions [21]. RNA function is tightly coupled to the formation of secondary structure, as well as changes in base pairing propensities and the accessibility of regions, e.g. by burying or exposing interaction sites [26]. At the same time, the thermodynamics of RNA secondary structure is well understood and its prediction is computationally tractable [24]. Thus, structure can serve as effective proxy within rational design approaches, ultimately targeting catalytic [33] or regulatory [26] functions.

The function of many RNAs depends on their selective folding into one or several alternative conformations. Classic examples include riboswitches, which notoriously adopt different stable structures upon binding a specific ligand. Riboswitches have been a popular application of rational design [30,11], partly motivated by their capacity to act as biosensors [13]. At the co-transcriptional level, certain RNA families feature alternative, evolutionarily conserved, transient structures [35], which facilitate the ultimate adoption of functional structures at full elongation. More generally, simultaneous compatibility to multiple structures is a relevant design objective for engineering kinetically controlled RNAs, finally targeting prescribed folding pathways. Thus, modern applications of RNA design often target (the simultaneous stability of) multiple structures, additionally aiming at other features, such as specific GC-content [25] or the presence/absence of functionally relevant motifs (either anywhere or at specific positions) [34]; these objectives motivate flexible computational design methods.

Many computational methods for RNA design rely on similar overall strategies: initially generating one or several seed sequences and optimizing them subsequently. In many cases, the seed quality was found to be critical for the empirical performance (and solution quality) of RNA design methods [22]. For instance, random seed generation improves the prospect of subsequent optimizations, helping to overcome local optima of the objective function, and induce better sequence diversity across designs [25]. For single-target approaches, INFO-RNA [5] made significant improvements mainly by starting its local search from the minimum energy sequence for the target structure instead of (uniform) random sequences for the early RNAinverse algorithm [19]. This strategy was later shown to result in unrealistically high GC-contents in designed sequences. To address this issue, IncaRNAtion [25] controls the GC-content through an adaptive sampling strategy.

Specifically, for multi-target design, virtually all available methods [23,18,27,17] follow the same overall generation/optimization scheme. Facing the complex sequence constraints induced by multiple targets, early methods such as Frnakenstein [23] and Modena [27] did not attempt to solve sequence generation systematically, but rely on ad-hoc sampling strategies. Recently, the RNAdesign approach [18], coupled with powerful local search within RNAblueprint [17], solved the problem of sampling seeds from the uniform distribution for multiple targets. These methods adopt a graph coloring perspective, initially decomposing the graph hierarchically using various decomposition algorithms, and precomputing the number of valid sequences within each subgraph. The decomposition is then reinterpreted as a decision tree to perform a stochastic backtrack, inspired by Ding and Lawrence [10], where individual assignments are chosen with probabilities derived from the subsolution counts, leading to uniform sampling. The overall complexity of RNAdesign grows like  $\Theta(4^{\gamma})$ , where  $\gamma$  is a parameter whose value is bounded only by the length of the designed RNA.

The exponential time and space requirements of the RNAdesign method already raise the question of the complexity of (uniform) sampling for multi-target design. Since stochastic backtrack can

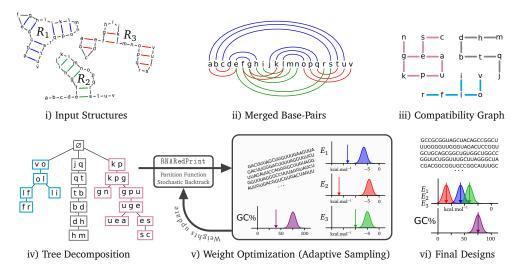


Fig. 1: General outline of RNARedPrint for base pair-based energy models. From a set of target secondary structures (i), base-pairs are merged (ii) into a compatibility graph (iii) and transformed into a tree decomposition (iv). The tree is then used to compute the partition function, followed by a Boltzmann sampling of valid sequences (v). An adaptive scheme learns weights to achieve targeted energies and GC-content, leading to the production of suitable designs (vi).

be performed in linear time per sample, the method is dominated by the precomputation step, which requires counting valid designs. Thus, we focus on the question: Is there a polynomial-time algorithm to count valid multi-target designs? In Section 3, we answer in the negative, showing that there exists no such algorithm unless P = NP. Our result relies on a surprising bijection (up to a trivial symmetry) between valid sequences and independent sets of a bipartite graph, being the object of recent breakthroughs in approximate counting complexity [4,6]. The hardness of counting (and conjectured hardness of sampling) does not preclude, however, practically applicable algorithms for counting and sampling. In particular, we wish to extend the flexibility of multi-structure design, leading to the following questions: How to sample, in a principled way, from a Boltzmann distribution based on expressive energy models? How to enforce additional constraints, such as the GC-content, complex sequence constraints, or the energy of individual structures?

To answer these questions, we introduce a generic framework (illustrated in Fig. 1) enabling efficient Boltzmann-weighted sampling over RNA sequences with multiple target structures (Section 4). Guided by a tree decomposition of the network, we devise dynamic programming to compute partition functions and sample sequences from the Boltzmann distribution. We show that these algorithms are Fixed-Parameter Tractable for the treewidth; in practice, we limit this parameter by using state-of-the-art tree decomposition algorithms. By modeling sequences as variable assignments in a weighted constraint network, we support arbitrary multi-ary constraints and thus arbitrarily complex energy models, notably subsuming all commonly used RNA energy models. Moreover, we describe an adaptive sampling strategy to control the free energies of the individual target structures and the GC-content. Notably, the sampling procedure is based on a simplified RNA energy model, taking only the most important energy contributions into account, which crucially limits computation time and space; at the same time, our approach targets realistic RNA energies in the well-accepted Turner RNA energy model. This high accuracy enables efficiently generating biologically relevant multi-target designs in our final application of our overall strategy to a large set of multi-target RNA design instances from a representative benchmark Section 5).

#### 2 Definitions and problem statement

An RNA sequence S is a word over the nucleotides alphabet  $\Sigma = \{A, C, G, U\}$ ; let  $S_n$  denote the set of sequences of length n. An RNA (secondary) structure of length n is a set of base pairs (i,j), where  $1 \leq i < j \leq n$ . We call an RNA structure R non-crossing, iff it does not contain any two different base pairs (i,j) and (i',j') such that  $i \leq i' \leq j \leq j'$ . Valid base pair must pair bases from the  $\mathcal{B} := \{\{A,C\},\{G,C\},\{G,U\}\}\}$ . Consequently, S is valid for R, iff  $(S_i,S_j) \in \mathcal{B}$  for all  $(i,j) \in R$ .

Given is a fixed set of target RNA structures  $\mathcal{R} := \{R_1, \dots, R_k\}$  for sequences of length n.  $\mathcal{R}$  induces a compatibility graph  $G_{\mathcal{R}}$  with nodes  $\{1, \dots, n\}$  and edges  $\bigcup_{\ell \in [1,k]} R_{\ell}$ . Valid sequences for  $\mathcal{R}$  can then be seen as specific colorings of  $G_{\mathcal{R}}$ , using the four colors in  $\Sigma$ , such that the colors assigned to adjacent vertices of  $G_{\mathcal{R}}$  constitute valid base pairs. We define the energy of a sequence S based on the set of structures  $\mathcal{R}$  as  $E_{\mathcal{R}}(S) \in \mathbb{R} \cup \{\infty\}$ . In our setting, the energy  $E_{\mathcal{R}}(S)$  is additively composed of the energies of the single RNA structures in an RNA energy model, as well as sequence dependent features like GC-content. Furthermore note that  $E_{\mathcal{R}}(S)$  is finite iff S is valid for each structure  $R_1, \dots, R_k$ .

At the core of this work, we study the computation of partition functions over sequences.

Central problem (Partition function over sequences). Given an energy function E and a set  $\mathcal{R}$  of structures of length n, compute the partition function

$$\mathcal{Z}_{E_{\mathcal{R}}}(S) = \sum_{S \in \mathcal{S}_n} \exp(-\beta E_{\mathcal{R}}(S)), \tag{1}$$

where  $\beta$  denotes the inverse pseudo-temperature, and  $S_n$  the set of sequences of length n.

As will be explicited in future sections, our approach relies on breaking down the energy function  $E_{\mathcal{R}}(S)$  into additive components, each depending on only few sequence positions. Given  $\mathcal{R}$ , we express  $E_{\mathcal{R}}(S)$  as the sum of energy contributions f(S) over a set  $\mathcal{F}$  (of functions  $f: \mathcal{S}_n \to \mathbb{R}$ ), s.t.  $E_{\mathcal{R}}(S) = \sum_{f \in \mathcal{F}} f(S)$ . This captures realistic RNA energy models, while bounding the dependencies to sequence positions introduced by each single f. Formally, define the dependencies dep(f) of f as the minimal set of sequence positions  $\mathcal{I} \subseteq \{1, \ldots, n\}$ , where f(S) = f(S') for all sequences S and S' agreeing at all positions in  $\mathcal{I}$ .

The dependency graph of the set  $\mathcal{F}$  of functions (on sequences of length n) is the hypergraph  $G_{\mathcal{F}} = (\{1, \ldots, n\}, \{\text{dep}(f) \mid f \in \mathcal{F}\})$ . Our algorithms will critically rely on a tree decomposition of the dependency graph, which we define below.

**Definition 1** (Tree decomposition and width). Given an hypergraph G = (X, E), a tree decomposition is a pair  $(T, \chi)$ , where T is an unrooted tree/forest, and  $\chi(v) \subseteq X$  is the set of vertices from G assigned to the node  $v \in T$ , such that

- 1. each  $x \in X$  occurs in at least one  $\chi(v)$ ;
- 2. for each  $x \in X$ , the set  $\{v \mid x \in \chi(v)\}$  induces a connected subtree of T.
- 3. for every hyper-edge  $e \in E$  of G, there is a node  $v \in T$ , such that  $e \subseteq \chi(v)$ .

The width of a tree decomposition  $(T, \chi)$  is defined as  $w(T, \chi) = \min_{u \in T} |\chi(u)| - 1$ . The treewidth of G is the smallest width in any tree decomposition of G.

#### 3 Counting designs for multiple structures is #P-hard

Now we turn to the complexity of #Designs(G), the problem of computing the number of valid sequences for a given compatibility graph G = (V, E). Note that this problem corresponds to the

partition function problem in a simple  $(0/\infty)$ -valued base pair models,with  $\beta \neq 1$ . As previously noted [14], a set of target structures admits a valid design iff its compatibility graph is bipartite, which can be tested in linear time. Moreover, without  $\{G, U\}$  base pairs, any connected component  $C \in CC(G)$  is entirely determined by the assignment of a single of its nucleotides. The number of valid designs is thus simply  $4^{\#CC(G)}$ , where #CC(G) is the number of connected components.

The introduction of  $\{G,U\}$  base pairs radically changes this picture, and we show that valid designs for a set of structures cannot be counted in polynomial time, unless #P = FP. The latter equality would, in particular, imply the classic P = NP, and solving #Designs(G) is polynomial time is therefore probably difficult.

To establish that claim, we consider instances  $G = (V_1 \cup V_2, E)$  that are strongly connected and bipartite  $((V_1 \times V_2) \cap E = \varnothing)$ , noting that hardness over restricted instances implies hardness of the general problem. Moreover remark that, as observed in Subsec. 4.2, assigning a nucleotide to a position  $u \in V$  constrains the parity ( $\{A,G\}$  or  $\{C,U\}$ ) of all positions in the connected component of u. For this reason, we restrict our attention to the counting of valid designs up to trivial ( $A \leftrightarrow C/G \leftrightarrow U$ ) symmetry, by constraining the positions in  $V_1$  (resp.  $V_2$ ) to only A and G (resp. C and U). Let  $Designs^*(G)$  denote the subset of all designs for G under this constraint, noting that  $\#Designs(G) = 2 \cdot |Designs^*(G)|$ .

We remind that an independent set of G = (V, E) is a subset  $V' \subseteq V$  of nodes that are not connected by any edge in E. Let  $\mathsf{IndSets}(G)$  denote the set of all independent sets in G. Now, consider the function  $\Psi : \mathsf{Designs}^{\star}(G) \to \mathsf{IndSets}(G)$  defined by  $\Psi(f) := \{v \in V \mid f(v) \in \{\mathsf{A},\mathsf{C}\}\}$ .

**Proposition 1.**  $\Psi$  is a bijection between Designs<sup>\*</sup>(G) and IndSets(G).

*Proof.* Let us establish the injectivity of  $\Psi$ , i.e. that  $\Psi(f) \neq \Psi(f')$  for all  $f \neq f'$ . If  $f \neq f'$ , then there exists a node  $v \in V$  such that  $f(v) \neq f'(v)$ . Assume that  $v \in V_1$ , and remind that the only nucleotides allowed in  $V_1$  are A and G. Since  $f(v) \neq f'(v)$ , then we have  $\{f(v), f'(v)\} = \{A, G\}$  and we conclude that  $\Psi(f)$  differs from  $\Psi(f')$  at least with respect to its inclusion/exclusion of v.

We turn to the surjectivity of  $\Psi$ , i.e. the existence of a preimage for each element  $S \in \mathsf{IndSets}(G)$ . Let us consider the function f defined as

$$\forall v_1 \in V_1, f(v_1) = \begin{cases} \mathsf{A} & \text{if } v_1 \in S \\ \mathsf{G} & \text{if } v_1 \notin S \end{cases} \qquad \forall v_2 \in V_2, f(v_2) = \begin{cases} \mathsf{C} & \text{if } v_2 \in S \\ \mathsf{U} & \text{if } v_2 \notin S \end{cases}$$
 (2)

One easily verifies that  $\Psi(f) = S$ .

We are then left to determine if f is a valid design for G, i.e. if for each  $(v, v') \in E$  one has  $\{f(v), f(v')\} \in \mathcal{B}$ . Since G is bipartite, any edge in E involves two nodes  $v_1 \in V_1$  and  $v_2 \in V_2$ . Remark that, among all the possible assignments  $f(v_1)$  and  $f(v_2)$ , the only invalid combination of nucleotides is  $(f(v_1), f(v_2)) = (A, C)$ . However, such nucleotides are assigned to positions that are in the independent set S, and therefore cannot be adjacent. We conclude that  $\Psi$  is surjective, and thus bijective.

Now we can build on the connection between the two problems to obtain complexity results for #Designs. Counting independent sets in bipartite graphs (#BIS) is indeed a well-studied #P-hard problem [15], from which we immediately conclude:

#### Corollary 1. #Designs is #P-hard

*Proof.* Note that #BIS is also #P-hard on connected graphs, as the number of independent sets for a disconnected graph G is given by  $|\mathsf{IndSets}(G)| = \prod_{cc \in CC(G)} |\mathsf{IndSets}(cc)|$ . Thus any efficient algorithm for #BIS on connected instances provides an efficient algorithm for general graphs.

Let us now hypothesize the existence of a polynomial-time algorithm  $\mathcal{A}$  for  $\# \mathsf{Designs}$  over strongly-connected graphs G. Now consider the polynomial-time algorithm  $\mathcal{A}'$  that first executes  $\mathcal{A}$  on G to produce  $\# \mathsf{Designs}(G)$ , and returns  $\# \mathsf{Designs}(G)/2 = |\mathsf{Designs}^*(G)| = |\mathsf{IndSets}(G)|$ . We conclude that  $\mathcal{A}'$  solves  $\# \mathsf{BIS}$  in polynomial-time. This means that  $\# \mathsf{Designs}$  is at least as hard as  $\# \mathsf{BIS}$ , thus does not admit a polynomial time exact algorithm unless  $\# \mathsf{P} = \mathsf{FP}$ .

#### 4 An FPT algorithm for sampling Boltzmann-weighted designs

For our algorithmic description, we translate the concepts of Section 2 to the formalism of constraint networks, here specialized as RNA design network. This allows us to base our algorithm on cluster tree elimination (CTE) by Rina Dechter [8]. In the RNA design network, sequences  $S \in \mathcal{S}_n$  are isomorphically modeled as assignments  $a_S$  of bases to n variables, each associated to a sequence position. The functions  $f \in \mathcal{F}$  of Section 2, are interpreted as functions on the network's variables.

**Definition 2 (RNA design network).** An RNA design network is a tuple  $\mathcal{N} = (\mathcal{X}, \mathcal{F})$  such that:

- $\mathcal{X}$  is a set of variables  $\{x_1,\ldots,x_n\}$  associated with the sequence positions
- $-\mathcal{F}$  is a set of functions  $f: \mathcal{S}_n \to \mathbb{R}$ , each function  $f \in \mathcal{F}$  being associated with the set  $\operatorname{vars}(f) = \{x_i \mid i \in \operatorname{dep}(f)\} \subset X$  of variables.

A (partial) assignment is a function  $a: \mathcal{X}' \to \mathcal{D}$  that maps the variables  $\mathcal{X}' \subseteq \mathcal{X}$  to bases; we call  $\mathcal{X}'$  the domain of the assignment a, written  $\mathrm{dom}(a)$ ; a is total iff  $\mathrm{dom}(a) = \mathcal{X}$ . For assignments a and functions f, we define the special notation f[a] to evaluate f for a; i.e. f[a] := f(S), for any sequence S where  $S_i = a(i)$  for all  $i \in \mathrm{dep}(f)$ . Then, the energy  $\mathrm{e}_{\mathcal{N}}(S)$  of a sequence S in a network  $\mathcal{N}$  is defined as sum of the values of all functions in  $f \in \mathcal{F}$  evaluated for  $a_S$ , i.e.  $\mathrm{e}_{\mathcal{N}}(S) := \sum_{f \in F} f[a_S]$ .

The network energy  $e_{\mathcal{N}}(S)$  corresponds to the energy in Eq. (1), where this energy is modeled as sum of the functions in  $\mathcal{F}$ . Consequently,  $\mathcal{Z}_{\mathcal{R}}$  of Eq. (1) is modeled as network partition function  $\mathcal{Z}_{\mathcal{N}} := \sum_{S} \exp(-\beta e_{\mathcal{N}}(S)) = \sum_{S} \prod_{f \in F} \exp(-\beta \cdot f[a_S]).$ 

#### 4.1 Partition function and Boltzmann sampling through stochastic backtrack

The minimum energy, counting, and partition function over RNA design network can be computed by dynamic programming based on a tree decomposition of the network's dependency graph (i.e. cluster tree elimination). We focus on the efficient computation of the partition function.

Let us now introduce some definitions. A cluster tree for the network  $\mathcal{N}=(\mathcal{X},\mathcal{F})$  is a tuple  $(T,\chi,\phi)$ , where  $(T,\chi)$  is a tree decomposition of  $G_{\mathcal{F}}$ , and  $\phi(v)$  represents a set of functions f, each uniquely assigned to a node  $v\in T$ ; vars $(f)\subseteq \chi(v)$  and  $\phi(v)\cap\phi(v')=\varnothing$  for all  $v\neq v'$ . For two nodes v and u of the cluster tree, define their separator as  $\mathrm{sep}(u,v):=\chi(u)\cap\chi(v)$ ; moreover, we define the difference variables from u to v by  $\mathrm{diff}(u\to v):=\chi(v)-\mathrm{sep}(u,v)$ .

Denote by  $\mathcal{A}(\mathcal{Y})$  the set of all assignments of the variables in  $\mathcal{Y}$ ; moreover, given non-overlapping assignments a' and a'', we write  $a' \mid a''$  to denote the assignment defined as a' and a'' respectively on dom(a') and dom(a''). Finally we assume, w.l.o.g., that all variable difference sets  $\text{diff}(u \to v)$  are restricted to a single variable: for any given cluster tree, an equivalent (in term of treewidth) cluster tree can always be obtained by inserting at most  $\Theta(|\mathcal{X}|)$  additional clusters.

Let us now consider the computation of the partition function. Given is the RNA design network  $\mathcal{N} = (\mathcal{X}, \mathcal{F})$  and its cluster tree decomposition  $(T, \chi, \phi)$ . W.l.o.g, we assume that T is connected and contains a dedicated node r, with  $\chi(r) = \emptyset$  and  $\phi(r) = \emptyset$ , added as a virtual root r connected

```
Data: Cluster tree (T, \chi, \phi)

Result: Messages m_{u \to v} for all (u \to v) \in T; i.e. partition functions of the subtrees of all v for all possible assignments of variables \operatorname{sep}(u,v).

for u \to v \in T in postorder do

for a \in \mathcal{A}(\operatorname{sep}(u,v)) do

m_{u \to v}[a] \leftarrow 0;
for a' \in \mathcal{A}(\operatorname{diff}(u \to v)) do

p \leftarrow \operatorname{product}(\exp(-\beta f[a \mid a'])) for f \in \phi(u));
p \leftarrow p \times \operatorname{product}(m_{w \to u}[a \mid a']) for (w \to u) \in T);
m_{u \to v}[a] \leftarrow m_{u \to v}[a] + p;

return m;
```

**Algorithm 1:** FPT computation of the partition function using dynamic programming (CTE).

to a node in each connected component of T. Now, we consider the set of directed edges  $E_T^r$  of T oriented to r; define  $T_r(u)$  as the induced subtree of u. Algorithm 1 computes the partition function by passing messages along these directed edges  $u \to v$  (i.e. always from some child u to its parent v). Each message is a function on variables  $\operatorname{vars}(m) \subseteq \mathcal{X}$  to  $\mathbb{R} \cup \{\infty\}$ . The message from u to v represents the partition functions of the subtree of u for all possible assignments to the variables  $\operatorname{vars}(m) = \sup(u,v)$ . Its correctness can be shown by induction over T (Appendix D). After running Alg. 1, multiplying the 0-ary messages sent to the root r yields the total partition function:  $\mathcal{Z}_{\mathcal{N}} = \prod_{(u \to r) \in T} m_{u \to r}[\varnothing]$ .

The partition functions can then direct a stochastic backtrack to achieve Boltzmann sampling of sequences, such that one samples from the Boltzmann distribution of a given desgin network  $\mathcal{N}$ . The sampling algorithm assumes that the cluster tree was expanded and the messages  $m_{u\to v}$  for the edges in  $E_T^r$  are already generated by Algorithm 1 for the expanded cluster tree. Algorithm 2 defines the recursive procedure Sample(u, a), which returns an assignment of all variables in the subtree rooted at u from the Boltzmann-distribution. Called on r and the empty assignment, the procedure returns a total assignment corresponding to a Boltzmann-distributed random sequence.

#### 4.2 Computational complexity of the multiple target sampling algorithm

First, we observed that the computation time of tree decomposition (GreedyFillIn, implemented in LibTW [29]) for multi-target sampling is negligible compared to Alg. 1 (Appendix B and C); consequently, we discuss complexities without the tree decomposition step.

For our analysis, we define the maximum separator size s as  $\max_{u,v\in V}|\operatorname{sep}(u,v)|$  and denote the maximum size of  $\operatorname{diff}(u\to v)$  over  $(u,v)\in E_T^r$  as D. Generally, without specific optimizations, running Alg. 1 requires  $\mathcal{O}((|\mathcal{F}|+|V|)\cdot 4^{w+1})$  and  $\mathcal{O}(|V|\cdot 4^s)$  space (Appendix E); Alg. 2 would require  $\mathcal{O}((|\mathcal{F}|+|V|)\cdot 4^D)$  per sample on arbitrary tree decompositions (Appendix E). W.l.o.g. we assume that D=1; note that tree decompositions can generally be transformed, such that  $\operatorname{diff}(u\to v)\leq 1$ . Moreover, the size of  $\mathcal{F}$  is linearly bounded: for k input structures for sequences of length n, the energy function is expressed by  $\mathcal{O}(n\,k)$  functions. Finally, the number of cluster tree nodes is in O(n), such that  $|\mathcal{F}|+|V|\in\mathcal{O}(n\,k)$ .

As already noted by Flamm et al [14], the requirement of canonical base pairing induces a bi-partition of each connected component of the compatibility graph, such that the variables of one partition are restricted to values  $\{A,G\}$ , but for other partition, to values  $\{C,U\}$ . This suggests a strong optimization of our algorithms, which reduces the basis in the exponential factor from 4 to 2. The price for this reduction is a binary choice for each of c connected component. For each of the  $2^c$  combinations, the partition functions can be computed separately in  $O(n \, m \, 2^{w+1})$  time. This

Algorithm 2: Stochastic backtrack algorithm for assignments in the Boltzmann distribution.

strategy is applied only if c < w + 1. Finally, we compute the sums of the partition functions for all possible combinations.

**Theorem 1 (Partition function and sampling complexity).** For sequence length n, k target structures, treewidth w and a compatibility graph having c connected components, t sequences are sampled from the Boltzmann distribution in  $\mathcal{O}(2^d n k + t n k)$  time, where  $d := \min(w + c + 1, 2(w + 1))$ .

#### 4.3 Encoding sequence features, constraints, and energy models.

The functions in  $\mathcal{F}$  allow expressing complex features of the sequences alone, e.g. rewarding or penalizing specific sequence motifs, as well as features depending on the target structures. Naturally, hard constraints, which enforce or forbid features, can also be expressed by functions that assign infinite penalties to invalid partial assignments. More concretely, we briefly discuss the modeling of RNA energy models in our framework.

In simple base pair-based energy models, energy is defined as the sum of base pair (pseudo)energies. If base pair energies  $E_k^{\mathrm{bp}}(i,j,x,y)$  (where i and j are sequence positions, x and y are bases in  $\Sigma$ ) are given for each target structure  $\ell$ , s.t.  $E(S;R_\ell):=\sum_{(i,j)\in R_\ell}E_k^{\mathrm{bp}}(i,j,S_i,S_j)$ , we encode the network energy by the set of functions f for each base pair  $(i,j)\in R_\ell$  of each input structure  $R_\ell$  that evaluate to  $w_\ell E_k^{\mathrm{bp}}(i,j,a(x_i),a(x_j))$  under assignment a.

More complex Loop-based energy models —e.g. the Turner model, which among others adds energy terms for special loops and dangling ends—are encoded as straightforward extensions. An interesting stripped-down variant of the nearest neighbor model is the stacking energy model. This model assigns non-zero energy contributions only to stacks, i.e. interior loops with closing base pair (i, j) and inner base pair (i + 1, j - 1).

The arity of the introduced functions provides an important bound on the treewidth of the network (and therefore computational complexity). Thus, it is noteworthy that the base pair energy model requires only binary functions; the stacking model, only quarternary dependencies. This arity is increased in a few cases by the commonly used Turner 2004 model [28] for encoding tabulated special hairpin and interior loop contributions, which depend on up to nine bases for the interior loops with a total of 5 unpaired bases ("2x3" interior loops)—all other energy contributions (like dangling ends) still depend on at most four bases of the sequence.

#### 4.4 Extension to multidimensional Boltzmann sampling

The flexibility of our framework supports an advanced sampling technique, named multidimensional Boltzmann sampling [3] to (probabilistically) enforce additional constraints. This technique was previously used to control the GC-content [31,25] and dinucleotide content [33] of sampled RNA sequences; it enables explicit control of the free energies  $(E_1^*, \ldots, E_k^*)$  of the single targets.

Multidimensional Boltzmann sampling requires the ability to sample from a weighted distribution over the set of compatible sequences, where the probability of a sequence S with free energies  $(E_1,\ldots,E_k)$  for its target structures is  $\mathbb{P}(S\mid \pmb{\pi})=\frac{\prod_{\ell=1}^k\pi_i^{-E_i}}{\mathcal{Z}_{\pmb{\pi}}}$ , where  $\pmb{\pi}:=(\pi_1\cdots\pi_k)$  is a vector of positive real-valued weights, and  $\mathcal{Z}_{\pmb{\pi}}$  is the weighted partition function. Such a distribution can be induced by a simple modification of the functions described in Sec. 4.3, where any energy function E(a) for a structure  $\ell$  is replaced by  $E'(a):=\log(\pi_\ell)\,E(a)/\beta$ . The probability of a sequence S is thus proportional to  $\prod_{\ell=1}^k e^{-\log(\pi_\ell)\,E_i}=\prod_{\ell=1}^k \pi_i^{-E_i}$ .

One then needs to learn a weights vector  $\boldsymbol{\pi}$  such that, on average, the targeted energies are achieved by a random sequences in the weighted distribution, *i.e.* such that  $\mathbb{E}(E_{\ell}(S) \mid \boldsymbol{\pi}) = E_{\ell}^{\star}$ ,  $\forall \ell \in [1, k]$ . The expected value of  $E_{\ell}$  is always decreasing for increasing weights  $\pi_{\ell}$  (see App. G). More generally, computing a suitable  $\boldsymbol{\pi}$  can be restated as a convex optimization problem, and be efficiently solved using a wide array of methods [9,2]. In practice, we use a simple heuristics which starts from an initial weight vector  $\boldsymbol{\pi}^{[0]} := (exp(\beta), \dots, \exp(\beta))$  and, at each iteration, generates a sample  $\mathcal{S}$  of sequences. The expected value of an energy  $E_{\ell}$  is estimated as  $\hat{\mu}_{\ell}(\mathcal{S}) = \sum_{S \in \mathcal{S}} E_{\ell}(S)/|\mathcal{S}|$ , and the weights are updated at the t-th iteration by  $\pi_{\ell}^{[t+1]} = \pi_{\ell}^{[t]} \cdot \gamma^{\hat{\mu}_{\ell}(\mathcal{S}) - E_{\ell}^{\star}}$ . While heuristic in nature, this basic iteration was elected in our initial version of RNARedPrint because of its reasonable empirical behavior.

A further rejection step is applied to the generated structures to retain only sequences whose energy for each structure  $R_\ell$  belongs to  $[E_\ell^\star \cdot (1-\varepsilon), E_\ell^\star \cdot (1+\varepsilon)]$ , for  $\varepsilon \geq 0$  some predefined tolerance. The rationale for a rejection approach follows from: i) Enacting an exact control over the energies would be technically hard and costly. Indeed, controlling the energies through dynamic programming would require explicit convolution products, generalizing Cupal et al [7], inducing additional  $\Theta(n^{2k})$  time and  $\Theta(n^k)$  space overheads; ii) Induced distributions are typically concentrated. Intuitively, unless sequences are fully constrained individual energy terms are independent enough so that their sum is concentrated around its mean – the targeted energy (cf Fig. 2). For base pair-based energy models and special compatibility graph (paths, cycles...) this property rigorously follows from analytic combinatorics, see Bender-Richmond-Williamson [1] and Drmota [12]. In such cases, the expected number of rejections before reaching the targeted energies grows like  $\Theta(1)$  when  $\varepsilon \geq 1/\sqrt{n}$ , and  $\Theta(n^{k/2})$  when  $\varepsilon = 0$ . The GC-content of designs can also be controlled, jointly and in a similar way, as done in IncaRNAtion [25].

#### 5 Results

#### 5.1 Implementation targeting Turner energies and GC-content

We implemented the Boltzmann sampling approach (Algorithms 1 and 2), performing sampling for given target structures and weights  $\pi_1, \ldots, \pi_n$ ; moreover on top, multi-dimensional Boltzmann sampling (see Section 4.4) to target specific energies and GC-content. Our tool RNARedPrint evaluates energies according to the base pair energy model or the stacking energy model, using parameters which were trained to approximate Turner energies (Appendix F).

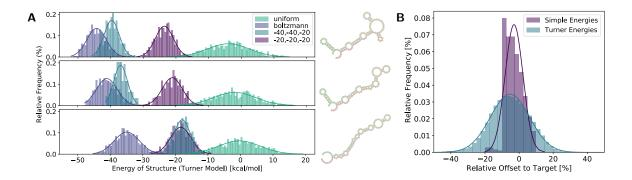


Fig. 2: Targeting specific energies using multi-dimensional Boltzmann sampling. (A) Turner energy distributions for three target structures (right) while targeting (-40, -40, -20) and (-20, -20, -20) free energy vectors. For comparison, we show the distribution of uniform and Boltzmann samples; respectively associated with homogenous weights 1 and  $e^{\beta}$ . (B) Accuracy of targeting over all target structures of the Modena benchmark instances RNAtabupath, 3str and 4str. Shown is the relative deviation of targeted and achieved energies in the simple stacking model and the Turner model.

To capture the realistic Turner model  $E_{\mathcal{T}}$ , we exploit its very good correlation (supp. Fig 6) with our simple stacking-based model  $E_{\mathcal{S}}$ . Namely, we observe a structure-specific affine dependency between these Turner and stacking energy models, so that  $E_{\mathcal{T}}(S_{\ell}; R_{\ell}) \approx \gamma_{\ell} E_{\mathcal{S}; R_{\ell}}(S_{\ell}) + \delta_{\ell}$  for each structure  $R_{\ell}$ . We learn the  $(\gamma_{\ell}, \delta_{\ell})$  parameters from a set of sequences generated with homogenous weights  $w = e^{\beta}$ , tuning only the GC-content to a predetermined target frequency. Finally, we adjust the targeted energy of our stacking model to  $E_{\mathcal{S}}^{\star} = (E_{\mathcal{T}}^{\star} - \delta_{\ell})/\gamma_{\ell}$ .

To illustrate our above strategy, we sampled  $n=1\,000$  sequences targeting  $\mathsf{GC}_{target}=0.5$  and different Turner energies for the three structure targets of an example instance. Figure 2A illustrates how the Turner energy distributions of the shown target structures can be accurately shifted to prescribed target energies; for comparison, we plot the respective energy distribution of uniformly and Boltzmann sampled sequences. Figure 2B summarizes the targeting accuracy for the single structure energies over a larger set of instances from the Modena benchmark. We emphasize that only the simple stacking energies are directly targeted (at  $\pm 10\%$  tolerance, expect for a few hard instances). Due to our linear adjustment, we still achieve well controlled energies in the ultimately relevant Turner energy model.

#### 5.2 Generating high-quality seeds for further optimization

We empirically study the capacity of RNARedPrint to improve the generation of seed sequences for subsequent local optimizations, showing an important application in biologically relevant scenario.

For a multi-target design instance, individual reasonable target energies are estimated from averaging the energy over samples at relatively high weights  $e^{\beta}$ , controlling the GC-content at 50%. For each instance of the Modena benchmark [27], we estimated such target energies and subsequently generated 1000 seed sequences at these energies. As its rationale, this procedure is tailored to produce sequences with similar Turner energy that favor the stability of the target structures having moderate GC-content; all these properties are desirable objectives for RNA design. All sampled sequences are evaluated under the multi-stable design objective function of [17]:

$$f(S) = \frac{1}{k} \sum_{\ell}^{k} (E(S, R_{\ell}) - G(S)) + \xi \frac{2}{k(k-1)} \sum_{\ell < j}^{k} |E(S, R_{\ell}) - E(S, R_{j})|$$
(3)

	Dataset	${\tt RNARedPrint}$	${f Uniform}$	Improvement
Seeds	RNAtabupath	21.67 (±4.38)	$37.74 (\pm 6.45)$	73%
	3str	18.09 (±3.98)	$30.49 (\pm 5.41)$	71%
	4str	19.94 (±3.84)	$32.29 (\pm 5.24)$	63%
Optimized	RNAtabupath	$5.84 (\pm 1.31)$	$7.95 (\pm 1.76)$	28%
	3str	$5.08 (\pm 1.10)$	$7.04 (\pm 1.52)$	31%
	4str	$8.77(\pm 1.48)$	$13.13 (\pm 2.13)$	37%

Table 1: Comparison of the multi-stable design objective function (Eq. (3) of sequences sampled by RNARedPrint vs. uniform samples for three benchmark sets; before (seeds) and after optimization (optimized). We report the average scores with standard deviations. Smaller scores are better; the final column reports our improvements over uniform sampling.

Using our strategy, we generated at least 1000 seeds per instance of the subsets RNAtabupath, 3str, and 4str, of the Modena benchmark set with 2,3, and 4 structures. The results are compared, in terms of their value for the objective function of Eq. (3), to seed sequences uniformly sampled using RNAblueprint [17] (Table 1, seeds). Our first analysis reveals that Boltzmann-weighted sequences constitute better seeds, associated with better values (~ 69% improvement on average), compared to uniform seeds for all instances of our benchmark (Supp. section H).

Moreover, for each generated seed sequence, we optimized the objective function (3) through an adaptive greedy walk consisting of 500 steps. At each step, we resampled (uniformly at random) the positions of a randomly selected component in the compatibility graph, and accepted the modification only if it resulted in a gain, as described in RNAblueprint [17]. Once again, for all instances, we observe a positive improvement of the quality of Boltzmann designs over uniform ones, suggesting a superior potential for optimization ( $\sim 32\%$  avg improvement, Table 1, optimized). This improvement is however more modest than in the absence of optimization, but we attribute this relative decay to the uniform nature of the resampling strategy, which somehow ends up canceling the benefits of the initial Boltzmann distribution, by uniformizing the sequence over longer runs. This suggests an alternative resampling strategy based on Boltzmann-distributed steps.

#### 6 Conclusion

Motivated by the—here established—hardness of the problem, we introduced a general framework and efficient algorithms for design of RNA sequences to multiple target structures with fine-tuned properties. Our method combines an FPT stochastic sampling algorithm with multi-dimensional Boltzmann sampling over distributions controlled by expressive RNA energy models. Compared to the previously best available sampling method (uniform sampling), this approach generated significantly better seed sequences for instances of a common multi-target design benchmark.

The presented method enables new possibilities for sequence generation in the field of RNA sequence design by enforcing additional constraints, like the GC-content, while controlling the energy of multiple target structures. Thus it presents a major advance over previously used ad-hoc sampling and even uniform sampling strategies. We have shown the practicality of such controlled sequence generation and studied its use for multi-target RNA design. Moreover, our framework is already equipped to include more complex sequence constraints, including mandatory/forbidden motifs at specific positions or anywhere in the designed sequences. It could also support negative design principles, for instance by penalizing a set of alternative helices/structures. However, such extensions require delicate calibration, and will be the object of future work.

#### Acknowledgements

YP is supported by the French/Austrian RNALands project (ANR-14-CE34-0011), jointly supported by the French Agence Nationale de la Recherche and the Austrian FWF. SH is supported within the German Network for Bioinformatics Infrastructure (de.NBI) by the German Federal Ministry of Education and Research (BMBF; support code 031A538B) and the project RiboNets acknowledged by financial support of the Future and Emerging Technologies (FET) programme within the Seventh Framework Programme for Research of the European Commission, under FET-Open grant number: 323987. All authors wish to express their gratitude to Leonid Chindelevitch for very accurately pointing out that the bipartite nature of the dependency graph directly implies a reduced complexity for our dynamic programming scheme. We also thank Arie Koster for fruitful discussions regarding the practical computation of the tree decomposition.

#### References

- 1. Edward A Bender, L Bruce Richmond, and SG Williamson. Central and local limit theorems applied to asymptotic enumeration. iii. matrix recursions. *Journal of Combinatorial Theory, Series A*, 35(3):263–278, 1983.
- 2. Maciej Bendkowski, Olivier Bodini, and Sergey Dovgal. Polynomial tuning of multiparametric combinatorial samplers. arXiv preprint arXiv:1708.01212, 2017.
- 3. Olivier Bodini and Yann Ponty. Multi-dimensional Boltzmann sampling of languages. In *Proceedings of the 21st International Meeting on Probabilistic, Combinatorial, and Asymptotic Methods in the Analysis of Algorithms (AofA'10)*, pages 49–64. DMTCS Proceedings, 2010.
- 4. Andrei A. Bulatov, Martin Dyer, Leslie Ann Goldberg, Mark Jerrum, and Colin Mcquillan. The expressibility of functions on the boolean domain, with applications to counting csps. J. ACM, 60(5):32:1–32:36, October 2013.
- 5. Anke Busch and Rolf Backofen. INFO-RNA-a fast approach to inverse RNA folding. *Bioinformatics (Oxford, England)*, 22:1823–1831, August 2006.
- 6. Jin-Yi Cai, Andreas Galanis, Leslie Ann Goldberg, Heng Guo, Mark Jerrum, Daniel Štefankovič, and Eric Vigoda. # BIS-hardness for 2-spin systems on bipartite bounded degree graphs in the tree non-uniqueness region. *Journal of Computer and System Sciences*, 82(5):690–711, 2016.
- 7. Jan Cupal, Ivo L. Hofacker, and Peter F. Stadler. Dynamic programming algorithm for the density of states of RNA secondary structures. In *German Conference on Bioinformatics*, pages 184–186, 1996.
- 8. Rina Dechter. Reasoning with Probabilistic and Deterministic Graphical Models: Exact Algorithms. Morgan & Claypool, 2013.
- 9. Alain Denise, Yann Ponty, and Michel Termier. Controlled non-uniform random generation of decomposable structures. *Theoretical Computer Science*, 411(40-42):3527–3552, 2010.
- 10. Ye Ding and Charles E Lawrence. A statistical sampling algorithm for RNA secondary structure prediction. *Nucleic acids research*, 31:7280–7301, December 2003.
- 11. Gesine Domin, Sven Findeiß, Manja Wachsmuth, Sebastian Will, Peter F. Stadler, and Mario Mörl. Applicability of a computational design approach for synthetic riboswitches. *Nucleic Acids Research*, 45(7):4108–4119, 2017.
- 12. Michael Drmota, Systems of functional equations, Random Structures and Algorithms, 10(1-2):103-124, 1997.
- 13. Sven Findeiß, Maja Etzel, Sebastian Will, Mario Mörl, and Peter F Stadler. Design of artificial riboswitches as biosensors. Sensors (Basel, Switzerland), 17, August 2017.
- C. Flamm, I. L Hofacker, S. Maurer-Stroh, P. F Stadler, and M. Zehl. Design of multistable RNA molecules. RNA (New York, N.Y.), 7:254–265, Feb 2001.
- 15. Qi Ge and Daniel Štefankovič. A graph polynomial for independent sets of bipartite graphs. Combinatorics, Probability and Computing, 21(05):695–714, 2012.
- 16. Leslie Ann Goldberg, Steven Kelk, and Mike Paterson. The complexity of choosing an h-coloring (nearly) uniformly at random. SIAM Journal on Computing, 33(2):416–432, 2004.
- 17. Stefan Hammer, Birgit Tschiatschek, Christoph Flamm, Ivo L Hofacker, and Sven Findeiß. RNAblueprint: flexible multiple target nucleic acid sequence design. *Bioinformatics (Oxford, England)*, 33:2850–2858, September 2017.
- 18. C. Höner zu Siederdissen, S. Hammer, I. Abfalter, I. L. Hofacker, C. Flamm, and P. F. Stadler. Computational design of RNAs with complex energy landscapes. *Biopolymers*, 99:1124–1136, Dec 2013.
- 19. Ivo L Hofacker, Walter Fontana, Peter F Stadler, L Sebastian Bonhoeffer, Manfred Tacker, and Peter Schuster. Fast folding and comparison of RNA secondary structures. *Monatshefte für Chemie/Chemical Monthly*, 125(2):167–188, 1994.

- 20. Mark R. Jerrum, Leslie G. Valiant, and Vijay V. Vazirani. Random generation of combinatorial structures from a uniform distribution. *Theoretical Computer Science*, 43(Supplement C):169 188, 1986.
- Manish Kushwaha, William Rostain, Satya Prakash, John N. Duncan, and Alfonso Jaramillo. Using RNA as molecular code for programming cellular function. ACS Synthetic Biology, 5(8):795–809, 2016. PMID: 26999422.
- 22. Alex Levin, Mieszko Lis, Yann Ponty, Charles W O'Donnell, Srinivas Devadas, Bonnie Berger, and Jérôme Waldispühl. A global sampling approach to designing and reengineering RNA secondary structures. *Nucleic acids research*, 40(20):10041–10052, 2012.
- 23. Rune B Lyngsø, James W J Anderson, Elena Sizikova, Amarendra Badugu, Tomas Hyland, and Jotun Hein. Frnakenstein: multiple target inverse RNA folding. *BMC bioinformatics*, 13:260, October 2012.
- J S McCaskill. The equilibrium partition function and base pair binding probabilities for RNA secondary structure. Biopolymers, 29:1105–1119, 1990.
- 25. Vladimir Reinharz, Yann Ponty, and Jérôme Waldispühl. A weighted sampling algorithm for the design of RNA sequences with targeted secondary structure and nucleotide distribution. *Bioinformatics (Oxford, England)*, 29:i308–i315, July 2013.
- Guillermo Rodrigo and Alfonso Jaramillo. Ribomaker: computational design of conformation-based riboregulation. Bioinformatics, 30(17):2508–2510, 2014.
- Akito Taneda. Multi-objective optimization for RNA design with multiple target secondary structures. BMC bioinformatics, 16:280, September 2015.
- 28. Douglas H Turner and David H Mathews. Nndb: the nearest neighbor parameter database for predicting stability of nucleic acid secondary structure. *Nucleic acids research*, 38(suppl\_1):D280–D282, 2009.
- 29. Thomas van Dijk, Jan-Pieter van den Heuvel, and Wouter Slob. Computing treewidth with libtw. Technical report, University of Utrecht, 2006.
- 30. Manja Wachsmuth, Sven Findeiß, Nadine Weissheimer, Peter F. Stadler, and Mario Mörl. De novo design of a synthetic riboswitch that regulates transcription termination. *Nucleic Acids Research*, 41(4):2541–2551, 2013.
- 31. Jérôme Waldispühl and Yann Ponty. An unbiased adaptive sampling algorithm for the exploration of RNA mutational landscapes under evolutionary pressure. *Journal of computational biology: a journal of computational molecular cell biology*, 18:1465–1479, November 2011.
- 32. Dror Weitz. Counting independent sets up to the tree threshold. In *Proceedings of the 38th Annual ACM Symposium on Theory of Computing, Seattle, WA, USA, May 21-23, 2006*, pages 140–149, 2006.
- 33. Yang Zhang, Yann Ponty, Mathieu Blanchette, Eric Lécuyer, and Jérôme Waldispühl. Sparcs: a web server to analyze (un)structured regions in coding RNA sequences. *Nucleic acids research*, 41:W480–W485, July 2013.
- 34. Yu Zhou, Yann Ponty, Stéphane Vialette, Jérôme Waldispühl, Yi Zhang, and Alain Denise. Flexible RNA design under structure and sequence constraints using formal languages. In Jing Gao, editor, ACM Conference on Bioinformatics, Computational Biology and Biomedical Informatics. ACM-BCB 2013, Washington, DC, USA, September 22-25, 2013, page 229. ACM, 2013.
- 35. Jing Yun A Zhu, Adi Steif, Jeff R Proctor, and Irmtraud M Meyer. Transient RNA structure features are evolutionarily conserved and can be computationally predicted. *Nucleic acids research*, 41:6273–6285, July 2013.

# Supplementary material

# Fixed-Parameter Tractable Sampling for RNA Design with Multiple Target Structures

#### A Approximate counting and random generation

In fact, not only is #BIS a reference problem in counting complexity, but it is also a landmark problem with respect to the complexity of approximate counting problems. In this context, it is the representative for a class of #BIS-hard problems [4] that are easier to approximate than #SAT, yet are widely believed not to admit any Fully Polynomial-time Randomized Approximation Scheme. Recent results reveal a surprising dichotomy in the behavior of #BIS: it admits a Fully Polynomial-Time Approximation Scheme (FPTAS) for graphs of max degree  $\leq 5$  [32], but is as hard to approximate as the general #BIS problem on graphs of degree  $\geq 6$  [6]. In other words, there is a clear threshold, in term of the max degree, separating (relatively) easy instances from really hard ones.

Additionally, let us note that, from the classic Vizing Theorem, any bipartite graph G having maximum degree  $\Delta$  can be decomposed in polynomial time in exactly  $\Delta$  matchings. Any such matching can be reinterpreted as a secondary structure, possibly with crossing interactions (pseudoknots). These results have two immediate consequences for the pseudoknotted version of the multiple design counting problem.

Corollary 2 (as follows from [32]). The number of designs compatible with  $m \leq 5$  pseudoknotted RNA structures can be approximated within any fixed ratio by a deterministic polynomial-time algorithm.

Corollary 3 (as follows from [6]). As soon as the number of pseudoknotted RNA structures strictly exceeds 5, #Designs is as hard to approximate as #BIS.

It is worth noting that the #P hardness of #Designs does not immediately imply the hardness of generating a valid design uniformly at random, as demonstrated constructively by Jerrum, Valiant and Vazirani [20]. However, in the same work, the authors establish a strong connection between the complexity of approximate counting and the uniform random generation. Namely, they showed that, for problems associated with self-reducible relations, approximate counting is equally as hard as (almost) uniform random generation. We conjecture that the (almost) uniform sampling of sequences from multiple structures with pseudoknots is in fact #BIS-hard as soon as the number of input structures strictly exceeds 5, as indicated by Goldberg et al. [16], motivating even further our parameterized approach.

#### B Tree decomposition for RNA design instances in practice

For studying the typically expected treewidths and tree decomposition run times in multi-target design instances, we consider five sets of multi-target RNA design instances of different complexity. Our first set consists of the Modena benchmark instances.

In addition, we generated four sets of instances of increasing complexity. The instances of the sets RF3, RF4, RF5, and RF6, each respectively specify 3,4,5, and 6 target structures for sequence

length 100. For each instance (100 instances per set), we generated a set of k (k = 3, ..., 6) compatible structures as follows

- generate a random sequence of length 100
- compute its minimum free energy structure (ViennaRNA package)
- add the new structure to the instances if the resulting compatibility graph is bipartite
- repeat until k structures are collected

For each instance, we generated the dependency graphs in the base pair model and in the stacking model. Then, we performed tree decomposition (using strategy "GreedyFillIn" of LibTW [29]) on each dependency graph. The obtained treewidths are reported in Fig. 3, while Fig. 4 shows the corresponding run-times of the tree decomposition. Figure 5 shows the tree decompositions for an example instance from set RF3.

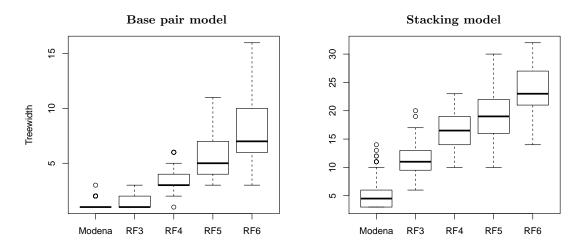


Fig. 3: Treewidths for multi-target RNA design instances of different complexity. Distributions of treewidths shown as boxplots for the base pair (left) and stacking model (right).

#### C Expressing higher arity functions as cliques in the dependency graph

Our implementation relies on external tools for the tree decomposition. Therefore it is not trivial that the weight functions (i.e. terms of the energy function) can be captured within the tree decompositions returned by a specific tool. In other words, it is not immediately clear how one can construct a cluster tree from an arbitrary tree decomposition for a given network.

Fortunately, we can show that, as long as the network the arguments vars(f) of a function f are materialized by a clique within the network  $\mathcal{N}$ , then there exists at least one node in the tree decomposition that contains vars(f), thus allowing the evaluation of f.

**Lemma 1.** Let G = (V, E) be an undirected graph, and  $T, \chi$  be a tree decomposition for G. For each clique  $C \subset V$ , there exists a node  $n \in T$  such that  $C \subset \chi(v)$ .

*Proof.* For the sake of simplicity, let us consider T as rooted on an arbitrary node, inducing an orientation, and denote by  $\text{tvars}(n) \in V$  the set of vertices found in a node n or its descendants, namely

$$\operatorname{tvars}(n) = \chi(n) \bigcup_{n' \in \operatorname{Children}(n)} \operatorname{tvars}(n').$$

# Base pair model (su) au (w) 8 (w) 8 (w) 8 (w) 8 (w) 9 (w) 9

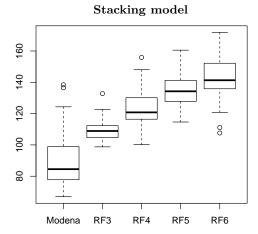


Fig. 4: Computation time of tree decompositions for multi-target RNA design instances of different complexity. Distributions of times (in ms/instance) shown as boxplots for the base pair (left) and stacking model (right).

Now consider (one of) the deepest node(s)  $n \in T$ , such that  $C \subset \text{tvars}(v)$ . We are going to prove that  $C \subset \chi(n)$ , using contradiction, by showing that  $C \not\subset \chi(n)$  implies that T is not a tree decomposition.

Indeed, let us assume that  $C \not\subset \chi(n)$ , then there exists a node  $v' \not\in \chi(n)$  whose presence in tvars(n) stems from its presence in some descendant of n. Let us denote by  $n' \neq n$  the closest descendant of n such that  $v' \in \chi(n')$ . Now, consider a node  $v \in C$  such that  $v \in \text{tvars}(v')$  and  $v \notin \text{tvars}(v')$ . Such a node always exists, otherwise n', and not n, would be the deepest node such that  $C \subset \text{tvars}(v')$ . From the definition of the tree decomposition, we know that neither n' nor its descendants may contain v. On the other hand, none of the parents or siblings of n' may contain v'. It follows that is no node  $n'' \in T$  whose vertex set  $\chi(v'')$  includes, at the same time, v and v'. Since both v and v' belong to a clique, one has  $\{v, v'\} \in E$ . The absence of a node in T capturing an edge in E contradicts our initial assumption that T is tree decomposition for G.

We conclude that n is such that  $C \not\subset \chi(n)$ .

This result implies that classic tree decomposition algorithms and, more importantly, implementations can be directly re-used to produce decompositions that capture energy models of arbitrary complexity, functions of arbitrary arity. Indeed, it suffices to add a clique, involving the parameters of the function, and Lemma 1 guarantees that the tree decomposition will feature one node to which the function can be associated.

#### D Correctness of the FPT partition function algorithm

**Theorem 2** (Correctness of Alg. 1). As computed by Alg. 1 for cluster tree  $(T, \chi, \phi)$ , the messages  $m_{u \to v}$ , for all edges  $u \to v \in T$ , yield the partition functions of subtree of u for the partial assignments  $a \in \mathcal{A}(\text{sep}(u, v))$ , i.e. the messages satisfy

$$m_{u \to v}[a] = \sum_{a' \in \mathcal{A}(\chi(T_r(u)) - \operatorname{sep}(u, v))} \prod_{f \in \phi(T_r(u))} \exp(-\beta f[a'|a]), \tag{4}$$

where  $\chi(T_r(u))$  denotes all  $\chi$ -assigned variables of nodes in  $T_r(u)$ ; respectively  $\phi(T_r(u))$ ; all  $\phi$ -assigned functions.




Fig. 5: Example instance from RF3 (top) with its tree decompositions in the base pair (left) and stacking model (right). The respective treewidths are 2 and 12.

*Proof.* Note that in more concise notation, Alg. 1 computes messages such that

$$m_{u\to v}[a] := \sum_{a'\in\mathcal{A}(\operatorname{diff}(u\to v))} \prod_{f\in\phi(u)} \exp(-\beta f[a'|a]) \prod_{(w\to u)\in T} m_{w\to u}[a'|a]. \tag{5}$$

Proof by induction on T. If u is a leaf,  $\chi(r) = \chi(T_r(u))$ , there are no messages sent to u, and  $\phi(u) = \phi(T_r(u))$ ; implying Eq. (4). Otherwise, since the algorithm traverses edges in postorder, u received from its children  $w_1, \ldots, w_q$  the messages  $m_{w_1 \to u}, \ldots, m_{w_q \to u}$ , which satisfy Eq. (4) (induction hypothesis). Let  $a \in \mathcal{A}(\text{sep}(u, v))$ ; then,  $m_{u \to v}[a]$  is computed by the algorithm according

to Eq. (5). We rewrite as follows

$$\begin{split} &\sum_{a' \in \mathcal{A}(\operatorname{diff}(u \to v))} \prod_{f \in \phi(u)} \exp(-\beta f[a'|a]) \prod_{(w \to u) \in T} m_{w \to u}[a'|a] \\ &= \sum_{a' \in \mathcal{A}(\chi(u) - \operatorname{sep}(u, v))} \prod_{f \in \phi(u)} \exp(-\beta f[a'|a]) \prod_{i=1}^q m_{w_i \to u}[a'|a] \\ &=_{IH} \sum_{a' \in \mathcal{A}(\chi(u) - \operatorname{sep}(u, v))} \prod_{f \in \phi(u)} \exp(-\beta f[a'|a]) \prod_{i=1}^q a'' \in \mathcal{A}(\chi(T_r(w_i)) - \operatorname{sep}(w_i, u))} \prod_{f \in \phi(T_r(w_i))} \exp(-\beta f[a''|a'|a]) \\ &=_* \sum_{a' \in \mathcal{A}(\chi(u) - \operatorname{sep}(u, v))} \sum_{a'' \in \mathcal{A}(\bigcup_{i=1}^q \chi(T_r(w_i)) - \operatorname{sep}(w_i, u))} \prod_{f \in \phi(u)} \exp(-\beta f[a'|a]) \prod_{f \in \phi(T_r(w_i))} \exp(-\beta f[a''|a']a]) \\ &=_{(**)} \sum_{a' \in \mathcal{A}(\chi(T_r(u)) - \operatorname{sep}(u, v))} \prod_{f \in \phi(T_r(u))} \exp(-\beta f[a'|a]) \end{split}$$

To see (\*) and (\*\*), we observe:

- The sets  $\chi(u) \text{sep}(u, v)$  and  $\chi(T_r(w_i)) \text{sep}(w_i, u)$  are all disjoint due to Def. 1, property 2. First, this property implies that any shared variable between the subtrees of  $w_i$  and  $w_j$  must be in  $\chi(w_i)$ ,  $\chi(w_j)$  and  $\chi(u)$ , thus the variables of  $\chi(T_r(w_i)) \text{sep}(w_i, u)$  are disjoint. Second, if a variable  $\chi(T_r(w_i))$  occurs in  $\chi(u)$ , it must occur in  $\chi(w_i)$  and consequently in sep(u, v).
- The union of the sets  $\chi(u) \text{sep}(u, v)$  and  $\chi(T_r(w_i)) \text{sep}(w_i, u)$  is  $\chi(T_r(u)) \text{sep}(u, v)$ .

# E General complexity of the partition function computation by cluster tree elimination and generation of samples

**Proposition 2.** Given a cluster tree  $(T, \chi, \phi)$ , T = (V, E) of the RNA design network  $\mathcal{N} = (\mathcal{X}, \mathcal{F})$  with treewidth w and maximum separator size s, computing the partition function by Algorithm 1 takes  $O((|F| + |V|) \cdot 4^{w+1})$  time and  $O(|V|4^s)$  space (for storing all messages). The sampling step has time complexity of  $O((|F| + |V|) \cdot 4^D)$  per sample.

Proof (Proposition 2). Let  $d_u$  denote the degree of node u in T,  $s_u$  is the size of the separator between u and its parent in T rooted at r. For each node in the cluster tree, Alg. 1 computes one message by combining  $(|\phi(u)|+d_u-1)$  functions, each time enumerating  $4^{|\chi(u)|}$  combinations; Alg. 2 computes  $4^{|\chi u|-s_u}$  partition functions each time combining  $(|\phi(u)|+d_u-1)$  functions.  $4^{|\chi(u)|}$  is bound by  $4^{w+1}$  and  $4^{|\chi u|-s_u}$  by  $4^D$ ; moreover  $\sum_{u\in V}(|\phi(u)|+d_u-1)=|F|+|V|-1$ .

#### F Parameters for the base pair and the stacking energy model

We trained parameters for two RNA energy models to approximate the Turner energy model, as implemented in the ViennaRNA package. In the base pair model, the total energy of a sequence S for an RNA structure R is given as sum of base pair energies, where we consider six types of base pairs distinguishing by the bases A-U, C-G or G-U (symmetrically) and between stacked and non-stacked base pairs; here, we consider base pairs  $(i,j) \in R$  stacked iff  $(i+1,j-1) \in R$ , otherwise non-stacked. In the stacking model, our features are defined by the stacks, i.e. pairs (i,j) and (i+1,j-1) which both occur in R; we distinguish 18 types based on  $S_i, S_j, S_{i+1}, S_{j-1}$  (i.e. all combinations that allow canonical base pairs; the configurations  $S_i, S_j, S_{i+1}, S_{j-1}$  and  $S_{i+1}, S_{j-1}, S_j, S_i$  are symmetric).

Both models describe the energy assigned to a pair of sequence and structure in linear dependency of the number of features and their weights. We can thus train weights for linear predictors of the Turner energy in both models.

For this purpose, we generated 5000 uniform random RNA sequences of random lengths between 100 and 200. For each sample, we predict the minimum free energy and corresponding structure using the ViennaRNA package; then, we count the distinguished features (i.e., base pair or stack types). The parameters are estimated fitting linear models without intercept (R function lm). For both models, R reports an adjusted R-squared value of 0.99. The resulting parameters are reported in Tables 2 and 3.

For validating the trained parameters, we generate a second independent test set of random RNA sequences in the same way. Figure 6 shows correlation plots for the trained parameters in the base pair and stacking models for predicting the Turner energies in the test set with respective correlations of 0.95 an 0.94.

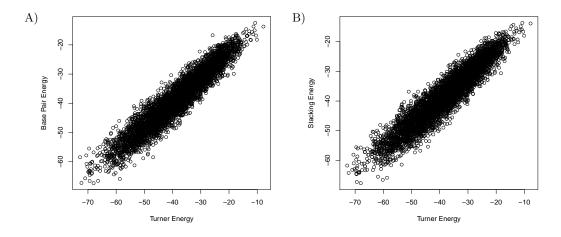


Fig. 6: Validation of the trained parameters for the A) base pair model B) stacking model for predicting energies of the independently sampled sequences in the test set. We show correlation plots against the Turner energies reported by the ViennaRNA package.

Table 2: Trained weights for the base pair energy model.

		non-stack	xed .		stacked	
	AU	CG	GU	AU	GC	$\operatorname{GU}$
1	1.26630	-0.09070	0.78566	-0.52309	-2.10208	-0.88474

Table 3: Trained weights for the stacking energy model (the rows specify  $S_i, S_j$ ; the columns,  $S_{i+1}, S_{j-1}$ ; we do not show the symmetric weights).

	AU	$^{\mathrm{CG}}$	GC	GU	UA	UG	
AU	-0.18826	-1.13291	-1.09787	-0.38606	-0.26510	-0.62086	_
CG	-1.11752	-2.23740	-1.89434	-1.22942	-1.10548	-1.44085	
$\operatorname{GU}$	-0.55066	-1.26209	-1.58478	-0.72185	-0.49625	-0.68876	

#### G Monotonicity of the partial derivatives within weight calibration

In weighted distributions, one witnesses a fairly predictable impact of the variation of any weight  $\pi_{\ell}$  over the expected value  $\mathbb{E}(E_{\ell} \mid \boldsymbol{\pi}), \boldsymbol{\pi} := (\pi_1 \cdots \pi_k)$ , of the free energy  $E_{\ell}$  of structure  $\ell$ . Let us first remind the probability of a sequence S in the weighted distribution

$$\mathcal{B}_{\boldsymbol{\pi}}(S) = \prod_{i=1}^k \pi_i^{-E_i(S)}, \qquad \qquad \mathcal{Z}_{\boldsymbol{\pi}} = \sum_{S'} \mathcal{B}_{\boldsymbol{\pi}}(S') \qquad \text{and} \qquad \qquad \mathbb{P}(S \mid \boldsymbol{\pi}) = \frac{\mathcal{B}_{\boldsymbol{\pi}}(S)}{\mathcal{Z}_{\boldsymbol{\pi}}}.$$

Remind also the definition of the expectation of  $E_{\ell}(S)$ , for S a Boltzmann-distributed sequence:

$$\mathbb{E}(E_{\ell} \mid \boldsymbol{\pi}) = \sum_{S} E_{\ell}(S) \cdot \mathbb{P}(S \mid \boldsymbol{\pi}).$$

We first remark that the partial derivative of  $\mathcal{B}$  yields

$$\frac{\partial \mathcal{B}_{\boldsymbol{\pi}}(S)}{\partial \pi_{\ell}} = -E_{\ell}(S) \cdot \pi_{\ell}^{-E_{\ell}(S)-1} \prod_{\substack{i=1\\i\neq\ell}}^{k} \pi_{i}^{-E_{i}(S)} = \frac{-E_{\ell}(S)}{\pi_{\ell}} \cdot \mathcal{B}_{\boldsymbol{\pi}}(S) = -E_{\ell}(S) \cdot \mathbb{P}(S \mid \boldsymbol{\pi}) \cdot \frac{\mathcal{Z}_{\boldsymbol{\pi}}}{\pi_{\ell}}$$

while the partial derivative of  $\mathcal{Z}$  gives

$$\frac{\partial \mathcal{Z}_{\boldsymbol{\pi}}(S)}{\partial \pi_{\ell}} = \sum_{S'} -E_{\ell}(S') \cdot \mathbb{P}(S' \mid \boldsymbol{\pi}) \cdot \frac{\mathcal{Z}_{\boldsymbol{\pi}}}{\pi_{\ell}} = -\mathbb{E}(E_{\ell} \mid \boldsymbol{\pi}) \cdot \frac{\mathcal{Z}_{\boldsymbol{\pi}}}{\pi_{\ell}}.$$

From these expressions, we conclude that

$$\begin{split} \frac{\partial \mathbb{E}(E_{\ell} \mid \boldsymbol{\pi})}{\partial \pi_{\ell}} &= \sum_{S} E_{\ell}(S) \cdot \frac{\partial \mathbb{P}(S \mid \boldsymbol{\pi})}{\partial \pi_{\ell}} \\ &= \sum_{S} E_{\ell}(S) \left( \frac{\frac{\partial \mathcal{B}_{\boldsymbol{\pi}}(S)}{\partial \pi_{\ell}}}{\mathcal{Z}_{\boldsymbol{\pi}}} - \frac{\frac{\partial \mathcal{Z}_{\boldsymbol{\pi}}}{\partial \pi_{\ell}} \cdot \mathcal{B}_{\boldsymbol{\pi}}(S)}{\mathcal{Z}_{\boldsymbol{\pi}}^{2}} \right) \\ &= \sum_{S} E_{\ell}(S) \left( \frac{-E_{\ell}(S) \cdot \mathbb{P}(S \mid \boldsymbol{\pi}) \cdot \frac{\mathcal{Z}_{\boldsymbol{\pi}}}{\pi_{\ell}}}{\mathcal{Z}_{\boldsymbol{\pi}}} + \frac{\mathbb{E}(E_{\ell} \mid \boldsymbol{\pi}) \cdot \frac{\mathcal{Z}_{\boldsymbol{\pi}}}{\pi_{\ell}} \cdot \mathcal{B}_{\boldsymbol{\pi}}(S)}{\mathcal{Z}_{\boldsymbol{\pi}}^{2}} \right) \\ &= \sum_{S} -\frac{E_{\ell}(S)^{2} \cdot \mathbb{P}(S \mid \boldsymbol{\pi})}{\pi_{\ell}} + \frac{\mathbb{E}(E_{\ell} \mid \boldsymbol{\pi})}{\pi_{\ell}} \sum_{S} E_{\ell}(S) \cdot \mathbb{P}(S \mid \boldsymbol{\pi}) \\ &= -\frac{\mathbb{E}(E_{\ell}^{2} \mid \boldsymbol{\pi}) - \mathbb{E}(E_{\ell} \mid \boldsymbol{\pi})^{2}}{\pi_{\ell}} \end{split}$$

In the numerator of the above expression, one recognizes the variance of the distribution of  $E_{\ell}$ . Remark that a variance is always non-negative and, in our case, also strictly positive for  $\pi$ ,  $\pi_{\ell} > 0$ , as soon as there exist at least two distinct sequences S and S' such that  $E_{\ell}(S) \neq E_{\ell}(S')$ . Moreover, weights are always positive so the partial derivative in  $\pi_{\ell}$  is always positive. Ultimately, it is always possible to increase (resp. decrease) the expected free energy of a structure by simply decreasing (resp. increasing) its weight, supporting our weight optimization procedure.

#### H Detailed result of quality analysis

N/A values correspond to data that could not be obtained by the time of this submission for two main reasons: In the case of the initial sampling (left columns), they correspond to instances which, in conjunction with an expressive energy model, resulted in very high tree-width, leading to unreasonable memory requirements incompatible with our available computing resources; The case of missing values after optimization (right columns), they indicate situations where the initial optimization took too long ( $\approx 1$  day) and was killed.

#### H.1 RNAtabupath (2 structures)

	Bolt	zmann	Unifor	rm		$\begin{array}{c} \operatorname{Boltzn} \\ \operatorname{Optim} \end{array}$		Unifor Optim		
Name	Mean	StDev	Mean	StDev	%Gain	Mean	StDev	Mean	StDev	%Gain
alpha_operon	17.18	4.18	25.86	5.97	51	2.12	0.81	2.36	0.88	11
amv	14.37	2.90	27.26	5.65	90	3.67	0.90	4.27	1.08	16
attenuator	10.74	3.04	21.44	4.77	100	1.39	0.55	1.81	0.80	30
dsrA	11.77	2.58	18.23	4.62	55	3.71	0.94	3.80	0.95	2
hdv	22.08	4.88	35.48	6.68	61	3.63	1.16	4.57	1.48	26
$_{ m hiv}$	41.22	6.74	73.00	9.40	77	16.87	3.45	29.89	5.36	77
ms2	13.35	3.73	19.79	4.55	48	2.41	0.76	2.66	0.97	10
rb1	17.70	4.35	37.38	7.14	111	2.64	0.90	3.82	1.31	45
rb2	16.63	4.16	25.17	5.85	51	2.75	0.86	3.07	0.97	12
rb3	22.47	4.71	41.18	7.09	83	3.79	1.01	5.05	1.52	33
rb4	26.15	4.30	47.89	6.80	83	10.57		11.80	1.82	12
rb5	30.52	5.45	54.24	7.76	78	6.10	1.97	9.22	2.78	51
ribD	49.84	7.01	81.27	9.07	63	20.47	3.17	31.01	4.47	51
s15	11.00	2.97	18.37	4.53	67	1.96	0.64	2.12	0.77	8
sbox	25.05	4.84	50.03	8.04	100	6.34	1.49	8.90	2.19	40
spliced	9.65	2.98	17.60	4.39	82	2.13	0.44	2.41	0.59	13
sv11	20.98	4.66	36.83	6.91	76	N/A	N/A	4.20	1.12	N/A
thim	29.35	5.39	48.32	6.95	65	8.69	1.90	12.12	2.54	39
Average	21.67	4.38	37.74	6.45	74	5.84	1.31	7.95	1.76	28

#### H.2 RNAdesign (3 structures)

	Boltzmann			Uniform			Boltzmann Optimized		Uniform Optimized	
Name	Mean	$\operatorname{StDev}$	Mean	$\operatorname{StDev}$	%Gain	Mean	$\operatorname{StDev}$	Mean	$\operatorname{StDev}$	%Gain
sq100	20.67	4.90	31.78	5.46	54	5.81	1.53	8.33	1.92	43
sq10	19.91	5.24	26.62	5.59	34	3.50	0.81	3.88	0.94	11
sq11	19.38	4.81	27.76	5.69	43	2.81	0.77	3.31	0.89	18
sq12	17.19	3.62	22.62	4.98	32	2.70	0.65	2.79	0.68	3
sq13	18.54	3.95	29.95	5.56	62	10.24	2.18	16.63	3.13	62
sq14	21.49	4.23	37.82	5.55	76	7.25	1.63	9.90	2.10	37
sq15	21.91	3.78	36.32	5.13	66	11.15	1.75	15.49	2.34	39
sq16	15.99	4.22	27.70	5.58	73	2.51	0.69	2.96	0.94	18
sq17	20.71	3.72	33.62	5.33	62	5.83	1.08	7.36	1.49	26
sq18	19.64	3.91	35.26	5.13	80	5.83	1.41	7.97	2.00	37
sq19	14.78	3.33	28.64	5.34	94	3.84	0.77	4.66	1.04	21
sq1	14.85	3.84	21.89	5.48	47	2.02	0.65	2.20	0.69	9
sq20	17.39	3.82	27.90	4.93	60	3.93	1.04	5.18	1.48	32

sq21	21.64	3.94	36.27	5.16	68	8.28	1.82	11.41	2.40	38
sq22	17.65	4.13	31.57	5.45	79	5.66	1.51	10.02	2.50	77
sq23	19.44	3.66	32.38	5.40	67	12.05	1.85	18.69	3.18	55
sq24	18.01	4.01	27.92	5.30	55	3.59	0.93	4.25	1.10	19
sq25	17.54	5.20	26.65	6.11	52	1.35	0.34	1.45	0.40	7
sq26	17.63	4.47	24.46	5.64	39	3.11	0.62	3.38	0.68	9
sq27	17.93	3.61	28.51	5.30	59	7.55	1.49	10.96	2.38	45
sq28	14.78	3.71	29.35	5.99	99	2.32	0.49	2.66	0.62	15
sq29	17.61	3.72	26.95	5.08	53	4.44	0.98	5.22	1.21	18
sq2	22.43	4.19	37.25	5.15	66	10.34	1.71	14.32	2.35	39
sq30	19.11	4.04	31.75	5.54	66	6.06	1.61	8.99	2.19	48
sq31	19.97	3.87	31.92	5.20	60	5.12	1.19	6.34	1.55	24
sq32	21.96	4.00	31.65	5.23	44	5.24	1.29	6.84	1.76	31
sq33	15.11	4.30	22.75	5.52	51	1.78	0.43	2.08	0.63	17
sq34	25.00	4.17	37.46	5.03	50	12.46	1.84	18.73	2.57	50
sq35	19.25	4.12	32.72	5.35	70	5.90	1.25	7.96	1.82	35
sq36	12.77	2.91	26.76	5.39	110	3.19	0.77	3.61	0.94	13
sq37	18.71	3.88	32.44	5.62	73	3.24	0.90	4.21	1.25	30
sq38	14.55	3.56	29.02	5.29	99	2.79	0.86	3.70	1.22	33
sq39	22.75	3.95	33.06	4.98	45	9.20	1.76	11.87	2.33	29
sq3	20.38	4.07	36.86	5.60	81	4.69	1.19	6.30	1.72	34
sq40	19.46	4.35	31.76	5.41	63	4.05	0.94	4.96	1.19	23
sq41	14.41	3.46	27.85	5.57	93	3.33	0.71	3.91	0.88	17
sq42	18.67	3.87	35.20	5.55	89	5.32	1.24	6.96	1.56	31
sq43	17.32	3.97	31.63	5.38	83	3.53	0.89	4.27	1.15	21
sq44	19.37	3.84	31.75	5.09	64	5.52	1.29	7.26	1.60	31
sq45	18.53	4.77	27.40	5.53	48	2.54	0.67	2.84	0.74	12
sq46	17.92	3.80	28.83	5.09	61	4.45	0.90	5.41	1.20	22
sq47	15.09	3.78	28.23	5.82	87	3.02	0.78	3.45	0.85	14
sq48	18.90	4.23	36.27	5.78	92	4.69	1.08	6.71	1.67	43
sq49	20.13	4.69	27.24	5.39	35	3.15	0.76	3.66	0.95	16
sq4	19.31	4.69	29.25	5.34	51	2.36	0.79	3.24	1.15	37
sq50	17.01	3.92	28.43	5.35	67	3.15	0.73	3.54	0.86	12
sq51	22.18	4.14	36.07	5.20	63	11.56	1.79	16.57	2.88	43
sq52	19.36	3.93	31.04	5.20	60	11.04	2.21	16.25	3.04	47
sq53	13.78	3.72	24.48	5.46	78	1.65	0.39	1.88	0.53	14
sq54	18.07	3.59	33.99	5.57	88	8.15	1.57	12.35	2.59	51
sq55	21.93	4.68	30.11	5.21	37	4.59	0.82	5.43	1.13	18
sq56	17.83	3.90	31.69	5.46	78	4.22	0.75	4.84	0.93	15
sq57	16.30	3.97	28.48	5.45	75	1.96	0.58	2.28	0.71	16
sq58	12.74	2.86	32.97	5.80	159	3.77	0.82	4.89	1.22	29
sq59	20.44	4.54	33.02	5.57	62	6.05	1.50	8.34	2.08	38
sq5	9.97	2.72	17.94	4.93	80	1.29	0.33	1.41	0.39	9
sq60	22.64	4.85	36.86	5.46	63	6.90	1.62	11.07	2.33	60
sq61	14.45	3.78	30.82	6.03	113	3.07	0.76	3.83	1.01	25
sq62	21.08	5.02	35.27	5.35	67	9.76	1.67	16.93	2.79	73
sq63	13.44	3.60	27.20	5.63	102	1.58	0.36	1.85	0.53	17
sq64	19.21	3.87	34.88	5.24	82	6.10	1.53	9.45	2.29	55
sq65	19.33	4.53	27.51	5.15	42	13.95	2.94	19.40	3.61	39
sq66	18.18	3.70	30.79	5.12	69	6.93	1.42	10.05	2.03	45
sq67	20.63	3.41	37.06	5.18	80	16.11	1.97	27.21	3.40	69
sq68	23.09	4.33	33.33	5.08	44	N/A	N/A	9.23	1.94	N/A
sq69	18.79	3.58	35.06	5.21	87	10.77	1.94	18.38	3.00	71
sq6	20.32	3.77	38.48	5.48	89	5.55	1.32	8.63	2.04	56
sq70	13.59	3.31	31.06	5.52	129	2.59	0.80	3.80	1.17	47
sq71	20.07	4.05	32.71	5.39	63	5.57	1.06	6.61	1.30	19
sq72	15.02	3.22	24.48	4.94	63	2.02	0.57	2.49	0.84	23
sq73	14.88	3.74	28.44	5.56	91	2.34	0.69	3.10	1.04	32
sq74	17.80	4.10	30.13	5.30	69	4.12	0.79	5.03	1.04	22
~										

sq75	19.66	4.05	31.19	5.19	59	5.63	1.26	7.52	1.70	34
sq76	19.91	3.84	32.44	5.12	63	9.12	1.92	13.89	2.39	52
sq77	18.69	3.46	34.83	5.21	86	6.01	1.25	8.61	1.75	43
sq78	18.28	3.48	32.94	6.01	80	5.39	1.12	7.07	1.51	31
sq79	21.57	4.71	30.73	5.47	42	13.10	2.89	17.86	3.45	36
sq7	20.28	3.76	32.95	5.41	63	5.51	1.70	6.68	1.90	21
sq80	15.62	3.92	28.29	5.30	81	1.85	0.53	2.41	0.88	30
sq81	21.24	4.57	29.92	5.44	41	3.74	0.95	4.67	1.33	25
sq82	8.85	2.35	19.89	5.36	125	1.39	0.21	1.47	0.28	6
sq83	14.13	3.60	28.92	5.45	105	2.77	0.76	3.52	1.01	27
sq84	15.60	3.98	24.12	5.26	55	2.54	0.47	2.85	0.65	12
sq85	15.56	3.39	26.09	5.18	68	2.19	0.62	2.70	0.82	23
sq86	21.54	4.95	34.21	5.77	59	4.66	1.21	5.92	1.51	27
sq87	16.45	3.85	32.65	5.81	98	3.50	0.62	4.14	0.86	18
sq88	20.05	5.09	33.45	5.86	67	2.50	0.72	3.17	0.99	27
sq89	14.77	4.20	26.15	5.59	77	1.79	0.50	2.01	0.62	13
sq8	15.85	4.14	30.34	6.02	91	2.85	0.79	3.85	1.15	35
sq90	15.25	3.99	29.83	5.80	96	2.10	0.64	2.90	1.06	38
sq91	17.29	3.93	27.19	5.08	57	3.69	1.11	4.48	1.31	21
sq92	19.06	3.57	33.07	5.34	74	4.77	1.11	6.83	1.78	43
sq93	19.48	4.11	29.17	5.65	50	3.29	0.80	3.86	1.03	17
sq94	14.72	3.21	27.05	5.43	84	3.98	0.77	4.66	0.98	17
sq95	17.60	3.72	33.42	5.38	90	12.86	2.20	22.76	3.84	77
sq96	15.35	3.84	31.62	5.68	106	2.69	0.67	3.52	1.02	31
sq97	18.28	3.89	29.22	5.03	60	4.31	1.13	5.32	1.42	23
sq98	18.84	4.57	29.30	5.42	56	2.78	0.73	3.59	0.97	29
sq99	19.74	4.19	30.95	5.28	57	3.94	0.98	4.89	1.33	24
sq9	17.30	4.26	26.15	5.72	51	1.66	0.44	1.79	0.55	8
Average	21.67	4.38	37.74	6.45	74	5.84	1.31	7.95	1.76	28

#### H.3 RNAdesign (4 structures)

Boltzmann				Unifor	***			Boltzmann Optimized		Uniform Optimized	
		БОП	zmann				Optim	iizea	Optini	nzea	
	Name	Mean	StDev	Mean	StDev	%Gain	Mean	StDev	Mean	StDev	%Gain
	sq100	21.70	4.41	33.19	4.93	53	12.52	2.62	17.14	3.10	37
	sq10	20.66	5.16	27.00	5.24	31	N/A	N/A	8.02	2.05	N/A
	sq11	22.23	4.23	30.73	5.31	38	6.09	1.21	7.70	1.70	26
	sq12	18.30	3.55	23.38	4.93	28	3.75	0.53	3.94	0.64	5
	sq13	21.01	3.57	31.66	4.93	51	15.63	1.69	21.61	2.69	38
	sq14	22.44	3.16	39.77	5.28	77	17.56	2.21	25.04	3.21	43
	sq15	22.66	3.72	36.31	5.01	60	17.45	2.38	26.80	3.34	54
	sq16	18.22	4.12	28.54	5.33	57	3.27	0.74	3.78	0.90	16
	sq17	23.04	4.01	35.87	5.28	56	12.76	2.54	18.43	2.86	44
	sq18	21.20	3.49	35.78	5.39	69	8.15	1.47	10.75	2.02	32
	sq19	15.36	2.73	32.12	4.95	109	13.22	1.73	23.64	3.41	79
	sq1	15.14	3.83	22.32	5.28	47	2.55	0.56	2.66	0.56	4
	sq20	16.75	3.09	29.25	4.74	75	9.26	1.67	13.40	2.41	45
	sq21	23.98	3.72	38.18	5.14	59	16.15	2.10	23.31	3.16	44
	sq22	20.38	3.81	32.90	5.12	61	8.42	1.44	12.39	2.03	47
	sq23	18.39	3.36	32.82	5.34	78	12.07	1.93	19.58	3.26	62
	sq24	20.05	4.10	29.72	5.29	48	5.40	1.15	7.28	1.68	35
	sq25	21.48	5.35	28.83	5.78	34	2.95	0.66	3.30	0.77	12
	sq26	20.83	4.63	27.39	5.25	32	4.20	0.76	4.80	0.96	14
	sq27	17.14	3.48	29.41	5.24	72	7.58	1.45	11.67	2.34	54
	sq28	23.50	4.48	33.84	6.07	44	5.59	1.03	6.69	1.39	20

sq29	18.14	3.65	27.22	4.85	50	5.54	0.92	6.26	1.17	13
sq2	N/A	N/A	N/A	N/A	N/A	N/A	N/A	N/A	N/A	N/A
sq30	19.40	3.76	32.40	4.95	67	8.89	1.56	12.39	2.19	39
sq31	24.97	3.80	32.68	5.19	31	8.77	1.18	13.05	2.15	49
sq32	19.62	3.76	31.03	4.97	58	5.50	1.29	7.57	1.71	38
sq33	19.51	4.25	27.65	5.12	42	4.23	0.91	5.37	1.16	27
sq34	25.60	3.50	37.58	4.90	47	13.41	1.77	20.62	2.68	54
sq35	21.87	3.93	35.50	5.73	62	9.66	1.56	13.80	2.31	43
sq36	11.65	2.59	26.29	5.48	126	3.33	0.60	3.86	0.90	16
sq37	25.80	4.48	36.19	4.90	40	15.84	2.03	23.46	2.85	48
sq38	17.74	3.43	32.11	5.14	81	4.95	0.93	6.20	1.38	25
sq39	21.54	3.83	32.74	5.21	52	9.79	1.81	13.10	2.29	34
sq3	20.19	4.06	39.87	5.23	97	14.60	2.26	26.21	3.32	79
sq40	18.68	4.18	33.41	5.62	79	4.32	0.92	5.49	1.30	27
sq41	15.86	3.46	30.06	5.30	89	5.56	0.94	6.59	1.17	19
sq42	21.79	3.25	38.72	5.11	78	N/A	N/A	23.27	3.45	N/A
sq43	23.21	3.99	33.89	5.33	46	7.27	1.30	9.08	1.76	25
sq44	21.65	3.59	33.47	4.99	55	8.04	1.42	10.91	1.97	36
sq45	19.01	4.79	27.79	5.58	46	3.45	0.65	3.81	0.83	10
sq46	20.08	3.60	30.69	4.89	53	7.68	1.30	9.96	1.69	30
sq47	17.29	3.73	29.94	5.26	73	4.52	1.03	5.24	1.20	16
sq48	28.78	4.03	38.24	5.57	33	16.87	1.76	25.52	3.19	51
sq49	19.19	4.75	27.33	5.42	42	3.14	0.73	3.66	0.86	17
sq4	19.71	4.46	29.44	5.30	49	3.35	0.87	4.25	1.18	27
sq50	19.36	4.11	30.60	5.49	58	4.99	0.79	5.71	0.98	14
sq50 $sq51$	N/A	N/A	38.68	5.49 $5.02$	N/A	1.99 N/A	N/A	27.99	2.48	N/A
sq51	21.40	3.37	33.80	5.43	58	16.30	2.43	25.10	$\frac{2.48}{3.67}$	54
sq52 $sq53$	15.81	$\frac{3.57}{3.50}$	28.75	5.43	82	4.29	1.05	6.22	1.53	45
sq53	18.16	3.45	35.10	4.86	93	15.32	$\frac{1.03}{2.23}$	26.27	3.37	71
sq54	22.47	4.43	31.94	5.15	42	11.05	2.23 $2.41$	15.19	2.98	37
sq56	21.11	4.43 $4.12$	35.25	5.13	67	12.27	2.41 $2.00$	18.68	$\frac{2.98}{2.97}$	52
$\frac{\text{sq}50}{\text{sq}57}$	18.94	3.91	30.86	5.51	63	3.69	0.71	4.51	0.90	$\frac{32}{22}$
sq57	19.68	$\frac{3.91}{2.97}$	35.80	5.41	82	9.78	1.44	16.76	2.66	71
	20.35	$\frac{2.97}{3.75}$	33.08	5.41 $5.20$	63	17.24	2.82		3.93	41
sq59	11.60	$\frac{3.73}{2.54}$	33.08 19.61	5.20 $5.12$	69	17.24 $1.92$	0.35	24.28	0.49	11
sq5	21.97	$\frac{2.34}{4.37}$	38.39	5.12 $5.44$	75	1.92 $17.44$	$\frac{0.33}{2.44}$	2.12 $29.57$	3.89	70
sq60	19.07	3.46		5.44 $5.24$	79	6.90	1.33	10.30	1.97	49
sq61			34.14							
sq62	$25.71 \\ 17.21$	5.09	34.50	$4.88 \\ 5.37$	34	12.33	1.94	17.33	2.62	41
sq63		3.45	30.71 $35.51$		78 70	5.49	1.36	7.38	1.84	34
sq64	19.89	3.52	29.18	4.96	79 56	14.00	2.12	22.04	$3.12 \\ 2.94$	$\frac{57}{41}$
sq65	18.69	4.06		5.34	56 75	12.55	2.26	17.63 $13.67$	$\frac{2.94}{2.43}$	$\frac{41}{57}$
sq66	17.50	3.40	30.59	5.16	62	8.71	1.62			
sq67	22.63	4.21	36.73	5.06		17.17	2.21	26.90	3.34	57
sq68	N/A	N/A	35.00	5.13	N/A	N/A	N/A	17.96	2.39	N/A
sq69	N/A	N/A	36.07	4.91	N/A	N/A	N/A	24.53	2.08	N/A
sq6	22.32	3.77	40.27	5.41	80	6.25	1.39	9.46	2.08	51
sq70	16.97	4.07	31.84	5.51	88	3.64	0.88	5.09	1.32	40
sq71	19.34	4.07	31.81	5.24	64	5.09	0.95	6.26	1.20	23
sq72	16.60	3.01	29.22	4.92	76	6.20	1.18	7.67	1.57	24
sq73	18.64	3.44	30.86	5.16	66	12.54	2.35	21.15	4.05	69
sq74	17.24	3.88	31.19	5.47	81	13.12	3.31	21.49	4.11	64
sq75	18.44	3.60	31.25	5.19	70	7.24	1.37	11.19	2.21	55 40
sq76	20.76	3.38	33.74	4.94	63	16.90	2.38	25.18	3.38	49
sq77	21.92	3.29	35.83	5.26	63	10.59	1.63	13.96	2.25	32
sq78	23.60	3.17	36.23	5.47	54	19.14	2.52	26.07	3.61	36
sq79	24.77	4.43	32.49	5.23	31	18.07	2.89	23.78	3.64	32
sq7	19.94	3.54	32.78	5.29	64	5.37	1.65	6.59	1.89	23
sq80	18.63	3.88	29.75	5.27	60	2.87	0.64	3.64	1.01	26
sq81	23.57	3.63	36.02	5.24	53	17.71	2.20	25.76	3.17	45

Average	19.94	3.84	32.29	5.24	63	8.77	1.48	13.13	2.13	37
	10.00	7.22	20.01	0.22		J.35	0.00	5.00	1.00	
sq99	18.86	4.22	29.51	5.22	56	3.93	0.88	5.06	1.35	29
sq99	20.33	4.39	29.97	5.07	47	4.05	1.07	4.95	1.28	22
sq98	21.39	4.33	31.13	5.16	46	4.77	0.77	5.67	1.03	19
sq97	19.78	3.85	30.01	5.09	52	6.05	1.25	7.45	1.60	23
sq96	17.20	3.70	33.01	5.46	92	5.98	1.20	8.09	1.71	35
sq95	N/A	N/A	36.93	5.11	N/A	N/A	N/A	23.98	2.67	N/A
sq94	14.71	3.25	28.06	5.39	91	3.81	0.72	4.51	0.97	18
sq93	22.63	4.66	33.40	5.25	48	11.43	2.16	16.37	3.00	43
sq92	20.51	3.28	37.62	4.84	N/A	17.62	2.17	29.08	3.47	65
sq91	18.00	3.83	26.82	4.85	49	8.01	1.72	11.08	2.41	38
sq90	18.67	3.62	33.21	5.33	78	5.40	0.98	7.26	1.62	34
sq8	25.56	4.49	33.42	5.21	31	N/A	N/A	12.55	2.05	N/A
sq89	17.52	3.91	29.24	5.45	67	4.14	0.86	4.83	1.11	17
sq88	22.92	4.99	35.87	5.65	56	5.22	1.00	6.58	1.30	26
sq87	16.91	3.89	32.84	5.34	94	4.94	0.79	6.08	1.18	23
sq86	25.19	4.04	36.79	5.66	46	9.04	1.93	14.14	2.62	56
sq85	17.32	3.91	30.80	5.43	78	10.61	2.09	17.53	2.93	65
sq84	19.05	3.89	29.35	5.00	54	5.21	0.99	6.38	1.32	23
sq83	14.37	3.21	31.96	5.41	122	3.86	0.84	5.55	1.31	44
sq82	13.21	3.25	25.45	5.00	93	3.05	0.67	4.06	1.00	33