

# Distributed deep learning on edge-devices: feasibility via adaptive compression

Corentin Hardy, Erwan Le Merrer, Bruno Sericola

# ► To cite this version:

Corentin Hardy, Erwan Le Merrer, Bruno Sericola. Distributed deep learning on edge-devices: feasibility via adaptive compression. 2017. hal-01622580v2

# HAL Id: hal-01622580 https://inria.hal.science/hal-01622580v2

Preprint submitted on 24 Oct 2017

**HAL** is a multi-disciplinary open access archive for the deposit and dissemination of scientific research documents, whether they are published or not. The documents may come from teaching and research institutions in France or abroad, or from public or private research centers. L'archive ouverte pluridisciplinaire **HAL**, est destinée au dépôt et à la diffusion de documents scientifiques de niveau recherche, publiés ou non, émanant des établissements d'enseignement et de recherche français ou étrangers, des laboratoires publics ou privés.

# Distributed deep learning on edge-devices: feasibility via adaptive compression

Corentin Hardy *Technicolor*, *Inria* Rennes, France Erwan Le Merrer *Technicolor* Rennes, France Bruno Sericola Inria Rennes, France

Abstract—A large portion of data mining and analytic services use modern machine learning techniques, such as deep learning. The state-of-the-art results by deep learning come at the price of an intensive use of computing resources. The leading frameworks (e.g., TensorFlow) are executed on GPUs or on high-end servers in datacenters. On the other end, there is a proliferation of personal devices with possibly free CPU cycles; this can enable services to run in users' homes, embedding machine learning operations. In this paper, we ask the following question: Is distributed deep learning computation on WAN connected devices feasible, in spite of the traffic caused by learning tasks? We show that such a setup rises some important challenges, most notably the ingress traffic that the servers hosting the up-to-date model have to sustain.

In order to reduce this stress, we propose *AdaComp*, a novel algorithm for compressing worker updates to the model on the server. Applicable to stochastic gradient descent based approaches, it combines efficient gradient selection and learning rate modulation. We then experiment and measure the impact of compression, device heterogeneity and reliability on the accuracy of learned models, with an emulator platform that embeds TensorFlow into Linux containers. We report a reduction of the total amount of data sent by workers to the server by two order of magnitude (*e.g.*, 191-fold reduction for a convolutional network on the MNIST dataset), when compared to a standard asynchronous stochastic gradient descent, while preserving model accuracy.

#### I. INTRODUCTION

Machine learning methods, and in particular deep learning, are nowadays key components for building efficient applications and services. Deep learning recently permitted significant improvements over state-of-the-art techniques for building classification models for instance [1]. Its use spans over a large spectrum of applications, from face recognition in [2], to natural language processing [3] and to video recommendation in YouTube [4].

Learning a model using a deep neural network (we denote DNN hereafter) requires a large amount of data, as the precision of that model directly depends on the quantity of examples it gets as input and the number of times it iterates over them. Typically, the last image recognition DNNs, such as [5] or [1], leverage very large datasets (like Imagenet [6]) during the learning phase; this leads to the processing of over 10TB of data. The direct consequence is the compute-intensive nature of running such approaches. The place of choice for running those methods is thus well provisioned datacenters, for the more intensive applications, or on dedicated and GPUpowered machines in other cases. In this context, recently

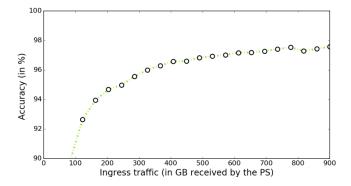


Fig. 1. Accuracy (in %) vs aggregated traffic (in GB) tradeoff: inbound aggregated ingress traffic received at the Parameter Server (PS). For an asynchronous stochastic gradient descent with 200 workers, a convolutional neural network model training, on the MNIST dataset.

introduced frameworks for learning models using DNNs are benchmarked in cloud environments (*e.g.*, TensorFlow [7] with GPU-enabled servers and 16Gbps network ports).

Meanwhile, the number of processing devices at the edge of the Internet keeps increasing in a steep manner. In this paper, we explore the possibility of leveraging edge-devices for those intensive tasks. This new paradigm rises significant feasibility questions. The dominant parameter server computing model, introduced by Google in 2012 [8], uses a set of workers for parallel processing, while a few central servers (denoted the parameter server (PS) hereafter for simplicity) are managing shared states modified by those workers. Workers frequently fetch the up-to-date model from the PS, make computation over the data they host, and then return gradient updates to the PS. Since DNN models are large (from thousands to billions parameters [9]), placing those worker tasks over edge-devices imply significant updates transfer over the Internet. The PS being in a central location (typically at a cloud provider), the question of inbound traffic is also crucial for pricing our proposal. Model learning is facing other problems such as device crashes and worker asynchrony. We note that those concerns differ from *federated optimization* techniques [10], that aim at removing worker asynchrony to reach minimal communication, but at the cost of removing processing parallelism that motivated the PS approach in the first place.

To illustrate the feasibility question, we implement the

largest distribution scenario considered in the TensorFlow paper [7], where 200 machines are collaborating to learn a model. We measure the aggregated traffic at the PS generated by the learning of a classifier on the MNIST dataset, and plot it on Figure 1. We observe a considerable amount of ingress traffic received by the PS, of the order of Terabyte for an accurate model. This amount of traffic is due to workers sending their updates to the PS, and is not even reported in research studies, as well provisioned and dedicated data center networks are assumed. Clearly, in a setup leveraging edge-devices, this amount of ingress traffic has to be drastically reduced to remove weight on both the Internet and on the PS. Meanwhile, the data to be processed at edge-devices themselves is not the limiting factor (3.9MB each in this experiment, as the dataset is split among workers). Our solution is to introduce a novel compression technique for sending updates from workers to the PS, using gradient selection [11]. We thus study the model accuracy with regards to update compression, as well as with regards to device reliability.

The main contributions of this paper are the following: 1) Exposing the parameter server model implications, in an edgedevice setup. 2) Introducing AdaComp, a novel compression technique for reducing the ingress traffic at the PS. We detail AdaComp formally, and also open-source its code for public use.<sup>1</sup> 3) Experimenting AdaComp within TensorFlow, and comparing it to competitors with regards to model accuracy.

First, in Section II, we briefly present the basics of deep learning, and of distributed learning in datacenters. Section III introduces the considered execution setup on edge-devices, and important performance metrics. Section IV presents *AdaComp*, before evaluating it and its competitors in Section V. We present related work in Section VI and concluding remarks in Section VII.

#### **II. DISTRIBUTED DEEP LEARNING**

## A. Basics on DNN training on a single core

DNNs are machine learning models used for supervised or unsupervised tasks. They are composed of a large succession of layers. Each layer l is the result of a non-linear transformation of the previous layer (or input data) given a weight matrix  $V_l$  and a bias vector  $\beta_l$ . In this paper, we focus on supervised learning, where a DNN is used to approximate a target function f (e.g., a classification function for images).

For instance, given a training dataset  $\mathcal{D}$  of images  $x_h \in X$ and associated labels  $y_h \in Y$ , a DNN has to adapt its parametric function  $\hat{f}_{\Theta} : X \to Y$ , with  $\Theta$  a vector containing the set of all parameters, *i.e.*, all entries of matrices  $V_l$  and vectors  $\beta_l$ . Training is performed by minimizing a loss function L which represents how good is the DNN at approximating f, given by :

$$L(\Theta) = \sum_{(x_h, y_h) \in \mathcal{D}} e(y_h, \hat{f}_{\Theta}(x_h)),$$
(1)

<sup>1</sup>The code is available on https://github.com/Hardy-c/AdaComp

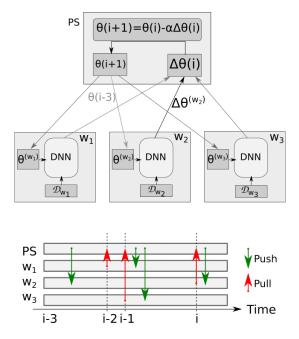


Fig. 2. The asynchronous *parameter server* computation model, with 3 workers and an update chronology.

where  $e(y_h, \hat{f}_{\Theta}(x_h))$  is the error of the DNN output  $\hat{f}_{\Theta}(x_h)$  for  $x_h$  with parameters  $\Theta$ . The minimization of  $L(\Theta)$  is performed by an iterative update process on the parameters called gradient descent (GD). At each step, the algorithm updates the parameters as follows (vector notations) :

$$\Theta(i+1) = \Theta(i) - \alpha \Delta \Theta(i), \qquad (2)$$

with the learning rate  $\alpha \in (0, 1]$  and  $\Delta \Theta(i)$  approximating the gradient of the error function.  $\Delta \Theta(i)$  is computed by a *back-propagation* step [12] on  $\mathcal{D}$  at time *i*. In the following sections, we use the more efficient variant of GD, called Stochastic Gradient Descent (SGD) [13], which processes a mini-batch of the training dataset per iteration.

# B. Distributed Stochastic Gradient Descent in the Parameter Server Model

To speed-up DNN training, Dean et al. proposed in [8] the *parameter server* model, as a way to distribute computation onto up to hundreds of machines. The principal idea is to parallelize data computation: each compute node (or *worker*) processes a subset of the training data asynchronously. For convenience, we report the core notations in Table I.

The parameter server model is depicted on Figure 2. In a nutshell, the PS starts by initializing the vector of parameters to learn,  $\Theta$ . Training data  $\mathcal{D}$  is split across workers  $w_1, w_2, w_3$ . Each worker runs asynchronously, and whenever it is ready, takes the current version of the parameter vector from the PS, performs a SGD step and sends the vector update (that reflects the learning on its data) to the PS. In Figure 2, worker  $w_2$  gets the state of  $\Theta$  at iteration i-3, performs a SGD step and sends an update to the PS. Meanwhile, workers  $w_1$  and  $w_3$ , which finish their step before  $w_2$ , send their updates. At each update

TABLE I LIST OF NOTATIONS.

PS	The parameter server, hosting the up-to-date $\Theta$			
n	The number of workers (excluding the PS)			
$w_1,\ldots,w_n$	The identifiers of the $n$ workers			
b	Size of mini-batches			
α	The model learning rate			
<i>c</i>	The compression ratio			
	(% of selected parameters [per $V_l$ or $\beta_l$ ])			
$\mathcal{D}_w$	Training data local to a worker $w$			
I	The number of performed iterations			
$\Theta(i)$	Vector containing all parameters at iteration <i>i,i.e.</i> , all			
	entries of matrices $V_l$ and vectors $\beta_l$ at i			
$\Theta_k(i)$	The k-th entry of $\Theta(i)$			
$\Delta \Theta(i)$	Vector containing all updates to $\Theta$			
$\sigma(i)$	The global staleness of update <i>i</i>			
$\sigma_k(i)$	Local update staleness, associated to parameter $\Theta_k$			
$\alpha_k(i)$	Local learning rate associated to $\Theta_k$ given $\sigma_k(i)$			
$\Theta^{(w)},$	The local parameter vector state at worker $w$ , the			
$\Delta \Theta^{(w)}$	update computed from $\Theta^{(w)}$ by worker w and the			
and $\Delta \tilde{\Theta}^{(w)}$	resulting compressed update			

reception, the PS updates  $\Theta$ , and increments the timestamp of  $\Theta$  (e.g.,  $\Theta(i-3)$  becomes  $\Theta(i-2)$  after the reception of  $w_1$ 's update). An important parameter is the mini-batch size, denoted by b, which corresponds to the subset size of the local data that each worker is computing upon, before sending one update to the PS (e.g., if b = 10, an update is sent by  $w_1$  after its DNN has processed 10 images of  $\mathcal{D}_{w_1}$ ).

Note that in the PS model, the fact that n workers are training their local vector in parallel and then send the updates introduces concurrency, also known as *staleness* [14]. The staleness of the local vector  $\Theta^{(w)}$  for a worker w is the number of times  $\Theta$  has evolved in between the fetch by w, and the time where it itself pushes an update  $\Delta \Theta^{(w)}$  (*e.g.*, on Figure 2,  $w_2$ 's update staleness is equal to 2).

#### III. DISTRIBUTED DEEP LEARNING ON EDGE-DEVICES

The execution setup we consider replaces the datacenter worker nodes by edge-device nodes (*e.g.*, personal computers of volunteers with SETI@home, or home gateways [15]) and the datacenter network by the Internet. The PS remains at a central location. In this context, we assume that the training data reside with the workers; this serves for instance as a basis for privacy-preserving scenarios [11], where users have their photos at home, and want to contribute to the computing of a global photo classification model, but without sending their personal data to a cloud service.

The formal execution model remains identical to the PS model: we suppose that workers have enough memory to host a copy of  $\Theta$ , data is shuffled on the *n* workers, and finally they agree to collaborate to the machine learning task (tolerance to malicious behaviours is out of the scope of this paper). The stringent aspect of our setup is the lower connectivity capacity of workers, and their expected smaller reliability [15]. Regarding connectivity, we have in mind a standard ASDL/cable setup where the bottleneck at the device is the uplink (with *e.g.*, respectively 100Mb/10Mb for down/up bandwidth); we thus optimize on the worker upload capacity

by compressing the updates it has to send *i.e.*, the push operation, rather than the opposite *i.e.*, the pull operation.

## A. Staleness mitigation

Asynchronous vector fetches and updates by workers involve perturbations on the SGD due to the staleness of local  $\Theta^{(w)}$ . The staleness, proportional to the number of workers (please refer to [16], [17] or [14] for in depth phenomenon explanation), is an important issue in asynchronous SGD in general. A high staleness has to be avoided, as workers that are relatively slow will contribute, through their update, to a  $\Theta$  that has evolved (possibly significantly) since they last fetched their copy of  $\Theta$ . This factor is known for slowing down the computation convergence [14]. In order to cope with it, works [18] and [14] adapt the learning rate  $\alpha$  as a function of the current staleness to reduce the impact of stale updates, which will also reduce the number of updates needed to train  $\Theta$ .

#### B. Reducing ingress traffic at the PS

In the edge-device setting, where devices collaborate to the computation of a global  $\Theta$ , we argue that the critical metric is the bandwidth required by the PS to cope with incoming worker updates. This allows for frontend server/network dimensioning, and is also a crucial metric, as cloud providers often bill on upload capacities to cloud servers (see *e.g.*, Amazon Kinesis, which charges depending on the number of 1MB/s message queues to align as frontends). Since our setup implies best effort computation at devices, not to saturate uplink, the workers are sending updates to the PS as background tasks. We thus measure the total ingress traffic at the PS collection point, in order to have an aggregated view of the upload traffic from workers, incurred by the deep learning tasks.

a) Compression: Shokri et al. [11] proposed a compression mechanism for reducing the size of the updates sent from each worker to the PS, named Selective Stochastic Gradient Descent. At the end of an iteration over its local data, a worker sends only a subset of computed gradients, rather than all of them. The selection is made either randomly, or by keeping only the largest gradients. The compression ratio is represented by fixed value  $c \in (0, 1]$ . They experimentally show that model accuracy is not impacted much by this compression method for a SGD in a single core (with *e.g.*, a MLP model accuracy decreasing from 98,10% to 97,07% accuracy, on the MNIST dataset and a selection of 1% of parameters per update).

In the light of this Section, the total amount of ingress traffic received at the PS is of the order of  $I \times M \times c$ , with M the size of  $\Theta$  (e.g., in MB). As the crucial focus of machine learning is the accuracy of the learned model, we have shown (Figure 1) that unfortunately it is not linear with the amount of data received at the PS. That is why we measure the accuracy/ingress traffic tradeoff experimentally, in the remaining of this paper. As we shall see in the evaluation Section, approach [11] in an edge-device setup manages to reduce the size of updates, but at the cost of accuracy. This is a clear impediment, because deep learning is leveraged for

its state-of-art accuracy results. In order to cope with both ingress traffic and accuracy maintenance, we now introduce the *AdaComp* algorithm.

## IV. COMPRESSED UPDATES WITH AdaComp

AdaComp is a solution to conveniently combine the two concepts of compression and staleness mitigation, for further compressing worker results. This permits drastic ingress traffic reduction, for a comparable accuracy with best related work approaches.

a) Rationale: To do so, we propose the following approach. We first observe that the content of updates pushed by workers are often sparse (i.e., most of the parameters have not changed,  $\Delta \Theta_k \approx 0$  for most of  $\Theta_k$ ): a selection method based on largest values of update is a good solution to compress it with little loss of information. Second, we observe that staleness mitigation is handled solely at the granularity of a whole update, in related approaches. From those remarks, we propose to compress updates pushed by worker and use staleness mitigation. The novelty in AdaComp is to compute staleness not on an update, but per parameter. Our intuition is that sparsity and staleness mitigation on individual parameters will allow for increased efficiency in asynchronous worker operation, by removing a significant part of update conflicts. An independent staleness score computed for each parameters is a reasonable assumption: F. Niu et al. [19] consider parameters as independent during the SGD.

b) Selection method: We propose a novel method for selecting gradient at each worker: only a fraction c of the largest gradients per matrix  $V_l$  and vector  $\beta_l$  are kept. This selection permits to balance learning across DNN layers and better reflects computed gradients as compared to a random selection (or solely the largest ones across the whole model) as in [11].

c) Algorithm details: AdaComp operates in the following way, also described with pseudo-code in Algorithm 1 and 2. The PS keeps a trace of all received updates at given timestamps (as in [16], [14]). When a worker pulls  $\Theta$ , it receives the associated timestamp j. It computes a SGD step and uses the selection method to compress the update. Meanwhile, intermediate updates (pushed by other workers) increase the timestamp of the PS to  $i \ge j$ . Instead of computing the same staleness for each  $\Delta \Theta_k(i)$  of the update  $\Delta \Theta(i)$ , we define an adaptive staleness for each parameter  $\Theta_k$  as follows :

$$\sigma_k(i) = \sum_{u=j}^{i-1} \mathbb{1}_{\{\Delta\Theta_k(u)\neq 0\}},\tag{3}$$

where  $\mathbb{1}_A$  is the indicator function of condition A equal to 1 if condition A is true and 0 otherwise. The staleness  $\sigma_k$  is then computed **individually** for each parameter by counting the number of updates applied on it since the last pull by the worker. We use the update equation inspired by [14]:

$$\Theta_k(i+1) = \Theta_k(i) - \alpha_k(i)\Delta\Theta_k(i), \tag{4}$$

where

# Algorithm 1 AdaComp at workers

- 1: procedure WORKER( $PS, \mathcal{D}_w, I, b, c$ )
- 2:  $i \leftarrow 0$
- 3: while i < I do
- 4:  $\Theta^{(w)}, i \leftarrow \text{Pull}_{\Theta}(PS) \triangleright \text{get current } \Theta(i) \text{ from } PS$
- 5:  $\Delta \Theta^{(w)} \leftarrow \text{SGD}_\text{STEP}(D_w, b)$
- 6:  $\Delta \tilde{\Theta}^{(w)} \leftarrow \text{SELECT}_{\mathsf{GRAD}}(\Delta \Theta^{(w)}, c)$

7:  $Push(\Delta \tilde{\Theta}^{(w)}, i) \triangleright$  update push to PS, with fetched i

- 8: end while
- 9: end procedure
- 10: **procedure** SGD\_STEP( $\mathcal{D}_w, b$ )
- 11: Select a mini-batch B by sampling b examples from  $\mathcal{D}_w$  and compute  $\Delta \Theta^{(w)}$  with back-propagation method.
- 12: return  $\Delta \Theta^{(w)}$
- 13: end procedure
- 14: **procedure** SELECT\_GRAD( $\Delta \Theta^{(w)}, c$ )
- 15: Select  $\Delta \tilde{\Theta}^{(w)} \subset \Delta \Theta^{(w)}$  by keeping the  $(100 \times c)\%$  largest parameters, in absolute value, of each matrix  $V_l$  and vector  $\beta_l$ .
- 16: return  $\Delta \tilde{\Theta}^{(w)}$
- 17: end procedure

$$\alpha_k(i) = \begin{cases} \alpha/\sigma_k(i) & \text{if } \sigma_k(i) \neq 0\\ \alpha & \text{otherwise.} \end{cases}$$
(5)

The  $\alpha_k$  is the learning rate computed for the k-th parameter of  $\Theta$  given staleness  $\sigma_k$ . The parameter  $\Theta_k$  that was updated since the worker pull, will see  $\alpha_k$  reduced as a function of the staleness, as shown in equation (5). This method has the effect of reducing the concurrency between the possibly numerous asynchronous updates taking place along the learning task, while taking advantage of gradient selection to reduce update size<sup>2</sup>.

Algorithm 2 AdaComp at the parameter server
1: procedure $PS(\alpha, I)$
2: Initialize $\Theta(0)$ with random values.
3: for $i \leftarrow 0, I$ do
4: $\operatorname{Get}(\Delta \tilde{\Theta}^{(w)}, j)$ $\triangleright$ wait for a push
5: $\Delta \Theta(i) \leftarrow \Delta \tilde{\Theta}^{(w)}$
6: for all $\Delta \Theta_k(i) \in \Delta \Theta(i)$ do
7: $\sigma_k \leftarrow \sum_{u=j}^{i-1} \mathbb{1}_{\{\Delta \Theta_k(u) \neq 0\}}$
8: <b>if</b> $\sigma_k = 0$ <b>then</b> $\alpha_k \leftarrow \alpha$ <b>else</b> $\alpha_k \leftarrow \alpha / \sigma_k$
9: $\Theta_k(i+1) \leftarrow \Theta_k(i) - \alpha_k \Delta \Theta_k(i)$
10: <b>end for</b>
11: end for
12: end procedure

<sup>&</sup>lt;sup>2</sup>Please note that the best low level data representation for update encoding is out of the scope of this paper: it will causes at best a reduction of a small factor w.r.t. python serialization (*i.e.*, the TensorFlow language), while we target in this paper two orders of magnitude decrease on the network footprint by targeting the algorithmic scope of distributed deep learning.

d) Complexity : AdaComp implies increased complexity for the PS to compute the adaptive staleness  $\sigma_k$  for each  $\Theta_k$ . In terms of memory, the PS has to maintain the last dupdates, where d is the worst delay (*i.e.*, the delay of the last worker which did not sent an update). Only indexes of non-zero parameters are maintained, leading to a memory complexity equals to  $O(d \times c \times |\Theta|)$ . In the worth-case, the computation of  $\sigma_k$  requires d dichotomous searches in lists of sizes  $c \times |\Theta|$  (assuming that indexes of each update are stored in a sorted list). The computational complexity of  $\sigma_k$  is  $O(d \times \ln(|\Theta| \times c))$  for a parameter, and this computation occurs for  $c \times |\Theta|$  parameters at each iteration. We thus obtain an overall complexity of  $O(d \times c \times |\Theta| \times \ln(|\Theta| \times c))$  per iteration for the PS. Note that d has the same magnitude as n (see [14]), so we can rewrite the complexity as  $O(n \times c \times |\Theta| \times \ln(|\Theta| \times c))$ .

Note that in the classical PS model the computation complexity is  $O(|\Theta|)$ ; we thus conclude in a computation complexity increase by  $O(n \times c \times \ln(|\Theta| \times c))$  in AdaComp, highlighting the proposed computation vs communication tradeoff. Finally for workers, the selection of the largest parameters does not increase the complexity.

## V. EXPERIMENTAL EVALUATION

#### A. Experimental platform

For assessing the value of *AdaComp* in a controlled and monitored environment, we choose to emulate the overall system on a single powerful server. The server allows us to remove the hardware and configuration constraints. We choose to represent edge-devices through Linux containers (LXC) on a Debian high end server (Intel(R) Xeon(R) CPU E5-2667 v3 @ 3.20GHz CPUs, a total of 32 cores, and 1/2TB of RAM). Each of them runs a TensorFlow session to train locally the DNN (we note that TensorFlow is also running in containers, while executed in a datacenter environment). The traffic between LXCs can then be managed by the host machine with *virtual Ethernet* (or veth) connections. We recall the open-sourcing of the algorithm code (please refer to footnote 1).

An experiment on this platform is as follows. A set of n LXC containers is deployed, to represent the workers. Each worker in a container has access to a proportion 1/n of the training dataset. One LXC container is deployed to run the PS code. All workers are connected to PS by a veth virtual network. Finally, one last LXC container is deployed to evaluate the accuracy evolution of  $\Theta$ .

During the execution, the platform adds a random waiting time, for each worker, between the effective computation time and the push step to the PS. This time ensures that the order of worker updates is random, mimicking the possible variety in hardware or resource available to the workers (we furthermore conduct an experiment on this device heterogeneity in the experiment Section). We report a runtime of about 1,5 day for each run (*i.e.*, for reaching I = 250,000 iterations).

In such a setup, the interesting metric to observe is the accuracy reached according the number of iterations performed, which is the same, whether computation takes place in an emulated setup or in a real deployment. The benefit of our platform is a tight monitoring of the resulting TCP traffic, during the learning task.

## B. Experimental setup and competitors

We experiment our setup with the MNIST dataset [20], also used by our competitor [11]. The goal is to build an image classifier able to recognize handwritten digits (*i.e.*, 10 classes). The dataset is composed of a training dataset with 60,000 images, *i.e.*, 6,000 per class, and a test dataset with 10,000 images. Each image is represented by  $28 \times 28$  pixel with a 8-bit grey-level matrix.

We experiment in this paper on a Convolutional Neural Network (CNN), consisting of two convolutional layers and two full-connected layers (211,690 parameters), and is taken from the Keras library [21] for the MNIST dataset. Our tech report [22] additionally contains experiments over a Multi-Layers Perceptron model. The experiments are launching n = 200 workers, and one PS, corresponding to the scale of operation reported by TensorFlow [7].

We compare the performance of *AdaComp* to the ones of 1) the basic Async-SGD method (which we denote ASGD) [17] as a baseline. 2) the *Comp-ASGD* algorithm, which is similar to ASGD, but implements a gradient selection as described in [11]. For both competitors, the learning rate is divided by staleness and is global to each update.

# C. Accuracy results

All experiments are executed until the PS has received a total of I = 250,000 updates from the workers; this corresponds to an upper bound for convergence of the best performing approaches we present in this Section. Experiments have been run 3 times; plots show average, minimal and maximal values of the moving average accuracies for each run. Final accuracy is the mean of the maximal accuracy reached by each run.

Figure 3 (left) plots the accuracy of the model depending on the number of iterations. Figure 3 (right) reports the accuracy as function of the ingress traffic, measured at the PS. ASGD, *Comp-ASGD* and *AdaComp* are experimented within the same setup with a batch size : b = 10. For both *Comp-ASGD* and *AdaComp*, we test the compression ratios c = 0.1 and c = 0.01, respectively representing 10% and 1% of the local parameters sent as an update by a worker to the PS.

Figure 3 (left) first shows that compression affects *Comp*-*ASGD* results, while it does not prevent *AdaComp* to perform better than both ASGD and *Comp*-*ASGD*. Final accuracy results are for ASGD 97.85%, for *Comp*-*ASGD* 96.07% and 95.11% (c = 0.1 and 0.01 respectively), and finally for *AdaComp* 98.7% and 98.59%. We report in [22] that lower values for c (equals to 0.001 or 0.0001), result in degraded accuracy.

Regarding the resulting ingress traffic by considered algorithms, presented on Figure 3 (right), we observe striking differences. As expected, not relying on compression causes ASGD to produce a large amount of traffic in destination to the PS (up to 460GB after 250,000 iterations), while the accuracy

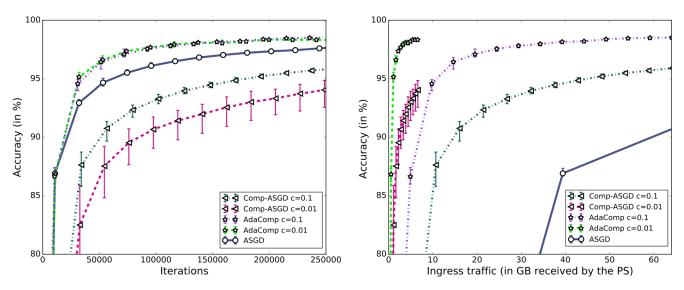


Fig. 3. CNN model learning in the edge-device setup: accuracy results (Left), and resulting ingress traffic (Right).

is still not at its possible best. The effect of compression for *Comp-ASGD* and *AdaComp*, with low values of *c*, is clearly noticeable. This allows to drastically reduce the amount of traffic the PS has to deal with, and then in turn reduces the operational cost of the deep learning task.

As a mean for precise comparison, we fix an accuracy level of 97%, and report the resulting aggregated ingress traffic for each algorithm. *AdaComp* generates 1.33GB of ingress traffic with c = 0.01, representing 191 times less traffic than ASGD. *Comp-ASGD* does not manage to reach this accuracy level.

We conclude that AdaComp outperforms ASGD and Comp-ASGD on both accuracy and ingress traffic (consistently with the second model experimented in [22]). While compressing the size of updates naturally leads to a reduced ingress traffic at he PS, AdaComp beating ASGD is less intuitive: AdaComp counters the effect of staleness due to the asynchronous updates, by using fine grained updates. The probability of update conflicts of a parameter  $\Theta_k$  is indeed less important than at the level of the whole set of parameters  $\Theta$  in an update (as performed in Comp-ASGD). This allows for a higher learning rate  $\alpha_k$  for parameters not concerned by staleness. This makes it possible to consider DNN computation on edge-devices (e.g., for a home gateway connected 24/7, this experiment corresponds to an average of 5KB/s upload over a week).

#### D. AdaComp accuracy facing worker failures

A key element for accuracy of distributed deep learning is the reliability of computation facing device failures. We then consider fail-stop type of failures for workers (*e.g.*, they crash without warning messages or partial updates to the PS). In addition, we consider that the local data of a crashed node are lost for the system. We tune the probability p = 0.004 that each worker crashes after each push operation. We then simply freeze the randomly selected containers, to emulate crashes. In expectation, half of the initial population of 200 workers will

TABLE II MAXIMAL ACCURACY OF *AdaComp*, with c = 0.01 and half the workers crashing during the experiment.

Parameters	Reached accuracy		
Training set	Crashes	n	
60,000 images	no	200	97.44%
60,000 images	yes	200	97.17%
12,000 images	no	200	95.47%
12,000 images	yes	200	95.24%
6,000 images	no	100	94.35%

have crashed by the end of the experiment (*i.e.*, 200 workers are present at I = 0, and only 100 survived at I = 250,000). Results for *AdaComp* with c = 0.01 are presented on Table II. We operate on the MLP presented in our tech report [22].

The first observation, with AdaComp c = 0.01 with crashes, is that crashes have very little effect on accuracy (97.17%, *i.e.*, 0.27% less). This is due to the fact that the MNIST dataset is "too rich" for the learning task: this translates by nodes crashing with not mandatory data for the accuracy of  $\Theta$  in the end.

We run the same experiment with only 20% of the original MNIST dataset as training set (*i.e.*, 12,000 images). We report a loss of accuracy of 0.23% between AdaComp with crashes and AdaComp with no crashes (with c = 0.01 for both), close to the previous loss of accuracy with the whole training dataset. To further explain this phenomenon, we run an experiment where only 100 workers participate to the learning task. We test AdaComp for c = 0.01, n = 100, 10% of the training set and no crash (*i.e.*, equivalent to a scenario where half of the 200 nodes would have disappeared with thus 10% of data prior to the start of the learning task). Accuracy is 94.35%, versus 95.24% for the previous experiment with crashes. This underlines that the 100 crashed nodes have in fact participated to some extent to the model learned (otherwise

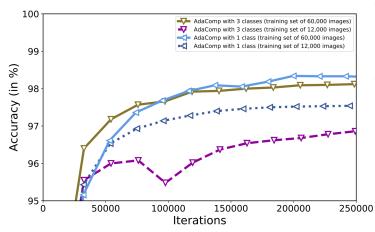


Fig. 4. CNN model learning with three classes of workers (heterogeneous devices).

AdaComp with crashes and 20% of training set would also have terminated around 94.35% accuracy as well).

This experiment underlines that crash failures of edgedevices will not affect the accuracy of the model if the dataset over which they learn is rich enough, and that the impact of failures remains very limited otherwise (assuming little contribution of devices).

# E. AdaComp accuracy facing heterogeneous workers

For each edge-device, the joint effect of its network constraints, hardware and concurrently executed tasks could lead to significantly varying latencies in the computation of a batch. Distributed learning tasks then have to cope with that worker heterogeneity of completion times.

To assess the performance of AdaComp facing this heterogeneity, this experiment builds on three different classes of workers: a fast class, a medium and a slow one. Fast workers send 10 times more updates to the PS than medium workers, and 100 time more than slow workers. The proportion of workers in each class is respectively 30%, 40% and 30% (workers do not switch class during runtime). We run AdaComp with parameters c = 0.001, n = 200. We experiment on a large training set, composed by the MNIST training dataset (*i.e.*, with 60, 000 images) and a reduced training set composed by 20% of the MNIST dataset (*i.e.*, 12, 000 images).

Figure 4 plots the accuracy of the model described in V-B (then with solely one class of workers) and with the three classes of workers. The first observation is that *AdaComp* with only one class of workers causes a higher final accuracy, as compared to three classes (respectively 98.59% versus 98.36% for the *large training set* and 97.66% versus 97.00% for the *reduced training set*). Note that the gap of accuracy is larger when the training set is reduced. Figure 4 shows that *AdaComp* with three classes of workers converges faster at the beginning than *AdaComp* with one class (experiment with *large training set*). This underlines that, with three classes, the fastest workers contribute more to the learning in a shorther amount of iterations, quickly increasing the accuracy at the

beginning (with a low staleness score per update). However, when the DNN is adapted to the fastest workers updates, it does not then learn enough from slower workers to reach the same accuracy than the experiment with one class. This phenomenon is particularly salient on the reduced training set curves.

This experiment shows that distributed learning with heterogeneous workers, as expected in real deployments, is feasible as convergence occurs. It tends to reduce the contribution of the slowest workers as compared to that of the faster ones. Such as in the previous experiment with crash failures, the impact of heterogeneity on the final accuracy depends on the processed dataset (impact is reduced when using a richer training set).

#### VI. RELATED WORK

There are numerous alternatives to classical SGD to speedup deep learning such as Momentum SGD [23], Adagrad [24], or Adam [25]. Those methods use adaptive gradient descent for each parameter, but are meant to run on a single machine (*i.e.*, are not suitable for distributed computing), and then are not competing with *AdaComp* for parallel speed-up. Future works may adapt Adam with *AdaComp* to speed-up the learning in a distributed setup.

The parameter server model is popular for distributing SGD with *e.g.*, DistBelief [8], Adam [26], and TensorFlow [7] as the principal ones. Increasing the number of workers in such an asynchronous environment causes staleness problems, that has been addressed either 1 algorithmically, or by means of 2) synchronization.

1) In [14], W. Zhang et *al.* propose to adapt the learning rate according to the staleness for each new update. The PS divides the learning rate by the computed staleness of the worker. This method limits the impact of highly stale updates. More recently, Odena [18] proposed to maintain the averaged variance of each parameters to precisely weight new updates. Combined with the previous method, this allows to adapt the learning rate for each parameter according the changes provided by previous workers. The learning rate will be higher for parameters which witnessed few changes than those which witnessed big changes during the last updates. This method is close to *AdaComp*, but does not take into account sparse updates.

2) A simple solution to avoid staleness problems is to synchronize worker updates. However, waiting for all workers at each iteration is time consuming. W. Zhang et al. [14] propose the *n*-softSync protocol where the PS waits a fraction 1/n of all workers at each iteration before updating parameters. A more accurate gradient is computed by averaging the computed gradient of the fraction of workers. Another recent work of Chen *et al.* [27] shows that a synchronous SGD could be more efficient if the PS does not wait the last *k* workers at each iteration. In our setup, workers are user-devices without any guarantee on the upper bound of their response time. This calls for efficient asynchronous methods like *AdaComp*.

Finally, at the other extreme of the parallelism versus communication tradeoff, so-called *federated optimization* has been introduced [10], [28], [29]. A model is learned given a very large number of edge-devices each only processing over a few data, and each being equipped with a poor connection. A subset of active workers (which changes at each iteration) runs many iterations over workers data before their model is shared. Global updates are then performed synchronously. Federated learning is thus communication-efficient, but does not take advantage of data parallelism for speeding-up computation, which is the goal of the parameter server model we target, with the proposed *AdaComp* algorithm.

#### VII. CONCLUSION

We discussed in this paper the most salient implications of running distributed deep learning training tasks on edgedevices. Because of upload constraints of devices and of their lower reliability in such a setup, asynchronous SGD is a natural solution to perform learning tasks; yet we highlighted that the amount of traffic that has to transit over the Internet are considerable, if algorithms are not adapted. We thus proposed AdaComp, a new algorithm to compress updates by adapting to their individual parameter staleness. We show that this translates into a 191-fold reduction of the ingress traffic at the parameter server, as compared to the asynchronous SGD algorithm (for CNN models on the MNIST dataset), and for an as well better accuracy. This large reduction of the ingress traffic, and the reliability facing crashes makes it possible to consider the actual deployment of learning tasks on edgedevices, for powering edge-services and applications.

#### REFERENCES

- [1] A. Krizhevsky, I. Sutskever, and G. E. Hinton, "Imagenet classification with deep convolutional neural networks," in *NIPS*, 2012.
- [2] O. M. Parkhi, A. Vedaldi, and A. Zisserman, "Deep face recognition," in *BMVC*, 2015.
- Mikolov, G. [3] T. I. Sutskever. Κ. Chen. S. Corrado. J. Dean, "Distributed representations of and words phrases and and their compositionality," NIPS, in 2013. [Online]. Available: http://papers.nips.cc/paper/ 5021-distributed-representations-of-words-and-phrases-and-their-compositional pdf
- [4] P. Covington, J. Adams, and E. Sargin, "Deep neural networks for youtube recommendations," in *Recys*, 2016.
- [5] K. He, X. Zhang, S. Ren, and J. Sun, "Deep residual learning for image recognition," in CVPR, 2016.
- [6] O. Russakovsky, J. Deng, H. Su, J. Krause, S. Satheesh, S. Ma, Z. Huang, A. Karpathy, A. Khosla, M. Bernstein, A. C. Berg, and L. Fei-Fei, "ImageNet Large Scale Visual Recognition Challenge," *IJCV*, vol. 115, no. 3, pp. 211–252, 2015.
- [7] M. Abadi, P. Barham, J. Chen, Z. Chen, A. Davis, J. Dean, M. Devin, S. Ghemawat, G. Irving, M. Isard, M. Kudlur, J. Levenberg, R. Monga, S. Moore, D. G. Murray, B. Steiner, P. Tucker, V. Vasudevan, P. Warden, M. Wicke, Y. Yu, and X. Zheng, "Tensorflow: A system for large-scale machine learning," in *OSDI*, 2016.
- [8] J. Dean, G. Corrado, R. Monga, K. Chen, M. Devin, M. Mao, M. aurelio Ranzato, A. Senior, P. Tucker, K. Yang, Q. V. Le, and A. Y. Ng, "Large scale distributed deep networks," in *NIPS*, 2012.

- [9] S. Shi, Q. Wang, P. Xu, and X. Chu, "Benchmarking state-of-the-art deep learning software tools," *CoRR*, vol. abs/1608.07249, 2016. [Online]. Available: http://arxiv.org/abs/1608.07249
- [10] J. Konečný, H. Brendan McMahan, F. X. Yu, P. Richtárik, A. Theertha Suresh, and D. Bacon, "Federated Learning: Strategies for Improving Communication Efficiency," *CoRR*, vol. abs/1610.05492, Oct. 2016.
- [11] R. Shokri and V. Shmatikov, "Privacy-preserving deep learning," in CCS, 2015.
- [12] Y. LeCun, L. Bottou, G. Orr, and K. Muller, "Efficient backprop," in *Neural Networks: Tricks of the trade*, G. Orr and M. K., Eds. Springer, 1998, pp. 9–50.
- [13] L. Bottou, "Online algorithms and stochastic approximations," in Online Learning and Neural Networks, D. Saad, Ed. Cambridge, UK: Cambridge University Press, 1998, revised, oct 2012. [Online]. Available: http://leon.bottou.org/papers/bottou-98x
- [14] W. Zhang, S. Gupta, X. Lian, and J. Liu, "Staleness-aware async-sgd for distributed deep learning," *CoRR*, vol. abs/1511.05950, 2015. [Online]. Available: http://arxiv.org/abs/1511.05950
- [15] V. Valancius, N. Laoutaris, L. Massoulié, C. Diot, and P. Rodriguez, "Greening the Internet with Nano Data Centers," in *CoNext*, 2009.
- [16] S. Gupta, W. Zhang, and F. Wang, "Model accuracy and runtime tradeoff in distributed deep learning: A systematic study," in *ICDM*, Dec 2016.
- [17] X. Lian, Y. Huang, Y. Li, and J. Liu, "Asynchronous parallel stochastic gradient for nonconvex optimization," in *NIPS*, C. Cortes, N. D. Lawrence, D. D. Lee, M. Sugiyama, and R. Garnett, Eds. Curran Associates, Inc., 2015. [Online]. Available: http://papers.nips.cc/paper/ 5751-asynchronous-parallel-stochastic-gradient-for-nonconvex-optimization. pdf
- [18] A. Odena, "Faster Asynchronous SGD," CoRR, vol. abs/1601.04033, Jan. 2016.
- [19] B. Recht, C. Re, S. Wright, and F. Niu, "Hogwild: A lock-free approach to parallelizing stochastic gradient descent," in *NIPS*, 2011.
- [20] Y. LeCun, C. Cortes, and C. J. Burges, "The mnist database of handwritten digits," http://yann.lecun.com/exdb/mnist, 1998.
- [21] F. Chollet, "Keras," https://github.com/fchollet/keras, 2015.
- [22] C. Hardy, E. Le Merrer, and B. Sericola, "Distributed deep learning on edge-devices: feasibility via adaptive compression," *CoRR*, vol. abs/1702.04683, 2017. [Online]. Available: https://arxiv.org/abs/1702. 04683
- [23] D. E. Rumelhart, G. E. Hinton, and R. J. Williams, "Learning representations by back-propagating errors," *Cognitive modeling*, vol. 5, no. 3, p. 1, 1988.
- [24] J. Duchi, E. Hazan, and Y. Singer, "Adaptive subgradient methods for online learning and stochastic optimization," *Journal of Machine Learning Research*, vol. 12, no. Jul, pp. 2121–2159, 2011.
- [25] D. P. Kingma and J. Ba, "Adam: A method for stochastic ionalityptimization," *CoRR*, vol. abs/1412.6980, 2014. [Online]. Available: http://arxiv.org/abs/1412.6980
- [26] T. Chilimbi, Y. Suzue, J. Apacible, and K. Kalyanaraman, "Project adam: Building an efficient and scalable deep learning training system," in OSDI, 2014.
- [27] J. Chen, R. Monga, S. Bengio, and R. Jozefowicz, "Revisiting distributed synchronous SGD," in *International Conference on Learning Representations Workshop Track*, 2016. [Online]. Available: https://arxiv.org/abs/1604.00981
- [28] J. Konecný, B. McMahan, and D. Ramage, "Federated optimization: Distributed optimization beyond the datacenter," *CoRR*, vol. abs/1511.03575, 2015. [Online]. Available: http: //arxiv.org/abs/1511.03575
- [29] H. B. McMahan, E. Moore, D. Ramage, and B. A. y Arcas, "Federated learning of deep networks using model averaging," *CoRR*, vol. abs/1602.05629, 2016. [Online]. Available: http://arxiv.org/abs/ 1602.05629