

# Action Tubelet Detector for Spatio-Temporal Action Localization

Vicky Kalogeiton, Philippe Weinzaepfel, Vittorio Ferrari, Cordelia Schmid

# ▶ To cite this version:

Vicky Kalogeiton, Philippe Weinzaepfel, Vittorio Ferrari, Cordelia Schmid. Action Tubelet Detector for Spatio-Temporal Action Localization. 2017. hal-01519812v1

# HAL Id: hal-01519812 https://inria.hal.science/hal-01519812v1

Preprint submitted on 3 Jul 2017 (v1), last revised 21 Aug 2017 (v2)

**HAL** is a multi-disciplinary open access archive for the deposit and dissemination of scientific research documents, whether they are published or not. The documents may come from teaching and research institutions in France or abroad, or from public or private research centers.

L'archive ouverte pluridisciplinaire **HAL**, est destinée au dépôt et à la diffusion de documents scientifiques de niveau recherche, publiés ou non, émanant des établissements d'enseignement et de recherche français ou étrangers, des laboratoires publics ou privés.

# **Action Tubelet Detector for Spatio-Temporal Action Localization**

Vicky Kalogeiton<sup>1,2</sup>

Philippe Weinzaepfel<sup>3</sup>

Vittorio Ferrari<sup>2</sup>

Cordelia Schmid<sup>1</sup>

### **Abstract**

Current state-of-the-art approaches for spatio-temporal action detection rely on detections at the frame level that are then linked or tracked across time. In this paper, we leverage the temporal continuity of videos instead of operating at the frame level. We propose the ACtion Tubelet detector (ACT-detector) that takes as input a sequence of frames and outputs tubelets, i.e., sequences of bounding boxes with associated scores. The same way state-of-the-art object detectors rely on anchor boxes, our ACT-detector is based on anchor cuboids. We build upon the state-of-the-art SSD framework [18]. Convolutional features are extracted for each frame, while scores and regressions are based on the temporal stacking of these features, thus exploiting information from a sequence. Our experimental results show that leveraging sequences of frames significantly improves detection performance over using individual frames. The gain of our tubelet detector can be explained by both more relevant scores and more precise localization. Our ACT-detector outperforms the state of the art methods for frame-mAP and video-mAP on the J-HMDB [12] and UCF-101 [30] datasets, in particular at high overlap thresholds.

### 1. Introduction

Action localization is one of the key elements to video understanding. It has been an active research topic for the past years due to various applications, *e.g.* video surveillance [10, 20] or video captioning [32, 36]. Action localization focuses both on classifying the actions present in a video and on localizing them in space and time. Action localization task faces significant challenges, *e.g.* intra-class variability, cluttered background, low quality video data, occlusion, changes in viewpoint. Recently, Convolutional Neural Networks (CNNs) have proven well adapted for action localization, as they provide robust representations of video frames. Indeed, most state-of-the-art action localization approaches [9, 22, 26, 29, 35] are based on CNN object detectors [18, 24] that detect human actions at the




Figure 1. Understanding an action from a single frame can be ambiguous, *e.g. sitting down* or *standing up*; the action becomes clear when looking at a sequence of frames.

frame level. Then, they either link frame-level detections or track them over time to create spatio-temporal tubes. Although these action localization methods have achieved remarkable results [22, 26], they do not exploit the temporal continuity of videos as they treat the video frames as a set of independent images on which a detector is applied independently. Processing frames individually is not optimal, as distinguishing actions from a single frame can be ambiguous, *e.g. person sitting down* or *standing up* (Figure 1).

In this paper, we propose to surpass this limitation and treat a video as a sequence of frames. State-of-the-art object detectors for images proceed by classifying and regressing a set of anchor boxes to the true bounding box of the object. For instance, this is the case in the Faster R-CNN detector [24] and in the Single Shot MultiBox Detector (SSD) detector [18]. In this paper, we introduce a spatio-temporal tubelet extension of this design. Our Action Tubelet detector (ACT-detector) takes as input a short sequence of a fixed number of frames and outputs tubelets, i.e., sequences of bounding boxes over time (Figure 2). Our method considers densely sampled anchors of cuboid shape with various sizes and aspect ratios. At test time, we generate for each anchor cuboid a score for a given action and regressed coordinates transforming it into a tubelet. Importantly, the score and regression are based on convolutional feature maps from all frames in the sequence. Note that anchor cuboids have fixed spatial extent across time; the tubelets however, can change size, location and aspect ratio over time, following the actors. Here we build upon the state-of-the-art SSD frame-

<sup>&</sup>lt;sup>1</sup>Inria, LJK, Grenoble, France

<sup>&</sup>lt;sup>2</sup>University of Edinburgh

<sup>&</sup>lt;sup>3</sup>Naver Labs Europe

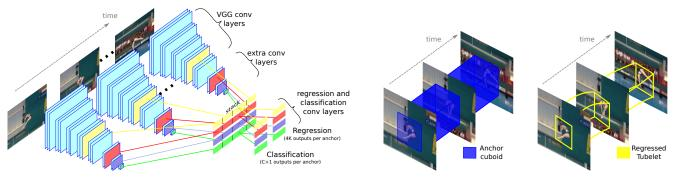


Figure 2. Overview of our ACT-detector. Given a sequence of frames, we extract convolutional features with weights shared between frames. We stack the features from subsequent frames to predict scores and regress coordinates for the anchor cuboids (blue color in the middle). Depending on the size of the anchors, the features come from different convolutional layers (color coded on the left: yellow, red, purple). As output, we obtain tubelets (yellow color on the right).

work, but the proposed tubelet extension is also applicable to other detectors based on anchor boxes, such as Faster R-CNN.

Our experiments show that considering a sequence of frames improves: (a) action scoring, because the ambiguity between different actions reduces, see Figure 1, and (b) localization accuracy, because frames in a cuboid are regressed jointly and hence, they share information about the location of the actor in neighboring frames. Our ACT-detector obtains state-of-the-art frame-mAP and video-mAP performance on the J-HMDB [12] and UCF-101 [30] action localization datasets, in particular at high overlap thresholds.

In summary, we make the following contributions:

- We introduce the ACT-detector, an action tubelet detector for action localization that proceeds by scoring and regressing anchor cuboids.
- We demonstrate that anchor cuboids can handle moving actors for sequences up to around 10 frames.
- We provide an extensive analysis demonstrating the clear benefit of leveraging sequences of frames instead of operating at the frame level.

In this paper, after reviewing the related work (Section 2), we describe our ACT-detector (Section 3). In Section 4, our experimental results demonstrate the benefit of tubelets. Finally, conclusions are drawn in Section 5.

### 2. Related work

Almost all recent work [22, 26, 29, 35] for spatiotemporal action localization builds on state-of-the-art CNN object detectors [18, 24]. In the following, we first review recent CNN object detectors and then examine state-of-theart action localization approaches.

**Object detection with CNNs.** Recent state-of-the-art object detectors [8, 18, 23, 24] are based on CNNs. R-CNN [8] casts the object detection task as a region-proposal clas-

sification problem. Faster R-CNN [24] extends this approach by generating bounding box proposals with a fullyconvolutional Region Proposal Network (RPN). RPN considers a set of densely sampled anchor boxes, that are scored and regressed. Moreover, it shares convolutional features with proposal classification and regression branches. These branches operate on fixed-size dimension features obtained using a Region-of-Interest (RoI) pooling layer. In a similar spirit, YOLO [23] and SSD [18] also use a set of anchor boxes, which are directly classified and regressed without a RoI pooling layer. In YOLO, all scores and regressions are computed from the last convolutional feature maps, whereas SSD adapts the features to the size of the boxes. Features for predicting small-sized boxes come from early layers, and features for big boxes come from the latter layers, which have larger receptive fields. All these object detectors rely on a set of anchor boxes. In our work, we extend them to anchor cuboids leading to significant improvement for action localization in videos.

Action localization. Initial approaches for spatio-temporal action localization in videos were extensions of the sliding window scheme [2, 15], requiring strong assumptions such as a cuboid shape, *i.e.*, a fixed spatial extent of the actor across frames. Other methods extend object proposals to videos. Hundreds of action proposals are extracted per video given low-level cues, such as super-voxels [11, 21] or dense trajectories [3, 7, 19]. Then, they cast action localization as a proposal classification problem.

More recently, some approaches [16, 33, 37] rely on an actionness measure [4], *i.e.*, a pixel-wise probability of containing any action. To estimate actionness, they use low-level cues such as optical flow [37], CNNs with a two-stream fully-convolutional architecture [33] or recurrent neural networks [33]. They extract action tubes either by thresholding [16] the actionness score or by using a maximum set coverage formulation [37]. This, however, outputs only a rough localization of the action as this localization is




Figure 3. Example of regressed tubelet (yellow) from a given cuboid (cyan) in our proposed ACT-detector. Note the accurate localization of the tubelet, despite the fact that the aspect ratio of the cuboid is changing heavily across time.

based on noisy pixel-level maps.

Most recent approaches rely on object detectors trained to discriminate human action classes at the frame level. Gkioxari and Malik [9] extend the R-CNN framework to a two-stream variant [27], processing RGB and flow data separately. The resulting per-frame detections are, then, linked using dynamic programming with a cost function based on detection scores of the boxes and overlap between detections of consecutive frames. Weinzaepfel et al. [35] replace the linking algorithm by a tracking-by-detection method. More recently, two-stream Faster R-CNN was introduced by [22, 26]. Saha et al. [26] fuse the scores of both streams based on overlap between the appearance and the motion RPNs. Peng and Schmid [22] combine proposals extracted for the two streams and then classify and regress them with fused RGB and multi-frame optical flow features. They also use multiple regions inside each action proposal and then link the detections across a video based on spatial overlap and classification score. Singh et al. [29] perform action localization in real-time using (a) the efficient SSD detector, (b) a fast method [13] to estimate the optical flow for the motion stream, and (c) an online linking algorithm. All these approaches rely on detections at the frame level. In contrast, we build our ACT-detector by considering sequences of frames and demonstrate improved action scores and location accuracy over frame-level detections.

### 3. Action tubelet detector

We introduce the **AC**tion Tubelet detector (ACT-detector), an action tubelet approach for action localization in videos. The ACT-detector takes as input a sequence of K frames  $f_1, ..., f_K$  and outputs a list of spatio-temporal detections, each one being a *tubelet*, *i.e.*, a sequence of bounding boxes, with one confidence score per action class. The idea of such an extension to videos could be applied on top of various state-of-the-art object detectors. Here, we apply our method on top of SSD, as its runtime is more efficient compared to other detectors, which makes it suitable for large video datasets. In this section, after briefly presenting SSD (Section 3.1), we describe our proposed ACT-detector (Section 3.2), and then our full framework for video detec-

tion (Section 3.3). Finally, in Section 3.4 we describe our method for constructing action tubes.

# 3.1. SSD detector

The SSD detector (Single Shot MultiBox Detector) [18] performs object detection by considering a set of anchor boxes of different scales and aspect ratios. Each of them is (a) scored for each object class and for a background class, and (b) regressed to better fit the shape of the object. SSD uses a fully convolutional architecture, without any object proposal step or resampling strategy, enabling fast computation. Classification and regression are performed using a convolutional layer that directly operates on the feature maps. Depending on the scale of the anchor box, the features used for classification and regression come from a different layer, in order to be adapted to the receptive field size. Predictions for small objects are based on early convolutional layers, whereas larger objects use later convolutional layers. Note that the receptive field of a neuron used to predict the classification scores and the regression of a given anchor box remains significantly larger than the box.

### 3.2. Our ACT-detector

In this paper, we claim that action localization benefits from predicting tubelets considering a sequence of frames instead of operating at the frame level. Indeed, the appearance and even the local motion may be ambiguous between different actions. Considering more frames for predicting the scores reduces this ambiguity, see Figure 1. In addition, this allows us to perform regression jointly over consecutive frames instead of doing it independently for each of them.

Our ACT-detector builds upon SSD, see Figure 2 for an overview of the approach. Given a sequence of K frames, the ACT-detector computes convolutional features for each one. The weights of these convolutional features are shared among all input frames. We extend the anchor boxes of SSD to anchor cuboids by considering that the spatial extent is fixed over time along the K frames. Then, we stack the corresponding convolutional features from each of the K frames (Figure 2). The stacked features is the input of two convolutional layers, one for scoring and one for re-




Figure 4. Examples when comparing per-frame (K=1) and tubelet detections (K=6). The yellow color represents the detections and their scores for the classes shown, the red color highlights errors either due to missed detections (first row) or wrong labeling (third row) while the green color corresponds to correct labels. Our ACT-detector outputs one class label with one score per tubelet, we thus display it once.

gressing the anchor cuboids. For instance, when considering an anchor cuboid for which the prediction is based on the 'red' feature maps of Figure 2, the classification and regression are performed using convolutional layers that take as input the 'red' stacked feature maps coming from the K frames. The classification layer outputs for each anchor cuboid C+1 scores: one score per action class plus one for the background. This means that the tubelet classification is done based on the sequence of frames. The regression outputs  $4\times K$  coordinates (4 for each of the K frames) for each anchor cuboid. Note that although all boxes in a tubelet are regressed jointly, they result in a different regression for each frame.

The initial anchor cuboids have a fixed spatial extent over time. In Section 4.3 we show experimentally that such anchor cuboids can handle moving actors for short sequences of frames. Note that the receptive field of the neurons used to score and regress an anchor cuboid is larger than its spatial extent. This allows us to base the prediction also on the context around the cuboid, *i.e.*, with knowledge for actors that may move outside the cuboid. Moreover, the regression significantly deforms the cuboid shape. Even though anchor cuboids have fixed spatial extent, the tubelets obtained after regressing the  $4\times K$  coordinates do not. We display two examples in Figure 3 with the anchor cuboid (cyan boxes) and the resulting regressed tubelet (yellow boxes). Note how the regression outputs an accurate localization despite the change in aspect ratio of the action boxes across time.

**Training loss.** For training, we consider only sequences of frames in which all frames contain the ground-truth action. As we want to learn action tubes, all positive and negative training data come from sequences in which actions occur. Therefore, we exclude sequences in which the action starts or ends. Let  $\mathcal{A}$  be the set of anchor cuboids. We denote by  $\mathcal{P}$  the set of anchor cuboids for which at least one ground-truth tubelet has an overlap over 0.5, and by  $\mathcal{N}$  the complementary set. Overlap between tubelets is measured by averaging the Intersection over Union (IoU) between boxes over the K frames. Each anchor cuboid from  $\mathcal{P}$  is assigned to ground-truth boxes with IoU over 0.5. More precisely, let  $x_{ij}^y \in \{0,1\}$  be the binary variable whose value is 1 if and only if the anchor cuboid  $a_i$  is assigned to the ground-truth tubelet  $g_i$  of label y.

The training loss  $\mathcal{L}$  is defined as:

$$\mathcal{L} = \frac{1}{N} \left( \mathcal{L}_{conf} + \mathcal{L}_{reg} \right) , \qquad (1)$$

with  $N = \sum_{i,j,y} x_{ij}^y$  the number of positive assignments and  $\mathcal{L}_{\text{conf}}$  (resp.  $\mathcal{L}_{\text{reg}}$ ) the confidence (resp. regression) loss as defined below.

The confidence loss is defined using a softmax loss. Let  $\hat{c}_i^y$  be the predicted confidence score (after softmax) of an anchor  $a_i$  for class y. The confidence loss is:

$$\mathcal{L}_{\text{conf}} = -\sum_{i \in \mathcal{P}} x_{ij}^y \log(\hat{c}_i^y) - \sum_{i \in \mathcal{N}} \log(\hat{c}_i^0) . \tag{2}$$

The regression loss is defined using a Smooth-L1 loss between the predicted regression and the ground-truth target. We regress an offset for the center (x,y) of each box in the tubelet, as well as for the width w and the height h. The regression loss is averaged over the K frames. More precisely, let  $\hat{r}_i^{x_k}$  be the predicted regression for the x coordinate of anchor  $a_i$  at frame  $f_k$  and let  $g_j$  be the ground-truth target. The regression loss is defined as:

$$\begin{split} \mathcal{L}_{\text{reg}} &= \frac{1}{K} \sum_{i \in \mathcal{P}} \sum_{c \in \{x, y, w, h\}} x_{ij}^y \sum_{k=1}^K \text{SmoothL1} \left( \hat{r}_i^{c_k} - \mathfrak{g}_{ij}^{c_k} \right) \;\;, \\ & \text{with} \quad \mathfrak{g}_{ij}^{x_k} = \frac{g_j^{x_k} - a_i^{x_k}}{a_i^{w_k}} \qquad \mathfrak{g}_{ij}^{y_k} = \frac{g_j^{y_k} - a_i^{y_k}}{a_i^{h_k}} \;, \\ & \qquad \mathfrak{g}_{ij}^{w_k} = \log \left( \frac{g_j^{w_k}}{a_i^{w_k}} \right) \qquad \mathfrak{g}_{ij}^{h_k} = \log \left( \frac{g_j^{h_k}}{a_i^{h_k}} \right) \;\;. \end{split} \tag{3}$$

### 3.3. Two stream ACT-detector

Following standard practice for action localization [22, 26, 35], we use a two-stream detector. We train an appearance detector for which the input is a sequence of K consecutive RGB frames. We train a motion detector which takes as input the flow images [1], obtained following [9].

Each stream outputs a set of regressed tubelets with confidence scores, originating from the same set of anchor cuboids. For combining the two streams at test time we compare two approaches: union fusion and late fusion. For the union fusion [29], we consider the set union of the outputs from both streams: the tubelets from the RGB stream with their associated scores and the tubelets from the flow stream with their scores. For the late fusion [6], we average the scores from both streams for each anchor cuboid, as the set of anchors is the same for both streams. We keep the regressed tubelet from the RGB stream, as appearance is more relevant for regressing boxes, in particular for actions with limited motion. Our experiments show that late fusion outperforms the union fusion (Section 4.4).

# 3.4. From action tubelets to spatio-temporal tubes

For constructing action tubes, we build upon the frame linking algorithm of [29], as it is robust to missing detections and can generate tubes spanning different temporal extents of the video. We extend their algorithm from frame linking to *tubelet linking* and propose a *temporal smoothing* to build action tubes from the linked tubelets. The method is online and proceeds by iteratively adding tubelets to a set of links while processing the frames. In the following, t is a tubelet and t a link, t i.e., a sequence of tubelets.

**Input tubelets.** Given a video, we extract tubelets for each sequence of K frames. This means that consecutive tubelets overlap by K-1 frames. Note that this overlapping tubelet

extraction can be performed at an extremely low cost as the weights of the convolutional features are shared. We compute the convolutional features for each frame only once. For each sequence of frames, only the last layers that predict scores and regressions, given the stacked convolutional features (Figure 2), remain to be computed. For linking, we keep only the N=10 highest scored tubelets for each class after Non-Maximum Suppression (NMS) at a threshold 0.7 in each sequence of frames.

Overlap between a link and a tubelet. Our linking algorithm relies on an overlap measure  $\operatorname{ov}(L,t)$  between a link L and a tubelet t that temporally overlaps with the end of the link. We define the overlap between L and t as the overlap between the last tubelet of the link L and t. The overlap between two tubelets is defined as the average IoU between their boxes over overlapping frames.

**Initialization.** At the first frame, a new link is started for each of the N tubelets. At a given frame, new links start from tubelets that are not associated to any existing link.

**Linking tubelets.** Given a new frame f, we extend one by one in descending order of scores each of the existing links with one of the N tubelet candidates starting at this frame. The score of a link is defined as the average score of its tubelets. To extend a link L, we pick the tubelet candidate t that meets the following criteria: (i) is not already picked by another link, (ii) has the highest score, and (iii) verifies ov(L, t)  $\geq \tau$ , with  $\tau$  a given threshold. In our experiments we use  $\tau = 0.3$ .

**Termination.** Links stop when these criteria are not met for more than K-1 consecutive frames.

# Temporal smoothing: from tubelet links to action tubes.

For each link L, we build an action tube, *i.e.*, a sequence of bounding boxes. The score of a tube is set to the score of the link, *i.e.*, the average score over the tubelets in the link. To set the bounding boxes, note that we have multiple box candidates per frame as the tubelets are overlapping. One can simply use the box of the highest scored tubelet. Instead, we propose a temporal smoothing strategy. For each frame, we average the box coordinates of tubelets that pass through that frame. This allows us to build smooth tubes.

# 4. Experimental results

In this section we study the effectiveness of our ACT-detector for action localization in videos. After presenting the datasets (Section 4.1) and the implementation details (Section 4.2) used in our experiments, we provide an analysis of our proposed tubelet detector. First, we validate our anchor cuboids (Section 4.3) and evaluate input modalities (RGB and flow) and their fusion (Section 4.4). Next, we ex-

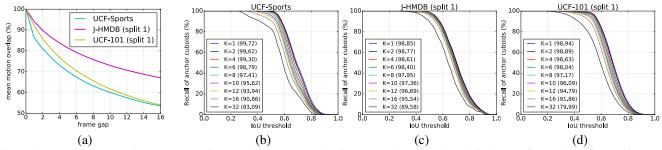


Figure 5. (a) *Motion overlap*: Mean motion overlap between a box in a ground-truth tube and its box n frames later for varying n. (b-d) Recall of the anchor cuboids for various IoU thresholds on the training set of three action localization datasets. The numbers in parenthesis indicate the recall at IoU = 0.5.

amine the impact of the length K of the sequence of frames (Section 4.5) and present an error analysis (Section 4.6). These experiments demonstrate the benefit of tubelets in terms of classification and localization accuracy. We finally compare our approach to the state of the art (Section 4.7).

#### 4.1. Datasets and metrics

The **UCF-Sports** dataset [25] consists of 150 videos from 10 sports classes such as *diving* or *running*. All videos are trimmed to the action duration, resulting in average duration of 6 seconds. In our experiments, we use the train/test split defined in [14].

The **J-HMDB** dataset [12] contains 928 videos with 21 actions, including *brush hair* and *climb stairs*. The videos are short with an average duration below 2 seconds and are trimmed to the action. We report results averaged on the three splits defined in [12], unless stated otherwise.

The **UCF-101** dataset [30] contains spatio-temporal annotations for 24 sports classes in 3207 videos. The videos last on average 6 seconds without being trimmed. The action duration, however, covers a significant part of the videos. Following [9, 22, 26, 35], we report results for the first split only.

We use **metrics** at both frame and video level. Frame-level metrics allow us to compare the quality of the detections independently of the linking strategy. Metrics at the video level are the same as the ones at the frame level, replacing the Intersection-over-Union (IoU) between boxes by a spatio-temporal overlap between tubes, *i.e.*, an average across time of the per-frame IoU [26, 35]. To measure our performance at the frame level, we take into account the boxes originating from all tubelets that pass through the frame with their individual scores and perform non maxima suppression. In all cases, we only keep the detections with score above 0.01.

We report *frame* and *video mean Average Precision* (*mAP*). A detection is correct if its IoU with a ground-truth box or tube is greater than 0.5 and its action label is correctly predicted [5]. For each class, we compute the average precision (AP) and report the average over all classes.

To evaluate the quality of the detections in terms of localization accuracy, we also report *MABO* (Mean Average Best Overlap) [31]. We compute the IoU between each ground-truth box (or tube) and our detections. For each ground truth box (or tube), we keep the overlap of the best overlapping detection (BO) and, for each class, we average over all boxes (or tubes) (ABO). The mean is computed over all classes (MABO).

To evaluate the quality of the detections in terms of scoring, we also measure *classification accuracy*. In each frame, assuming that the ground-truth localization is known, we compute class scores for each ground-truth box by averaging the scores from the detected boxes or tubelets (after regression) whose overlap with the ground-truth box of this frame is greater than 0.7. We then assign the class having the highest score to each of these boxes and measure the ratio of boxes that are correctly classified.

#### 4.2. Implementation details

We use VGG [28] as a base architecture with images of size  $300 \times 300$ . We use ImageNet pre-training for both appearance and motion streams [22, 34]. We use the same hard negative mining strategy as SSD [18], *i.e.*, to avoid an unbalanced factor between positive and negative training samples, only the hardest negative up to a ratio of 3 negatives for 1 positive are kept in the loss. Following SSD, we perform data augmentation applied to the whole sequence of frames: photometric transformation, rescaling and cropping. Given that we have K parallel streams, the gradient of the shared convolutional layers is the sum over the K streams. We find that dividing the learning rate of the shared convolutional layers by K helps convergence, as it prevents large gradients.

### 4.3. Validation of anchor cuboids

This section demonstrates that an anchor cuboid *can* handle moving actions. We first measure how much the actors move in the training sets of the three action localization datasets by computing the *mean motion overlap*. For each box in a ground-truth tube, we measure its *motion overlap*:

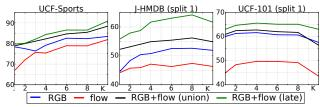


Figure 6. Frame-mAP of our ACT-detector on the three datasets when varying K for RGB data (blue line), flow (red line), union and late fusion of RGB + flow data (black and green lines, resp.).

the overlap between this box and the ground-truth box n frames later for varying n. For each class, we compute the average motion overlap over all frames and we report the mean over all classes in Figure 5 (a).

We observe that the motion overlap reduces as n increases, especially for UCF-Sports and UCF-101 for which the motion overlap for a gap of n=10 frames is around 60%. This implies that there is still overlap between the ground-truth boxes that are separated by n=10 frames. However, this also means that in many cases, this overlap is below 50% due to the motion of the actor.

In practice, we want to know if we have positive training anchor cuboids. Positive cuboids are the ones that have an overlap of at least 50% with a ground-truth tubelet; the overlap being the average IoU between boxes over the K frames in the sequence. Such cuboids are required for training the classifier and the regressor. Thus, we consider all possible training sequences and compute for each class the recall of the anchor cuboids with respect to the ground-truth tubelets, i.e., the ratio of ground-truth tubelets for which at least one anchor cuboid has an overlap over 0.5. We perform this experiment on the three action localization datasets and report the mean recall over the classes for varying IoU thresholds in Figure 5 (b-d). For all datasets, the recall at IoU = 0.5remains  $\geq 98\%$  up to K=6 and over 95% for K=10. This confirms that cuboid-shaped anchors can be used in case of moving actors. When increasing K, for instance to 32, the recall starts dropping significantly.

Given that sequences of up to K=10 frames results in high recall of the anchor cuboids, which is required for having positive training samples in our ACT-detector, in the following sections 4.4 and 4.5 we examine the performance of our tubelet detector for sequences of length ranging between K=1 and K=10.

### 4.4. Tubelet modality

In this section, we examine the impact of the RGB and flow modalities and their fusion on the performance of our ACT-detector. For all datasets, we examine the frame-mAP when using (i) only RGB data, (ii) only flow data, (iii) union of RGB + flow data [26], and (iv) late fusion of RGB + flow data for varying sequence length, ranging from 1 to

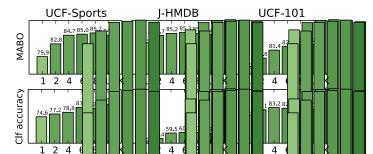


Figure 7. MABO (top) and classification accuracy (bottom) of our ACT-detector on the three datasets when varying K. For J-HMDB and UCF-101 we report results on the first solit.

10 frames, see Figure 5. For all datasets and for all K, the RGB stream (blue line) outperforms the flow stream (recline), showing that appearance information is on average a more distinctive cue than motion.

In all cases, using both modaliti improves the detection performant stream separately. We observe that (oreen line) performs consistently green and black rformance to using fusion ck line), on the union of the detections (bla ith a ga tween 1% and 4% in terms of fran he mA is can plained by the fact that union fusi on cons a big of detections without taking into a ccount the similar tween appearance and motion det late however, re-sc both RGB and flow in the best performance, we use it in the remainder of this paper.

# 4.5. Tubelet length

In this section, we examine the impact of K. We consider K=1 as the baseline, and we report results for our method with K=2,4,6,8,10. We quantify the impact of K by measuring (i) the localization accuracy (MABO), (ii) the classification accuracy, and (iii) the detection performance (frame-mAP).

**MABO.** MABO allows us to examine the localization accuracy of the per-frame detections when varying K. Results are reported in Figure 7 (top). For all three datasets we observe that using sequences of frames (K>1) leads to a significant improvement. In particular, MABO increases up to K=4, and then remains almost constant up to K=8 frames. For instance, MABO increases by 5% on UCF-Sports, 2% on J-HMDB and 5% on UCF-101 when using K=6 instead of K=1. This clearly demonstrates that performing detection at the sequence level results in more accurate localization, see Figure 3 for examples. Overall, we observe that K=6 is a value for which MABO obtains excellent results for all datasets.

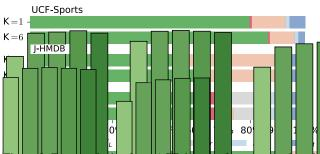


Figure 8. Error analysis of our ACT-detector for sequence length K = 1 and K = 6 on three action localization datasets. We show frame-mAP and different sources of error, see Section 4.6 for details. For J-HMDB and UCF-101 we report results on the first split.

Classification accuracy. We measure classification accu racy for the three action localization datasets and report the results in Figure 7 (bottom). Using equ<mark>ence</mark>s o | > | 1 ) improves the classification accuracy of the detec tions for all datasets. For UCF Sports, the accuracy keep increasing with K while for J-HMDB remains almos constant after |K|= 6. For -101. ŰСŀ bserve an incre = 1 to 4 and then th ment when moving from K accuracy starts decreasing. Overall, using up to mes improves performance over KThis shows tha the tubelet scoring improves the classification accuracy lue which the detections! Again, K # 6||is a va excellent results for all datasets

Frame mAP. Figure 6 shows the frame-mAP when training the ACT-detector with varying K. On all three datasets, we observe a gain up to 10% when increasing the tubelet length up to K=6 or K=8 frames depending on the dataset, compared to the standard baseline of per-frame detection. This result highlights the benefit of performing detection at the sequence level. For J-HMDB and UCF-101, we also observe a performance drop for K>8. This can be explained by the fact that regressing from anchor cuboids is harder as (a) the required transformation is larger when the actor moves, and (b) there are more training parameters for less positive samples, given that the recall of anchor cuboids decreases (Section 4.3).

The above results show that K=6 gives overall good results. We use this value in the following sections. Figure 4 shows some qualitative examples comparing the performance between K=1 and K=6. We observe that the tubelet detection leads to less missed detections (first example) and to more accurate localization, e.g. second and last frame of the first example, compared to per-frame detection. Moreover, our tubelet detector reduces labeling mistakes when one frame is not enough to disambiguate between classes (second example). Our ACT-detector with K=6 predicts the correct label catch, whereas for K=1 there is a big variance in the confidence for the labels swing basketball, sick ball, catch (third row).

detector	method	UCF-Sports	J-HMDB	UCF-101
actionness	[33]	-	39.9	-
R-CNN	[9]	68.1	36.2	-
	[35]	71.9	45.8	35.8
Faster	[22] w/o MR	82.3	56.9	64.8
R-CNN	[22] with MR	84.5	58.5	65.7
SSD	ours	87.7	64.7	65.7

Table 1. Comparison of frame-mAP to the state of the art. For [22], we report the results with and without their multi-region (+MR) approach. For J-HMDB we report results averaged over all splits, and for UCF-101 we report results on the first split.

## 4.6. Error breakdown analysis

In this section, we examine the cause of errors in framemAP to better understand the reasons why our tubelets improve detection performance. More precisely, we consider five mutually exclusive factors and analyze which percentage of the mAP is lost due to each of them:

- 1. localization error  $E_L$ : the detection is in a frame containing the correct class, but the localization is wrong, *i.e.*, IoU < 0.5 with the ground-truth box.
- 2. classification error  $E_C$ : the detection has  $IoU \geqslant 0.5$  with the ground-truth box of another action class.
- 3. time error  $E_T$ : the detection is in an untrimmed video for the correct class, but the temporal extent of the action does not cover this frame.
- 4. other errors  $E_O$ : the detection appears in a frame without the class, and has IoU < 0.5 with ground-truth boxes of any other class.
- 5. missed detections  $E_M$ : we do not have a detection for a ground-truth box.

The first four factors are categories of false positive detections, while  $E_M$  refers to the ones we did not detect at all. For the first four factors, we follow the frame-mAP computation and measure the area under the curve when plotting the percentage of each category at all recall values. The missed detections  $(E_M)$  factor is computed by measuring the percentage of missing detections, *i.e.*, the ratio of ground-truth boxes for which there are no correct detections.

Figure 8 shows the percentage that each of these factors contributes to errors in the mAP for K=1 and K=6 with late fusion of RGB and flow as input modalities. For all datasets, we observe that when going from K=1 to K=6 there is almost no change in  $E_L$  or in  $E_O$ . In particular, for UCF-Sports and J-HMDB their values are extremely small even for K=1. We also observe a significant decrease of  $E_C$  between K=1 and K=6, in particular on the UCF-Sports and J-HMDB datasets. This highlights that including more frames facilitates the action classification task (Figure 1). This drop is lower on the UCF-101 dataset. This can be explained by the fact that most errors in this dataset come from false detections outside the tem-

detector	method	UCF-Sports			J-HMDB			UCF-101					
detector	method	0.2	0.5	0.75	0.5:0.95	0.2	0.5	0.75	0.5:0.95	0.2	0.5	0.75	0.5:0.95
actionness	[33]	-	-	-	-	-	56.4	-	-	-	-	-	-
R-CNN	[9]	-	75.8	-	-	-	53.3	-	-	-	-	-	-
	[35]	-	90.5	-	-	63.1	60.7	-	-	51.7	-	-	-
Faster R-CNN	[22] w/o MR	94.8	94.8	47.3	51.0	71.1	70.6	48.2	42.2	71.8	35.9	1.6	8.8
	[22] with MR	94.8	94.7	-	-	74.3	73.1	-	-	72.9	-	-	-
	[26]	-	-	-	-	72.6	71.5	43.3	40.0	66.7	35.9	7.9	14.4
SSD	[29]	-	-	-	-	73.8	72.0	44.5	41.6	73.5	46.3	15.0	20.4
	ours	92.7	92.7	78.4	58.8	73.2	72.2	50.5	43.2	75.8	51.5	22.5	24.8

Table 2. Comparison of video-mAP to the state of the art at various detection thresholds. The columns 0.5:0.95 correspond to the average video-mAP for thresholds in this range. For [22], we report the results with and without their multi-region (+MR) approach. For J-HMDB we report results averaged over all splits, and for UCF-101 we report results on the first split.

poral extent of the actions  $(E_T)$ . Note that  $E_T=0$  on UCF-Sports and J-HMDB, as these datasets are trimmed. For all datasets, a big gain comes from the missed detections  $E_M$ : for K=6 the percentage of missed detections drops significantly compared to K=1. For instance, on J-HMDB the percentage of missed detections is reduced by a factor of 2. This clearly shows the ability of our proposed ACT-detector not only to better classify and localize  $(E_C$  and MABO) actions but also to detect actions missed by the single-frame detector (see Figure 4).

## 4.7. Comparison to the state of the art

We compare our ACT-detector to the state of the art. Note that our results reported in this section are obtained by stacking 5 consecutive flow images [22, 27] as input to the motion stream, instead of just 1 for each of the K=6 input frames. This variant brings about  $\pm 1\%$  frame-mAP.

We report frame-mAP on the three datasets in Table 1. We compare our performance with late fusion of RGB+5flows when K = 6 to [9, 35], that use a twostream R-CNN, and to [33], which is based on an actionness estimation. We also compare to Peng and Schmid [22] that build upon a two-stream Faster R-CNN with multiscale training and testing. We report results of [22] with and without their multi-region approach. The latter case can be seen as the baseline Faster R-CNN with multiscale training and testing for K=1. Our ACT-detector (i.e., with K=6) allows a clear gain in frame-mAP thus, outperforming the previous state-of-the-art methods by a significant margin on the UCF-Sports and J-HMDB datasets, while on UCF-101, it performs on par with the state of the art [22]. We also observe that overall, the performance of the baseline SSD (K = 1) is somewhat lower (by around 3 to 5%), see Figure 6, than Faster R-CNN used by the state of the art [22]. SSD, however, is much faster than Faster R-CNN, and therefore more suitable for large video datasets.

Table 2 reports the video-mAP results for our method and the state of the art at various IoU thresholds (0.2, 0.5, and 0.75). We also report results with the protocol 0.5:0.95 [17], which averages over multiple IoU thresholds,

i.e., over 10 IoU thresholds between 0.5 and 0.95 with a step of 0.05. On UCF-Sports and J-HMDB we observe that the performance of our ACT-detector is comparable to the state of the art that rely on Faster R-CNN [22, 26] or on SSD [29]. At higher overlap thresholds we significantly outperform them, for instance on UCF-Sports and J-HMDB at IoU threshold 0.75 we outperform [22] by 2% and 30%. In particular, our performance drops slower than the state of the art when increasing the IoU thresholds, highlighting the high localization accuracy of our tubelets and, therefore of our tubes. On UCF-101, we significantly outperform the state of the art at all threshold values, with a larger gap at high overlap thresholds. For instance, we outperform [29] by 5% at IoU threshold 0.5, and by 7.5% at IoU threshold 0.75. As a summary, we see that our ACT-detector allows to boost performance, especially at high thresholds.

# 5. Conclusions

We introduced the ACT-detector, a tubelet detector that leverages the temporal continuity of video frames. It takes as input a sequence of frames and outputs *tubelets*. This is in contrast to the previous state-of-the-art methods that operate on single frames. We build our method upon SSD reling on anchor cuboids. We extract convolutional features for all frames and stack these feature maps over time. Then, we score and regress the anchor cuboids, exploiting the temporal information over sequences of frames. Our extensive experimental analysis highlights the benefits of our ACT-detector for both classification and localization. Our ACT-detector achieves state-of-the-art results for both frame-mAP and video-mAP on modern action localization datasets, in particular for high overlap thresholds.

**Acknowledgments.** This work was supported in part by the ERC grants ALLEGRO and VisCul, the MSR-Inria joint project, a Google research award, a Facebook gift and an Amazon research award. We gratefully acknowledge the support of NVIDIA with the donation of GPUs used for this research.

### References

- T. Brox, A. Bruhn, N. Papenberg, and J. Weickert. High accuracy optical flow estimation based on a theory for warping. In ECCV, 2004.
- [2] L. Cao, Z. Liu, and T. S. Huang. Cross-dataset action detection. In CVPR, 2010.
- [3] W. Chen and J. J. Corso. Action detection by implicit intentional motion clustering. In *ICCV*, 2015. 2
- [4] W. Chen, C. Xiong, R. Xu, and J. Corso. Actionness ranking with lattice conditional ordinal random fields. In CVPR, 2014. 2
- [5] M. Everingham, L. Van Gool, C. Williams, J. Winn, and A. Zisserman. The PASCAL Visual Object Classes Challenge 2007 Results, 2007. 6
- [6] C. Feichtenhofer, A. Pinz, and A. Zisserman. Convolutional two-stream network fusion for video action recognition. In CVPR, 2016. 5
- [7] J. Gemert, M. Jain, E. Gati, C. G. Snoek, et al. APT: Action localization proposals from dense trajectories. In *BMVC*, 2015. 2
- [8] R. Girshick, J. Donahue, T. Darrell, and J. Malik. Rich feature hierarchies for accurate object detection and semantic segmentation. In CVPR, 2014. 2
- [9] G. Gkioxari and J. Malik. Finding action tubes. In CVPR, 2015. 1, 3, 5, 6, 8, 9
- [10] W. Hu, T. Tan, L. Wang, and S. Maybank. A survey on visual surveillance of object motion and behaviors. *IEEE Transactions on Systems, Man, and Cybernetics, Part C (Applications and Reviews)*, 2004. 1
- [11] M. Jain, J. Van Gemert, H. Jégou, P. Bouthemy, and C. G. Snoek. Action localization with tubelets from motion. In CVPR, 2014. 2
- [12] H. Jhuang, J. Gall, S. Zuffi, C. Schmid, and M. J. Black. Towards understanding action recognition. In *ICCV*, 2013. 1, 2, 6
- [13] T. Kroeger, R. Timofte, D. Dai, and L. Van Gool. Fast optical flow using dense inverse search. In ECCV, 2016. 3
- [14] T. Lan, Y. Wang, and G. Mori. Discriminative figure-centric models for joint action localization and recognition. In *ICCV*, 2011. 6
- [15] I. Laptev and P. Pérez. Retrieving actions in movies. In ICCV, 2007. 2
- [16] Z. Li, E. Gavves, M. Jain, and C. G. Snoek. VideoLSTM convolves, attends and flows for action recognition. In arXiv, 2016. 2
- [17] T.-Y. Lin, M. Maire, S. Belongie, J. Hays, P. Perona, D. Ramanan, P. Dollár, and C. L. Zitnick. Microsoft coco: Common objects in context. In ECCV, 2014. 9
- [18] W. Liu, D. Anguelov, D. Erhan, C. Szegedy, S. Reed, C.-Y. Fu, and A. C. Berg. SSD: Single shot multibox detector. In ECCV, 2016. 1, 2, 3, 6
- [19] M. Marian Puscas, E. Sangineto, D. Culibrk, and N. Sebe. Unsupervised tube extraction using transductive learning and dense trajectories. In *ICCV*, 2015. 2
- [20] S. Oh, A. Hoogs, A. Perera, N. Cuntoor, C.-C. Chen, J. T. Lee, S. Mukherjee, J. Aggarwal, H. Lee, L. Davis, et al.

- A large-scale benchmark dataset for event recognition in surveillance video. In *CVPR*, 2011. 1
- [21] D. Oneata, J. Revaud, J. Verbeek, and C. Schmid. Spatiotemporal object detection proposals. In ECCV, 2014. 2
- [22] X. Peng and C. Schmid. Multi-region two-stream R-CNN for action detection. In ECCV, 2016. https://hal.inria.fr/hal-01349107. 1, 2, 3, 5, 6, 8, 9
- [23] J. Redmon, S. Divvala, R. Girshick, and A. Farhadi. You only look once: Unified, real-time object detection. In CVPR, 2016. 2
- [24] S. Ren, K. He, R. Girshick, and J. Sun. Faster R-CNN: Towards real-time object detection with region proposal networks. In NIPS, 2015. 1, 2
- [25] M. D. Rodriguez, J. Ahmed, and M. Shah. Action MACH: A spatio-temporal maximum average correlation height filter for action recognition. In CVPR, 2008. 6
- [26] S. Saha, G. Singh, M. Sapienza, P. H. Torr, and F. Cuzzolin. Deep learning for detecting multiple space-time action tubes in videos. In *BMVC*, 2016. 1, 2, 3, 5, 6, 7, 9
- [27] K. Simonyan and A. Zisserman. Two-stream convolutional networks for action recognition in videos. In NIPS, 2014. 3,
- [28] K. Simonyan and A. Zisserman. Very deep convolutional networks for large-scale image recognition. In *ICLR*, 2015.
- [29] G. Singh, S. Saha, M. Sapienza, P. Torr, and F. Cuzzolin. Online real time multiple spatiotemporal action localisation and prediction on a single platform. In arXiv, 2017. 1, 2, 3, 5, 9
- [30] K. Soomro, A. R. Zamir, and M. Shah. UCF101: A Dataset of 101 Human Actions Classes From Videos in The Wild. In CRCV-TR-12-01, 2012. 1, 2, 6
- [31] J. R. Uijlings, K. E. van de Sande, T. Gevers, and A. W. Smeulders. Selective search for object recognition. *IJCV*, 2013. 6
- [32] S. Venugopalan, M. Rohrbach, J. Donahue, R. Mooney, T. Darrell, and K. Saenko. Sequence to sequence-video to text. In *ICCV*, 2015.
- [33] L. Wang, Y. Qiao, X. Tang, and L. Van Gool. Actionness estimation using hybrid fully convolutional networks. In CVPR, 2016. 2, 8, 9
- [34] L. Wang, Y. Xiong, Z. Wang, Y. Qiao, D. Lin, X. Tang, and L. Van Gool. Temporal segment networks: towards good practices for deep action recognition. In ECCV, 2016. 6
- [35] P. Weinzaepfel, Z. Harchaoui, and C. Schmid. Learning to track for spatio-temporal action localization. In *ICCV*, 2015. 1, 2, 3, 5, 6, 8, 9
- [36] L. Yao, A. Torabi, K. Cho, N. Ballas, C. Pal, H. Larochelle, and A. Courville. Describing videos by exploiting temporal structure. In *ICCV*, 2015. 1
- [37] G. Yu and J. Yuan. Fast action proposals for human action detection and search. In CVPR, 2015. 2