

# Multi-level checkpointing and silent error detection for linear workflows

Anne Benoit, Aurélien Cavelan, Yves Robert, Hongyang Sun

# ▶ To cite this version:

Anne Benoit, Aurélien Cavelan, Yves Robert, Hongyang Sun. Multi-level checkpointing and silent error detection for linear workflows. [Research Report] RR-8952, INRIA. 2016. hal-01363581v1

# HAL Id: hal-01363581 https://inria.hal.science/hal-01363581v1

Submitted on 10 Sep 2016 (v1), last revised 2 Apr 2017 (v2)

**HAL** is a multi-disciplinary open access archive for the deposit and dissemination of scientific research documents, whether they are published or not. The documents may come from teaching and research institutions in France or abroad, or from public or private research centers. L'archive ouverte pluridisciplinaire **HAL**, est destinée au dépôt et à la diffusion de documents scientifiques de niveau recherche, publiés ou non, émanant des établissements d'enseignement et de recherche français ou étrangers, des laboratoires publics ou privés.

informatics

# Multi-level checkpointing and silent error detection for linear workflows

Anne Benoit, Aurélien Cavelan, Yves Robert, and Hongyang Sun

RESEARCHREPORTN° 8952September 2016Project-Team ROMA



# Multi-level checkpointing and silent error detection for linear workflows

Anne Benoit\*†, Aurélien Cavelan\*†, Yves Robert\*†‡, and Hongyang Sun\*†

Project-Team ROMA

Research Report n° 8952 — September 2016 — 29 pages

**Abstract:** We focus on High Performance Computing (HPC) workflows whose dependency graph forms a linear chain, and we extend single-level checkpointing in two important directions. Our first contribution targets silent errors, and combines in-memory checkpoints with both partial and guaranteed verifications. Our second contribution deals with multi-level checkpointing for failstop errors. We present sophisticated dynamic programming algorithms that return the optimal solution for each problem in polynomial time. We also show how to combine all these techniques and solve the problem with both fail-stop and silent errors. Simulation results demonstrate that these extensions lead to significantly improved performance compared to the standard single-level checkpointing algorithm.

**Key-words:** resilience, fail-stop errors, silent errors, multi-level checkpoint, verification, dynamic programming.

\* École Normale Supérieure de Lyon

 $^\dagger$  INRIA, France

<sup>‡</sup> University of Tennessee Knoxville, USA

#### RESEARCH CENTRE GRENOBLE – RHÔNE-ALPES

Inovallée 655 avenue de l'Europe Montbonnot 38334 Saint Ismier Cedex

# Checkpoint multi-niveaux et détection des erreurs silencieuses pour des graphes de tâches linéaires

**Résumé :** Les erreurs fatales et silencieuses ne peuvent plus être ignorées sur des platesformes à grande échelle. Des techniques de résilience efficaces doivent accommoder les deux types d'erreurs. Une approche traditionnelle de checkpoint et points de reprise peut être utilisée, en rajoutant des vérifications afin de détecter les erreurs silencieuses. Une erreur fatale entraîne la perte de tout le contenu mémoire, d'où l'obligation de faire une sauvegarde sur un support fiable (typiquement un disque). Pour gérer plusieurs types d'erreurs fatales, nous utilisons une approche de checkpoint multi-niveau sur supports stables. Par contre, nous utilisons des checkpoints en mémoire pour les erreurs silencieuses, ce qui donne des surcoûts bien plus faibles. De plus, les détecteurs récents offrent des mécanismes de vérification partielle, qui sont moins coûteux que les vérifications garanties, mais qui ne détectent pas toutes les erreurs silencieuses. Nous montrons comment combiner toutes ces techniques pour des applications HPC dont le graphe de dépendances est une chaîne de tâches, et nous donnons plusieurs algorithmes de programmation dynamique qui renvoient la solution optimale en temps polynomial. Des simulations démontrent que l'utilisation combinée de checkpoint multi-niveaux et de vérifications améliore la performance.

**Mots-clés :** résilience, erreurs fatales, erreurs silencieuses, checkpoint multi-niveaux, vérification, programmation dynamique.

# Note

This report is an extended version of INRIA RR-8794, October 2015.

## 1 Introduction

Resilience is one of the major challenges for extreme-scale computing [16, 17]. Checkpointing [19] is the de-facto standard approach to dealing with *fail-stop* errors, defined as fatal interruptions that call the faulty resource for a reboot or replacement. However, the traditional single-level checkpointing method suffers from significant overhead [26, 13, 37], and multi-level checkpointing protocols now represent the state-of-the-art [34, 6, 22]. These protocols allow for different levels of checkpoints to be set, each with a different overhead and recovery ability. Typically, each level corresponds to a specific error type, and is associated to a storage device that is resilient to that type. The main idea of multi-level checkpointing is that checkpoints are taken for each level of faults, but at different rates. Intuitively, the less frequent the faults, the longer the interval between two checkpoints: this is because the risk of a failure striking is lower when going to higher levels; hence the expected re-execution time is lower too; one can safely checkpoint less frequently, thereby reducing failure-free overhead (checkpointing is useless in the absence of a fault).

In this paper, we first consider a very general scenario, where the platform is subject to k levels of fail-stop errors, numbered from 1 to k. Level  $\ell$  is associated with an error rate  $\lambda_{\ell}$ , a checkpointing cost  $C^{(\ell)}$ , and a recovery cost  $R^{(\ell)}$ . A fault at level  $\ell$  destroys all the checkpoints of lower levels (from 1 to  $\ell - 1$  included) and implies a rollback to a checkpoint of level  $\ell$  or higher. Similarly, a recovery of level  $\ell$  will restore data from all lower levels. As mentioned, fault rates are decreasing and checkpoint/recovery costs are increasing when we go to higher levels:  $\lambda_1 \geq \lambda_2 \geq \cdots \geq \lambda_k$ ,  $C^{(1)} \leq C^{(2)} \leq \cdots \leq C^{(k)}$ , and  $R^{(1)} \leq R^{(2)} \leq \cdots \leq R^{(k)}$ . The problem is to determine the optimal locations to place checkpoints of various levels in a High-Performance Computing (HPC) application.

In addition to fail-stop errors (such as hardware failures), *silent* errors, also known as silent data corruptions, constitute another threat that cannot be ignored any longer [34, 36, 45, 46]. To deal with silent errors, a traditional checkpointing strategy can still be used, provided that it is coupled with a verification mechanism to detect silent errors [10, 20, 39]. Such a verification mechanism can be either general-purpose (e.g., based on replication [27] or even triplication [33]) or applicationspecific (e.g., based on algorithm-based fault tolerance (ABFT) [14], on approximate re-execution for ODE and PDE solvers [11], or on orthogonality checks for Krylov-based sparse solvers [20, 39]). Because verification mechanisms can be costly, alternative techniques capable of rapidly detecting silent errors, with the risk of missing some errors, have been recently developed and studied [3, 4, 12, 18]. We call these verifications partial verifications, while perfect verifications (with no error missed) are referred to as *quaranteed verifications*. Furthermore, rather than checkpointing on stable storage (e.g., an external disk), a lightweight mechanism of in-memory checkpoints can be provided to cope with silent errors: one keeps a local copy of the data that has not been corrupted when a silent error strikes, and it can be used to perform a recovery rapidly. However, such local copies are lost once a fail-stop error occurs, and hence checkpoints on stable storage must also be provided when dealing with both sources of errors.

Designing resilience algorithms by combining all of these techniques is quite challenging. In this paper, we deal with a simplified, yet realistic, application framework, where a set of application workflows exchange data at the end of their execution. Such a framework can be modeled as a task graph whose dependencies form a linear chain. This scenario corresponds to an HPC application whose workflow is partitioned into a succession of (typically large) tightly-coupled computational kernels, each of which is identified as a task. Hence, we consider a linear chain of tasks  $T_1 \rightarrow T_2 \rightarrow \cdots \rightarrow T_n$ , where each task  $T_i$  has a weight  $w_i$  corresponding to its computational load. The following summarizes our approach to enforcing resilience in this simplified application framework:

Silent errors. To cope with silent errors, we couple in-memory checkpoints with both partial and

guaranteed verifications. At the end of each task, we can perform either a partial verification (with cost V) or a guaranteed verification (with cost  $V^*$ ) of the task output; or, probably less frequently, we can perform a guaranteed verification followed by a memory checkpoint (with cost  $C^M$ ). Note that we do not take the risk of storing a corrupted checkpoint, hence the need for a guaranteed verification.

- Fail-stop errors. To cope with fail-stop errors, we use general multi-level checkpointing and schedule checkpoints of various levels at the end of carefully selected tasks. Checkpoints of level 1 are inserted more frequently than checkpoints of level 2, which themselves are more frequent than checkpoints of level 3, and so on. In our approach, assuming that all checkpointing levels are used, a checkpoint at level  $\ell$  is always preceded by checkpoints at all lower levels 1 to  $\ell 1$ , which makes good sense in practice (e.g., with two levels, say local SSD and remote disk, one writes the data onto the local SSD before transferring it to remote the disk). In this context, the checkpointing cost  $C^{(\ell)}$  at level  $\ell$  is the cost paid to save data when going from level  $\ell 1$  to level  $\ell$ .
- Both error sources. To cope with both fail-stop and silent errors, we combine all these techniques: partial and guaranteed verifications, in-memory checkpointing, and several additional levels of checkpointing.

The main contributions of this paper are several sophisticated dynamic programming algorithms that return the optimal solution for each of the three problems above, i.e., the solution that minimizes the expected execution time of the task chain in polynomial time. Furthermore, we present extensive simulations that demonstrate the usefulness of mixing these techniques, and, in particular, we demonstrate the gain obtained thanks to additional verifications and multi-level checkpointing. We show that it may be beneficial to use only some of the checkpointing levels; in this case they are renumbered from 1 to k. The best combination of levels to use can be found by an exhaustive search, since the number of levels k is usually small (3 or 4).

The rest of this paper is organized as follows. We present the dynamic programming algorithm for silent errors in Section 2, and that for fail-stop errors in Section 3. The solution to deal with both error sources is described in Section 4. Simulation results are presented in Section 5. We survey related work in Section 6. Finally, we give concluding remarks and hints for future work in Section 7.

# 2 Memory checkpointing and verifications for silent errors

In this section, we present a sophisticated dynamic programming algorithm to decide which tasks to checkpoint, which tasks to verify, and in the latter case, which type of verification to perform, when dealing with silent errors. We first introduce the model in Section 2.1. We describe in Section 2.2 a dynamic programming algorithm for the case where only guaranteed verifications are used. We then show how to extend this algorithm to include partial verifications in Section 2.3.

#### 2.1 Model

We consider a chain  $T_1 \to T_2 \to \cdots \to T_n$  of n tasks that execute on a large-scale platform subject to silent errors. Each task  $T_i$  is associated with a computational weight  $w_i$ . For notational convenience, we define  $W_{[i,j]} = \sum_{p=i+1}^{j} w_p$  to be the total weight of tasks  $T_{i+1}$  to  $T_j$  for any i < j. The arrival times of silent errors follow a *Poisson process* with error rate  $\lambda_s$ . Unlike fail-stop errors, silent errors do not destroy the memory content when they strike. Hence, we can cope with silent errors by using lightweight memory checkpoints. When a silent error is detected, either by a partial verification or by a guaranteed one, we roll back to the nearest memory checkpoint, and recover from the memory copy there. This is much cheaper than checkpointing on and recovering from a disk checkpoint. We enforce that a guaranteed verification is always taken immediately before each memory checkpoint, so that all checkpoints are valid, and hence only one checkpoint needs to be maintained at any time during the execution of the application. Furthermore, we assume that the costs of checkpointing, recovery and verifications are uniform across different tasks, and that they are protected from faults (i.e., silent errors only strike the computations).

Let  $C^M$  denote the cost of memory checkpointing and  $R^M$  the cost of memory recovery. Also, let  $V^*$  denote the cost of guaranteed verification and V the cost of a partial verification. The partial verification is also characterized by its *recall*, which is denoted by r and represents the proportion of detected errors over all silent errors that have occurred during the execution. For notational convenience, we define g = 1 - r to be the proportion of undetected errors. Note that the guaranteed verification can be considered as one with recall  $r^* = 1$ . Since a partial verification usually incurs a much smaller cost and yet has a reasonable recall [4, 12], it is highly attractive for detecting silent errors, and we make use of them between guaranteed verifications. For convenience, we introduce before task  $T_1$  a virtual task  $T_0$ , which is checkpointed, and whose recovery cost is zero. This accounts for the fact that it is always possible to restart the application from scratch at no extra cost.

The SILENT problem consists in finding the optimal set of tasks to checkpoint as well as the optimal set of tasks to verify, along with the type of verification (guaranteed or partial) that should be applied. The objective is to to minimize the total expected execution time of the task chain.

#### 2.2 With guaranteed verifications only

In this section, we present a dynamic programming algorithm when using only guaranteed verifications. The following theorem presents the algorithm.

**Theorem 1.** The optimal solution to the SILENT problem without using partial verifications can be obtained using a dynamic programming algorithm in  $O(n^3)$  time and  $O(n^2)$  space, where n is the number of tasks in the chain.

*Proof.* Figures 1 and 2 illustrate the idea of the algorithm, which contains two dynamic programming levels, responsible for placing memory checkpoints (Figure 1) and guaranteed verifications (Figure 2), respectively. An additional step follows to compute the expected execution time between any two verifications.

**Placing memory checkpoints.** The first level aims at placing memory checkpoints (see Figure 1). We define  $\mathbb{E}_{mem}(m_2)$  as the optimal expected time to successfully execute all the tasks from  $T_0$  to  $T_{m_2}$ , where there a memory checkpoint at the end of task  $T_{m_2}$ . The goal is to obtain:

$$\mathbb{E}_{mem}(n),$$

which is the optimal expected execution time to successfully execute all the tasks in the chain.

We try all possible locations for the last memory checkpoint between tasks  $T_0$  and  $T_{m_2}$ . For each possible location  $m_1$ , we call the function recursively on tasks  $T_0$  to  $T_{m_1}$ , and then call the function for the next level,  $\mathbb{E}_{verif}(m_1, m_2)$ , which computes the expected time needed to execute the tasks from  $T_{m_1+1}$  to  $T_{m_2}$  (and decides where to place verifications). Finally, we add the cost of the memory checkpoint  $C^M$  following  $T_{m_2}$ . We can express  $\mathbb{E}_{mem}(m_2)$  as follows:

$$\mathbb{E}_{mem}(m_2) = \min_{0 \le m_1 < m_2} \left\{ \mathbb{E}_{mem}(m_1) + \mathbb{E}_{verif}(m_1, m_2) \right\} + C^M$$

If  $m_1 = 0$ , there is no extra memory checkpoint between  $T_0$  and  $T_{m_2}$ , and therefore we initialize the dynamic program with  $\mathbb{E}_{mem}(0) = 0$ .

**Placing guaranteed verifications.** The second level searches where to insert additional guaranteed verifications between two tasks with memory checkpoints (see Figure 2). The function is first called from the first level between two memory checkpoints, each of which also comes with a verification. Therefore, we define  $\mathbb{E}_{verif}(m_1, v_2)$  as the optimal expected time needed for successfully executing all the tasks from  $T_{m_1+1}$  to  $T_{v_2}$ , knowing that the last memory checkpoint is after  $T_{m_1}$  and there are no checkpoints between  $T_{m_1+1}$  and  $T_{v_2}$ . Note that  $\mathbb{E}_{verif}(m_1, v_2)$  accounts only for the time required to execute and verify these tasks.

$T_0 = V^* C^M$	$T_1$		$T_{m_1}$	$V^*$	$C^M$	$T_{m_{1+1}}$		$T_{m_2}$	$V^*$	$C^M$	
	<i>.</i>	$\mathbb{E}_{mem}($	$m_1)$			, I	$E_{verif}(m_1, d)$	$m_2)$			
	$\mathbb{E}_{mem}(m_2)$										

Figure 1: Placing memory checkpoints.

$T_0$	$V^*$	$C^M$	 $T_{m_1}$	$V^*$	$C^M$	$T_{m_1+1}$		$T_{v_1}$	$V^*$	$T_{v_1+1}$		$T_{v_2}$	$V^*$	
						< IF	$\Sigma_{verif}(m_1)$	$,v_{1})$		Eco	$m_{p}(m_{1},$	$v_1, v_2$	)	
						$\mathbb{E}_{verif}(m_1, v_2)$								

Figure 2: Placing guaranteed verifications.

Again, we try all possible locations for the last verification between  $T_{m_1}$  and  $T_{v_2}$ , and for each possible location  $v_1$ , we call the function recursively on tasks  $T_{m_1}$  to  $T_{v_1}$ . Furthermore, we add the expected time needed to successfully execute the tasks  $T_{v_1+1}$  to  $T_{v_2}$ , denoted by  $\mathbb{E}_{comp}(m_1, v_1, v_2)$ , knowing the position of the last memory checkpoint  $m_1$ . We express  $\mathbb{E}_{verif}(m_1, v_2)$  as follows:

$$\mathbb{E}_{verif}(m_1, v_2) = \min_{m_1 \le v_1 < v_2} \left\{ \mathbb{E}_{verif}(m_1, v_1) + \mathbb{E}_{comp}(m_1, v_1, v_2) \right\} .$$
(1)

The case  $v_1 = m_1$  means that no further verification is added, so we initialize the dynamic program with  $\mathbb{E}_{verif}(m_1, m_1) = 0$ . The verification cost at the end of  $T_{v_2}$  is accounted for in the function  $\mathbb{E}_{comp}(m_1, v_1, v_2)$ .

Computing expected execution time between two verifications. Finally, to compute the expected time needed to successfully execute several tasks between two verifications, we need the position of the last memory checkpoint  $m_1$ , and the positions of the two verifications  $v_1$  and  $v_2$ .

First, we need to pay  $W_{]v_1,v_2]}$  to execute all the tasks from  $T_{v_1+1}$  to the next verification after  $T_{v_2}$ . Then, we add the cost of guaranteed verification  $V^*$ . There is a probability  $p_{]v_1,v_2]}^s = 1 - e^{-\lambda_s W_{]v_1,v_2]}}$  of detecting a silent error, in which case we recover from the last memory checkpoint with a cost  $\mathbb{R}^M$  (set to 0 if  $m_1 = 0$ ) and only re-execute the tasks from there by calling the function  $\mathbb{E}_{verif}(m_1, v_1)$  followed by  $\mathbb{E}_{comp}(m_1, v_1, v_2)$  as before. Therefore, we have:

$$\mathbb{E}_{comp}(m_1, v_1, v_2) = W_{]v_1, v_2]} + V^* + p^s_{]v_1, v_2]} \left( R^M + \mathbb{E}_{verif}(m_1, v_1) + \mathbb{E}_{comp}(m_1, v_1, v_2) \right) \ .$$

Simplifying the equation above and solving for  $\mathbb{E}_{comp}(m_1, v_1, v_2)$ , we obtain:

$$\mathbb{E}_{comp}(m_1, v_1, v_2) = e^{\lambda_s W_{[v_1, v_2]}} \left( W_{[v_1, v_2]} + V^* \right) + \left( e^{\lambda_s W_{[v_1, v_2]}} - 1 \right) \left( R^M + \mathbb{E}_{verif}(m_1, v_1) \right) .$$

**Complexity.** The complexity is dominated by the computation of the table  $\mathbb{E}_{verif}(m_1, v_2)$ , which contains  $O(n^2)$  entries, and each entry depends on at most n other entries that are already computed. All tables are computed in a bottom-up fashion, from the left to the right of the intervals. Hence, the overall complexity of the algorithm is  $O(n^3)$ .

#### 2.3 With partial verifications

It may be beneficial to further add partial verifications between two guaranteed verifications. The intuitive idea would be to add yet another level to the dynamic programming algorithm, and to replace  $\mathbb{E}_{comp}(m_1, v_1, v_2)$  in Equation (1) by a call to a function  $\mathbb{E}_{partial}^{(intuitive)}(m_1, v_1, p_2, v_2)$ , with  $p_2 = v_2$ , which would compute the optimal expected time needed to execute all the tasks from  $T_{v_1+1}$  to  $T_{p_2}$  and add further partial verifications (computed from the left to the right).

However, while the dynamic programming approach was rather intuitive without partial verifications, the problem becomes much harder with partial verifications. The main reason is that when computing an interval between two partial verifications, there is a probability g that the error remains undetected after the partial verification. When this happens, we need to account for the time lost executing the following tasks until the error is eventually detected by the subsequent partial verifications or in the worst case by the guaranteed verification. This is only possible if we know the optimal positions of the partial verifications after the interval up to the next guaranteed verification. This requires the dynamic programming algorithm to first compute the values at the right of the current interval, hence progressing the opposite way as what has been done so far.

The following theorem presents a sophisticated dynamic programming algorithm while using partial verifications.

**Theorem 2.** The optimal solution to the SILENT problem while using partial verifications can be obtained using a dynamic programming algorithm in  $O(n^5)$  time and  $O(n^4)$  space, where n is the number of tasks in the chain.

*Proof.* The first two levels of this dynamic programming algorithm, i.e., placing memory checkpoints and guaranteed verifications, are exactly the same as the one presented in Theorem 1. The following describes the additional steps required in order to place partial verifications.

**Placing partial verifications.** Let  $\mathbb{E}_{partial}(m_1, v_1, p_1, v_2)$  denote the optimal expected time needed to execute all the tasks from  $T_{p_1+1}$  to  $T_{v_2}$ , where  $T_{p_1}$  is followed by a partial verification (with the exception of the first call) and  $T_{v_2}$  is followed by a guaranteed verification, knowing the position of the last memory checkpoint  $m_1$  and the position of the last guaranteed verification  $v_1$ . We can compute  $\mathbb{E}_{partial}(m_1, v_1, p_1, v_2)$  by deciding where to place additional partial verifications between tasks  $T_{p_1+1}$  and  $T_{v_2}$ . The function is first called from the previous level between two guaranteed verifications, so  $p_1$  is originally set to  $v_1$ .

Contrarily to the expressions derived in Section 2.2, partial verifications are placed from left to right, and we try all possible positions  $p_2$  for the partial verification following  $p_1$ . We can write:

$$\mathbb{E}_{partial}(m_1, v_1, p_1, v_2) = \min_{p_1 < p_2 \le v_2} \left\{ \mathbb{E}_{comp}(m_1, v_1, p_1, p_2, v_2) + \mathbb{E}_{partial}(m_1, v_1, p_2, v_2) \right\},\$$

where  $\mathbb{E}_{comp}(m_1, v_1, p_1, p_2, v_2)$  denotes the expected time needed to successfully execute all the tasks from  $T_{p_1+1}$  to  $T_{p_2}$ .

Computing expected execution time between two partial verifications. Recall that  $\mathbb{E}_{comp}(m_1, v_1, p_1, p_2, v_2)$  denotes the expected time needed to successfully execute all the tasks from  $T_{p_1+1}$  to  $T_{p_2}$ , accounting for the time lost due to errors and re-executions, with no undetected silent error after  $T_{p_2}$ , knowing that the last memory checkpoint is after  $T_{m_1}$ , the last guaranteed verification is after  $T_{v_1}$ , and the next guaranteed verification is after  $T_{v_2}$ . In order to compute  $\mathbb{E}_{comp}(m_1, v_1, p_1, p_2, v_2)$ , we need to introduce  $\mathbb{E}_{left}(v_1, p_1)$ , the expected time needed to successfully execute tasks  $T_{v_1+1}$  to  $T_{p_1}$ , and  $\mathbb{E}_{right}(m_1, v_1, p_2, v_2)$ , the expected time lost executing the tasks following  $T_{p_2}$ , knowing that there is an undetected silent error. Note that in the worst scenario, a silent error will always be detected by the guaranteed verification after  $T_{v_2}$ .

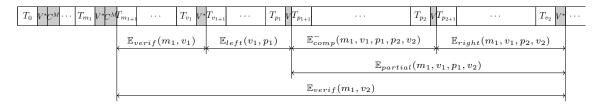


Figure 3: Placing partial verifications.

Figure 3 shows all the tasks involved in the computation between two partial verifications at  $p_1$ and  $p_2$ . Intuitively, the execution goes as follows. First, we execute all the tasks from  $T_{p_1+1}$  up to the next partial verification after  $T_{p_2}$ , and we pay  $W_{]p_1,p_2]}$ . Then, we add the cost V for the partial verification, and there is a probability  $p_{[p_1,p_2]}^s$  of having a silent error. On the one hand, there is a probability 1 - g to detect the error right after the partial verification at  $T_{p_2}$ . In this case, we pay a recovery cost  $R^M$  from the last memory checkpoint and re-execute the tasks from there by calling  $\mathbb{E}_{verif}(m_1, v_1)$ , followed by  $\mathbb{E}_{left}(v_1, p_1)$  and  $\mathbb{E}_{comp}(m_1, v_1, p_1, p_2, v_2)$ . However, if the error is not detected (with probability g), we use  $\mathbb{E}_{right}(m_1, v_1, p_2, v_2)$  to compute the expected time lost executing the tasks following  $T_{p_2}$ , knowing that there is an undetected silent error. Therefore, we have:

$$\mathbb{E}_{comp}(m_1, v_1, p_1, p_2, v_2) = W_{]p_1, p_2]} + V + p^s_{]p_1, p_2]} \Big( \mathbb{E}_{verif}(m_1, v_1) \\ + \mathbb{E}_{left}(v_1, p_1) + \mathbb{E}_{comp}(m_1, v_1, p_1, p_2, v_2) \\ + (1 - g)R^M + g\mathbb{E}_{right}(m_1, v_1, p_2, v_2) \Big) .$$

Simplifying the equation above, we obtain:

$$\mathbb{E}_{comp}(m_1, v_1, p_1, p_2, v_2) = e^{\lambda_s W_{[p_1, p_2]}} (W_{[p_1, p_2]} + V) + (e^{\lambda_s W_{[p_1, p_2]}} - 1) (\mathbb{E}_{verif}(m_1, v_1) + \mathbb{E}_{left}(v_1, p_1)) + (e^{\lambda_s W_{[p_1, p_2]}} - 1) ((1 - g)R^M + g\mathbb{E}_{right}(m_1, v_1, p_2, v_2)) .$$
(2)

Now, we need to compute  $\mathbb{E}_{left}(v_1, p_1)$  and  $\mathbb{E}_{right}(m_1, v_1, p_2, v_2)$ . However, we do not know how to compute  $\mathbb{E}_{left}$ . Because partial verifications are placed from left to right, when implementing the algorithm, we first compute all values of  $\mathbb{E}_{partial}$  on the right of the interval, which are needed to progress towards the left. This makes it possible to compute  $\mathbb{E}_{right}(m_1, v_1, p_2, v_2)$ , as shown below, but not  $\mathbb{E}_{left}(v_1, p_1)$ : we do not know the position of the partial verifications inside  $\mathbb{E}_{left}(v_1, p_1)$ . Instead, we can remove the term

$$\left(e^{\lambda_s W_{p_1,p_2}}-1\right)\mathbb{E}_{left}(v_1,p_1)$$

from Equation (2), and introduce the modified expression of  $\mathbb{E}_{comp}$ , denoted by  $\mathbb{E}_{comp}^{-}$ , as follows:

$$\mathbb{E}_{comp}^{-}(m_{1}, v_{1}, p_{1}, p_{2}, v_{2}) = e^{\lambda_{s} W_{[p_{1}, p_{2}]}} (W_{[p_{1}, p_{2}]} + V) 
+ (e^{\lambda_{s} W_{[p_{1}, p_{2}]}} - 1) \mathbb{E}_{verif}(m_{1}, v_{1}) 
+ (e^{\lambda_{s} W_{[p_{1}, p_{2}]}} - 1) ((1 - g)R^{M} + g\mathbb{E}_{right}(m_{1}, v_{1}, p_{2}, v_{2})) .$$
(3)

Then, to account for the missing  $\mathbb{E}_{left}$ , we make use of Lemma 1 below, which shows that, for any number of partial verifications between  $p_2$  and  $v_2$ ,  $\mathbb{E}_{comp}^-(m_1, v_1, p_1, p_2, v_2)$  is executed  $e^{\lambda_s W_{[p_2, v_2]}}$  times in expectation. Hence, we obtain:

$$\mathbb{E}_{partial}(m_1, v_1, p_1, v_2) = \min_{p_1 < p_2 \le v_2} \left\{ \mathbb{E}_{comp}^-(m_1, v_1, p_1, p_2, v_2) \cdot e^{\lambda_s W_{[p_2, v_2]}} + \mathbb{E}_{partial}(m_1, v_1, p_2, v_2) \right\} \,.$$

This way, instead of accounting for  $\mathbb{E}_{comp}^-$  only once, we also account for all the times this function will be re-executed in case an error occurs later, and when recovery and re-execution are needed, which was precisely the purpose of  $\mathbb{E}_{left}$ .

The initialization is when  $p_2 = v_2$ . In this case, there is no task to execute, so we set:

$$\mathbb{E}_{partial}(m_1, v_1, v_2, v_2) = 0 ,$$

and because the interval is ended by a guaranteed verification, we add the corresponding verification cost as follows:

$$\mathbb{E}_{comp}^{-}(m_1, v_1, p_1, v_2, v_2) = e^{\lambda_s W_{[p_1, v_2]}} (W_{[p_1, v_2]} + V^*) + (e^{\lambda_s W_{[p_1, v_2]}} - 1) \mathbb{E}_{verif}(m_1, v_1) + (e^{\lambda_s W_{[p_1, v_2]}} - 1) R^M .$$

RR n° 8952

**Computing expected time lost in case of undetected silent error.** Finally, we compute  $\mathbb{E}_{right}(m_1, v_1, p_1, v_2)$ , the *optimal* expected time lost executing the tasks  $T_{p_1+1}$  to  $T_{v_2}$ , assuming that there is an undetected silent error in this interval. This computation uses  $p_2$ , the *optimal* position of the partial verification immediately following  $p_1$ , and it is computed by the dynamic programming algorithm. Indeed, the partial verification after  $T_{p_2}$  may or may not detect the error. If the error is detected, we lose  $W_{[p_1,p_2]} + V + R^M$  time, while we use  $\mathbb{E}_{right}(m_1, v_1, p_2, v_2)$  if the error remains undetected. Altogether, we have:

$$\mathbb{E}_{right}(m_1, v_1, p_1, v_2) = W_{]p_1, p_2]} + V + (1 - g)R^M + g\mathbb{E}_{right}(m_1, v_1, p_2, v_2) , \qquad (4)$$

where  $p_2$  is obtained as follows:

$$p_2 = \arg\min_{p_1 < p_2 \le v_2} \left\{ \mathbb{E}_{comp}^-(m_1, v_1, p_1, p_2, v_2) \cdot e^{\lambda_s W_{[p_2, v_2]}} + \mathbb{E}_{partial}(m_1, v_1, p_2, v_2) \right\} \,.$$

Note that both  $\mathbb{E}_{comp}^{-}(m_1, v_1, p_1, p_2, v_2)$ , which only requires  $\mathbb{E}_{right}(m_1, v_1, p_2, v_2)$  to be known, and  $\mathbb{E}_{partial}(m_1, v_1, p_2, v_2)$  have already been computed by  $\mathbb{E}_{partial}(m_1, v_1, p_1, v_2)$ . The initialization is  $\mathbb{E}_{right}(m_1, v_1, v_2, v_2) = R^M$ . Indeed, in this case, there is no task to execute, and if there was a silent error, it is immediately detected by  $v_2$  (the guaranteed verification), and we just pay  $R^M$ . Knowing  $p_2$ , we are therefore able to compute all values of  $\mathbb{E}_{right}$ . Note that the time to reexecute the tasks after a recovery is omitted here, since it will be accounted for when computing  $\mathbb{E}_{comp}(m_1, v_1, p_1, p_2, v_2)$ , the expected time needed to successfully execute all the tasks between two partial verifications (from  $T_{p_1+1}$  to  $T_{p_2}$ ).

Because partial verifications are placed from left to right, when implementing the algorithm, we first compute  $\mathbb{E}_{comp}^-(m_1, v_1, p_1, p_2, v_2)$  using the already stored value for  $\mathbb{E}_{right}(m_1, v_1, p_2, v_2)$ , before computing the new  $\mathbb{E}_{right}(m_1, v_1, p_1, v_2)$  using the very same value for  $\mathbb{E}_{right}(m_1, v_1, p_2, v_2)$ . Note that the first time we call  $\mathbb{E}_{comp}^-(m_1, v_1, p_1, v_2, v_2)$ , with  $p_2 = v_2$ , we know that g = 0, and therefore  $\mathbb{E}_{right}(m_1, v_1, p_1, v_2) = W_{]p_1, p_2]} + V^* + R^M$ .

**Complexity.** Clearly, the complexity is now dominated by the computation of the table  $\mathbb{E}_{partial}(m_1, v_1, p_1, v_2)$ , which contains  $O(n^4)$  entries, and each entry depends on at most n other entries that are already computed. Hence, the overall complexity of the algorithm is  $O(n^5)$ .  $\Box$ 

**Lemma 1.** For any number of partial verifications between  $p_2$  and  $v_2$ ,  $\mathbb{E}_{comp}^-(m_1, v_1, p_1, p_2, v_2)$  is executed  $e^{\lambda_s W_{[p_2, v_2]}}$  times in expectation.

*Proof.* Looking at Equation (3), if there is no partial verification after  $p_2$ , then we must execute  $\mathbb{E}_{comp}^-(m_1, v_1, p_1, p_2, v_2)$  at least once when progressing within the computation. Accounting for the term  $\mathbb{E}_{left}$  that was suppressed from the final  $\mathbb{E}_{comp}(m_1, v_1, p_2, v_2, v_2)$ , we must reexecute  $\mathbb{E}_{comp}^-(m_1, v_1, p_1, p_2, v_2)$  an additional  $e^{\lambda_s W_{[p_2, v_2]}} - 1$  times due to errors occurring in  $\mathbb{E}_{comp}(m_1, v_1, p_2, v_2, v_2)$ . Overall, the expected number of times  $\mathbb{E}_{comp}^-(m_1, v_1, p_1, p_2, v_2)$  is executed will be

$$1 + (e^{\lambda_s W_{[p_2, v_2]}} - 1) = e^{\lambda_s W_{[p_2, v_2]}}$$

Now, with one intermediate partial verification  $p_3$  between  $p_2$  and  $v_2$ , the same reasoning shows that  $\mathbb{E}^-_{comp}(m_1, v_1, p_2, p_3, v_2)$  must be executed  $e^{\lambda_s W_{[p_3, v_2]}}$  times in expectation. Therefore,  $\mathbb{E}^-_{comp}(m_1, v_1, p_1, p_2, v_2)$  must be executed once, coming from the initial execution, plus an additional  $e^{\lambda_s W_{[p_2, p_3]}} - 1$  times due to the re-executions coming from the  $\mathbb{E}_{left}$  term suppressed from  $\mathbb{E}_{comp}(m_1, v_1, p_2, p_3, v_2)$ , which is itself executed  $e^{\lambda_s W_{[p_3, v_2]}}$  times. Finally, we must account for the  $e^{\lambda_s W_{[p_3, v_2]}} - 1$  times coming from the last  $\mathbb{E}_{comp}(m_1, v_1, p_3, v_2, v_2)$  as well. Overall, the expected number of times  $\mathbb{E}^-_{comp}(m_1, v_1, p_1, p_2, v_2)$  is executed will be

$$1 + \left(e^{\lambda_s W_{[p_2, p_3]}} - 1\right) \cdot e^{\lambda_s W_{[p_3, v_2]}} + \left(e^{\lambda_s W_{[p_3, v_2]}} - 1\right) = e^{\lambda_s W_{[p_2, v_2]}}$$

It is straightforward to extend this argument to any number of intervals by induction, assuming that it is true for *i* intermediate partial verifications  $p_1, \ldots, p_i$ , followed by a guaranteed verification, and adding a partial verification  $p_{i+1}$  between  $p_i$  and  $v_2$ . The same reasoning holds, which concludes the proof.

## 3 Multi-level checkpointing for fail-stop errors

In this section, we present a multi-level dynamic programming algorithm to decide which tasks to checkpoint and at which levels when dealing with fail-stop errors. We first introduce the application and checkpointing models in Section 3.1 before presenting the dynamic programming algorithm in Section 3.2.

#### 3.1 Model

As before, we consider a chain  $T_1 \to T_2 \to \cdots \to T_n$  of n tasks that execute on a large-scale platform subject to k levels of fail-stop errors. Recall that the weight of task  $T_i$  is  $w_i$ , and that  $W_{[i,j]} = \sum_{p=i+1}^{j} w_p$  denotes the total weight of tasks  $T_{i+1}$  to  $T_j$  for any i < j. Errors of different levels are assumed to be independent, and their arrivals follow *Poisson process* with error rate  $\lambda_{\ell}$  for level  $\ell$ . There are correspondingly k levels of checkpoints available, and each level  $\ell$  is associated with a checkpointing cost  $C^{(\ell)}$  and a recovery cost  $R^{(\ell)}$ . A level  $\ell$  error destroys all the checkpoints of lower levels (from 1 to  $\ell - 1$ ) and we need to roll back to a checkpoint of level  $\ell$  or higher for recovery. Similarly, a recovery from a level  $\ell$  checkpoint will restore data from all the lower levels. We assume that the costs of checkpointing and recovery are uniform across different tasks, and that they are protected from faults (i.e., errors only strike the computations).

For convenience, we add again before task  $T_1$  a virtual task  $T_0$ , which is checkpointed at all levels, and whose checkpointing and recovery costs are always zero. This accounts for the fact that it is always possible to restart the application from scratch with no extra cost. Furthermore, we assume that the last task  $T_n$  is also always checkpointed at all levels in order to save the final outcome of the computation.

The MULTILEVEL problem consists in finding the optimal set of tasks that should be checkpointed at each level in order to minimize the total expected execution time of the task chain, accounting for failures and re-executions.

#### 3.2 Dynamic programming algorithm

The following theorem presents a dynamic programming algorithm for the MULTILEVEL problem.

**Theorem 3.** The optimal solution to the MULTILEVEL problem can be obtained using a dynamic programming algorithm in  $O(n^{k+1})$  time and  $O(n^k)$  space, where n is the number of tasks in the chain, and k is the number of checkpointing levels available.

*Proof.* The dynamic programming algorithm consists of k nested levels. Starting with the highest, most expensive level, let  $\mathbb{E}_{rec}^{(k)}(c_k)$  denote the optimal expected execution time to successfully execute all tasks from  $T_1$  to  $T_{c_k}$  (included), where  $c_k$  denotes the index of a task whose output is saved with a level-k checkpoint. Intuitively, we want to obtain:

 $\mathbb{E}_{rec}^{(k)}(n),$ 

which is the optimal expected execution time to successfully execute all the tasks in the chain. Backtracking can then be used to get the corresponding optimal set of tasks to checkpoint.

$T_0  C^{(k)}$	$T_1$		$T_i$	$C^{(k)}$	$T_{i+1}$		$T_{c_k}$	$C^{(k)}$	
	$\mathbb{E}_{rec}^{(k)}(i) \qquad \mathbb{E}_{rcc}^{(k-1)}(i,c_k)$								
$\mathbb{E}_{rec}^{(k)}(c_k)$									

Figure 4: Placing checkpoints at level k.

**Placing checkpoints at level** k. In order to compute  $\mathbb{E}_{rec}^{(k)}(c_k)$ , we need to decide which tasks to checkpoint at level k between tasks  $T_0$  and  $T_{c_k}$  (remember that  $T_0$  is always checkpointed at level k). To this end, we consider each of these tasks as a potential candidate for the *last checkpoint* at level k before  $T_{c_k}$ , and return the minimum expected execution time as follows (see Figure 4):

$$\mathbb{E}_{rec}^{(k)}(c_k) = \min_{0 \le i < c_k} \left\{ \mathbb{E}_{rec}^{(k)}(i) + \mathbb{E}_{rec}^{(k-1)}(i, c_k) \right\} + C^{(k)}$$

For each task  $T_i$ , we first call  $\mathbb{E}_{rec}^{(k)}(i)$  recursively to decide which additional tasks should be checkpointed at level k, between task  $T_1$  and the newly checkpointed task  $T_i$ . Then, we compute the expected execution time between tasks  $T_i$  and  $T_{c_k}$  by calling the next level function  $\mathbb{E}_{rec}^{(k-1)}(i, c_k)$ that decides which tasks to checkpoint at level k-1, knowing that both tasks  $T_i$  and  $T_{c_k}$  are already checkpointed at level k. Finally, we account for the level-k checkpointing cost  $C^{(k)}$  after task  $T_{c_k}$ .

	$T_{c_k}$	$C^{(k)}$	$T_{c_k+1}$		$T_i$	$C^{(k-1)}$	$T_{i+1}$		$T_{c_{k-1}}$	$C^{(k-1)}$	$C^{(k)}$	
$\mathbb{E}_{rec}^{(k-1)}(c_k,i) \qquad \mathbb{E}$						$E_{rec}^{(k-2)}(c_k, i, c_{k-1})$	)					
	$\xrightarrow{rec} (k) \xrightarrow{rec} (k) \xrightarrow{re} (k) \xrightarrow{rec} (k) \xrightarrow{rec} (k) \xrightarrow{rec} (k) \xrightarrow{rec} (k) \xrightarrow{rec} (k)$											

Figure 5: Placing checkpoints at level k - 1.

**Placing checkpoints at level** k - 1. Now, let  $\mathbb{E}_{rec}^{(k-1)}(c_k, c_{k-1})$  denote the optimal expected execution time needed to successfully execute all the tasks from  $T_{c_k}$  to  $T_{c_{k-1}}$  (included), where  $c_k$  denotes the position of the last checkpoint at level k, and  $c_{k-1}$  denotes the position of the next level k - 1 checkpoint. Note that the first time we call this function (while computing  $\mathbb{E}_{rec}^{(k)}(c_k)$  above),  $c_{k-1}$  (a.k.a.  $c_k$  above) actually denotes the position the next level-k checkpoint, which by construction always includes a level k - 1 checkpoint as well, and that is accounted for in the equation below. Similarly to the level-k function, we try all tasks  $T_i$  between  $T_{c_k}$  and  $T_{c_{k-1}}$  (included) for the last checkpoint at level k - 1, so that we can write (see Figure 5):

$$\mathbb{E}_{rec}^{(k-1)}(c_k, c_{k-1}) = \min_{c_k \le i < c_{k-1}} \left\{ \mathbb{E}_{rec}^{(k-1)}(c_k, i) + \mathbb{E}_{rec}^{(k-2)}(c_k, i, c_{k-1}) \right\} + C^{(k-1)}$$

We first call  $\mathbb{E}_{rec}^{(k-1)}(c_k, i)$  recursively between tasks  $T_{c_k}$  and  $T_i$  to place additional checkpoints at level k-1, then call the function  $\mathbb{E}_{rec}^{(k-2)}(c_k, i, c_{k-1})$  to place level k-2 checkpoints between tasks  $T_i$  and  $T_{c_{k-1}}$ , and finally account for the level k-1 checkpointing cost  $C^{(k-1)}$  after task  $T_{c_{k-1}}$ . Note that  $T_{c_k}$  will always be checkpointed at level k-1, in addition of the level-k checkpoint that was already placed before. In fact, by following this approach, we guarantee that a high-level checkpoint always includes all the lower-level checkpoints as well.

**Placing checkpoints at level**  $\ell$ . The function for placing checkpoints at level k-2 would now contain three parameters, because we need to remember both  $c_k$  and  $c_{k-1}$ , the positions of the last checkpoint at level k and level k-1, respectively, as well as  $c_{k-2}$ , the position of the next checkpoint at the current level k-2. This is because in case an error from level k or level k-1 strikes, we need to know which is the nearest available checkpoint to recover from.

In general, let  $\mathbb{E}_{rec}^{(\ell)}(c_k, \ldots, c_{\ell+1}, c_\ell)$  denote the optimal expected execution time needed to execute tasks  $T_{c_{\ell+1}+1}$  to  $T_{c_\ell}$  (included), where  $c_{\ell+1}$  is the position of the last checkpoint at level  $\ell + 1$  and  $c_\ell$  is the position of the next level- $\ell$  checkpoint. Similarly to the functions at level k and level k - 1, the goal of this function is to place additional level- $\ell$  checkpoints between tasks  $T_{c_{\ell+1}}$  and  $T_{c_\ell}$ . We denote by i the position of the newly added checkpoint at current level  $\ell$ , and we try all possible positions between  $c_{\ell+1}$  and  $c_\ell$ . Hence, we derive:

$$\mathbb{E}_{rec}^{(\ell)}(c_k, \dots, c_{\ell+1}, c_\ell) = \min_{c_{\ell+1} \le i < c_\ell} \left\{ \mathbb{E}_{rec}^{(\ell)}(c_k, \dots, c_{\ell+1}, i) + \mathbb{E}_{rec}^{(\ell-1)}(c_k, \dots, c_{\ell+1}, i, c_\ell) \right\} + C^{(\ell)} .$$
(5)

For each candidate  $T_i$ , we first call  $\mathbb{E}_{rec}^{(\ell)}(c_k, \ldots, c_{\ell+1}, i)$  to place additional level- $\ell$  checkpoints between tasks  $T_{c_{\ell+1}}$  and  $T_i$ . Then, we call  $\mathbb{E}_{rec}^{(\ell-1)}(c_k, \ldots, c_{\ell+1}, i, c_\ell)$  to place additional level  $\ell - 1$ checkpoints between tasks  $T_i$  and  $T_{c_\ell}$ . Finally, we account for the level- $\ell$  checkpointing cost  $C^{(\ell)}$ after task  $T_{c_\ell}$ .

**Initialization.** To initialize the dynamic program at each level  $\ell$ , we set:

(0)

$$\mathbb{E}_{rec}^{(\ell)}(c_k,\ldots,c_{\ell+1},c_{\ell+1})=0$$
,

which occurs once when  $i = c_{\ell+1}$  in Equation (5); there is no task to execute, and the cost of the checkpoint after  $T_i$  has been accounted for already. Then, when the last level is reached, i.e., when  $\ell = 1$ , there is no more checkpointing level to try, and we set:

$$\mathbb{E}_{rec}^{(0)}(c_k,\ldots,c_2,c_1,c_{1'}) = \mathbb{E}_{comp}(c_k,\ldots,c_2,c_1,c_{1'}) ,$$

where  $\mathbb{E}_{comp}(c_k, \ldots, c_2, c_1, c_{1'})$  denotes the expected execution time needed to execute tasks  $T_{c_1+1}$  to  $T_{c_{1'}}$  (included), with no additional intermediate checkpoints in between.

**Computing expected execution time between two checkpoints.** Given the positions of the checkpoints, we can now compute the actual expected execution time needed to successfully execute the tasks between any two consecutive level-1 checkpoints. We make use of the following observation when dealing with the interplay of errors from different levels.

**Observation 1.** During the execution of a sequence of tasks with total work W, let  $X_{\ell}$  denote the time when the first level- $\ell$  error strikes. Thus,  $X_{\ell}$  is a random variable following exponential distribution with parameter  $\lambda_{\ell}$ , for all  $\ell = 1, 2, ..., k$ .

- (1) Let X denote the time when the first error (of any level) strikes. We have  $X = \min\{X_1, X_2, \dots, X_k\}$ , which follows exponential distribution with parameter  $\Lambda = \sum_{\ell=1}^k \lambda_\ell$ . The probability of having an error (from any level) during the execution is therefore  $P(X \le W) = 1 e^{-\Lambda W}$ .
- (2) Given that an error (from any level) strikes during the execution of the tasks, the probability that the error belongs to a particular level is proportional to the error rate of that level, i.e.,  $P(X = X_{\ell} | X \leq W) = \frac{\lambda_{\ell}}{\Lambda}$ , for all  $\ell = 1, 2, ..., k$ .

Recall that  $W_{]c_1,c_{1'}] = \sum_{i=c_1+1}^{c_{1'}} w_i$  denotes the total computational load between tasks  $T_{c_1+1}$  and  $T_{c_{1'}}$ . Hence, with probability  $p_{]c_1,c_{1'}]}^f = 1 - e^{-\Lambda \cdot W_{]c_1,c_{1'}]}$ , at least one fail-stop error (from any level) will occur during the execution of tasks  $T_{c_1+1}$  to  $T_{c_{1'}}$  (included). When this happens, we first need to account for the time lost during the execution (up to the error), denoted by  $T_{[c_1,c_{1'}]}^{\text{lost}}$ . Then, we need to roll back to the nearest checkpoint, depending on the level of the error. For example, with probability  $\frac{\lambda_3}{\Lambda}$ , we need to recover from the last level-3 checkpoint, and we pay  $R^{(3)}$ , the cost to recover from task  $T_{c_3}$  using level-3 recovery. When the recovery is done, we need to re-execute all the tasks, first from  $T_{c_3+1}$  to  $T_{c_2}$ , then from  $T_{c_2+1}$  to  $T_{c_1}$ , and finally from  $T_{c_1}$  to  $T_{c_1'}$  again. By construction, there is no other level-3 checkpoint, that is from tasks  $T_{c_3}$  to  $T_{c_2}$ , is simply  $\mathbb{E}_{rec}^{(2)}(c_k, \ldots, c_3, c_2)$ . Then, we proceed by re-executing the tasks up to the next level-1 checkpoint, which takes  $\mathbb{E}_{rec}^{(1)}(c_k, \ldots, c_2, c_1)$  time, at which point we can just call  $\mathbb{E}_{comp}(c_1, \ldots, c_1, c_{1'})$  again, to restart this whole process until the execution of tasks  $T_{c_1}$  to  $T_{c_1'}$  is eventually successful. When no error occurs, which happens with probability  $1-p_{[c_1,c_{1'}]}^f$ .

$$\begin{split} \mathbb{E}_{comp}(c_{k},\ldots,c_{1},c_{1'}) &= \left(1-p_{]c_{1},c_{1'}]}^{f}\right) W_{]c_{1},c_{1'}]} + p_{]c_{1},c_{1'}]}^{f} \left(T_{]c_{1},c_{1'}]}^{\text{lost}} \\ &+ \frac{\lambda_{1}}{\Lambda} \left(R^{(1)} + \mathbb{E}_{comp}(c_{k},\ldots,c_{1},c_{1'})\right) \\ &+ \frac{\lambda_{2}}{\Lambda} \left(R^{(2)} + \mathbb{E}_{rec}^{(1)}(c_{k},\ldots,c_{2},c_{1}) + \mathbb{E}_{comp}(c_{k},\ldots,c_{1},c_{1'})\right) \\ &\vdots \\ &+ \frac{\lambda_{k-1}}{\Lambda} \left(R^{(k-1)} + \sum_{\ell=2}^{k-1} \mathbb{E}_{rec}^{(\ell-1)}(c_{k},\ldots,c_{\ell},c_{\ell-1}) + \mathbb{E}_{comp}(c_{k},\ldots,c_{1},c_{1'})\right) \\ &+ \frac{\lambda_{k}}{\Lambda} \left(R^{(k)} + \sum_{\ell=2}^{k} \mathbb{E}_{rec}^{(\ell-1)}(c_{k},\ldots,c_{\ell},c_{\ell-1}) + \mathbb{E}_{comp}(c_{k},\ldots,c_{1},c_{1'})\right) \right). \end{split}$$

Simplifying the equation above, we can obtain:

$$\mathbb{E}_{comp}(c_k, \dots, c_1, c_{1'}) = e^{-\Lambda \cdot W_{]c_1, c_{1'}]} W_{]c_1, c_{1'}]} + \left(1 - e^{-\Lambda \cdot W_{]c_1, c_{1'}]}\right) \left(T_{]c_1, c_{1'}]}^{\text{lost}} + \sum_{h=1}^k \frac{\lambda_h}{\Lambda} \left(R^{(h)} + \sum_{\ell=2}^h \mathbb{E}_{rec}^{(\ell-1)}(c_k, \dots, c_\ell, c_{\ell-1})\right) + \mathbb{E}_{comp}(c_k, \dots, c_1, c_{1'})\right).$$
(6)

In order to compute the expected execution time, we need to compute  $T_{]c_1,c_{1'}]}^{\text{lost}}$ , which is the expected time loss due to a fail-stop error occurring during the execution of tasks  $T_{c_1}$  to  $T_{c_{1'}}$ . We obtain:

$$\begin{split} T^{\text{lost}}_{]c_1,c_{1'}] &= \int_0^\infty x \mathbb{P}(X = x | X < W_{]c_1,c_{1'}]}) dx \\ &= \frac{1}{\mathbb{P}(X < W_{]c_1,c_{1'}]}} \int_0^{W_{]c_1,c_{1'}]} x \mathbb{P}(X = x) dx \ , \end{split}$$

where  $\mathbb{P}(X = x)$  denotes the probability that a fail-stop error strikes at time x. By definition, we have  $\mathbb{P}(X = x) = \Lambda e^{-\Lambda x}$  and  $\mathbb{P}(X < W_{]c_1,c_{1'}]} = 1 - e^{-\Lambda W_{]c_1,c_{1'}]}$ . Integrating by parts, we have:

$$T_{]c_1,c_{1'}]}^{\text{lost}} = \frac{1}{\Lambda} - \frac{W_{]c_1,c_{1'}]}}{e^{\Lambda W_{]c_1,c_{1'}]}} - 1} \ . \tag{7}$$

Now, substituting  $T_{]c_1,c_{1'}]}^{\text{lost}}$  above into Equation (6), and solving for  $\mathbb{E}_{comp}(c_k,\ldots,c_1,c_{1'})$ , we obtain:

$$\mathbb{E}_{comp}(c_k,\ldots,c_1,c_{1'}) = \frac{e^{\Lambda \cdot W_{[c_1,c_{1'}]}} - 1}{\Lambda} \left( 1 + \sum_{h=1}^k \lambda_h \left( R^{(h)} + \sum_{\ell=2}^h \mathbb{E}_{rec}^{(\ell-1)}(c_k,\ldots,c_\ell,c_{\ell-1}) \right) \right) \,.$$

**Complexity.** The complexity is dominated by the computation of the table  $\mathbb{E}_{rec}^{(1)}(c_k, \ldots, c_2, c_1)$ , which contains  $n^k$  entries. In order to compute each entry, an additional minimum over at most n other entries (that are already computed) is required. All tables are computed in a bottom-up fashion, from the left to the right of the intervals. Hence, the overall complexity of the algorithm is  $O(n^{k+1})$ .

## 4 Dealing with both fail-stop and silent errors

On real-life platforms, fail-stop errors and silent errors do coexist, and resilience algorithms must be able to cope with both error sources simultaneously. In this section, we describe a multi-level dynamic programming algorithm to address this challenging problem.

The new algorithm is a combination of the dynamic programming algorithms presented in the preceding sections. In particular, we place k levels of  $disk^1$  checkpoints to deal with different fail-stop errors, followed by another level of memory checkpoints, and additional verifications (guaranteed or partial), to deal with silent errors. We call this problem the MULTILEVEL-SILENT problem, and the objective is to find the optimal positions in the task chain to place different checkpoints (disk and memory) as well as verifications (guaranteed and partial) to minimize the expected execution time. The following theorem presents the solution to this problem.

**Theorem 4.** The optimal solution to the MULTILEVEL-SILENT problem can be obtained using a dynamic programming algorithm in  $O(n^{k+5})$  time and  $O(n^{k+4})$  space, where n is the number of tasks in the chain and k is number of checkpointing levels to handle fail-stop errors.

*Proof.* The dynamic programming for fail-stop errors is exactly the same as the one shown in Section 3.2, up to the call to the function  $\mathbb{E}_{rec}^{(0)}(c_k, \ldots, c_2, c_1, c_{1'})$ , which is invoked after placing the last level-1 checkpoints. Now, in order to handle silent errors, we set:

$$\mathbb{E}_{rec}^{(0)}(c_k,\ldots,c_2,c_1,c_{1'}) = \mathbb{E}_{mem}(c_k,\ldots,c_1,c_{1'}) ,$$

where

$$\mathbb{E}_{mem}(c_k, \dots, c_1, m_2) = \min_{c_1 \le m_1 < m_2} \left\{ \mathbb{E}_{mem}(c_k, \dots, c_1, m_1) + \mathbb{E}_{verif}(c_k, \dots, c_1, m_1, m_2) \right\} + C^M$$

with  $m_2 = c_{1'}$  when first called from  $\mathbb{E}_{mem}(c_k, \ldots, c_1, m_2)$ , and

$$\mathbb{E}_{verif}(c_k, \dots, c_1, m_1, v_2) = \min_{m_1 \le v_1 < v_2} \left\{ \mathbb{E}_{verif}(c_k, \dots, c_1, m_1, v_1) + \mathbb{E}_{partial}(c_k, \dots, c_1, m_1, v_1, v_2, v_2) \right\} ,$$

with  $v_2 = m_2$  when first called from  $\mathbb{E}_{verif}(c_k, \ldots, c_1, m_1, v_2)$ . Overall,  $\mathbb{E}_{mem}(c_k, \ldots, c_1, m_2)$  and  $\mathbb{E}_{verif}(c_k, \ldots, c_1, m_1, v_2)$  remain the same as in Section 2.3, except for the fact that we now need to remember the position of the last checkpoint at each level, in case a fail-stop error occurs during the execution of tasks  $T_{v_1+1}$  to  $T_{v_2}$ . As for the initialization, we set  $\mathbb{E}_{mem}(c_k, \ldots, c_1, c_1) = 0$  and  $\mathbb{E}_{verif}(c_k, \ldots, c_1, m_1, m_1) = 0$ , which occur once when  $m_1 = c_1$  and  $v_1 = m_1$ , respectively. In both cases, there is no task to execute, and the cost of the checkpoint/verification has already been accounted for.

**Placing partial verifications.** Similarly, the function to place additional partial verifications becomes  $\mathbb{E}_{partial}(c_k, \ldots, c_1, m_1, v_1, p_1, v_2)$ , and the expected number of times the function  $\mathbb{E}_{comp}^-(c_k, \ldots, c_1, m_1, v_1, p_1, p_2, v_2)$  is executed must now account for both silent errors and failstop errors. Hence, we can write:

$$\mathbb{E}_{partial}(c_k, \dots, c_1, m_1, v_1, p_1, v_2) = \min_{p_1 < p_2 \le v_2} \left\{ \mathbb{E}_{comp}^-(c_k, \dots, c_1, m_1, v_1, p_1, p_2, v_2) \cdot e^{(\lambda_s + \Lambda)W_{[p_2, v_2]}} + \mathbb{E}_{partial}(c_k, \dots, c_1, m_1, v_1, p_2, v_2) \right\}.$$

**Computing**  $\mathbb{E}_{comp}^{-}(c_k, \ldots, c_1, m_1, v_1, p_1, p_2, v_2)$ . On the one hand, if a fail-stop error occurs with probability  $p_{[p_1,p_2]}^{f} = 1 - e^{-\Lambda \cdot W_{[p_1,p_2]}}$ , we can apply the same method as in Section 3. We recover from the nearest checkpoint depending on the error level, and we re-execute all the tasks up to  $\mathbb{E}_{rec}^{(1)}(c_k, \ldots, c_1)$ , then we call  $\mathbb{E}_{mem}(c_k, \ldots, c_1, m_1)$ , followed by a call to the function

 $<sup>^{1}</sup>$ By disk, we mean stable storage devices that can survive various sources of fail-stop errors, in opposition to memory, which we use to recover from silent errors.

 $\mathbb{E}_{verif}(c_k, \ldots, c_1, m_1, v_1)$  to account for the time needed to re-execute the tasks between the last memory checkpoint after  $T_{m_1}$  to the next guaranteed verification after  $T_{v_1}$ , and finally we are left with the remaining tasks between  $T_{v_1+1}$  and  $T_{p_1}$ , and we call  $\mathbb{E}_{comp}^-(c_k, \ldots, c_1, m_1, v_1, p_1, p_2, v_2)$ again. On the other hand, with probability  $(1 - p_{p_1, p_2}^f)$ , there is no fail-stop error. In that case, we execute all the tasks from  $T_{p_1+1}$  to the next verification after  $T_{p_2}$ , as was done in Section 2.3. Overall, we can write:

$$\begin{split} \mathbb{E}_{comp}^{-}(c_{k},\ldots,c_{1},m_{1},v_{1},p_{1},p_{2},v_{2}) &= \\ p_{]p_{1},p_{2}]}^{f} \left( T_{]p_{1},p_{2}]}^{\text{lost}} + \sum_{h=1}^{k} \frac{\lambda_{h}}{\Lambda} \left( R^{(h)} + \sum_{\ell=2}^{h} \mathbb{E}_{rec}^{(\ell-1)}(c_{k},\ldots,c_{\ell},c_{\ell-1}) \right) \\ &+ \mathbb{E}_{mem}(c_{k},\ldots,c_{1},m_{1}) + \mathbb{E}_{verif}(c_{k},\ldots,c_{1},m_{1},v_{1}) \\ &+ \mathbb{E}_{comp}^{-}(c_{k},\ldots,c_{1},m_{1},v_{1},p_{1},p_{2},v_{2}) \right) \\ &+ \left( 1 - p_{]p_{1},p_{2}]}^{f} \right) \left( W_{]p_{1},p_{2}]} + V + p_{]p_{1},p_{2}]}^{s} \left( \mathbb{E}_{verif}(c_{k},\ldots,c_{1},m_{1},v_{1}) \\ &+ \mathbb{E}_{comp}^{-}(c_{k},\ldots,c_{1},m_{1},v_{1},p_{1},p_{2},v_{2}) \\ &+ (1 - g)R^{M} + g\mathbb{E}_{right}(c_{k},\ldots,c_{1},m_{1},v_{1},p_{2},v_{2}) \right) \right). \end{split}$$

Simplifying the equation above and solving for  $\mathbb{E}_{comp}^{-}$ , we obtain:

$$\begin{split} \mathbb{E}_{comp}^{-}(c_{k},\ldots,c_{1},m_{1},v_{1},p_{1},p_{2},v_{2}) &= \\ &+ e^{\lambda_{s}W_{]p_{1},p_{2}]} \left( \frac{e^{\Lambda W_{]p_{1},p_{2}]}-1}{\Lambda} + V \right) \\ &+ e^{\lambda_{s}W_{]p_{1},p_{2}]} \left( e^{\Lambda W_{]p_{1},p_{2}]}-1 \right) \left( \sum_{h=1}^{k} \frac{\lambda_{h}}{\Lambda} \left( R^{(h)} + \sum_{\ell=2}^{h} \mathbb{E}_{rec}^{(\ell-1)}(c_{k},\ldots,c_{\ell},c_{\ell-1}) \right) \\ &+ \mathbb{E}_{mem}(c_{k},\ldots,c_{1},m_{1}) \right) \\ &+ \left( e^{(\lambda_{s}+\Lambda)W_{]p_{1},p_{2}]}}-1 \right) \mathbb{E}_{verif}(c_{k},\ldots,c_{1},m_{1},v_{1}) \\ &+ \left( e^{\lambda_{s}W_{]p_{1},p_{2}]}}-1 \right) \left( (1-g)R^{M} + g\mathbb{E}_{right}(c_{k},\ldots,c_{1},m_{1},v_{1},p_{2},v_{2}) \right). \end{split}$$

**Computing**  $\mathbb{E}_{right}(c_k, \ldots, c_1, m_1, v_1, p_1, v_2)$ . Remember that  $\mathbb{E}_{right}(c_k, \ldots, c_1, m_1, v_1, p_1, v_2)$  denotes the expected time lost executing the tasks  $T_{p_1+1}$  to  $T_{v_2}$ , assuming that there was a silent error in this interval. Equation (4) already accounts for the time lost in that case, but only when there is no fail-stop error. Similarly to  $\mathbb{E}_{comp}^-$  above, we consider fail-stop errors between  $T_{p_1+1}$  and  $T_{p_2}$ , because fail-stop errors between  $T_{p_2+1}$  and  $T_{v_2}$  will be accounted for in  $\mathbb{E}_{right}(c_k, \ldots, c_1, m_1, v_1, p_2, v_2)$ . Note that even if we know that there is a silent error in the interval, we may need to recover from a fail-stop error if it strikes before the silent error is detected. Altogether, we have:

$$\begin{aligned} \mathbb{E}_{right}(c_k, \dots, c_1, m_1, v_1, p_1, v_2) &= \\ p_{]p_1, p_2]}^f \left( T_{]p_1, p_2]}^{\text{lost}} + \sum_{h=1}^k \frac{\lambda_h}{\Lambda} \left( R^{(h)} + \sum_{\ell=2}^h \mathbb{E}_{rec}^{(\ell-1)}(c_k, \dots, c_\ell, c_{\ell-1}) \right) + \mathbb{E}_{mem}(c_k, \dots, c_1, m_1) \right) \\ &+ \left( 1 - p_{]p_1, p_2]}^f \right) \left( W_{]p_1, p_2]} + V + (1 - g) R^M + g \mathbb{E}_{right}(c_k, \dots, c_1, m_1, v_1, p_2, v_2) \right). \end{aligned}$$

RR n° 8952

Finally, simplifying the equation above, we obtain:

$$\begin{split} \mathbb{E}_{right}(c_k, \dots, c_1, m_1, v_1, p_1, v_2) &= \\ \left(1 - e^{-\Lambda W_{[p_1, p_2]}}\right) \left(\frac{1}{\Lambda} + \sum_{h=1}^k \frac{\lambda_h}{\Lambda} \left(R^{(h)} + \sum_{\ell=2}^h \mathbb{E}_{rec}^{(\ell-1)}(c_k, \dots, c_\ell, c_{\ell-1})\right) + \mathbb{E}_{mem}(c_k, \dots, c_1, m_1)\right) \\ &+ e^{-\Lambda W_{[p_1, p_2]}} \left(V + (1 - g)R^M + g\mathbb{E}_{right}(c_k, \dots, c_1, m_1, v_1, p_2, v_2)\right). \end{split}$$

The initialization remains  $\mathbb{E}_{right}(c_k, \ldots, c_1, m_1, v_1, v_2, v_2) = R^M$ .

**Complexity.** The complexity is dominated by the computation of the dynamic programming table  $\mathbb{E}_{partial}(c_k, \ldots, c_1, m_1, v_1, p_1, v_2)$ , which contains  $O(n^{k+4})$  entries, and each entry depends on at most n other entries that are already computed. Therefore, the complexity of the dynamic programming algorithm to handle both fail-stop and silent errors is  $O(n^{k+5})$ .

We point out that, in practical systems, the number of checkpointing levels k is generally quite small and rarely exceeds 3 or 4 [34, 6], while linear application workflows rarely exceed a few tens of tasks. Hence, our algorithm can be efficiently applied to these practical scenarios in reasonable time and space.

## 5 Performance evaluation

In this section, we conduct a set of simulations to assess the relative efficiency of our approach under practical scenarios. We instantiate the performance model with two different sets of realistic parameters obtained from the literature. The simulation code is publicly available at http://graal.ens-lyon.fr/~yrobert/chainmultilevel.zip for interested readers to experiment with their own parameters.

**Simulation setup.** We make several assumptions on the input parameters. First, the checkpoint and recovery costs both depend on size of the the task output file, and the final cost is mostly determined by the available bandwidth at each level. As such, we make the assumption that the recovery cost for a given level is equivalent to the corresponding checkpointing cost, i.e.,  $R^{(i)} = C^{(i)}$  for  $1 \le i \le k$ . This is a common assumption [34, 38, 22], even though in practice the recovery cost can be expected to be smaller than the checkpoint cost [22, 23].

Then, we assume that, similarly, a guaranteed verification must check all the data in memory, making its cost in the same order as that of a memory checkpoint, i.e.,  $V^* = C^M$ . Furthermore, we assume partial verifications similar to those proposed in [4, 5, 12], with very low costs while offering good recalls. In the following, we set  $V = V^*/100$  and r = 0.8. The total computational weight is set to be W = 25000 seconds (or W = 3600s in some simulations), and it is distributed among up to n = 50 tasks in three different patterns shown as follows.

(1) Uniform: all tasks share the same weight W/n, as in matrix multiplication or in some iterative stencil kernels.

(2) Decrease: task  $T_i$  has weight  $\alpha(n+1-i)^2$ , where  $\alpha \approx 3W/n^3$ ; this quadratically decreasing function resembles some dense matrix solvers, e.g., by using LU or QR factorization.

(3) *HighLow*: a set of tasks with large weight is followed by a set of tasks with small weight. In the simulations, we set 10% of the tasks to be large and let them contain 60% of the total computational weight.

We point out that all these choices are somewhat arbitrary and can easily be modified in the evaluations; however we believe they represent reasonable values for current and next-generation HPC applications. We first investigate the impact of using guaranteed and partial verifications in Section 5.1, by focusing on a platform with a single level of checkpoints for fail-stop errors. Then, we study the impact of multi-level checkpointing in Section 5.2.

#### 5.1 Focus on two-level checkpointing

In this section, we perform a set of experiments based on the characteristics of four platforms taken from the literature. We start by analyzing the combined algorithm, but in a somewhat simplified context, with only one level of checkpoint to deal with fail-stop errors (i.e., k = 1). We compare three algorithms: (i) a single-level algorithm  $A_{DV^*}$  with only disk checkpoints to handle both fail-stop and silent errors (with additional guaranteed verifications); (ii) a two-level algorithm  $A_{DMV^*}$  with additional memory checkpoints for silent errors; and (iii) the combined algorithm  $A_{DMV^*}$  using additional partial verifications. The optimal positions of verifications can be easily derived for  $A_{DV^*}$  using a simplification of the proposed dynamic programming algorithm in Section 4, with k = 1 level of fail-stop errors and no additional memory checkpoints.

**Platform settings.** Table 1 presents the four platforms used in the simulations and their main parameters. These platforms have been used to evaluate the Scalable Checkpoint/Restart (SCR) library by Moody et al. [34], who provide accurate measurements for  $\lambda_f$ ,  $\lambda_s$ ,  $C^{(1)}$  and  $C^M$  using real applications. Note that in this configuration,  $C^{(1)}$  denotes the cost of checkpointing to disk, and is referred to as a disk checkpoint below, as opposed to the memory checkpoint, which is done in RAM. There is an exception with the Coastal platform, on which SSD technology is used for memory checkpointing; this provides more data space, at the cost of higher checkpointing costs. In addition, note that the Hera platform has the worst error rates, with a platform MTBF of 12.2 days for fail-stop errors and 3.4 days for silent errors. In comparison, and despite its higher number of nodes, the Coastal platform features a platform MTBF of 28.8 days for fail-stop errors and 5.8 days for silent errors.

Set	From	Platform	#Nodes	$\lambda_{f}$	$\lambda_s$	$C^{(1)}$	$C^M$
		Hera	256	9.46e-7	3.38e-6	300s	15.4s
(A)	Moody	Atlas	512	5.19e-7	7.78e-6	439s	9.1s
(11)	et al. [34]	Coastal	1024	$4.02\mathrm{e}\text{-}7$	2.01e-6	1051s	4.5s
		Coastal SSD	1024	$4.02\mathrm{e}\text{-}7$	2.01e-6	2500s	180.0s

Table 1: Set of parameters (A) used as input for simulations.

Impact of the number of tasks. The first column of Figure 6 presents, for each platform, the normalized makespan with respect to the error-free execution time for different numbers of tasks with the *Uniform* pattern. Note that varying the number of tasks has an impact on both the size of the tasks and the maximum number of checkpoints and verifications that the scheduling algorithm can place. When the number of tasks is small (e.g., less than 5), the probability of having an error during the execution (either a fail-stop or a silent) increases quickly (more than 10% on Hera) for a single task. As a result, the application experiences more recoveries and re-executions with larger tasks, which increases the execution overhead. However, when the number of tasks is large enough, the size of the tasks becomes small and the probability of having an error during the execution of one task drops significantly, reducing the recovery and re-execution costs at the same time.

Single-level algorithm  $A_{DV^*}$ . The second column of Figure 6 shows the numbers of disk checkpoints (with associated memory checkpoints) and guaranteed verifications used by the  $A_{DV^*}$  algorithm on the four platforms and for different numbers of tasks. We observe that a large number of guaranteed verifications is placed by the algorithm while the number of checkpoints remains relatively small (i.e., less than 5 for all the platforms). This is because checkpoints are costly, and verifications help reduce the amount of time lost due to silent errors. Since verifications are cheaper, the algorithm tends to place as many of them as possible, except when their relative costs also become high (e.g., on Coastal SSD).

**Two-level algorithm**  $A_{DMV^*}$ . The third column of Figure 6 presents the numbers of disk checkpoints, memory checkpoints and guaranteed verifications used by the  $A_{DMV^*}$  algorithm on

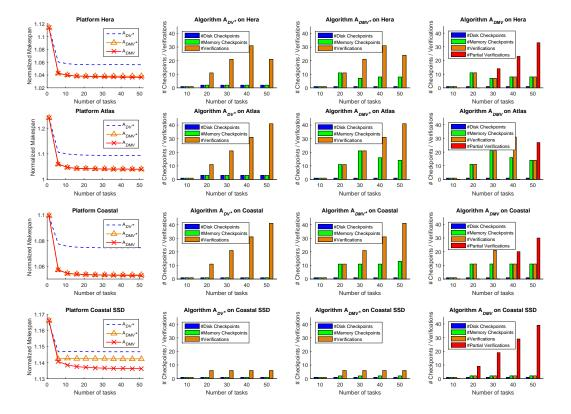


Figure 6: Performance of the three algorithms on each platform with the *Uniform* pattern. Each row corresponds to one platform.

the four platforms and for different numbers of tasks. We observe that the number of guaranteed verifications remains similar to that placed by the  $A_{DV^*}$  algorithm. However, the two-level algorithm uses additional memory checkpoints, which drastically reduces the amount of time lost in re-execution when a silent error is detected. In particular, we observe that the algorithm  $A_{DMV^*}$  always leads to a better makespan compared to the single-level algorithm  $A_{DV^*}$ , with an improvement of 2% on Hera and 5% on Atlas, as shown in the first column of Figure 6. This demonstrates the usefulness of the multi-level checkpointing approach.

**Combined algorithm**  $\mathbf{A}_{DMV}$ . The last column of Figure 6 presents the numbers of disk checkpoints, memory checkpoints, guaranteed verifications and additional partial verifications used by the  $\mathbf{A}_{DMV}$  algorithm on the four platforms and for different numbers of tasks. Although partial verifications are always more cost-effective than guaranteed ones, due to the imperfect recall, they are only useful if one can use a lot of them, which is only possible when the number of tasks is large enough. Therefore, the algorithm only starts to use partial verifications when the number of tasks is greater than 30 on Hera, 40 on Coastal and 50 on Atlas, where silent error rate is the highest among the four platforms. In our setting, adding partial verifications has a limited impact on the makespan, with the exception of the Coastal SSD platform, where the cost of checkpoints and verifications are much higher than on the other platforms. Partial verifications, being 100 times cheaper than guaranteed verifications, remain the only affordable resilience tool on this platform. In this case, we observe an improved makespan (around 1% with 50 tasks) compared to the  $A_{DMV*}$  algorithm, as shown in the first column of Figure 6.

Platform I	Hera with A <sub>DMV</sub> and n=50	Platform Atlas with $A_{DMV}$ and n=50					
Disk ckpts Memory ckpts Guaranteed verifs		Disk ckpts Memory ckpts Guaranteed verifs					
Partial verifs		Partial verifs	****				
Platform Co	pastal with A <sub>DMV</sub> and n=50	Platform Coas	stal SSD with A <sub>DMV</sub> and n=50				
Disk ckpts	II	Disk ckpts	FI				
Memory ckpts	┠╍╍╉╍╍╉╍╉╍╉╍╉╍╉╍╉╍╉╍╉╍╉╍┫	Memory ckpts					
Guaranteed verifs	┠┉╂┉╂╍╂╍╂╍╂╍╂╍╂╍╂╍╂╍╂╍┨	Guaranteed verifs	F				
Partial verifs		Partial verifs					

Figure 7: Distribution of disk checkpoints, memory checkpoints and verifications for the  $A_{DMV}$  algorithm on each platform with the *Uniform* pattern.

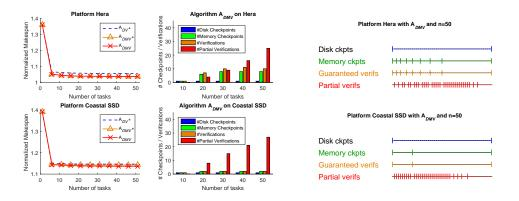


Figure 8: Performance of the three algorithms, and distribution of disk checkpoints, memory checkpoints and verifications (for the  $A_{DMV}$  algorithm) on platforms Hera and Coastal SSD with the *Decrease* pattern.

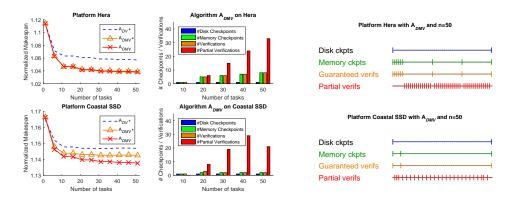


Figure 9: Performance of the three algorithms, and distribution of disk checkpoints, memory checkpoints and verifications (for the  $A_{DMV}$  algorithm) on platforms Hera and Coastal SSD with the *HighLow* pattern.

**Distribution of checkpoints and verifications.** Figure 7 shows the positions of the disk checkpoints, memory checkpoints, verifications and partial verifications obtained by running the  $A_{DMV}$  algorithm on each of the four platforms and for 50 tasks with the uniform distribution. For all platforms, the algorithm does not perform any additional disk checkpoints. These being costly, the algorithm rather uses more memory checkpoints and verifications. On most platforms, the optimal solution is a combination of equi-spaced memory checkpoints and guaranteed verifications, with additional partial verifications in-between. However, on the Coastal SSD platform, the cost of checkpoints and verifications is substantially higher, which leads the algorithm to choose partial verifications rather than guaranteed ones.

**Decrease** pattern. In the following, we focus on the platforms Hera and Coastal SSD, which represent both extremes in terms of size (number of nodes) and hardware used for memory checkpointing (RAM and SSD, respectively). The first column of Figure 8 presents the performance of the three algorithms for different numbers of tasks and for the *Decrease* pattern. The second column shows the numbers of disk checkpoints, memory checkpoints, guaranteed and partial verifications given by the  $A_{DMV}$  algorithm. The third column is a visual representation of the corresponding solution obtained for 50 tasks and with the same configuration. We observe that the makespan obtained is very similar for all three algorithms (with a slight advantage for  $A_{DMV}$ ). Since the large tasks at the beginning of the chain are more likely to fail, they will be checkpointed more often, as opposed to the small tasks at the end, which the algorithm does not even consider worth verifying.

*HighLow* pattern. Once again, we focus on platforms Hera and Coastal SSD. Similarly to Figure 8, Figure 9 assesses the impact of the *HighLow* pattern on the performance of the three algorithms as well as on the numbers and the positions of checkpoints and verifications. Recall that we set the first 10% of the tasks to contain 60% of the total computational weight, while the rest of the tasks contain the remaining 40%. With 50 tasks and a total computational weight of 25000s, the first 5 tasks have a weight of 3000s each, while the remaining tasks have a weight of around 222s each. Under this configuration, an error occurring during the execution of a large task would cost  $T^{\text{lost}} \approx 1500s$  time loss on average for fail-stop errors (see Equation (7)) and 3000s for silent errors, plus an additional 3000s time loss for each preceding task that has not been checkpointed. With the MTBF on Hera, a large task will fail with probability 1.3%, as opposed to the probability of 0.096% for small tasks. As a result, the disk checkpoint, which takes 300s, turns out to be still too expensive, but the memory checkpoint, which takes only 15.4s on Hera, becomes mandatory: on average an error will occur way before the total accumulated cost of our preventive memory checkpoint is still quite expensive, so that only one of the first 5 tasks is marked

Set	From	Level	3	2	1	Memory
(B)	Balaprakash	C (s)	150	50	30	10
	et al. [2]	$\lambda$ (Hz)	1.39e-6	6.94e-6	1.39e-5	2.78e-5

Table 2: Set of parameters (B) used as input for simulations.

for verification and memory checkpointing. On both platforms, since the rest of the tasks are small, the solution is similar to the one we observed for the *Uniform* pattern, except that memory checkpoints and verifications are less frequent.

**Summary of results.** Overall, we observe that the combined use of disk checkpoints and memory checkpoints allows us to decrease the makespan, for the three task patterns and the four platforms. The use of partial verifications further decreases the makespan, especially on the Coastal SSD platform where the checkpointing costs are high. To give some numbers, our approach saves 2% of execution time on Hera and 5% on Atlas. These percentages may seem small, but they correspond to saving half an hour a day on Hera, and more than one hour a day on Atlas, with little further overhead.

#### 5.2 Focus on multi-level checkpointing

In this section, we perform additional experiments using a set of parameters that features k = 3 levels of disk checkpoints, as opposed to only one in the previous section, and therefore, we now focus on evaluating the impact of using multiple checkpointing levels to deal with fail-stop errors.

Again, we compare three algorithms: (i) a multi-level algorithm  $A_{V^*}$  with up to k = 3 levels of disk checkpoints to handle both fail-stop and silent errors (and additional guaranteed verifications); (ii) a multi-level algorithm  $A_{MV^*}$  with additional memory checkpoints for silent errors; and (iii) the combined algorithm  $A_{MV}$  that also uses additional partial verifications. Note that  $A_{MV}$  is therefore the combined algorithm described in Section 4, while the other two algorithms are simplifications of this most sophisticated algorithm.

**Platform settings.** Table 2 presents the checkpointing costs and the associated error rates for this set of parameters, which are obtained from real measurements on the BG/Q platform Mira running LAMMPS application at ANL by Balaprakash et al. [2]. Multi-level checkpointing was provided by the FTI library [6], which offers four checkpoint levels: Local checkpoint (Memory); Local checkpoint + Partner-copy; Local checkpoint + Reed-Solomon coding; and PFS-based checkpoint. The error rate corresponds to a default failure rate commonly used for petascale HPC applications [6, 34, 22].

**Impact of checkpointing level selection with small tasks.** First, we observe that, with multiple levels of checkpoints, there is no obligation to use all available levels. For instance with k = 3 levels, one may choose among four possible subsets of levels:  $\{3\}, \{1,3\}, \{2,3\}, \text{ and } \{1,2,3\}$ . Of course, we still have to account for all error types, which means that we need to adjust the error rates from the level selection as follows:

- {3}: use  $\{\lambda_3 \leftarrow \lambda_1 + \lambda_2 + \lambda_3\};$
- $\{1, 3\}$ : use  $\{\lambda_1\}$  and  $\{\lambda_3 \leftarrow \lambda_2 + \lambda_3\}$ ;
- $\{2, 3\}$ : use  $\{\lambda_2 \leftarrow \lambda_1 + \lambda_2\}$  and  $\{\lambda_3\}$ ;
- $\{1, 2, 3\}$ : use  $\{\lambda_1\}, \{\lambda_2\}$  and  $\{\lambda_3\}$ .

Figure 10 presents the normalized makespan with respect to the error-free execution time obtained using the  $A_{V^*}$  algorithm (a) and  $A_{MV}$  algorithm (b), with up to 20 tasks under the *Uniform* pattern with total work W = 3600s. First, we observe that different level selections yield different overheads, but overall, using more levels does not always improve performance. In particular, we can see that in a simple setting without additional memory checkpoints or partial verifications to deal with silent errors, the best solution is to use the  $\{1,3\}$  level selection, which achieves an overhead of just over 13%. In comparison, using only level-3 checkpoints yields an overhead of just over 16%, while using all levels  $\{1, 2, 3\}$  yields slightly less than 15%. Then, when

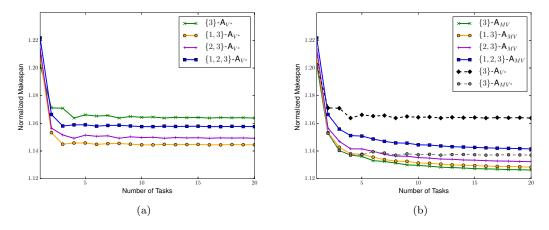


Figure 10: Performance obtained by using the optimal solution to the MULTILEVEL-SILENT problem for settings (B), using the  $A_{V^*}$  algorithm (a) and the  $A_{MV}$  algorithm (b), under the Uniform pattern with total work W = 3600s.

allowing additional memory checkpoints and partial verifications with the  $A_{MV}$  algorithm, we can see that the {1,3} level selection does no longer achieve the best results. Instead, it appears that using only level-3 checkpoints, i.e., replacing level-1 checkpoints by cheaper memory checkpoints, yields a slightly better overhead of 13%. Note that, overall, we were able to improve the basic {3}- $A_{V^*}$  algorithm (with only level-3 checkpoints and guaranteed verifications) by almost 3.5%.

Impact of checkpoint level selection with large tasks. Similarly to Figure 10, Figure 11 presents the normalized makespan with respect to the error-free execution time obtained using the  $A_{V^*}$  algorithm (a) and  $A_{MV}$  algorithm (b), with up to 20 tasks under the Uniform pattern with total work W = 25000s. Note that tasks are now significantly larger than before, and we observe that the level selection  $\{2,3\}$  beats all other possible combinations by achieving an overhead of 13% with the  $A_{V^*}$  algorithm (Figure 11a), which can be further improved by another 0.5% when using additional memory checkpoints with 20 tasks (Figure 11b). However, since larger tasks require more checkpoints, but offer limited opportunities to achieve that goal, the algorithms tend to favor additional levels of verified checkpoints, instead of single memory checkpoints, which will be lost when a fail-stop error strikes, or single verifications (either guaranteed or partial). This is why the  $A_{MV^*}$  algorithm becomes only slightly better with 20 tasks, and that the  $A_{MV}$  algorithm is not helpful in this context. Note that, overall, we were able to improve the basic  $\{3\}$ - $A_{V^*}$  algorithm by almost 3%.

**Results for other patterns.** Results for the *Decrease* and *HighLow* patterns for the combined problem are presented in Figures 12 and 13, respectively. As in the previous cases, we succeed to improve performance by combining the use of multi-level checkpointing and memory checkpoints (with verifications) for silent errors, especially when tasks are small (with total work W = 3600s). Note that Figure 13 shows a drastic drop in overhead between task 10 and 11. Indeed, with 10 or fewer tasks, the *HighLow* distribution consists of one big task, which has size 2160s when W = 3600s and 15000s when W = 25000s. As a result, the probability of encountering an error (either fail-stop or silent) during the execution of the first task reaches 0.1 when W = 3600s and 0.5 when W = 25000s, suggesting that task size plays an important role in the overhead. In comparison, with 11 or more tasks, and according to the *HighLow* distribution, we now have two big tasks instead of one. Therefore, the probability decreases to 0.05 when W = 3600s and just under 1/3 when W = 25000s.

**Summary of results.** Overall, the simulation results have shown that the combined approach described in Section 4 to deal with both silent errors and multi-level fail-stop errors indeed leads to

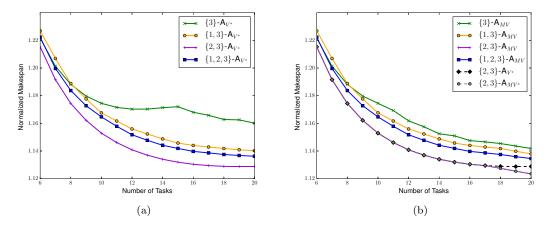


Figure 11: Performance obtained by using the optimal solution to the MULTILEVEL-SILENT problem for settings (B), using the  $A_{V^*}$  algorithm (a) and the  $A_{MV}$  algorithm (b), under the Uniform pattern with total work W = 25000s.

improved performance. In particular, when tasks are small enough, both approaches help equally to reduce the overhead. However, with fewer tasks and hence less freedom to checkpoint and verify, additional checkpoint levels seem to be favored over additional memory checkpoints or verifications. Furthermore, we have shown that the best checkpoint level selection does not always include all the levels. Finally, we observe that the implemented dynamic programming algorithms typically execute within just a few seconds and occupy up to 15GB of RAM for n = 20 tasks.

## 6 Related work

In this section, we discuss related work on fail-stop errors and silent errors, and finally outline specific results for linear workflows.

#### 6.1 Fail-stop errors

The de-facto general-purpose error recovery technique in high performance computing is checkpoint and rollback recovery [19, 25]. For a divisible load application where checkpoints can be inserted at any point in execution for a nominal cost C, there exist well-known formulas due to Young [44] and Daly [21] to determine the optimal checkpointing period. For an application composed of a linear chain of tasks, as in this paper, the problem of finding the optimal checkpointing strategy, i.e., of determining which tasks to checkpoint, in order to minimize the expected execution time, has been solved by Toueg and Babaoglu [42].

However, single-level checkpointing schemes suffer from the intrinsic limitation that the cost of checkpointing/recovery grows with failure probability, and becomes unsustainable at large scale [26, 13] (even with diskless or incremental checkpointing [37]). To reduce the I/O overhead, various two-level checkpointing protocols have been studied. Vaidya [43] proposed a two-level recovery scheme that tolerates a single node failure using a local checkpoint stored on a partner node. If more than one failure occurs during any local checkpointing interval, the scheme resorts to the global checkpoint. Silva and Silva [41] advocated a similar scheme by using memory to store local checkpoints, which is protected by XOR encoding. Di et al. [23] analyzed a two-level computational pattern, and proved equal-length segments in the optimal solution. They also provided mathematical equations that can be solved numerically to compute the optimal pattern length and number of segments. Benoit et al. [8] relied on disk checkpoints to cope with fail-stop failures and used memory checkpoints coupled with error detectors to handle silent data corruptions. They

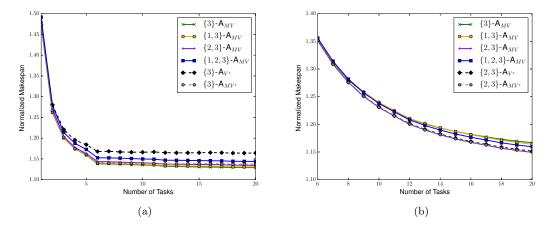


Figure 12: Performance obtained by using the optimal solution to the MULTILEVEL-SILENT problem for settings (B), using the  $A_{V^*}$  algorithm under the *Decrease* pattern with total work W = 3600s (a) and W = 25000s (b).

derived first-order approximation formulas for the optimal pattern length as well as the number of memory checkpoints between two disk checkpoints.

Some authors have also generalized two-level checkpointing to account for an arbitrary number of levels. Moody et al. [34] implemented this approach in a three-level Scalable Checkpoint/Restart (SCR) library. They relied on a rather complex Markov model to recursively compute the efficiency of the scheme. Bautista-Gomez et al. [6] designed a four-level checkpointing library, called Fault Tolerance Interface (FTI), in which partner-copy and Reed-Solomon encoding are employed as two intermediate levels between local and global disks. Based on FTI, Di et al. [22] proposed an iterative method to compute the optimal checkpointing interval for each level with prior knowledge of the application's total execution time. Hakkarinen and Chen [28] considered multi-level diskless checkpointing for tolerating simultaneous failures of multiple processors. Balaprakash et al. [2] studied the trade-off between performance and energy for general multi-level checkpointing schemes.

#### 6.2 Silent errors

Most traditional approaches maintain a single checkpoint. If the checkpoint file includes errors, the application faces an irrecoverable failure and must restart from scratch. This is because error detection latency is ignored in traditional rollback and recovery schemes, which assume instantaneous error detection (therefore mainly targeting fail-stop failures) and are unable to accommodate silent errors. We focus in this section on related work about silent errors. A comprehensive list of techniques and references is provided by Lu, Zheng and Chien [32].

Considerable efforts have been directed at error-checking to reveal silent errors. Error detection is usually very costly. Hardware mechanisms, such as ECC memory, can detect and even correct a fraction of errors, but in practice they are complemented with software techniques. The simplest technique is triple modular redundancy and voting [33], which induces a highly costly verification. For high-performance scientific applications, process replication (each process is equipped with a replica, and messages are quadruplicated) is proposed in the RedMPI library [27]. Elliot et al. [24] combine partial redundancy and checkpointing, and confirm the benefit of dual and triple redundancy. The drawback is that twice the number of processing resources is required (for dual redundancy). An approach based on checkpointing and replication is proposed in [35], in order to detect and enable fast recovery of applications from both silent errors and hard errors.

Application-specific information can be very useful to enable ad-hoc solutions, which dramati-

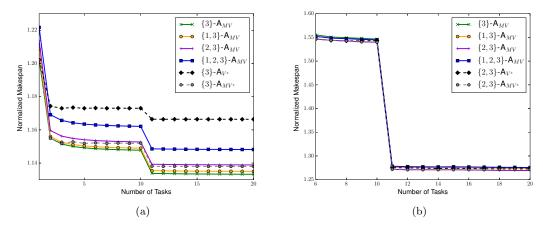


Figure 13: Performance obtained by using the optimal solution to the MULTILEVEL-SILENT problem for settings (B), using the  $A_{V^*}$  algorithm under the *HighLow* pattern with total work W = 3600s (a) and W = 25000s (b).

cally decrease the cost of detection. Many techniques have been advocated. They include memory scrubbing [31] and ABFT techniques [30, 14, 40], such as coding for the sparse-matrix vector multiplication kernel [40], and coupling a higher-order with a lower-order scheme for PDEs [11]. These methods can only detect an error but do not correct it. Self-stabilizing corrections after error detection in the conjugate gradient method are investigated by Sao and Vuduc [39]. Heroux and Hoemmen [29] design a fault-tolerant GMRES capable of converging despite silent errors. Bronevetsky and de Supinski [15] provide a comparative study of detection costs for iterative methods.

Recently, detectors based on data analytics have been proposed to serve as partial verifications [12, 4, 5]. These detectors use interpolation techniques, such as time series prediction and spatial multivariate interpolation, on scientific dataset to offer large error coverage for a negligible overhead. Although not perfect, their accuracy-to-cost ratios tend to be very high, which makes them interesting alternatives at large scale. For divisible load applications, periodic patterns with partial and guaranteed verifications are studied in [8]. We point out that the approach described in this paper is agnostic of the underlying error-detection technique and takes the cost of verification as an input parameter to the model.

#### 6.3 Linear workflows

In this section, we focus on work related to linear workflows. The main difference with divisible load applications is that one can insert resilience mechanisms only at the end of the execution of a task. We may well have a limited number of tasks, which prevents the use of any periodic strategy à la Young/Daly [44, 21]. Instead, the optimal solution for any linear task graph is typically obtained with dynamic programming algorithms.

As already mentioned, Toueg and Babaoglu [42] have dealt with single-level checkpointing for fail-stop errors. Their work has been extended in [7] to deal with silent errors in addition to failstop errors. The approach in [7] uses only guaranteed verifications and one-level of checkpointing. It has been further extended in [9] (the preliminary version of this paper) to include partial verifications in addition to guaranteed verification, and in-memory checkpointing in addition to disk checkpointing.

This work provides the last step and shows how to add multi-level disk checkpointing protocols. We now deal with k disk checkpoint levels (where k is arbitrary), one memory checkpoint level, and partial and guaranteed verifications. As a result, we combine the most efficient techniques for

fail-stop and silent errors within a unified framework.

# 7 Conclusion

In this paper, we focused on HPC applications whose dependency graph forms a linear chain, and we proposed two important extensions to single-level checkpointing, allowing us to cope with both multi-level fail-stop errors and silent data corruptions, on large-scale platforms. Although numerous studies have dealt with either error source, few studies have dealt with both, while it is mandatory to address both sources simultaneously at scale. We have combined the multi-level disk checkpointing technique with in-memory checkpoints and verification mechanisms (partial or guaranteed), and we have designed a sophisticated multi-level dynamic programming algorithm that computes the optimal solution for a linear application workflow in polynomial time.

Simulations based on realistic parameters on several platforms show consistent results, and confirm the benefit of the combined approach. Improvement can be seen both by using additional guaranteed and/or partial verifications for silent errors, and by selecting several levels of checkpoints, between those offered by the platform, to handle different types of fail-stop errors. While the most general algorithm has a high complexity of  $O(n^{k+5})$ , where n is the number of tasks and k is the number of checkpointing levels, it executes within a few seconds for n = 20 tasks and k = 3 levels, and therefore can be readily used for real-life linear workflows whose sizes rarely exceed tens of tasks.

One interesting future direction is to assess the usefulness of this approach on general application workflows. The problem gets much more challenging, even in the simplified scenario where each task requires the entire platform to execute. In fact, in this simplified scenario, it is already NP-hard to decide which task to checkpoint in a simple join graph (n - 1 source tasks and a common sink task), with only fail-stop errors striking (hence a single level of checkpoint and no verification at all) [1]. Still, heuristics are urgently needed to address the same problem as in this paper, with several error sources, several checkpoint types, and two verification mechanisms, if we are to deploy general HPC workflows efficiently at scale.

## Acknowledgments

This research was funded in part by the European project SCoRPiO, by the LABEX MILYON (ANR-10-LABX-0070) of Université de Lyon, within the program "Investissements d'Avenir" (ANR-11-IDEX-0007) operated by the French National Research Agency (ANR), and by the PIA ELCI project. Yves Robert is with Institut Universitaire de France.

#### References

- G. Aupy, A. Benoit, H. Casanova, and Y. Robert. Scheduling computational workflows on failure-prone platforms. In 17th Workshop on Advances in Parallel and Distributed Computational Models APDCM 2015, 2015.
- [2] P. Balaprakash, L. A. B. Gomez, M.-S. Bouguerra, S. M. Wild, F. Cappello, and P. D. Hovland. Analysis of the tradeoffs between energy and run time for multilevel checkpointing. In *Proc. PMBS*'14, 2014.
- [3] L. Bautista-Gomez, A. Benoit, A. Cavelan, S. K. Raina, Y. Robert, and H. Sun. Which verification for soft error detection? In *Proc. HiPC*, 2015. Full version available as INRIA RR-8741.
- [4] L. Bautista Gomez and F. Cappello. Detecting silent data corruption through data dynamic monitoring for scientific applications. SIGPLAN Notices, 49(8):381–382, 2014.

- [5] L. Bautista Gomez and F. Cappello. Detecting and correcting data corruption in stencil applications through multivariate interpolation. In Proc.1st Int. Workshop on Fault Tolerant Systems (FTS), 2015.
- [6] L. Bautista-Gomez, S. Tsuboi, D. Komatitsch, F. Cappello, N. Maruyama, and S. Matsuoka. FTI: High performance fault tolerance interface for hybrid systems. In Proc. SC'11, 2011.
- [7] A. Benoit, A. Cavelan, Y. Robert, and H. Sun. Assessing general-purpose algorithms to cope with fail-stop and silent errors. *ACM Trans. Parallel Computing*, 3(2), 2016.
- [8] A. Benoit, A. Cavelan, Y. Robert, and H. Sun. Optimal resilience patterns to cope with failstop and silent errors. In *Proc. IPDPS'16*, 2016. Full version available as INRIA RR-8786.
- [9] A. Benoit, A. Cavelan, Y. Robert, and H. Sun. Two-level checkpointing and partial verifications for linear task graphs. In PDSEC'2016, the 17th Workshop on Parallel and Distributed Scientific and Engineering Computing. IEEE Computer Society Press, 2016.
- [10] A. Benoit, Y. Robert, and S. K. Raina. Efficient checkpoint/verification patterns. Int. J. High Performance Computing Applications, 2015.
- [11] A. R. Benson, S. Schmit, and R. Schreiber. Silent error detection in numerical time-stepping schemes. *Int. J. High Performance Computing Applications*, 2014.
- [12] E. Berrocal, L. Bautista-Gomez, S. Di, Z. Lan, and F. Cappello. Lightweight silent data corruption detection based on runtime data analysis for HPC applications. In *Proc. HPDC*, 2015.
- [13] G. Bosilca, A. Bouteiller, E. Brunet, F. Cappello, J. Dongarra, A. Guermouche, T. Herault, Y. Robert, F. Vivien, and D. Zaidouni. Unified model for assessing checkpointing protocols at extreme-scale. *Concurrency and Computation: Practice and Experience*, 2013.
- [14] G. Bosilca, R. Delmas, J. Dongarra, and J. Langou. Algorithm-based fault tolerance applied to high performance computing. J. Parallel Distrib. Comput., 69(4):410–416, 2009.
- [15] G. Bronevetsky and B. de Supinski. Soft error vulnerability of iterative linear algebra methods. In *Proceedings of the International Conference on Supercomputing (ICS)*, pages 155–164, 2008.
- [16] F. Cappello, A. Geist, B. Gropp, L. Kale, B. Kramer, and M. Snir. Toward Exascale Resilience. Int. Journal of High Performance Computing Applications, 23(4):374–388, 2009.
- [17] F. Cappello, A. Geist, W. Gropp, S. Kale, B. Kramer, and M. Snir. Toward exascale resilience: 2014 update. Supercomputing frontiers and innovations, 1(1), 2014.
- [18] A. Cavelan, S. K. Raina, Y. Robert, and H. Sun. Assessing the impact of partial verifications against silent data corruptions. In Proc. ICPP, 2015.
- [19] K. M. Chandy and L. Lamport. Distributed snapshots: Determining global states of distributed systems. ACM Transactions on Computer Systems, 3(1):63–75, 1985.
- [20] Z. Chen. Online-ABFT: An online algorithm based fault tolerance scheme for soft error detection in iterative methods. In Proc. PPoPP, pages 167–176, 2013.
- [21] J. T. Daly. A higher order estimate of the optimum checkpoint interval for restart dumps. Future Generation Comp. Syst., 22(3):303–312, 2006.
- [22] S. Di, M. S. Bouguerra, L. Bautista-Gomez, and F. Cappello. Optimization of multi-level checkpoint model for large scale HPC applications. In *Proc. IPDPS*'14, 2014.
- [23] S. Di, Y. Robert, F. Vivien, and F. Cappello. Toward an optimal online checkpoint solution under a two-level HPC checkpoint model. *IEEE Trans. Parallel & Distributed Systems*, 2016, preprint available on the IEEE digital library.

- [24] J. Elliott, K. Kharbas, D. Fiala, F. Mueller, K. Ferreira, and C. Engelmann. Combining partial redundancy and checkpointing for HPC. In *Proceedings of the IEEE International Conference on Distributed Computing Systems (ICDCS)*, pages 615–626, 2012.
- [25] E. N. M. Elnozahy, L. Alvisi, Y.-M. Wang, and D. B. Johnson. A survey of rollback-recovery protocols in message-passing systems. ACM Computing Survey, 34:375–408, 2002.
- [26] K. Ferreira, J. Stearley, J. H. I. Laros, R. Oldfield, K. Pedretti, R. Brightwell, R. Riesen, P. G. Bridges, and D. Arnold. Evaluating the Viability of Process Replication Reliability for Exascale Systems. In *Proceedings of 2011 International Conference for High Performance Computing, Networking, Storage and Analysis*, pages 44:1–44:12, 2011.
- [27] D. Fiala, F. Mueller, C. Engelmann, R. Riesen, K. Ferreira, and R. Brightwell. Detection and correction of silent data corruption for large-scale high-performance computing. In *Proc.* SC'12, page 78, 2012.
- [28] D. Hakkarinen and Z. Chen. Multilevel diskless checkpointing. IEEE Transactions on Computers, 62(4):772–783, 2013.
- [29] M. Heroux and M. Hoemmen. Fault-tolerant iterative methods via selective reliability. Research report SAND2011-3915 C, Sandia National Laboratories, 2011.
- [30] K.-H. Huang and J. A. Abraham. Algorithm-based fault tolerance for matrix operations. IEEE Trans. Comput., 33(6):518–528, 1984.
- [31] A. A. Hwang, I. A. Stefanovici, and B. Schroeder. Cosmic rays don't strike twice: understanding the nature of DRAM errors and the implications for system design. SIGARCH Comput. Archit. News, 40(1):111–122, 2012.
- [32] G. Lu, Z. Zheng, and A. A. Chien. When is multi-version checkpointing needed? In Proc. 3rd Workshop on Fault-tolerance for HPC at extreme scale (FTXS), pages 49–56, 2013.
- [33] R. E. Lyons and W. Vanderkulk. The use of triple-modular redundancy to improve computer reliability. *IBM J. Res. Dev.*, 6(2):200–209, 1962.
- [34] A. Moody, G. Bronevetsky, K. Mohror, and B. R. d. Supinski. Design, modeling, and evaluation of a scalable multi-level checkpointing system. In *Proceedings of the ACM/IEEE In*ternational Conference for High Performance Computing, Networking, Storage and Analysis (SC'10), pages 1–11, 2010.
- [35] X. Ni, E. Meneses, N. Jain, and L. V. Kalé. ACR: Automatic Checkpoint/Restart for Soft and Hard Error Protection. In Proc. SC'13. ACM, 2013.
- [36] T. O'Gorman. The effect of cosmic rays on the soft error rate of a DRAM at ground level. IEEE Trans. Electron Devices, 41(4):553–557, 1994.
- [37] J. Plank, K. Li, and M. Puening. Diskless checkpointing. IEEE Trans. Parallel Dist. Systems, 9(10):972–986, 1998.
- [38] F. Quaglia. A cost model for selecting checkpoint positions in time warp parallel simulation. *IEEE Trans. Parallel Dist. Syst.*, 12(4):346–362, 2001.
- [39] P. Sao and R. Vuduc. Self-stabilizing iterative solvers. In Proc. ScalA '13, 2013.
- [40] M. Shantharam, S. Srinivasmurthy, and P. Raghavan. Fault tolerant preconditioned conjugate gradient for sparse linear system solution. In Proc. ICS, pages 69–78, 2012.
- [41] L. Silva and J. Silva. Using two-level stable storage for efficient checkpointing. *IEE Proceedings* - Software, 145(6):198–202, 1998.

- [42] S. Toueg and Ö. Babaoglu. On the optimum checkpoint selection problem. SIAM J. Comput., 13(3):630–649, 1984.
- [43] N. H. Vaidya. A case for two-level distributed recovery schemes. SIGMETRICS Perform. Eval. Rev., 23(1):64–73, 1995.
- [44] J. W. Young. A first order approximation to the optimum checkpoint interval. Comm. of the ACM, 17(9):530–531, 1974.
- [45] J. Ziegler, M. Nelson, J. Shell, R. Peterson, C. Gelderloos, H. Muhlfeld, and C. Montrose. Cosmic ray soft error rates of 16-Mb DRAM memory chips. *IEEE Journal of Solid-State Circuits*, 33(2):246–252, 1998.
- [46] J. F. Ziegler, H. W. Curtis, H. P. Muhlfeld, C. J. Montrose, and B. Chin. IBM experiments in soft fails in computer electronics. *IBM J. Res. Dev.*, 40(1):3–18, 1996.



#### RESEARCH CENTRE GRENOBLE – RHÔNE-ALPES

Inovallée 655 avenue de l'Europe Montbonnot 38334 Saint Ismier Cedex Publisher Inria Domaine de Voluceau - Rocquencourt BP 105 - 78153 Le Chesnay Cedex inria.fr

ISSN 0249-6399