

# Structural Analysis of Multi-Mode DAE Systems

Albert Benveniste, Benoît Caillaud, Hilding Elmqvist, Khalil Ghorbal, Martin Otter, Marc Pouzet

# ► To cite this version:

Albert Benveniste, Benoît Caillaud, Hilding Elmqvist, Khalil Ghorbal, Martin Otter, et al.. Structural Analysis of Multi-Mode DAE Systems. [Research Report] RR-8933, Inria. 2017, pp.18. hal-01343967v2

# HAL Id: hal-01343967 https://inria.hal.science/hal-01343967v2

Submitted on 24 Feb 2017 (v2), last revised 6 Nov 2017 (v3)

**HAL** is a multi-disciplinary open access archive for the deposit and dissemination of scientific research documents, whether they are published or not. The documents may come from teaching and research institutions in France or abroad, or from public or private research centers. L'archive ouverte pluridisciplinaire **HAL**, est destinée au dépôt et à la diffusion de documents scientifiques de niveau recherche, publiés ou non, émanant des établissements d'enseignement et de recherche français ou étrangers, des laboratoires publics ou privés.



# Structural Analysis of Multi-Mode DAE Systems

Albert Benveniste , Benoît Caillaud , Hilding Elmqvist , Khalil Ghorbal , Martin Otter , Marc Pouzet

RESEARCH REPORT N° 8933 July 2016 Project-Teams Hycomes, Parkas ISSN 0249-6399 ISRN INRIA/RR--8933--FR+ENG



# Structural Analysis of Multi-Mode DAE Systems

Albert Benveniste \*, Benoît Caillaud \*, Hilding Elmqvist <sup>†</sup>, Khalil Ghorbal \* <sup>‡</sup>, Martin Otter <sup>§</sup>, Marc Pouzet <sup>¶</sup>

Project-Teams Hycomes, Parkas

Research Report n° 8933 — version 2 — initial version July 2016 — revised version February 2017 — 19 pages

**Abstract:** Differential Algebraic Equation (DAE) systems constitute the mathematical model supporting physical modeling languages such as Modelica, VHDL-AMS, or Simscape. Unlike ODEs, they exhibit subtle issues because of their implicit *latent equations* and related *differentiation index*. Multi-mode DAE (mDAE) systems are much harder to deal with, not only because of their mode-dependent dynamics, but essentially because of the events and resets occurring at mode transitions. Unfortunately, the large literature devoted to the numerical analysis of DAEs does not cover the multi-mode case. It typically says nothing about mode changes. This lack of foundations cause numerous difficulties to the existing modeling tools. Some models are well handled, others are not, with no clear boundary between the two classes. In this paper we develop a comprehensive mathematical approach to the *structural analysis* of mDAE systems which properly extends the usual analysis of DAE systems. We define a constructive semantics based on nonstandard analysis and show how to produce execution schemes in a systematic way.

**Key-words:** Multi-mode systems, differential algebraic equations, DAE, differential index, structural analysis, operational semantics, nonstandard analysis

<sup>†</sup> Mogram AB, Lund, Sweden

¶ Ecole Normale Supérieure (ENS), Paris



Campus universitaire de Beaulieu 35042 Rennes Cedex

This work is based on research performed within the ITEA2 project MODRIO with partial financial support from the French DGE (Direction Générale des Entreprises), Swedish VINNOVA (Stärker Sveriges innovationskraft för hållbar tillväxt och samhällsnytta) and German BMBF (Bundesministerium für Bildung und Forschung).

<sup>\*</sup> INRIA, Rennes, France

<sup>&</sup>lt;sup>‡</sup> Corresponding author: khalil.ghorbal@inria.fr

<sup>&</sup>lt;sup>§</sup> DLR Institute of System Dynamics and Control, Oberpfaffenhofen, Germany

## Analyse Structurelle des systèmes de DAE multi-modes

**Résumé :** Les systèmes de DAE multi-modes constituent le modèle mathématique sous-jacent à la modélisation de systèmes physiques par des langages tels que Modelica. Ils sont de la forme

if 
$$\gamma_i$$
 do  $f_i(\text{les } x_i \text{ et leurs dérivées successives}) = 0$ , (1)

où  $\gamma_i$  est un prédicat en les variables du système, servant de garde à l'équation  $f_i(\ldots) = 0$ . On associe aux systèmes de DAE mono-modes (c'est-à-dire les systèmes de DAE usuels) une notion d'*index de différentiation*, relié à l'existence de contraintes dites "cachées", que l'on révèle par differentiation d'un ensemble bien choisi d'équations du système. L'index de différentation est alors le plus grand parmi les nombres minimaux de fois qu'il faut différentier chaque équation pour faire apparaitre toutes les contraintes cachées. Les systèmes de DAE d'index 2 sont délicats à simuler par les solveurs tandis que ceux d'index  $\geq 3$  sont problématiques, voire impossibles à simuler. Malheureusement, les systèmes de DAE obtenus à partir de modèles Modelica peuvent être d'ordre élevé, d'autant plus lorsqu'ils sont en interaction avec un modèle représentant le logiciel qui les contrôle. L'*analyse structurelle* des systèmes de DAE est un prétraitement symbolique effectuant, entre autres, la réduction d'index, permettant ainsi le travail des solveurs dans des conditions satisfaisantes.

Malheureusement, il n'existe pas de définition mathématique claire de ce qu'est l'analyse structurelle pour les systèmes multi-modes. En conséquence de quoi les compilateurs existants pour Modelica (et les langages de la même classe) traitent convenablement certains modèles mais en refusent d'autres, qui sont pourtant dotés de sens physique. De plus, il n'existe pas de caractérisation claire de la classe des modèles qui sont bien traités. Habituellement, on se contente de parler de l'index du système dans un mode particulier. Mais le problème est que ceci n'aide en rien à comprendre comment doivent les transitons entre modes être négociées, avec leurs actions de réinitialisation.

Dans cet article nous développons une approche mathématique claire pour l'analyse structurelle des systèmes de DAE multi-modes. Notre approche repose sur l'utilisation de l'analyse non-standard, qui nous permet de regarder, pour l'analyse symbolique qu'est l'analyse structurelle, le système dynamique considéré comme étant à temps discret, avec un pas de temps infinitésimal.

**Mots-clés :** Systèmes multi-mode, équations différentielles algébriques, DAE, indice différentiel, analyse structurelle, sémantiques opérationnelles, analyse non standard

# 1 Introduction

Multi-mode DAE systems constitute the mathematical model supporting physical modeling languages such as Modelica. Multi-mode DAE models can be represented as systems of equations of the form

if 
$$\gamma_j$$
 (the  $x_i$  and their derivatives)  
do  $f_j$  (the  $x_i$  and their derivatives) = 0 (2)

where  $x_1, \ldots, x_n$  denote the system variables,  $\gamma_j(\ldots)$ is a predicate guarding the DAE  $f_i(\ldots) = 0$ . The meaning is that, if  $\gamma_j$  has the value true, then equation  $f_j(\ldots) = 0$  has to hold, otherwise it is discarded. In particular, when all the predicates are the constant true, one obtains a *single-mode* DAE, that is a standard DAE defined by the set of equations  $f_j(\ldots) = 0$ . When the functions  $f_j$  have the special form  $x'_j - g_j(x_1, \ldots, x_n)$ , one recovers the usual Ordinary Differential Equations (ODE) system  $x'_i = g_i(x_1, \ldots, x_n)$ . DAEs are a strict generalization of ODEs, where the so-called state variables  $x_1, \ldots, x_n$  are implicitly related to their time derivatives  $x'_1, \ldots, x'_n$ . Finally, our modeling framework is fully compositional, since systems of systems of equations of the form (2) are just systems of equations (with eventually additional constraints connecting the different state variables).

Solving numerically single-mode DAEs faces the well known issue of *differentiation index* [6], originating from the possible existence of so-called *latent* constraints. Informally, latent constraints in DAE systems are additional equations obtained from the original equations  $f_j(\ldots) = 0$  by time differentiation, assuming the existence of smooth enough solutions for those extra equations to be well-defined. A DAE has differential index n if one or more equations must be differentiated n-times until the equations can be algebraically transformed to an ODE form with the  $x_i$  as states. In particular, ODEs are fully explicit differential equations and are therefore DAEs of index 0. In practice, systems with index greater than 1 are common (e.g., the DAE of a pendulum in Cartesian coordinates has index 3) and higher indexes are often encountered in common Modelica models. The Structural Analysis of DAE systems, such as the Pantelides algorithm [14], is an abstract lightweight graph-based

analysis that constructively computes a "structural" differentiation index which can be formally related to the numerical differentiation index. Such structural analysis is often performed as a pre-processing step before calling numerical solvers.

Unlike single-mode DAE systems, however, no theory exists that supports the structural analysis of multi-mode DAE systems. The usual approach consists in performing the structural analysis for each mode. This, however, tells nothing about how mode changes could be handled. Even more so when mode changes occur in cascades.

Related Work: Multi-domain modeling languages that support DAEs such as Modelica or VHDL-AMS. but also proprietary languages such as Simscape have typically the restriction that the number of equations cannot change during simulation. Modeling tools have further restrictions, e.g. that the DAE index cannot change during simulation, or that impulses occurring due to mode switches are not supported. There are some proposals such as [11] that try to handle multi-mode DAEs by using source to source model transformations to bring the model in a form that is amenable to known structural analysis and index reduction techniques. The class of supported models is still however restricted, e.g., mode changes leading to impulses cannot be handled. On the other hand, there is a long tradition for mechanical systems to handle contact problems and friction which lead to mode changes, index changes and/or impulses. An overview of the actual state of the art is for example given in [15]. It is, however, not obvious how this domain-specific approach can be generalized.

To our knowledge, the only work addressing the structural analysis of multi-mode DAE systems is [13]. While this work contains interesting results regarding numerical techniques to detect chattering between modes, it assumes deterministic multi-mode systems where consistent resets are already known for each mode. Such assumptions do not hold in general, especially for a compositional framework where one wants to assemble pre-defined physical components. Besides, for complex systems, one often resorts to simulations to better understand resets and mode changes. In this work, we attempt to constructively build deterministic and causal execution schemes. In a sense, our analysis could be regarded as a pre-processing step to perform prior to simulating multi-mode DAE systems.

Contributions: In this paper, we consider systems of equations of the form (2) as a core framework for multi-mode DAE systems. This modeling framework is fully equational and compositional. We define a constructive (small-step) semantics for such framework by relying on nonstandard analysis [10, 1]. We handle in a unified way, discrete and possibly impulsive mode changes on one hand, and purely continuous evolution within one mode on the other hand. This makes it possible to formally define which systems a compiler should accept/refuse. We finally explain how to generate an execution scheme from the nonstandard constructive semantics. We illustrate the different steps of our analysis on a simple, yet challenging, example we explain next.

# 2 A Simple Clutch

We consider a simple, idealized clutch involving two rotating shafts where no motor or brake are connected. The dynamics of each shaft i is modeled by  $\omega'_i =$  $f_i(\omega_i, \tau_i)$  for some functions  $f_i$ , where  $\omega_i$  is the angular velocity,  $\tau_i$  is the torque applied to the shaft *i*, and  $\omega'_i$ denotes the time derivative of  $\omega_i$ . Depending on the value of the input Boolean variable  $\gamma$ , the clutch is either engaged ( $\gamma = T$ ) or released ( $\gamma = F$ ). When the clutch is released, the two shafts rotate independently: no torque is applied to them  $(\tau_i = 0)$ . When the clutch is engaged, it ensures a perfect join between the two shafts, forcing them to have the same angular velocity  $(\omega_1 - \omega_2 = 0)$  and opposite torques  $(\tau_1 + \tau_2 = 0)$ . If the clutch is initially released, then at the instant of contact the relative speed of the two rotating shafts jumps to zero and, as a consequence, an impulse generally occurs on the torques. This idealized clutch model is not supported by the existing Modelica tools at the date of this writing—we later give explanations about what the difficulty is. The clutch model is

summarized below.

$$\begin{cases} & \omega_1' = f_1(\omega_1, \tau_1) & (e_1) \\ & \omega_2' = f_2(\omega_2, \tau_2) & (e_2) \\ \text{if } \gamma \quad \text{do} \quad \omega_1 - \omega_2 = 0 & (e_3) \\ & \text{and} \quad \tau_1 + \tau_2 = 0 & (e_4) \\ \text{if not } \gamma \quad \text{do} \quad \tau_1 = 0 & (e_5) \\ & \text{and} \quad \tau_2 = 0 & (e_6) \end{cases}$$
(3)

We first analyze separately the model for each mode of the clutch (Section 2.1). Then, we discuss the difficulties arising when handling mode changes (Section 2.2). Finally, we propose a global comprehensive analysis in Sections 2.3 and 2.4. For convenience, we recall basic notions of nonstandard analysis in Section 2.3.

#### 2.1 Separate Analysis of Each Mode

In the released mode, when  $\gamma$  is false in System (3), the two shafts are independent and one obtains the following two independent ODEs for  $\omega_1$  and  $\omega_2$ :

$$\begin{aligned}
\omega_1' &= f_1(\omega_1, \tau_1) \quad (e_1) & \tau_1 = 0 \quad (e_5) \\
\omega_2' &= f_2(\omega_2, \tau_2) \quad (e_2) & \tau_2 = 0 \quad (e_6)
\end{aligned} \tag{4}$$

In the engaged mode, however,  $\gamma$  holds true, and the two velocities and torques are algebraically related:

$$\begin{aligned}
\omega_1' &= f_1(\omega_1, \tau_1) \quad (e_1) & \omega_1 - \omega_2 = 0 \quad (e_3) \\
\omega_2' &= f_2(\omega_2, \tau_2) \quad (e_2) & \tau_1 + \tau_2 = 0 \quad (e_4)
\end{aligned}$$
(5)

Due to the additional constraints  $(e_3)$  and  $(e_4)$ , System (5) is no longer an ODE, but rather a DAE. Notice in particular that the derivatives of the torques are not explicitly given and that the state variables  $\omega_i$ have to satisfy the extra constraint  $(e_3)$  as long as the system evolves in that mode.

If one is able to uniquely determine the *leading variables*  $(\omega'_1, \omega'_2, \tau_1, \tau_2)$  given a *consistent* value for the state variables  $(\omega_1, \omega_2)$ , one could regard the DAE as an "extended ODE" [17] where an integration step is performed to update the current positions  $(\omega_1, \omega_2)$  using the computed values for their derivatives  $(\omega'_1, \omega'_2)$ . Here, by consistent values for  $(\omega_1, \omega_2)$  we mean a pair that satisfies  $(e_3)$ .

It turns out that this does not work for System (5) as is. To intuitively explain what the problem is, we

move to discrete time by applying an explicit first *differential equation*: order Euler scheme with constant step size  $\delta > 0$ :

where  $\omega^{\bullet}(t) =_{\text{def}} \omega(t+\delta)$  denotes the forward time shift operator by an amount of  $\delta$ . Suppose we are given consistent initial values for  $\omega_1$  and  $\omega_2$  satisfying  $(e_3)$ . Attempting to apply the Euler scheme (6) fails in that, generically, there is no unique values for the  $\omega_i^{\bullet}$ . Indeed, we have only three equations  $e_1^{\delta}, e_2^{\delta}$ , and  $e_4$  for four unknowns,  $\tau_1$ ,  $\tau_2$ ,  $\omega_1^{\bullet}$ , and  $\omega_2^{\bullet}$ . However, since System (6) is time invariant, and assuming that the system remains in the engaged mode for at least  $\delta$  seconds, there exists an additional *latent constraint* on the set of variables  $(\omega_1, \omega_2, \tau_1, \tau_2, \omega_1^{\bullet}, \omega_2^{\bullet})$ , namely

$$\omega_1^{\bullet} - \omega_2^{\bullet} = 0 \qquad (e_3^{\bullet}) \tag{7}$$

obtained by shifting  $(e_3)$  forward. One can now use System (6) augmented with Eq. (7) to get an execution scheme for the engaged mode of the clutch (see Exec. Sch. 1 below).

<b>Execution Scheme 1</b> System $(6)$ +Eq. $(7)$ .				
	1 and $\omega_2$ , i.e., satisfying $(e_3)$ .			
	$\} \triangleright 4$ equations, 4 unknowns			
2: $(\omega_1, \omega_2) \leftarrow (\omega_1^{\bullet}, \omega_2^{\bullet})$	$\triangleright$ Update $(\omega_1, \omega_2)$			
3: Tick	$\triangleright$ Move to next discrete step			

Since the new values of the state variables satisfy (7) by construction, the consistency condition is met at the next iteration step (should the system remains in the same mode). The implicit assumption behind Line 1 in Exec. Sch. 1 is that solving  $\{e_1^{\delta}, e_2^{\delta}, e_3^{\bullet}, e_4\}$ always returns a unique set of values. In our example, this is true in a "generic" or "structural" sense,<sup>1</sup> because we are solving four algebraic equations involving four dependent variables.

Observe that the same analysis could be applied to the original continuous time dynamics (System (5))by augmenting the latter with the following *latent* 

$$\omega_1' - \omega_2' = 0 \qquad (e_3') \tag{8}$$

obtained by differentiating  $(e_3)$ —since  $(e_3)$  holds at any instant,  $(e'_3)$  follows as long as the solution is smooth enough for the derivatives  $\omega'_1$  and  $\omega'_2$  to be defined. The resulting execution scheme is given in Exec. Sch. 2 (compare with Exec. Sch. 1).

<b>Execution Scheme 2</b> System $(5)$ +Eq. $(8)$ .				
<b>Require:</b> consistent $\omega_1$ :	and $\omega_2$ , i.e., satisfying $(e_3)$ .			
1: Solve $\{e_1, e_2, e_3', e_4\}$	$\triangleright$ 4 equations, 4 unknowns			
2: ODESolve $(\omega_1,\omega_2)$	$\triangleright$ Update $(\omega_1, \omega_2)$			
3: Tick	$\triangleright$ Move to next step			

Line 1 is identical for the two schemes and is assumed to give a unique solution, generically. It fails if one omits the latent equation  $(e'_3)$ . In Exec. Sch. 1, getting the next values for the  $\omega_1$  and  $\omega_2$  was straightforward. In Exec. Sch. 2, however, the derivatives  $(\omega'_1, \omega'_2)$  are first evaluated, and then used to update the state by using an ODE solver (here denoted by ODESolve). Note that, when considering an exact mathematical solution, if  $\omega_1 - \omega_2 = 0$  holds initially and  $\omega'_1 - \omega'_2 = 0$ , then the linear constraint  $(e_3)$  will be satisfied for all positive time.

Exec. Sch. 2 is known in the literature as the method of *dummy derivatives* [12]. It requires adding the (smallest set of) latent equations needed for Line 1 of the execution scheme to become solvable and deterministic. The maximal amount of successive differentiation operations needed in obtaining all the latent equations is called the *differentiation index* [6], or simply the *index*. In Exec. Sch. 2, differentiating  $(e_3)$ once was sufficient. If, e.g., the second derivative of the state variables were involved in the system model, then, two successive differentiations would be needed. Observe that both execution schemes 1 and 2 rely on an algebraic equation system solver.

To conclude this section, we briefly discuss the initialization problem. Unlike ODE systems, the initialization problem is far from trivial for DAE systems, even more so when the state variables have to satisfy additional user-defined constraints. This is in fact often the case for multi-mode systems since the

<sup>&</sup>lt;sup>1</sup>See Section 3.1 for what is formally meant by "structural" in this context.

system has to start a new mode from a previously known state. For the clutch example, if one considers System (5) as a standalone DAE, the initialization is performed as indicated in Exec. Sch. 3.

Execution	Scheme	3	Initialization	of	Sys-
$\operatorname{tem}(5) + \operatorname{Eq}.$	<b>(7</b> ).				
$1: (\omega_1, \omega_2, \tau_1, \tau_2, \omega'_1, \omega'_2) \leftarrow \texttt{Solve}\{e_1, e_2, e_3, e'_3, e_4\}$					
			$\triangleright 5 eq$	uatic	ons, $6$
unknown	IS				

Observe that we have 6 unknowns and only 5 equations, so we are left with 1 degree of freedom mathematically speaking, the set of all initial values for the 6-tuple of variables is a manifold of dimension 1. For example, one can freely fix the initial common rotation speed so that  $(e_3)$  is satisfied. Notice that the latent equation  $(e'_3)$  is mandatory in order to determine the initial value of the torques  $\tau_i$ .

#### 2.2 Mode Transitions

In an attempt to reduce the full clutch model to the analysis of the DAE of each mode, one hopes that the handling of a mode change reduces to applying the initialization given in Exec. Sch. 3. If one was to treat resets at mode changes as initializations, it would mean that the clutch system is nondeterministic precisely because of the *extra* degree of freedom of Exec. Sch. 3. In contrast, the physics tells us that the state of the system should be entirely determined when the clutch is engaged after being released. This, therefore, comforts the intuition that resets at mode changes are not mere initializations.

If, however, one considers the known values of the state variables "immediately" before switching to the engaged mode, the system becomes over-determined as generically the equation  $(e_3)$  won't be satisfied. In this case, it is unclear what constraint should be relaxed and why.

This is precisely why this clutch model cannot be simulated as is with Modelica tools. A work around would be to compute and specify reset values by hand in the model. Such approach, however, impairs modularity since significant additional manual work is needed when building the clutch model from the two separate models for each mode.

We present next our approach to tackle such problems using nonstandard analysis.

#### 2.3 Nonstandard Semantics

While the meaning of the clutch model in System (3) is fully clear when the system evolves continuously inside one of the two modes, the model does not say explicitly what happens at mode changes. We are in particular interested in two specific issues:

- (i) in case of discontinuous trajectories, what meaning one can give to the equations involving derivatives and what role those equations play in determining the discontinuity gap.
- (ii) if an event enables new constraints that make the system overdetermined, then what constraints one has to relax (and why) for the simulation to proceed.

To answer those questions, we use the nonstandard analysis [10] and in particular the nonstandard semantics of hybrid systems introduced in [1]. Nonstandard reals, a.k.a. hyperreals, denoted by \* $\mathbb{R}$ , extend the usual reals with *infinitesimals* and *infinite* numbers. A totally ordered field, \* $\mathbb{R}$ , could be constructed from the reals very much like  $\mathbb{R}$  is constructed from the rationals using Cauchy sequences. A nonstandard real could be regarded as an infinite, not necessarily converging, sequence of real numbers. For instance, any real number a is a nonstandard real since it defines the sequence  $\{a, a, a, \ldots\}$ . A hyperreal  $\varepsilon$  is said to be infinitesimal if  $|\varepsilon| < r$  for all positive real numbers r. For instance, the sequences of  $\{n^{-1}\}_{n \in \mathbb{N}^*}$  and  $\{n^{-2}\}_{n \in \mathbb{N}^*}$  are (positive) infinitesimals.

Functions over the reals can be *internalized* as functions over the hyperreals by considering the constant sequence formed by the same function. If  $x: t \mapsto x(t)$ denotes a function defined over  $\mathbb{R}$ , and  $\partial = \{\partial_n\}$  denotes an infinitesimal then one defines  $*x(t+\partial)$  as the infinite sequence formed by  $x(t+\partial_n)$ . To simplify the notations, we will simply write x instead of \*xwhenever the distinction is clear from the context. We now formally define the immediate next value of a function we used earlier for the clutch example. Observe that such notion cannot be defined over the reals since bounded open sets do not have extrema over the reals.

**Definition 1 (Forward Shift)** Let x be a real valued function defined over [t, s) for some  $t, s \in \mathbb{R}$ , t < s. Let  $\partial$  denote a positive infinitesimal. We define  $x^{\bullet} \in {}^{*}\mathbb{R}$  as

$$x^{\bullet}(t) =_{\text{def}} x(t+\partial)$$
.

Observe that  $t + \partial < s$  for any positive infinitesimal  $\partial$  (by definition of the infinitesimals). Thus, for any positive infinitesimal  $\partial$ , one can find an equivalent positive infinitesimal such that almost all the elements of its sequence are in [0, s - t).<sup>2</sup> Notice also that the definition of the forward shift is dependent on the infinitesimal  $\partial$ .

Solutions of multi-mode DAEs may be non differentiable and even non continuous at events of mode change. To give a meaning to the derivative x' at a point t of a function  $x : t \mapsto x(t)$ , we will define x' as the nonstandard difference quotient of x at t. For a fixed nonzero infinitesimal  $\varepsilon$ , the nonstandard difference quotient is formally defined as

$$\frac{x(t+\varepsilon) - x(t)}{\varepsilon} \quad . \tag{9}$$

Such definition is motivated by the role the difference quotient plays in characterizing differentiable functions in the classical sense: a real (total) function fis differentiable at  $a \in \mathbb{R}$  if and only if there exists a real number b such that

$$\frac{f(a+\varepsilon) - f(a)}{\varepsilon} \approx b$$

for all non zero infinitesimals  $\varepsilon$  (See for instance Proposition I.3.5 in [10]), where  $u \approx v$  means that u - v is infinitesimal.

In this paper, we restrict our attention to simulating the system when time moves forward. Thus, we consider that the system is at a known finite state and the goal of the simulation is to compute its next (in time) state, that is the next values of its state variables. This means that we can restrict our attention to right derivatives, and thus to positive infinitesimals in Eq. (9).

Substituting x'(t) by the expression of Eq. (9), for a positive infinitesimal  $\partial$ , allows to extend the definition of the derivation operator even if x is non differentiable in the classical sense at t, in particular at events of modes change. Notice that by doing so, one obtains a difference algebraic equations (dAE) system.<sup>3</sup>

Let us for instance examine the multi-mode dAE (mdAE) obtained from System (3) by replacing the  $\omega'_i$  by their corresponding (positive) difference quotients for a fixed  $\partial$ :

$$\begin{cases} \begin{array}{ccc} \frac{\omega_1^{\bullet}-\omega_1}{\partial} = f_1(\omega_1,\tau_1) & (e_1^{\partial}) \\ \frac{\omega_2^{\bullet}-\omega_2}{\partial} = f_2(\omega_2,\tau_2) & (e_2^{\partial}) \\ \text{if } \gamma & \text{do} & \omega_1-\omega_2 = 0 & (e_3) \\ \text{and} & \tau_1+\tau_2 = 0 & (e_4) \\ \text{if not } \gamma & \text{do} & \tau_1 = 0 & (e_5) \\ \text{and} & \tau_2 = 0 & (e_6) \\ \end{array} \end{cases}$$

Following the reasoning of Section 2.1, one sees at once that within each mode, one obtains a discrete system very much like the explicit Euler scheme of Section 2.1, except that the step size is now infinitesimal and that the variables are all nonstandard reals. The crucial difference is that the nonstandard system will allow us to carefully analyze what happens at events of modes change. Recall that the state variables are  $\omega_1, \omega_2$  whereas the leading variables are now  $\gamma, \tau_1, \tau_2$ , and  $\omega_1^{\bullet}, \omega_2^{\bullet}$ . Notice that we now add the guard  $\gamma$  to the set of leading variables. The rationale is that  $\gamma$  is an input variable and is not evaluated at the previous instant (unlike the state variables  $\omega_1, \omega_2$ ). Since  $\gamma$ is a predicate, it must be evaluated first (causality principle).

**Case 1.** If  $\gamma = F$ , equations  $(e_1^{\partial})$ ,  $(e_2^{\partial})$ ,  $(e_5)$  and  $(e_6)$  are enabled, and can be evaluated, one at a time, in the following order:  $(e_5)$  sets  $\tau_1$  to 0;  $(e_6)$  sets  $\tau_2$  to 0; then  $(e_1^{\partial})$  is solved to compute  $\omega_1^{\bullet}$ ; and finally  $(e_2^{\partial})$  is solved to compute  $\omega_2^{\bullet}$ .

 $<sup>^{2}</sup>$ We refer the reader to the companion report [2] for more details on the meaning of "equivalent" and "almost".

<sup>&</sup>lt;sup>3</sup>Throughout this paper, we consistently use letters "D" and "d" to refer to "Differential" and "difference", respectively.

**Case 2.** If  $\gamma=T$ , equations  $(e_3)$  and  $(e_4)$  become enabled with the notable difference that  $(e_3)$  involves the state variables  $\omega_i$  (unlike  $(e_5)$  and  $(e_6)$  in the previous case where only the  $\tau_i$  are involved). We discuss below the two possible subcases.

**Case 2.1.** If  $\omega_1 - \omega_2 = 0$ , then we are left with equations  $(e_1^{\partial}), (e_2^{\partial}), (e_4)$  with dependent variables  $\omega_1^{\bullet}, \omega_2^{\bullet}, \tau_1, \tau_2$ , which brings us back to the underdetermined case we discussed about System (6): we add the latent equation  $\omega_1' - \omega_2' = 0$ , which, when transformed to its nonstandard form and simplified by  $(e_3)$ , gives  $\omega_1^{\bullet} - \omega_2^{\bullet} = 0$ . Note that  $\omega_1 - \omega_2 = 0$  provably holds if we were already in the same mode at the previous instant. Hence, this case gives the nonstandard version of the continuous evolution within the engaged mode.

**Case 2.2.** If  $\omega_1 - \omega_2 \neq 0$ , the system is overdetermined. A first idea would be to reject this model. This would be unfortunate as the original (standard) model seemed natural for the clutch. To overcome this issue, we defer the enabled equation  $(e_3)$  (which made the system overdetermined) to an immediate next instant  $t + \partial$ . This amounts to replacing the equation  $(e_3)$  by its forward shift  $(e_3^{\bullet}) : \omega_1^{\bullet} - \omega_2^{\bullet} = 0$ . By doing so, one hopes that the system recovers a consistent initial condition for the new mode in an infinitesimal time starting from its previous non consistent state.

The corresponding nonstandard execution scheme is summarized below (Exec. Sch. 4). We use the variable  $\Delta$  to encode the *context*: that is the equations known to be satisfied by the state variables. At each tick, the context gets eventually updated to account for the equations that the new state satisfies. The procedure **Reset** solves the system of equations in its argument to determine the reset values of the state variables (the computation is detailed next in Section 2.4). The procedure **Solve**, solves the (algebraic) system to determine the new values of the leading variables.

Observe that Exec. Sch. 4 would work without changes if the guard  $\gamma$  was a predicate on the state variables  $\omega_1, \omega_2$ .

#### 2.4 Standardization

Exec. Sch. 4 cannot be executed as is since it involves nonstandard reals. Thus, to recover executable code over the real numbers, a supplementary *standardiza*-

<b>Execution Scheme 4</b> for Nonstandard System (10).				
Requ	<b>uire:</b> $\omega_1$ and $\omega_2$ .			
1: ii	$\mathbf{f} \ \gamma \ \mathbf{then}$			
2:	$\mathbf{if} \ e_3 \notin \Delta \ \mathbf{then}$			
3:	$(\omega_1^{ullet}, \omega_2^{ullet}) \leftarrow \texttt{Reset} \left\{ e_1^{\partial}, e_2^{\partial}, e_3^{ullet}, e_4 \right\}$			
4:	Tick: $\Delta \leftarrow \Delta \cup \{e_3\}$			
5:	else			
6:	$(\tau_1, \tau_2, \omega_1^{\bullet}, \omega_2^{\bullet}) \leftarrow \text{Solve} \{e_1^{\partial}, e_2^{\partial}, e_3^{\bullet}, e_4\}$			
7:	Tick: $\Delta$ unchanged			

8: else

9:

10:

tion step is needed. Recall that any finite nonstandard real can be written uniquely as a sum of a real number and an infinitesimal. For a finite nonstandard real x, we will denote by  $st(x) \in \mathbb{R}$  its real (or standard) part. The standardization procedure aims at recovering the standard parts of the leading variables from

 $(\tau_1, \tau_2, \omega_1^{\bullet}, \omega_2^{\bullet}) \leftarrow \text{Solve} \{e_1^{\partial}, e_2^{\partial}, e_5, e_6\}$ 

Tick:  $\Delta \leftarrow \Delta \setminus \{e_3\}$ 

ing the standard parts of the leading variables from their nonstandard version. We distinguish two cases: continuous evolutions within each mode, assuming the sojourn time in each mode is not reduced to a single point, and discrete evolutions at events of mode change.

Standardization within continuous modes: If  $x : t \mapsto x(t), t \in [s, p)$ , denotes the real continuous solution at a given mode, then, if it exists, such solution is in particular right differentiable for all t in [s, p). Thus, for all  $t \in [s, p)$ , there exists a real number  $x'(t) \in \mathbb{R}$  infinitely close to the difference quotient  $(x^{\bullet} - x)/\partial$ . In this case, we show that  $e_1^{\partial}$  and  $e_2^{\partial}$  standardize as  $e_1$  and  $e_2$  respectively. In addition, for the engaged mode, where the DAE has index 1, the pair  $(e_3), (e_3^{\bullet})$  standardizes as the pair  $(e_3), (e_3^{\bullet})$ . Thus, the (standard) latent equation  $(e'_3)$  is recovered as expected.

Standardization at the instants of mode change: Suppose we have an event of mode change at time t, meaning that  $\gamma(t) \neq \gamma({}^{\bullet}t)$ .

For the clutch model, the transition  $\gamma : T \rightarrow F$ does not result in an overdetermined system. Therefore, there is no need to compute any resets for this transition. Indeed, in this case, the standardization of the continuous released mode is sufficient. The transition  $\gamma: F \to T$  is more involved. As established in Exec. Sch. 4, in order to compute the reset values, we use the system of 4 equations  $\{e_1^{\partial}, e_2^{\partial}, e_3^{\bullet}, e_4\}$  to determine the leading variables  $(\tau_1, \tau_2, \omega_1^{\bullet}, \omega_2^{\bullet})$ . In particular, from  $e_i^{\partial}$ , we get

$$\frac{\omega_i^{\bullet} - \omega_i}{\partial} = f_i(\omega_i, \tau_i), \quad i = 1, 2.$$
(11)

Assuming  $\omega_1 - \omega_2 \neq 0$ , since  $\omega_1^{\bullet} - \omega_2^{\bullet} = 0$  holds, the right difference quotient

$$\frac{(\omega_1^{\bullet} - \omega_2^{\bullet}) - (\omega_1 - \omega_2)}{\partial} = f_1(\omega_1, \tau_1) - f_2(\omega_2, \tau_2)$$

cannot be a finite nonstandard real because if it was, that would mean that the function  $\omega_1 - \omega_2$  is right continuous which contradicts with the above assumption. Thus, the nonstandard real  $f_1(\omega_1, \tau_1) - f_2(\omega_2, \tau_2)$  is necessarily not finite. However, we assumed continuous functions  $f_i$  and we started at a finite state  $(\omega_1, \omega_2)$ . Thus, one of the torques  $\tau_i$  is infinite at t. And because of equation  $(e_4)$ ,  $\tau_1 + \tau_2 = 0$ , both torques are in fact infinite. This informal *impulse* analysis can be formalized by abstracting variables by their *magnitude order* with respect to the infinitesimal  $\partial$ . For instance, the magnitude order of the finite hyperreals is zero, whereas the magnitude order of an infinite (or impulse) of the form  $\partial^{-1}r$  for a finite non zero real number r is 1. (See Appendix A.1 for more details about the impulsive analysis).

It remains to compute the reset values for the state variables. To simplify our exposure, we assume that the  $f_i$  are linear in their arguments, i.e.,  $f_i$  has the following form, where  $b_1$  and  $b_2$  are the inverse moments of inertia of the rotating masses and  $a_1$  and  $a_2$  are damping factors divided by the corresponding moment of inertia:

$$f_i(\omega_i, \tau_i) = a_i \omega_i + b_i \tau_i . \tag{12}$$

By symbolic manipulations, one finally gets

$$\operatorname{st}(\omega_i^{\bullet}) = \frac{b_2\omega_1 + b_1\omega_2}{b_1 + b_2}, \quad (13)$$

that is the weighted arithmetic mean of  $\omega_1$  and  $\omega_2$ . Eq. (13) provides us with the reset values for the positions in the engaged mode, which is enough to restart



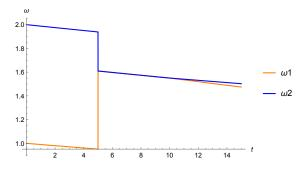


Figure 1: Simulation of the clutch model with resets. Mode change  $F \rightarrow T$  occurs at t = 5s and mode change  $T \rightarrow F$  occurs at t = 10s.

the simulation in this mode. The actual impulsive values for the torques can be discarded. The above direct rewriting technique is limited to this linear case. We develop in Appendix A.2 a technique that applies whenever Taylor expansions are available for the functions  $f_i$ .

As a final observation, instead of computing the exact standard part of  $\omega_i^{\bullet}$ , one could instead attempt to approximate it by substituting  $\partial$  with a small (but non infinitesimal) step size  $\delta$ . It would then be interesting to study more in depth the numerical accuracy and convergence of such schemes. We leave this as a future work.

Figure 1 shows a simulation of the clutch model where the resets are explained above. One can see that the reset value is, as one may expect physically, between the two values of  $\omega_1$  and  $\omega_2$  when  $\gamma : F \to T$ (at t = 5s), and that the transition is continuous at the second reset (at t = 10s).

# 3 Structural Analysis

The definition of an operational semantics of mDAE systems is a challenging problem. The root cause of this difficulty is that the classical structural analysis theory of DAE systems [6] does not apply because the set of active (or enabled) equations evolve over time when the system switches from one mode to another. In this section, we propose a novel approach to this problem, based on a formalization of the intuitions

developed on the clutch example (Section 2).

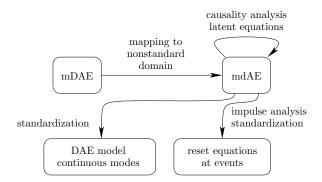


Figure 2: Structural analysis of mDAE systems.

As depicted in Figure 2, the method consists in several steps. The first step consists in transforming the mDAE system into a system of multi-mode difference Algebraic Equations (mdAE) using the nonstandard interpretation of the derivatives. The second step applies Algorithm 5 (See Section 3.3) to the mdAE system. The algorithm performs a structural analysis resulting in a new mdAE system where latent equations and a scheduling of blocks of equations are made explicit. The last steps are standardization steps, where the smooth dynamics in each mode, and the possibly discontinuous/impulsive state jumps occurring at mode changes are recovered from the latter mdAE system.

## 3.1 Structural Analysis of DAE Systems

As a background and to contrast the differences and the inherent difficulties of mDAEs, we first recall the structural analysis for DAE systems (single-mode) before extending it to the multi-mode case.

Consider a system of smooth algebraic equations with n equations and n dependent variables (unknowns)  $y_1, \ldots, y_n$ :

$$f_j(x_1, \dots, x_m, y_1, \dots, y_n) = 0, \quad j = 1, \dots, n \quad (14)$$

rewritten as F(X, Y) = 0 where X and Y denote the vectors  $(x_1, \ldots, x_m)$  and  $(y_1, \ldots, y_n)$ , respectively, and F is the vector  $(f_1, \ldots, f_n)$ . The Implicit Function Theorem (see, e.g., Theorem 10.2.2 in [7]) states that, if  $(u, v) \in \mathbb{R}^{m+n}$  is a value for the pair (X, Y)such that F(u, v) = 0 and the Jacobian of F with respect to Y (denoted by  $\nabla_Y F$ ) at (u, v) is nonsingular, then there exists, in an open neighborhood Uof u, a unique set of functions G such that v = G(u)and F(w, G(w)) = 0 for all  $w \in U$ . In words, Eq. (14) uniquely determines Y as a function of X, locally around u. Solving for Y, given F and a value u for X, requires forming  $\nabla_Y F$  as well as inverting it.

Structural BTF decomposition: One could instead avoid forming  $\nabla_{Y} F$  by focusing on its *structural* nonsingularity, which only exploits the incidence graph  $\mathcal{G}_F$  of system F ( $\mathcal{G}_F$  is the bipartite graph having  $F \uplus Y$  as set of vertices and an edge (f, y) if and only if variable y occurs in function f). A square matrix is said to be *structurally nonsingular* if it remains almost everywhere<sup>4</sup> nonsingular when its nonzero coefficients vary over some neighborhood. It has been shown (see for instance [14, 12, 16, 17]) that the Jacobian  $\nabla_Y F$  is structurally nonsingular if and only if there exists a bijective assignment  $\psi: Y \mapsto F$  such that  $(\psi(y), y)$  is an edge of  $\mathcal{G}_F$  for every  $y \in Y$ . Having this bijection we turn  $\mathcal{G}_F$  into a directed graph  $\overline{\mathcal{G}}_F$ by fixing the orientation  $z \rightarrow \psi(y) \rightarrow y$  for every  $z \neq y$ such that  $(\psi(y), z) \in \mathcal{G}_F$ . The strongly connected components of  $\vec{\mathcal{G}}_F$  are called the *blocks* of F and are independent from the particular choice for  $\psi$ . Blocks are partially ordered by the order induced by  $\mathcal{G}_F$ . The set of blocks of F equipped with this partial order is called the (structural) Block Triangular Form (BTF) decomposition of F [8].

Index reduction: For DAE, determining the leading variables as functions of the state variables (assuming a consistent initial value) requires finding all the latent equations, until the augmented system becomes a *semi-explicit* DAE:

$$\begin{cases} X' = G(X, Y) \\ 0 = F(X, Y) \end{cases} \text{ with } \nabla_Y F \text{ nonsingular,} \quad (15)$$

so that the Implicit Function Theorem applies to F. The number of successive differentiations needed for

<sup>&</sup>lt;sup>4</sup>Outside a set of values of Lebesgue measure zero.

getting this form is called the *differentiation index* [6] and the whole process is referred to as *index reduc*tion. Unlike ODEs, however, where the derivatives are explicitly given as functions of the state variables, simulating a semi-explicit DAE requires computing the Jacobian  $\nabla_Y F$  and inverting it. Such computation will be performed eventually several times while searching for latent equations.

In practice, such brute force approach is ineffective and does not scale up. Tools handling DAE systems perform instead a *structural index* reduction, by exploiting the structural BTF decomposition of the involved Jacobians using the incidence graph of the system. The resulting procedure is called the *structural analysis* of DAE systems [14, 12, 17]. It may miss some numerical corner cases, but is computationally much more attractive than the full numerical approach. In the coming subsections we extend the structural analysis to multi-mode systems, by handling continuous modes and events with their resets as equal citizens.

## 3.2 Multi-Mode Systems

We now formally define the class of systems of multimode Differential/difference Algebraic Equations we are concerned with in this paper. Consider a finite set of variables X; for  $x \in X$  and  $m \in \mathbb{N}$ , the *m*differentiation and *m*-shift of x are denoted by  $x^{(\prime m)}$ and  $x^{(\bullet m)}$ , respectively. Let  $X^{(\prime m)}$  and  $X^{(\bullet m)}$  denote the set of all  $x^{(\prime m)}$  and  $x^{(\bullet m)}$ , for x ranging over the set X of variables. We define:

$$X^{(\prime)} =_{\operatorname{def}} \bigcup_{m \in \mathbb{N}} X^{(\prime m)}$$
 and  $X^{(\bullet)} =_{\operatorname{def}} \bigcup_{m \in \mathbb{N}} X^{(\bullet m)}$  (16)

**Definition 2** A mDAE (multi-mode DAE system), resp. mdAE (multi-mode dAE system), s is a tuple of n guarded equations:

$$s =_{\operatorname{def}} e_1, \dots e_n$$
  
 $e_i =_{\operatorname{def}} \operatorname{if} \gamma_i \operatorname{do} f_i = 0$ 

where: X is a finite set of variables;  $f_i$  is a smooth scalar function over  $X^{(\prime)}$ , resp.  $X^{(\bullet)}$ ;  $\gamma_i$  is a predicate over  $X^{(\prime)}$ , resp.  $X^{(\bullet)}$ .

In a mDAE or mdAE, a mode is a valuation in  $\{F, T\}$  of its guards  $\gamma_i, i = 1, ..., n$ . In the guarded equation  $(e_i) := (if \gamma_i \text{ do } f_i = 0)$ , the equation  $f_i = 0$  is enabled if and only if the guard  $\gamma_i$  holds. Otherwise the equation is disabled. Thus, a mode enables a subset of the equations  $f_i = 0$  and disables the others.

A mDAE  $s_1$  is transformed to an mdAE  $s_2$  through the following syntactic transformation:

$$s_2 =_{\text{def}} s_1 \left[ x' \text{ is replaced by } \frac{x^{\bullet} - x}{\partial} \right]$$
 (17)

## 3.3 Constructive Semantics

The notion of constructive semantics was first introduced in the context of reactive synchronous programming languages [5, 3, 4], where it played an important role regarding causality and scheduling. Essentially, a constructive semantics for a discrete time dynamical system consists of:

- 1. A specification of the set of *atomic actions*, which are effective, non-interruptible, state transformation operations. Executing an atomic action is often referred to as performing a *micro-step*;
- 2. A specification of the correct scheduling of the set of micro-steps constituting a *reaction*, by which discrete time progresses, from the current instant to the next one.

The principle of a constructive semantics is to decompose a time step into a sequence of micro-steps. The effect of atomic actions is to propagate knowledge regarding the statuses (*not evaluated*, *evaluated*) and values of variables. For synchronous languages, atomic actions are restricted to either (i) the evaluation of a single equation, or (ii) control flow operations.

For mdAE systems, atomic actions comprise: (i) the evaluation of a guard; (ii) solving a block of numerical equations; (iii) equation management operations, for instance, adding a latent equation to a mdAE system.

Observe that solving systems of mixed logiconumerical equations, involving a combination of guards and numerical variables, is not considered as an atomic action. The constructive semantics presented in this Section, requires that the evaluation of a guard  $\gamma_i$  precedes the resolution of the equation body  $f_i = 0$ .

#### 3.3.1 Abstract Domain, Statuses and Contexts

The structural analysis method is based on an abstract semantics, in which numerical values are ignored and no numerical computation actually takes place. Instead, the abstract semantics defines a computation as an evolving knowledge regarding the statuses of the guards, variables and equations of a mdAE, namely:

- A guard may be not evaluated, evaluated to true or evaluated to false;
- A variable may be *undefined*, or *defined*;
- An equation may be not evaluated, disabled, enabled but not evaluated, or evaluated.

Unlike mono-mode DAE, the set of equations describing the current status of an mDAE are mode related and evolve therefore dynamically. To capture this important fact, we tag as irrelevant all those equations that are not currently involved. Formally, the semantics defines computations in a partially ordered finite domain of values D:

$$D = \{I, U, F, T\}$$
 with  $I < U < F, T$  (18)

The meaning of these values is as follows:

- The minimal element I is used to represent the fact that a variable, a guard, or an equation is irrelevant, that is not used to define the current status of the mdAE system.
- Value U means that a variable, guard or equation has not been evaluated yet. At the beginning of a time-step, only state variables are known, and all other variables are set to U, meaning that their numerical values are not known yet.
- Maximal element T has different meanings, depending on whether it applies to a variable, a guard or an equation. In the case of a variable, it means that the numerical value of the variable has been computed, whatever it could be. For a guard, it means that the guard has been evaluated to true. For an equation, it means that the equation has been solved.

• Maximal element F also has different meanings, depending on whether it applies to a guard or an equation. In the context of a guard, it means that the guard has been evaluated to false. When it applies to an equation, it means that the equation is disabled. Notice that this value does not apply to variables.

The constructive semantics defines the allowed micro-steps as a non-deterministic transition relation between abstract states, called *statuses*.

**Definition 3 (Status)** The set V of S-variables is defined by

$$V =_{\mathrm{def}} \left\{ x^{(\bullet m)} \right\}_{x \in X, m \in \mathbb{N}} \cup \left\{ \gamma_i \right\}_{i=1...n} \cup \left\{ e_i^{(\bullet m)} \right\}_{i=1...n, m \in \mathbb{N}}$$

A status  $\sigma$  is a valuation in D of the S-variables, that is a mapping  $V \to D$ . A status  $\sigma : V \to D$  is said to be finite if it is almost everywhere equal to I. The set of statuses is partially ordered by the product order:  $\sigma_1 \leq \sigma_2$  if and only if for all  $v \in V$ ,  $\sigma_1(v) \leq \sigma_2(v)$ .

The partial order relation on statuses plays an important role to guarantee that knowledge increases at every micro-step of the semantics. This is ensured by the fact that the transition relation is strictly monotonous.

We define the incidence graph  $\rho \subseteq V \times V$  of a mdAE system s as follows:

$$\begin{pmatrix} \gamma_i, x^{(\bullet m)} \end{pmatrix} \in \rho \quad \text{iff} \quad x^{(\bullet m)} \text{ appears in } \gamma_i \\ \begin{pmatrix} e_i^{(\bullet p)}, x^{(\bullet m)} \end{pmatrix} \in \rho \quad \text{iff} \quad x^{(\bullet m)} \text{ appears in } f_i^{(\bullet p)}$$

Given a guard  $\gamma_i$ ,  $\rho(\gamma_i)$  is the set of variables  $x^{(\bullet m)}$ appearing in  $\gamma_i$ . Given equation  $e_i^{(\bullet p)}$ ,  $\rho\left(e_i^{(\bullet p)}\right)$  is the set of variables  $x^{(\bullet m)}$  appearing in  $f_i^{(\bullet p)}$ .

The constructive semantics follows a causality principle, namely that an equation can not be solved before its guard has been evaluated true. Similarly, a guard can not be evaluated before all its incident variables have been defined. This results in the following *coherence* property which is an invariant of the constructive semantics: A status  $\sigma$  is *coherent* if and only if the following properties hold:

$$\begin{pmatrix} \gamma_i, x^{(\bullet m)} \end{pmatrix} \in \rho \text{ and } \sigma \left( x^{(\bullet m)} \right) \leq U \Rightarrow \sigma(\gamma_i) \leq U$$

$$\begin{pmatrix} e_i^{(\bullet p)}, x^{(\bullet m)} \end{pmatrix} \in \rho \text{ and } \sigma \left( x^{(\bullet m)} \right) \leq U$$

$$\Rightarrow \sigma \left( e_i^{(\bullet p)} \right) \leq F$$

$$\sigma(\gamma_i) \leq U \Rightarrow \sigma \left( e_i^{(\bullet m)} \right) \leq U$$

The constructive semantics must also take into account knowledge regarding the consistent initialization of the dAE system defined by the set of enabled equations in a given mode. This is the purpose of *contexts*, exemplified in Exec. Sch. 4 (Section 2). A *context* 

$$\Delta \subseteq \left\{ e_i^{(\bullet m)} \right\}_{i=1\dots n, m \in \mathbb{N}}$$

is a set of equations. Given a context  $\Delta$ , equation  $e_i^{(\bullet m)} \in \Delta$  is assumed to be satisfied, as soon as its guard  $\gamma_i$  has been evaluated to true. In this case, the constructive semantics sets such an equation as being solved, without actually solving the equation. This means that the equation is treated as a redundant equation, that is known to be satisfied.

#### 3.3.2 Constructive Semantics

Given a finite coherent initial status  $\sigma_0$ , and a finite context  $\Delta$ , the *constructive semantics* of a mdAE system s is the set of the finite increasing sequences of statuses, called *runs*:

$$\sigma_0 < \sigma_1 < \dots < \sigma_k < \sigma_{k+1} < \dots < \sigma_K \tag{19}$$

such that for every k < K, the pair  $(\sigma_k, \sigma_{k+1})$  is a micro-step in the context  $\Delta$ . A micro-step transforms status  $\sigma_k$  into status  $\sigma_{k+1}$  by updating the values of a bounded subset of S-variables, from U to T or F, or from I to U.

Enabled Sets, Shifting Degree and Leading Variables: Given a coherent status  $\sigma$ ,  $i = 1 \dots n$ , guard  $\gamma_i$  is enabled in  $\sigma$  if and only if for all  $x^{(\bullet m)} \in \rho(\gamma_i)$ ,  $\sigma(x^{(\bullet m)}) = T$ . Given a coherent status  $\sigma$ ,  $i = 1 \dots n$ and  $m \in \mathbb{N}$ , equation  $e_i^{(\bullet m)}$  is enabled in  $\sigma$  if and only if  $\sigma(\gamma_i) = T$ . Denote by  $En_{\gamma}(\sigma)$  the set of guards that are enabled in  $\sigma$ , and by  $En_f(\sigma)$  the set of equations that are enabled in  $\sigma$ . Notice that for any finite status  $\sigma$ , these sets are finite. Denote by  $Undef(\sigma) =_{def} \{v \in V | \sigma(v) \leq U\}$  the set of S-variables that are either irrelevant or undefined.

Define  $d^o_{\sigma}(x)$ , the *shifting degree* of x in  $\sigma$ , to be the least upper bound of the shifting degree m of all variables  $x^{(\bullet m)}$  that are incident to an equation enabled in  $\sigma$ :

$$d_{\sigma}^{o}(x) =_{\text{def}} \sup \left\{ m \left| \begin{array}{c} \exists i = 1 \dots n, p \in \mathbb{N} \text{ s.t.} \\ e_{i}^{(\bullet p)} \in En_{\gamma}(\sigma) \text{ and} \\ x^{(\bullet m)} \in \rho\left(e_{i}^{(\bullet p)}\right) \end{array} \right\} \right\}$$

Notice that the shifting degree  $d^o_{\sigma}(x) = -\infty$  if x is not incident to any enabled equation in  $\sigma$ . Furthermore, the shifting degrees in a finite status are bounded: given a finite status  $\sigma$ , there exists  $N \in \mathbb{N}$  such that  $d^o_{\sigma}(x) \leq N$  for all  $x \in X$ .

Given a status  $\sigma$ , the set of *leading variables* in status  $\sigma$  is the set of variables of maximal shifting degree that are incident to an enabled equation:

$$Ld(\sigma) =_{\mathrm{def}} \left\{ x^{(\bullet m)} \mid x \in X \text{ and } m = d^o_{\sigma}(x) \ge 0 \right\}$$

**Definition 4** A run  $\sigma_0 < \ldots < \sigma_K$  is called successful if and only if in status  $\sigma_K$  is successful, that is all equations  $e_i$  have either the value T or F and no leading variable has the value U. The constructive semantics succeeds for an initial status  $\sigma_0$  and context  $\Delta$  if it has, for every mode, at least one successful run.

When a run is successful, the system can proceed to the next time step, by executing a *Tick* micro-step, where, in a nutshell, time is advanced and defined variables are shifted. Algorithm 5 defines the computation of a micro-step from a given status  $\sigma$  and context  $\Delta$ . To produce a run, Algorithm 5 should be iterated, until a *Tick* micro-step is performed. The different steps of the algorithm are explained below.

The algorithm starts with a finite coherent status  $\sigma$  and a context  $\Delta$ . The context  $\Delta$  is the (possibly empty) set of equations known to be satisfied by the defined values in the current time-step. Notice that the context is updated at each *Tick*.

Algorithm 5 Computation of a Micro-Step

**Require:** a finite coherent status  $\sigma$ , and a finite context  $\Delta$  return (updated)  $\sigma$ ,  $\Delta$ if  $Success(\sigma)$  then 1:  $(\sigma, \Delta) \leftarrow Tick(\sigma)$ 2: 3: else 4:  $F \leftarrow En_f(\sigma) \cap Undef(\sigma)$ if exists  $B \in Blocks(F)$  then 5: $\sigma \leftarrow EvaluateBlock(B, \sigma)$ 6: else 7: if exists  $\gamma_i \in En_{\gamma}(\sigma) \cap Undef(\sigma)$  then 8: 9:  $\sigma(\gamma_i) \leftarrow T \text{ or } F$  $\sigma \leftarrow EvaluateRedundent(\gamma_i, \Delta, \sigma)$ 10: else 11: if exists  $e_i^{(\bullet m)} \in Overdetermined(F)$ 12:then  $\sigma \leftarrow ForwardShift\left(e_i^{(\bullet m)}, \sigma\right)$ 13:else14: $L \leftarrow LatentEquations(F)$ 15:if  $L = \emptyset$  then 16:fail 17:else 18:  $\sigma \leftarrow AddEquation(L, \sigma)$ 19:

*Line 1:* Function  $Success(\sigma)$  decides whether status  $\sigma$  is successful, according to Definition 4.

Line 2: If the status is deemed successful, a Tick micro-step is performed. This has the effect of shifting defined variables, and setting all other S-variables  $v \in$ V, either to U, if v is in the mdAE s, or I, otherwise. The new context is defined to be the set of equations that are known to be satisfied. Formally  $Tick(\sigma) =_{def}$  $(\sigma', \Delta')$ , where:

RR n° 8933

guarded equations in the status  $\sigma$  that are still undefined. By applying the procedure BTF (Section 3.1) to F one gets three distinct sets:  $B_{\mathfrak{ns}}$ ,  $B_{\mathfrak{o}}$ , and  $B_{\mathfrak{u}}$ , the enabled, overdetermined, and underdetermined blocks, respectively. We further apply a post processing step to the standard BTF: for the overdetermined subsystem, we select a maximum square triangular submatrix and append it to  $B_{ns}$  to obtain Blocks(F)(Line 5). Function Overdetermined (Line 12) returns what is left in  $B_{\mathfrak{o}}$ . For instance, for the system  $F := \{f_1(x_1) = 0, f_2(x_1) = 0\}, \text{BTF gives } B_{\mathfrak{u}} = B_{\mathfrak{ns}} = \emptyset$ and  $B_{\mathfrak{o}} = \{f_1 = 0, f_2 = 0\}$ . We match arbitrarily either  $f_1$  or  $f_2$  to  $x_1$ . We therefore get  $Blocks(F) = \{f_1=0\},\$ and  $Overdetermined(F) = \{f_2=0\}$ . The impact of the different possible choices on the simulation of the system is left as a future work.

The procedure  $\sigma' =_{def} EvaluateBlock(B, \sigma)$ (Line 6) updates the status  $\sigma$  to reflect that the undefined variables and equations involved in B becomes defined. Formally, for all  $e_i^{(\bullet p)} \in B$ ,  $\sigma'(e_i^{(\bullet p)}) = T$  and for all  $v \in \rho\left(e_i^{(\bullet p)}\right), \sigma'(v) = \mathbf{T}.$ 

Line 8 selects one enabled but undefined guard  $\gamma_i$ , and evaluates it to T or F (Line 9). Both cases must be explored, and an implementation will fork two child Micro-Step procedures to explore the graph of all possible runs. Such implementation details are out of scope for this paper.

In Line 10, the context  $\Delta$  is used to update the status  $\sigma$ . For the freshly evaluated guard  $\gamma_i$ , all its corresponding equations  $e_i^{(\bullet m)}$  belonging to the context  $\Delta$  are set to evaluated (T). Equations  $e_i^{(\bullet m)} \notin \Delta$ remain unchanged.

*Line 13:* The algorithm attempts to relax an overdetermined system F by shifting one blocking (overdetermined) equation at a time.

Definition 5 (Structural Forward Shift) The forward shift of equation  $e_i^{(\bullet m)} =_{\text{def}} \text{ if } \gamma_i \operatorname{do} f_i^{(\bullet m)} = 0$ , is defined by  $e_i^{(\bullet m+1)} =_{\text{def}} \text{ if } \gamma_i \operatorname{do} f_i^{(\bullet m+1)} = 0$ where  $f_i^{(\bullet k)}$  amounts to shifting forward k-times the arguments of  $f_i$ . Notice that only the body of the equation is shifted, not its guard.

*Line* 15: Exhibiting latent equations is a classical The system F is formed Line 4 by the enabled task since we are just dealing with a dAE (difference Algebraic Equation) system. We can, e.g., use the Pantelides algorithm [14] or the  $\Sigma$ -method of [17], which also identifies when the index is infinite. Indeed, the algorithm rejects models with infinite structural index (Lines 16 and 17). Intuitively, this problem occurs when exhibiting latent equations results in introducing at least as many extra variables as new equations making the perfect matching problem unsolvable in finitely many steps.

Line 19: The procedure AddEquation extends the support of the status  $\sigma$  with the finitely many extra latent equations in L such that the newly obtained status is coherent and  $\sigma(v) > I$  for all  $v \in L$ .

Properties of the Constructive Semantics: Algorithm 5 is iterated in order to generate all possible runs, corresponding to the different modes of the system. This is done until all reachable pairs  $(\sigma, \Delta)$  of statuses and contexts have been explored. As a result, we obtain the Constructive Semantics in the form of a graph **CS** having as nodes the different encountered status-context pairs and as edges the micro-steps. Elementary cycles of **CS** capture runs with stationary valuations of the guards and define the continuous dynamics in each mode. Other runs capture mode changes and their reset actions, we call them reset runs. Elementary cycles of CS containing at least two reset runs and having stationary assignments of the guards correspond to an execution looping forever, in an attempt to handle a mode change: a model exhibiting this situation is rejected—see [2] for a simple example.

In Figure 3, we depict the graph **CS** produced for the clutch example and Figure 4 shows the effective code resulting from the standardization of **CS**.

# 4 Conclusion

We propose a formal approach for the structural analysis of multi-mode DAE systems that extends and adapts the dummy derivatives method of [12]. We further complement our analysis with a standardization step leading, when successful, to execution schemes that could be used for numerical simulations. The use of nonstandard analysis was essential in defining an operational semantics when discrete events occur. We see our work as a generalization of adequate formalizations where only ODEs are involved [9].

We identified several interesting avenues for future work. In particular, we plan to work on generic standardization techniques to handle a larger class of problems. This is a crucial step for our structural analysis to be useful in practice. The exact computation of standard finite solutions has the advantage of giving exact reset maps at events of mode changes. It, however, requires symbolic manipulations and could therefore be computationally expensive. A viable and relatively cheaper approach would be to use numerical approximations where the infinitesimals are substituted by small real numbers. In this case, one has to rely on sufficient conditions to prove the existence of the standard solutions and to study further the accuracy and the effect of their numerical approximations on subsequent computations. We are also currently implementing Algorithm 5 to assess its performance on real case studies. The prototype will help us studying the confluence of local nondeterministic choices when handling overdetermined modes and, more importantly, their effect on the overall simulation.

# References

- A. Benveniste, T. Bourke, B. Caillaud, and M. Pouzet. Nonstandard semantics of hybrid systems modelers. *J. Comput. Syst. Sci.*, 78(3):877– 910, 2012.
- [2] A. Benveniste, B. Caillaud, H. Elmqvist, K. Ghorbal, M. Otter, and M. Pouzet. Structural Analysis of Multi-Mode DAE Systems. Research Report RR-8933, Inria, July 2016.
- [3] A. Benveniste, B. Caillaud, and P. L. Guernic. Compositionality in dataflow synchronous languages: Specification and distributed code generation. *Inf. Comput.*, 163(1):125–171, 2000.
- [4] A. Benveniste, P. Caspi, S. A. Edwards, N. Halbwachs, P. L. Guernic, and R. de Simone. The synchronous languages 12 years later. *Proceedings* of the IEEE, 91(1):64–83, 2003.

- [5] G. Berry. Constructive semantics of Esterel: From theory to practice (abstract). In AMAST '96: Proceedings of the 5th International Conference on Algebraic Methodology and Software Technology, page 225, London, UK, 1996. Springer-Verlag.
- [6] S. L. Campbell and C. W. Gear. The index of general nonlinear DAEs. Numer. Math., 72:173– 196, 1995.
- [7] J. Dieudonné. Fondements de l'analyse moderne. Gauthier-Villars, 1965.
- [8] I. S. Duff, A. M. Erisman, and J. K. Reid. *Direct Methods for Sparse Matrices*. Numerical Mathematics and Scientific Computation. Oxford University Press, 1986.
- [9] E. A. Lee. Constructive models of discrete and continuous physical phenomena. *IEEE Access*, 2:797–821, 2014.
- [10] T. Lindstrøm. An invitation to nonstandard analysis. In N. Cutland, editor, *Nonstandard Analy*sis and its Applications, pages 1–105. Cambridge Univ. Press, 1988.
- [11] S.-E. Mattsson, M. Otter, and H. Elmqvist. Multi-Mode DAE Systems with Varying Index. In H. Elmqvist and P. Fritzson, editors, *Proc.* of the 11th Int. Modelica Conference, Versailles, France, Sept. 2015. Modelica Association.
- [12] S. E. Mattsson and G. Söderlind. Index reduction in Differential-Algebraic Equations using dummy derivatives. *Siam J. Sci. Comput.*, 14(3):677–692, 1993.
- [13] V. Mehrmann and L. Wunderlich. Hybrid systems of differential-algebraic equations – analysis and numerical solution. *Journal of Process Control*, 19(8):1218 – 1228, 2009. Special Section on Hybrid Systems: Modeling, Simulation and Optimization.
- [14] C. Pantelides. The consistent initialization of differential-algebraic systems. SIAM J. Sci. Stat. Comput., 9(2):213–231, 1988.

- [15] F. Pfeiffer. On non-smooth multibody dynamics. Proceedings of the Institution of Mechanical Engineers, Part K: Journal of Multi-body Dynamics, 226(2):147–177, 2012.
- [16] A. Pothen and C. Fan. Computing the block triangular form of a sparse matrix. ACM Trans. Math. Softw., 16(4):303–324, 1990.
- [17] J. D. Pryce. A simple structural analysis method for DAEs. *BIT*, 41(2):364–394, 2001.

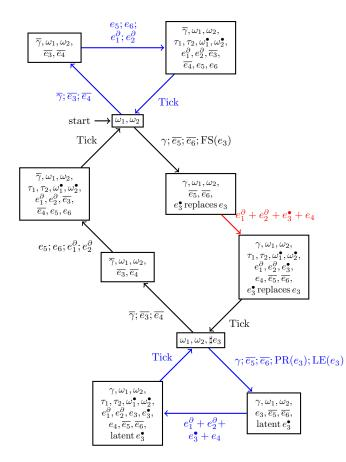


Figure 3: Constructive semantics of the Simple Clutch. Notations: For all statuses (shown in boxes), v (resp.  $\overline{v}$ ) means v = T (resp. v = F), and not mentioning v means v = U.  $\sharp e$  means that  $e_f$  belongs to context  $\Delta$ . FS(.) (resp. LE(.); resp. PR(.)) refers to line 13, forward shift (resp. 15, latent equation; resp. 10, redundent equations) of Algorithm 5. Blue (resp. black) transitions belong to a continuous-time (resp. discretetime) dynamics. The red transition is impulsive. A semicolon is the sequential composition of micro-steps, and the + sign denotes blocks of equations.



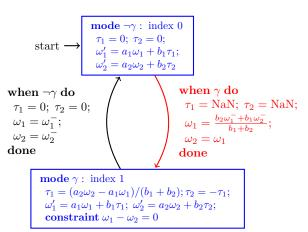


Figure 4: Standardization of the clutch's constructive semantics. Blocks have been standardized and then symbolically pivoted.  $x^-$  is the previous value of state variable x, which is the left limit of x when exiting a mode. Continuous-time dynamics are colored blue; nonimpulsive (resp. impulsive) state-jumps are colored black (resp. red). The dynamics in mode  $\neg \gamma$  is defined by an ODE system, while in mode  $\gamma$ , it is defined by an over-determined index-1 DAE system consisting of an ODE system coupled to an algebraic constraint. In the transition from mode  $\neg \gamma$  to mode  $\gamma$ , variables  $\tau_1$  and  $\tau_2$  are impulsive, and their standardization is undefined. This explains why they are set to NaN (Not a Number).

# A Standardization

We mechanize below the manual reasoning performed in Section 2 for a larger class of continuous functions.

#### A.1 Impulse Analysis

The impulse analysis consists in abstracting hyperreals with their magnitude order (or simply "order") compared to the infinitesimal  $\partial$ . The order of the hyperreal x, denoted by [x], is defined as the integer  $n \in \mathbb{Z}$ , if it exists, such that the standard part of  $x \cdot \partial^n$ is a nonzero finite real number. By convention, the order of 0 is  $-\infty$ .

For instance, the order of any nonzero real number, seen as a hyperreal, is 0. Multiplying x by  $\partial^m$ , for some integer m shifts [x] by -m:  $[x.\partial^m] :=$ -m + [x]. The order for a monomial function is given by  $[x_1^{r_1} \cdots x_n^{r_n}] = \sum_{i=1}^n r_i[x_i]$ . For a multivariate polynomial function, the order is the maximum of the orders of all its monomials with highest total degree, and, for a rational function  $\frac{P}{Q}$ , the order is [P] - [Q]. For instance, the order of a linear function  $f(x_1, \ldots, x_n)$  is

$$[f(x_1, \dots, x_n)] = \max_{i \in [1, \dots, n]} [x_i] .$$
 (20)

whereas the order of  $f(x_1, x_2) := x_1 + x_1x_2 + x_2^2$  is  $\max\{[x_1] + [x_2], 2[x_2]\}$ . We leave the general case for continuous functions as a future work.

We develop below the impulse analysis for the two transitions  $\gamma : T \to F$  and  $\gamma : F \to T$  of System (10) assuming linear  $f_i$  as in Eq. (12).

Mode change  $\gamma : T \to F$ : Recall that when  $\gamma$  goes from T to F, we obtain a system of 4 equations  $(e_1^{\partial}, e_2^{\partial}, e_5, e_6)$  for 4 unknowns  $(\tau_1, \tau_2, \omega_1^{\bullet}, \omega_2^{\bullet})$  and we assume that the state variables  $\omega_1$  and  $\omega_2$  are known and finite. Thus,  $[\omega_i] \leq 0$  (we use an inequality to take into account the special case  $\omega_i = 0$ , in which case the order would be  $-\infty$ ). This yields the following abstraction (i = 1, 2):

$$\begin{cases}
 [\omega_i^{\bullet} - \omega_i] = -1 + [f_i] \quad ([e_i^{\partial}]) \\
 [\tau_1] = -\infty \qquad ([e_5]) \\
 [\tau_2] = -\infty \qquad ([e_6])
 \end{cases}$$
(21)

RR n° 8933

In (21), since  $f_i$ , i = 1, 2, are linear,  $[f_i] = \max\{[\omega_i], [\tau_i]\}$  (cf. Eq. (20)), and therefore,  $[f_i] \leq [\omega_i] \leq 0$ . We are interested in the order of the difference  $\omega_i^{\bullet} - \omega_i$ , regarded as a single hyperreal. Eq. (21) thus gives  $[\omega_i^{\bullet} - \omega_i] = -1 + [f_i] \leq -1 + [\omega_i] \leq -1$  and we conclude that the transition is continuous in  $\omega_i$ .

Mode change  $\gamma : F \to T$ : Similar to the previous case, we also assume that the values of  $\omega_i$  are known and are finite from the previous step. Thus  $[\omega_i] \leq 0$ . When  $\gamma$  becomes T, the new state may not satisfy  $\omega_1 - \omega_2 = 0$ , since  $(eq_3^{\bullet})$  was not active in previous mode  $(\gamma = F)$ . We eliminate, in the system of Line 3 in Exec. Sch. 4,  $(eq_3^{\bullet})$  and  $(eq_4)$  by setting  $\omega^{\bullet} =_{def}$  $\omega_1^{\bullet} = \omega_2^{\bullet}$  and  $\tau =_{def} \tau_1 = -\tau_2$ , which yields

$$\begin{cases} \omega^{\bullet} - \omega_1 = \partial f_1(\omega_1, \tau) & (eq_1^{\partial}) \\ \omega^{\bullet} - \omega_2 = \partial f_2(\omega_2, \tau) & (eq_2^{\partial}) \end{cases}$$
(22)

Using (20), the impulse analysis for the simplified system yields, for i = 1, 2:

$$[\omega^{\bullet} - \omega_i] = -1 + \max\{[\omega_i], [\tau]\}$$

At this point, two cases can occur: if  $[\tau] \leq 0$ , then  $[\omega^{\bullet} - \omega_i] \leq -1$  for i = 1, 2, which is not possible since it would require  $\omega_1 = \omega_2$ , which does not hold in general. Thus,  $[\tau] \geq 1$  and  $\tau$  is impulsive. This implies  $[\omega^{\bullet} - \omega_i] \geq 0$ , expressing impulsive torques and discontinuous angular velocities.

### A.2 Computation of Resets

In this section we mechanize the computation of the resets. We replace the manual rewriting used in Section 2.4 by a calculus on formal power series. In (22), we now regard the leading variables  $\omega^{\bullet}, \tau$ , as formal power series in the variable  $\partial^{-1}$ . The support of these series is determined by the impulse analysis developed in Appendix A.1:

$$\omega^{\bullet} = \sum_{k=0}^{\infty} \omega_k^{\bullet} \partial^k$$

$$\tau = \partial^{-1} \sum_{k=0}^{\infty} \tau_k \partial^k$$
(23)

where all coefficients  $\omega_k^{\bullet}, \tau_k$  are finite. Using this expansion and the linearity of the  $f_i$ , (22) becomes

$$\sum_{k=0}^{\infty} \omega_k^{\bullet} \partial^k - \omega_1 = \partial \left( a_1 \omega_1 + b_1 \left( \partial^{-1} \sum_{k=0}^{\infty} \tau_k \partial^k \right) \right)$$
$$\sum_{k=0}^{\infty} \omega_k^{\bullet} \partial^k - \omega_2 = \partial \left( a_2 \omega_2 - b_2 \left( \partial^{-1} \sum_{k=0}^{\infty} \tau_k \partial^k \right) \right)$$

We standardize this system by keeping only the dominant terms:

$$\begin{cases} \omega_0^{\bullet} - \omega_1 &= b_1 \tau_0 \\ \omega_0^{\bullet} - \omega_2 &= -b_2 \tau_0 \end{cases}$$
(24)

It remains to solve this system for the standard variables (coefficients)  $\omega_0^{\bullet}, \tau_0$ ). Thus,

$$\omega_0^{\bullet} = \frac{b_2 \omega_1 + b_1 \omega_2}{b_1 + b_2} \tag{25}$$

and our analysis is complete.

Dividing the value  $\tau_0$  for the solution of (24) by the actual (non infinitesimal) step size  $\delta$  used, yields an estimate of the Dirac impulse for the torque, integrated over the time interval of length  $\delta$ . It would be interesting to study the accuracy of this estimate.



#### RESEARCH CENTRE RENNES – BRETAGNE ATLANTIQUE

Campus universitaire de Beaulieu 35042 Rennes Cedex Publisher Inria Domaine de Voluceau - Rocquencourt BP 105 - 78153 Le Chesnay Cedex inria.fr

ISSN 0249-6399