

Optimizing Lateral Boundary Conditions at Staircase-shaped Coastlines: Variational Approach

Christine Kazantsev, Eugene Kazantsev

▶ To cite this version:

Christine Kazantsev, Eugene Kazantsev. Optimizing Lateral Boundary Conditions at Staircase-shaped Coastlines: Variational Approach. Modern Problems in Numerical Mathematics and Mathematical Modeling, Jun 2015, Moscow, Russia. hal-01252825

HAL Id: hal-01252825 https://inria.hal.science/hal-01252825

Submitted on 8 Jan 2016

HAL is a multi-disciplinary open access archive for the deposit and dissemination of scientific research documents, whether they are published or not. The documents may come from teaching and research institutions in France or abroad, or from public or private research centers. L'archive ouverte pluridisciplinaire **HAL**, est destinée au dépôt et à la diffusion de documents scientifiques de niveau recherche, publiés ou non, émanant des établissements d'enseignement et de recherche français ou étrangers, des laboratoires publics ou privés. Optimizing Lateral Boundary Conditions at Staircase-shaped Coastlines: Variational Approach.

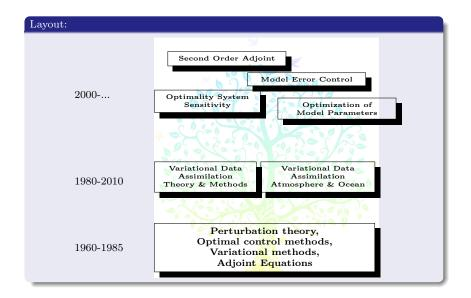
Christine & Eugene Kazantsev

Unversity Grenoble Alpes & INRIA FRANCE

International conference Modern Problems in Numerical Mathematics and Mathematical Modeling. Институт Вычислительной Математики им. Г.И. Марчука Moscow, June 2015.



Development



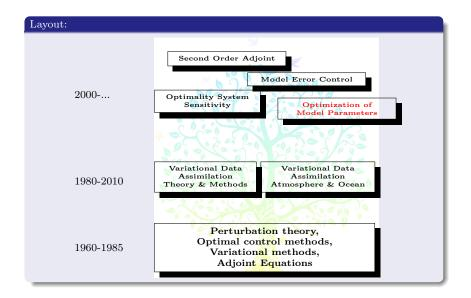
Christine & Eugene Kazantsev

Optimizing Lateral Boundary Conditions

イロン イヨン イヨン イヨン

page 2 of 19

Development



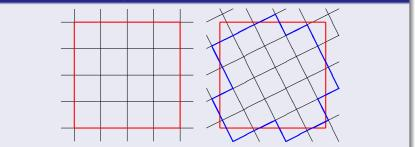
Christine & Eugene Kazantsev

Optimizing Lateral Boundary Conditions

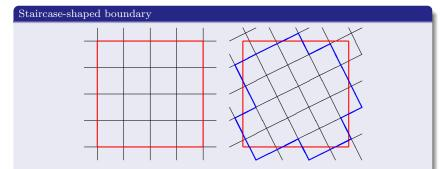
イロト イヨト イヨト イヨト

page 2 of 19



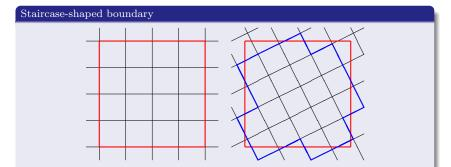


イロン イヨン イヨン イヨン



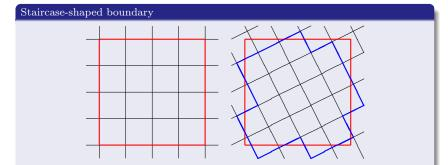
- Finite elements? Expensive...
- ٩
- 0

イロト イポト イヨト イヨト



- Finite elements? Expensive...
- Better interpolation in frames of FD? May be instable...
- ٥

(日) (四) (日) (日) (日)



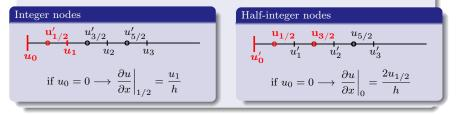
- Finite elements? Expensive...
- Better interpolation in frames of FD? May be instable...
- Variational methods ? We can try...

(日) (四) (日) (日) (日)

Particular discretisation for derivatives near the boundary

Boundary conditions are introduced into the model by a particular discretization of operators near the boundary.

To avoid instabilities, we control both BC and their approximation.



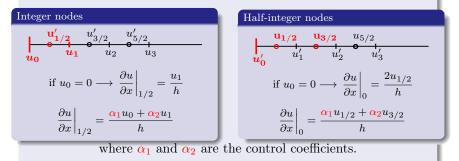
イロト イヨト イヨト イヨト

э

Particular discretisation for derivatives near the boundary

Boundary conditions are introduced into the model by a particular discretization of operators near the boundary.

To avoid instabilities, we control both BC and their approximation.



Derivatives are allowed to change their properties near the boundaries in order to find the best fit with requirements of the model and data.

イロト イヨト イヨト イヨト

Nucleus for European Modelling of the Ocean (NEMO): Rectangular Box Configuration

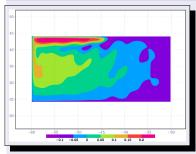
 $30^{\circ} \times 20^{\circ}$ rectangle with $\frac{1}{4}^{\circ}$ resolution and 5 z levels. $120 \times 80 \times 5$ nodes in (x, y, z) coordinates, 64 time steps per day.

$$\begin{array}{lll} \displaystyle \frac{\partial u}{\partial t} & = & v(\omega+f) - \frac{\partial (u^2+v^2)/2}{\partial x} - w \frac{\partial u}{\partial z} - \frac{\partial A_u^h \xi}{\partial x} + \frac{\partial A_u^h \omega}{\partial y} + \\ & + & \frac{\partial}{\partial z} A_u^z \frac{\partial u}{\partial z} + g \int_0^z \frac{\partial \rho(x,y,\zeta)}{\partial x} d\zeta + g \frac{\partial(\eta+T_c\phi)}{\partial x} \\ \xi & = & \frac{\partial u}{\partial x} + \frac{\partial v}{\partial y}, \quad \omega = \frac{\partial u}{\partial y} - \frac{\partial v}{\partial x} \text{ Divergence, Vorticity} \\ w & = & \int_H^z \xi(x,y,\zeta) d\zeta; \ w(x,y,H) = 0 \quad \text{Vertical velocity} \\ A^z & = & 1.2 \times 10^{-4} \frac{m^2}{s}; \ A^h = 200 \frac{m^2}{s}, \quad f = \frac{4\pi}{86400} \sin(lat) \\ \frac{\partial u}{\partial z}\Big|_{w_0} & = & \frac{-0.1 \frac{N}{m^2} \cos\left(B\pi * \frac{lat - 24^\circ}{44^\circ - 24^\circ}\right)}{hz_1\rho_0} \\ \end{array} \right.$$

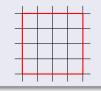
 $(u_{\perp},\omega)_{\rm Lateral \ Boundary}=0$ (Impermeability and Free-Slip conditions)

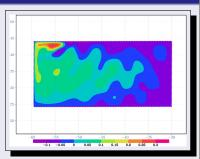
Single Gyre Forcing, Impermeability and Free-Slip conditions

Aligned grid and rotated grid

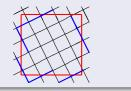


SSH on the aligned grid





SSH on the 45° rotated grid.



(日) (四) (王) (王)

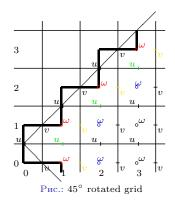
Nucleus for European Modelling of the Ocean (NEMO): Rectangular Box Configuration

 $30^{\circ} \times 20^{\circ}$ rectangle with $\frac{1}{4}^{\circ}$ resolution and 5 z levels. $120 \times 80 \times 5$ nodes in (x, y, z) coordinates, 64 time steps per day.

$$\begin{array}{lll} \displaystyle \frac{\partial u}{\partial t} & = & v(\omega+f) - \frac{\partial (u^2+v^2)/2}{\partial x} - w \frac{\partial u}{\partial z} - \frac{\partial A_u^h \xi}{\partial x} + \frac{\partial A_u^h \omega}{\partial y} + \\ & + & \frac{\partial}{\partial z} A_u^z \frac{\partial u}{\partial z} + g \int_0^z \frac{\partial \rho(x,y,\zeta)}{\partial x} d\zeta + g \frac{\partial (\eta+T_c\phi)}{\partial x} \\ \xi & = & \frac{\partial u}{\partial x} + \frac{\partial v}{\partial y}, \quad \omega = \frac{\partial u}{\partial y} - \frac{\partial v}{\partial x} \text{ Divergence, Vorticity} \\ w & = & \int_H^z \xi(x,y,\zeta) d\zeta; \ w(x,y,H) = 0 \quad \text{Vertical velocity} \\ A^z & = & 1.2 \times 10^{-4} \frac{m^2}{s}; \ A^h = 200 \frac{m^2}{s}, \quad f = \frac{4\pi}{86400} \sin(lat) \\ \frac{\partial u}{\partial z}\Big|_{w_0} & = & \frac{-0.1 \frac{N}{m^2} \cos\left(B\pi * \frac{lat - 24^\circ}{44^\circ - 24^\circ}\right)}{hz_1\rho_0} & B = 2, \quad \text{Double gyre} \\ \end{array}$$

 $(u_{\perp},\omega)_{\rm Lateral \ Boundary}=0$ (Impermeability and Free-Slip conditions)

$$\begin{aligned} \frac{\partial v}{\partial x}\Big|_{\omega_{b}} &= \frac{\alpha_{1}v_{1/2} + \alpha_{2}v_{3/2}}{h} \\ \frac{\partial u}{\partial y}\Big|_{\omega_{b}} &= \frac{\alpha_{1}u_{1/2} + \alpha_{2}u_{3/2}}{h} \\ \frac{\partial v}{\partial y}\Big|_{\omega_{b}} &= \frac{\alpha_{1}u_{-1/2} + \alpha_{2}v_{1/2}}{h} \\ \frac{\partial u}{\partial y}\Big|_{\omega_{b}} &= \frac{\alpha_{1}u_{-1/2} + \alpha_{2}u_{1/2}}{h} \\ \frac{\partial \omega}{\partial x}\Big|_{v} &= \frac{\alpha_{1}\omega_{0} + \alpha_{2}\omega_{1}}{h} \\ \frac{\partial \omega}{\partial y}\Big|_{u} &= \frac{\alpha_{1}\omega_{0} + \alpha_{2}\omega_{1}}{h} \\ \frac{\partial \omega}{\partial y}\Big|_{u} &= \frac{\alpha_{1}\omega_{0} + \alpha_{2}\omega_{1}}{h} \\ \alpha_{1} &= \alpha_{2} = 0 \\ \alpha_{1} &= -1, \quad \alpha_{2} = 1 \\ \alpha_{1} &= -1, \quad \alpha_{2} = 1 \\ \alpha_{1} &= -1, \quad \alpha_{2} = 1 \end{aligned}$$



æ

The model: $x(t) = \mathcal{M}_{0,t}(x(0), \alpha)$ with $x = (u, v, T, S, ssh)^T$

Cost function ${\cal J}$

$$J = 10^{-4} (\|x(0) - x_{bgr}\|^2 + \|\alpha - \alpha_{bgr}\|^2) + \int_{t=0}^{T} t \int \int (u - u_{ref})^2 + (v - v_{ref})^2 + (ssh - ssh_{ref})^2 dxdydt$$

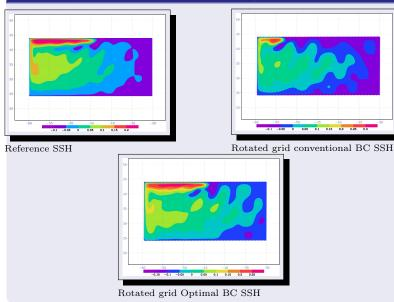
Layout:

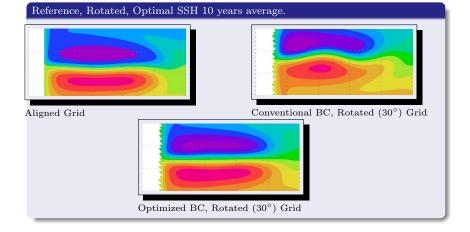
- Joint control of the initial point x(0) (interpolation errors) and the set of α ;
- Artificially generated data by the same model on the aligned grid;
- Data Assimilation over the 50 days window;
- Analysis of the solution on the 8 years interval.
- Minimization is performed by M1QN3 (JC Gilbert, C.Lemarechal);
- Adjoint is generated by Tapenade (Ecuador team, INRIA).

(日) (四) (日) (日) (日)

Single Gyre Control: 45° rotation, SSH

Reference, Optimal and Conventional BC 800 days later



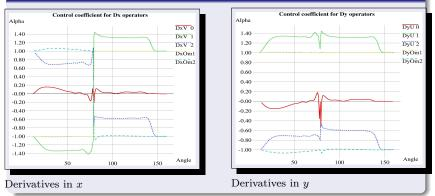


Christine & Eugene Kazantsev

イロト イヨト イヨト イヨト

page 11 of 19

Single gyre, α_1, α_2



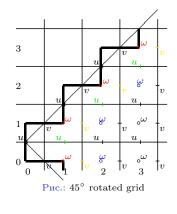
Christine & Eugene Kazantsev

イロト イヨト イヨト イヨト

page 12 of 19

э

$$\begin{aligned} \frac{\partial v}{\partial x}\Big|_{\omega_{b}} &= \frac{\alpha_{1}v_{-1/2} + \alpha_{2}v_{1/2}}{h} \\ \frac{\partial u}{\partial y}\Big|_{\omega_{b}} &= \frac{\alpha_{1}u_{-1/2} + \alpha_{2}u_{1/2}}{h} \\ \frac{\partial v}{\partial x}\Big|_{\omega_{b}} &= \frac{\alpha_{1}u_{-1/2} + \alpha_{2}v_{3/2}}{h} \\ \frac{\partial v}{\partial y}\Big|_{\omega_{b}} &= \frac{\alpha_{1}u_{1/2} + \alpha_{2}v_{3/2}}{h} \\ \frac{\partial \omega}{\partial y}\Big|_{u} &= \frac{\alpha_{1}u_{0} + \alpha_{2}\omega_{1}}{h} \\ \frac{\partial \omega}{\partial y}\Big|_{u} &= \frac{\alpha_{1}\omega_{0} + \alpha_{2}\omega_{1}}{h} \\ \frac{\partial \omega}{\partial y}\Big|_{u} &= \frac{\alpha_{1}\omega_{0} + \alpha_{2}\omega_{1}}{h} \\ \alpha_{1} &= 0, \quad \alpha_{2} = -0.1 \\ \alpha_{1} &= -1.4, \quad \alpha_{2} = 0.6 \\ \alpha_{1} &= -1.01, \quad \alpha_{2} = 1.01 \\ \alpha_{1} &= -1.01, \quad \alpha_{2} = 1.01 \end{aligned}$$



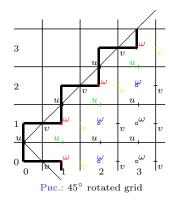
$$\omega_{\circ} = \frac{\partial v}{\partial x} - \frac{\partial u}{\partial y} - 0.8 \frac{u+v}{h}$$

(日) (四) (王) (王) (王)

æ

"Optimal" configuration

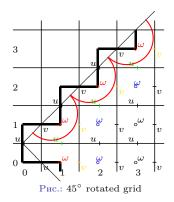
$$\omega_{o} = \frac{\partial v}{\partial x} - \frac{\partial u}{\partial y} - \frac{u+v}{h}$$
$$= \frac{\partial v}{\partial x} - \frac{\partial u}{\partial y} - \frac{\vec{V}.\vec{\tau}}{h/\sqrt{2}}$$



イロン イヨン イヨン イヨン

$$\begin{split} \omega_{\circ} &= \quad \frac{\partial v}{\partial x} - \frac{\partial u}{\partial y} - \frac{u+v}{h} \\ &= \quad \frac{\partial v}{\partial x} - \frac{\partial u}{\partial y} - \frac{\vec{V}.\vec{\tau}}{h/\sqrt{2}} \end{split}$$

- Free-slip condition on a curvilinear boundary $\omega|_{bnd} = \frac{\vec{V}.\vec{\tau}}{R}$
- Optimal boundary is curvilinear with $R = -h/\sqrt{2}$

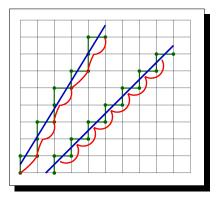


(日) (四) (王) (王)

$$\omega_{\circ} = \frac{\partial v}{\partial x} - \frac{\partial u}{\partial y} - \frac{u+v}{h}$$
$$= \frac{\partial v}{\partial x} - \frac{\partial u}{\partial y} - \frac{\vec{V} \cdot \vec{\tau}}{h/\sqrt{2}}$$

- Free-slip condition on a curvilinear boundary $\omega|_{bnd} = \frac{\vec{V}.\vec{\tau}}{R}$
- Optimal boundary is curvilinear with $R = -h/\sqrt{2}$

Variable $R_{30^{\circ}} : -h \le R_{30^{\circ}} \le 5h$.

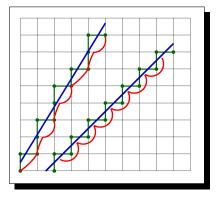


イロト イヨト イヨト イヨト

$$\begin{split} \omega_{\circ} &= \quad \frac{\partial v}{\partial x} - \frac{\partial u}{\partial y} - \frac{u+v}{h} \\ &= \quad \frac{\partial v}{\partial x} - \frac{\partial u}{\partial y} - \frac{\vec{V}.\vec{\tau}}{h/\sqrt{2}} \end{split}$$

- Free-slip condition on a curvilinear boundary $\omega|_{bnd} = \frac{\vec{V}.\vec{\tau}}{R}$
- Optimal boundary is curvilinear with $R = -h/\sqrt{2}$

Variable R_{30° : $-h \leq R_{30^\circ} \leq 5h$.

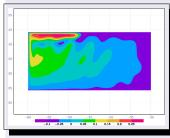


イロト イポト イヨト イヨト

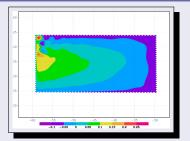
The Radius depends on the grid resolution h. Does this curvilinear boundary remains optimal on different resolutions?

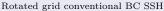
Single Gyre Control: 45° rotation, $1^{\circ}/2$ resolution


Reference, Optimal and Conventional BC 800 days later







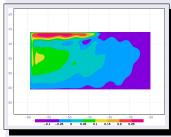





Rotated grid constant $R = -h/\sqrt{2}$ BC SSH

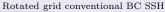
Single Gyre Control: 45° rotation, $1^{\circ}/8$ resolution


Reference, Optimal and Conventional BC 800 days later





Reference SSH



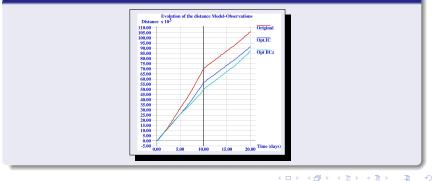


Rotated grid, constant $R = -h/\sqrt{2}$ BC SSH

Layout:

- NEMO, Global ocean model, 2° resolution, 31 layer;
- ECMWF data issued from Jason-1 and Envisat altimetric missions and ENACT/ENSEMBLES data banque;
- Data Assimilation during 10 days interval;
- Analysis of the distance "model-observations" on 1 month interval

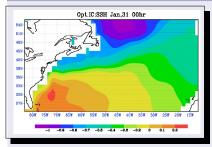
Distance "model-observations"



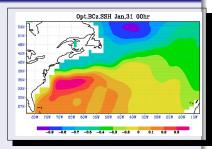
Layout:

- NEMO, Global ocean model, 2° resolution, 31 layer;
- ECMWF data issued from Jason-1 and Envisat altimetric missions and ENACT/ENSEMBLES data banque;
- Data Assimilation during 10 days interval;
- Analysis of the distance "model–observations" on 1 month interval

SSH, North Atlantic, January, 31, 2006.



Optimal Initial Conditions.



< ロ > < 同 > < 回 > < 回 >

Optimal BC at the bottom.

Conclusion

Boundary Conditions influence is important

- Optimal BCs allows to correct errors committed by the discretization
- The model is closer to the reference one with optimal BC
- Data assimilation allows to get an optimal position and form of the boundary

BUT

As well as for any adjoint parameter estimation

- The control may violate the model physics;
- The physical meaning of the optimal boundary is difficult to understand;
- The set of α is not unique;
- The problem of identifiability is not addressed yet;
- The problem of stability is not even posed.

Consequently:

It is not a parameter estimation study, but

- a way to compensate model errors
- showing the most influent parameter.

Thank you

Another result of the Russian-French cooperation





イロト イヨト イヨト イヨト

æ