

# A New Representation of Systems with Frictional Unilateral Constraints and Its Baumgarte-Like Relaxation

Ryo Kikuuwe, Bernard Brogliato

# ▶ To cite this version:

Ryo Kikuuwe, Bernard Brogliato. A New Representation of Systems with Frictional Unilateral Constraints and Its Baumgarte-Like Relaxation. Multibody System Dynamics, 2017, 39 (3), pp.267-290. 10.1007/s11044-015-9491-6. hal-01235861

# HAL Id: hal-01235861 https://inria.hal.science/hal-01235861

Submitted on 1 Feb 2016

**HAL** is a multi-disciplinary open access archive for the deposit and dissemination of scientific research documents, whether they are published or not. The documents may come from teaching and research institutions in France or abroad, or from public or private research centers.

L'archive ouverte pluridisciplinaire **HAL**, est destinée au dépôt et à la diffusion de documents scientifiques de niveau recherche, publiés ou non, émanant des établissements d'enseignement et de recherche français ou étrangers, des laboratoires publics ou privés.

# A New Representation of Systems with Frictional Unilateral Constraints and Its Baumgarte-Like Relaxation

Ryo Kikuuwe · Bernard Brogliato

Received: date / Accepted: date

Abstract This paper proposes a new representation of multibody mechanical systems involving three-dimensional frictional unilateral constraints. The new representation is of the form of a differential algebraic inclusion (DAI) employing a normal cone with a non-Euclidean, singular norm metric. It can be seen as a generalization of a differential algebraic equation (DAE) using Lagrange multipliers, which has been used to represent mechanical systems with equality constraints. The paper also presents an approach to approximate the aforementioned DAI by another form of DAI, which can be equivalently converted into an ordinary differential equation (ODE). The approach can be seen as a generalization of the Baumgarte stabilization, which is originally for DAEs. The new DAI representation and its ODE approximation are illustrated with some simple examples.

 $\textbf{Keywords} \ \ \text{Baumgarte stabilization} \cdot \text{frictional unilateral constraints} \cdot \text{differential algebraic inclusions}$ 

#### 1 Introduction

For many mechanical systems composed of very stiff objects, the rigid-body formalism is a reasonable approximation suited for the purposes of simulation, analysis and control. It however requires a special care in the mathematical treatment because of its discontinuous and nonsmooth nature. If the system involves unilateral constraints with Coulomb friction, the system's dynamics is usually described by

R. Kikuuwe

Kyushu University, Fukuoka 819-0395, Japan

Tel.: +81-92-802-3174 Fax: +81-92-802-0001 E-mail: kikuuwe@ieee.org

B. Brogliato

INRIA Grenoble Rhônes-Alpes, 38334 Saint-Ismier, France

Tel.: +33-4-76-61-53-93Fax: +33-4-76-61-52-52

E-mail: bernard.brogliato@inria.fr

a set of inequalities and equations involving force and kinematic variables, such as position, velocity and acceleration.

One important feature of such a system is that the structure drastically changes at the transitions between the sticking, slipping, and non-contact phases of each contact point. For example, in a system with a unilateral constraint, the velocity must satisfy an inequality condition only if the position satisfies an equality condition. More specifically, a velocity-level condition, the so-called velocity Signorini condition [27, eq.(5)], is active only when the system is in the contact phase. Thus, the representation usually includes "if" conditionals, which complicate the problem to find a unified, concise representation that describes all conditions of a system with multiple frictional unilateral constraints especially in the continuous-time domain. This feature is in contrast to a system with only an equality condition, which has a standard form of a differential algebraic equation (DAE) with a Lagrange multiplier.

Many of previous analytical studies investigated the system behavior under each particular equality condition separately. For example, Génot and Brogliato [24] and Song et al. [49] analyzed systems with a single frictional unilateral constraint in the slipping phase, at which the contact force stays on the boundary of the friction cone. In such approaches, a transition from slipping to sticking causes non-existence of the solution. Event driven schemes [3, Chap. 8] [26] also depend on representations at different kinematic levels, i.e., of position, velocity, and acceleration levels. In the studies on the development of time-stepping schemes [1,2,8,50], derivations are performed mostly in the discrete-time domain. A continuous-time representation of the system behavior in all conditions should provide better insights to the development of computational techniques.

This paper presents two main contributions. One is a unified representation of mechanical systems subject to multiple frictional unilateral constraints. The new representation is of the form of a differential algebraic inclusion (DAI), and is expressed as a straightforward generalization of conventional representations involving Lagrange multipliers for equality constraints, which are represented as DAEs. In the proposed DAI representation, the set of the constraints is represented as an inclusion in a normal cone of the set of admissible values of the Lagrange multiplier. The normal cone used here is defined with a *singular* norm metric, defined as a limit of a family of normal cones with parameterized non-Euclidean norm metric.

Another contribution of this paper is a scheme with which the aforementioned DAI is relaxed into another DAI that can be equivalently converted into an ordinary differential equation (ODE). This relaxation scheme can be seen as a generalization of the Baumgarte stabilization [13], which is originally for stabilizing numerical solutions of DAEs. Numerical integration of the obtained ODE provides approximate solutions of the original DAI preserving its nonsmooth nature, such as static friction. Besides that, although the relaxed representation resides in the continuous-time domain, it has a certain analogy to implicitly-discretized forms of the original DAI and includes representations at all kinematic levels as its asymptotic limits. Due to these features, the presented framework allows for understanding previous studies on time-stepping schemes [1, 2, 8, 50] and event-driven schemes [3, Chap. 7] [26] from the continuous-time point of view. As an example, Section 5.3 of this paper shows a geometric interpretation of the solution non-uniqueness of Painlevé paradox [24] in the continuous-time domain.

This paper is organized as follows. Section 2 provides mathematical preliminaries. Section 3 overviews the treatment of DAEs with the Baumgarte method, and also discusses its relation to implicit Euler integration. Section 4 presents a new representation of mechanical systems with frictional unilateral constraints and its Baumgarte-like relaxation. Section 5 shows illustrative example applications of the presented method. Section 6 provides concluding remarks.

#### 2 Mathematical Preliminaries

Throughout this paper, 0 is the zero vector or zero matrix of appropriate dimensions,  $I_n$  denotes the n-dimensional identity matrix,  $\mathbb{R}_+$  denotes the set of non-negative real values, and  $\partial \mathcal{X}$  and  $\operatorname{Int} \mathcal{X}$  denote the boundary and the interior, respectively, of a set  $\mathcal{X}$ .

#### 2.1 Cones and Projections

Let us recall the definitions of cones, normal cones, and projections.

**Definition 1 (Cone)** A set  $\mathcal{C} \subset \mathbb{R}^n$  is said to be a cone if and only if  $x \in \mathcal{C} \Rightarrow$  $x/\varepsilon \in \mathcal{C}$  for all  $\varepsilon > 0$ .

**Definition 2 (Normal Cone)** Let a closed non-empty convex set  $\mathcal{X} \in \mathbb{R}^n$  and a symmetric and positive-definite matrix  $U \in \mathbb{R}^{n \times n}$  be given. The normal cone to  $\mathcal{X}$ at the point  $x \in \mathbb{R}^n$  with the metric U is defined as follows:

$$\mathcal{N}_{\mathcal{X}}^{U}(x) \stackrel{\Delta}{=} \begin{cases} \{ \xi \in \mathbb{R}^{n} \mid \xi^{T} U(x^{*} - x) \leq 0 \ \forall x^{*} \in \mathcal{X} \} & \text{if } x \in \mathcal{X} \\ \emptyset & \text{if } x \notin \mathcal{X}. \end{cases}$$
(1)

**Definition 3 (Projection)** Let a closed non-empty convex set  $\mathcal{X} \in \mathbb{R}^n$  and a symmetric and positive-definite matrix  $U \in \mathbb{R}^{n \times n}$  be given. The projection of  $x \in \mathbb{R}^n$  on the set  $\mathcal{X}$  with the metric U is defined as follows:

$$\operatorname{proj}_{\mathcal{X}}^{U}(x) \stackrel{\Delta}{=} \operatorname{argmin}_{\xi \in \mathcal{X}} (x - \xi)^{T} U(x - \xi). \tag{2}$$

For notational brevity, we write  $\mathcal{N}_{\mathcal{X}}^{I_n}(x) = \mathcal{N}_{\mathcal{X}}(x)$  and  $\operatorname{proj}_{\mathcal{X}}^{I_n}(x) = \operatorname{proj}_{\mathcal{X}}(x)$ . It should be noted that, if  $x \in \operatorname{Int}_{\mathcal{X}}$ ,  $\mathcal{N}_{\mathcal{X}}^U(x) = \{0\}$  and  $\operatorname{proj}_{\mathcal{X}}^U(x) = x$  are satisfied. The following relations are useful for the derivation in this paper:

$$\mathcal{N}_{\mathcal{X}}^{U}(u) = U^{-1} \mathcal{N}_{\mathcal{X}}(u)$$

$$(3)$$

$$x - u \in -\mathcal{N}_{\mathcal{X}}^{U}(x) \iff x = \operatorname{proj}_{\mathcal{X}}^{U}(u).$$

$$(4)$$

$$x - u \in -\mathcal{N}_{\mathcal{X}}^{U}(x) \iff x = \operatorname{proj}_{\mathcal{X}}^{U}(u).$$
 (4)

The relation (3) can be obtained through a straightforward derivation from the definition (1) of  $\mathcal{N}_{\mathcal{X}}^{U}(u)$ . The relation (4) is explained in Section A.3 of [3].

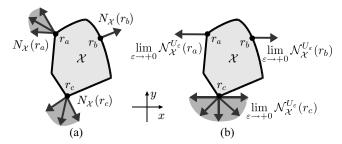


Fig. 1 Normal cones (a) with the Euclidean metric and (b) with the singular metric defined by (9).

# 2.2 Limit of a Family of Sets

Let us recall that a limit of a function is formally defined as follows:

$$\lim_{\varepsilon \to +0} f(\varepsilon) \stackrel{\Delta}{=} f_0 \text{ s.t. } (\forall \epsilon_1 > 0, \exists \delta_1 > 0 \text{ s.t. } 0 < \varepsilon < \delta_1 \Rightarrow |f(\varepsilon) - f_0| < \epsilon_1), \quad (5)$$

which is usually referred to as the  $\varepsilon$ - $\delta$  definition. In the same way, a limit of a family of sets  $\mathcal{X}_{\varepsilon} \in \mathbb{R}^{n}$  parameterized by a positive scalar  $\epsilon$  can be defined as follows:

$$\lim_{\varepsilon \to +0} \mathcal{X}_{\varepsilon} \stackrel{\Delta}{=} \left\{ \xi \in \mathbb{R}^n \mid \forall \epsilon_1 > 0, \, \exists \delta_1 > 0 \text{ s.t. } 0 < \varepsilon < \delta_1 \Rightarrow \left( \exists \xi_1 \in \mathcal{X}_{\varepsilon} \text{ s.t. } |\xi - \xi_1| < \epsilon_1 \right) \right\}.$$
(6)

The following example illustrates this definition:

$$\lim_{\varepsilon \to +0} \left\{ \begin{bmatrix} y/\varepsilon \\ y \end{bmatrix} \in \mathbb{R}^2 \middle| y \ge 0 \right\} = \left\{ \begin{bmatrix} x \\ 0 \end{bmatrix} \in \mathbb{R}^2 \middle| x \ge 0 \right\}. \tag{7}$$

Here, note that the y component (the second entry) of the vector in the left-hand side never reaches zero with  $\varepsilon \to 0$ , but the limit of the left-hand side is the set with y = 0. In this sense, this example appears paradoxical but it matches the definition (6).

# 2.3 Normal Cones with a Singular Metric

This paper uses limits of families of normal cones in parameterized metrics of the form

$$\lim_{\varepsilon \to +0} \mathcal{N}_{\mathcal{X}}^{U_{\varepsilon}}(r) \tag{8}$$

where  $\mathcal{X} \subset \mathbb{R}^n$ ,  $r \in \mathbb{R}^n$  and  $U_{\varepsilon} \in \mathbb{R}^{n \times n}$  is a symmetric and positive-definite matrix for all  $\varepsilon > 0$ . When  $U_{\varepsilon}$  includes the division by  $\varepsilon$ , it can be referred to as a *singular* metric

As an illustrative example, let us consider a 2-dimensional case with

$$U_{\varepsilon} \stackrel{\Delta}{=} \operatorname{diag}[1, 1/\varepsilon].$$
 (9)

In this definition of the metric  $U_{\varepsilon}$ , the normal cones of the form (8) can be said to be singular-metric normal cones. Fig. 1 illustrates some instances of Euclidean-metric and singular-metric normal cones. Now, let us focus on  $\mathcal{N}_{\mathcal{X}}(r_a)$  in Fig. 1(a). It can be written as follows:

$$\mathcal{N}_{\mathcal{X}}(r_a) = \left\{ \begin{bmatrix} x \\ \alpha x \end{bmatrix} \in \mathbb{R}^2 \middle| \alpha \in [\alpha_0, \alpha_1], \ x \le 0 \right\}$$
 (10)

where  $\alpha_0$  and  $\alpha_1$  are scalars satisfying  $\alpha_0 < \alpha_1 < 0$ . By using the rule (3), one can easily obtain

$$\lim_{\varepsilon \to +0} \mathcal{N}_{\mathcal{X}}^{U_{\varepsilon}}(r_{a}) = \lim_{\varepsilon \to +0} \left\{ \begin{bmatrix} x \\ \varepsilon \alpha x \end{bmatrix} \in \mathbb{R}^{2} \middle| \alpha \in [\alpha_{0}, \alpha_{1}], \ x \leq 0 \right\}$$

$$= \left\{ \begin{bmatrix} x \\ 0 \end{bmatrix} \in \mathbb{R}^{2} \middle| x \leq 0 \right\}, \tag{11}$$

which is illustrated in Fig. 1(b). The cones at the point  $r_b$  can also be obtained by modifying (10)(11) by  $x \ge 0$  and setting  $\alpha_0 = \alpha_1 > 0$ .

As another example, let us consider  $\mathcal{N}_{\mathcal{X}}(r_c)$  in Fig. 1(a), which can be written as

$$\mathcal{N}_{\mathcal{X}}(r_c) = \left\{ \begin{bmatrix} \alpha y \\ y \end{bmatrix} \in \mathbb{R}^2 \middle| \alpha \in [\alpha_0, \alpha_1], \ y \le 0 \right\}$$
 (12)

where  $\alpha_0 < 0 < \alpha_1$ . This leads to the following:

$$\lim_{\varepsilon \to +0} \mathcal{N}_{\mathcal{X}}^{U_{\varepsilon}}(r_{c}) = \lim_{\varepsilon \to +0} \left\{ \begin{bmatrix} \alpha \tilde{y} \\ \varepsilon \tilde{y} \end{bmatrix} \in \mathbb{R}^{2} \middle| \alpha \in [\alpha_{0}, \alpha_{1}], \ \tilde{y} \leq 0 \right\}$$

$$= \left\{ \begin{bmatrix} x \\ y \end{bmatrix} \in \mathbb{R}^{2} \middle| x \in \mathbb{R}, \ y \leq 0 \right\}. \tag{13}$$

The derivation in (13) can be explained by the fact that, for any  $x \in \mathbb{R}$ ,  $y \leq 0$ ,  $\alpha_0 < 0$  and  $\alpha_1 > 0$ , one can choose an arbitrarily small  $\varepsilon > 0$  that satisfies  $\varepsilon x/y \in [\alpha_0, \alpha_1]$ , and thus can also choose  $\tilde{y} = y/\varepsilon$  and  $\alpha = \varepsilon x/y$ , which make  $[\alpha \tilde{y}, \varepsilon \tilde{y}]^T$  belong to  $\mathcal{N}_{\mathcal{X}}^{U\varepsilon}(r_c)$ .

In conclusions, one can see that the singular-metric normal cones in Fig 1(b) can be obtained by infinitely elongating the Euclidean-metric normal cones in Fig 1(a) in the x direction. This paper uses this type of singular-metric normal cones to describe the relation between the force and kinematic variables such as velocity.

# 3 Overview on Equality Constraints

This section overviews DAEs that represent mechanical systems involving positionlevel and velocity-level constraints. Such a DAE is represented as a pair of a constraint equation and a differential equation with a Lagrange multiplier, which represents the constraint force. The Baumgarte stabilization is also overviewed as a method to convert DAEs to ODEs. Its similarity to implicit discretization and its difference from the penalty-based relaxation are also discussed here.

# 3.1 Equality Constraints and Lagrange Multiplier

Let us consider the class of n-dimensional constrained mechanical systems described as follows:

$$M(q)\ddot{q} + \Phi(q, \dot{q}, t) = J(q)^{T} \lambda \tag{14}$$

$$\begin{bmatrix} J_v(q)\dot{q} \\ \Psi_p(q) \end{bmatrix} = 0 \tag{15}$$

where

$$J(q) \stackrel{\Delta}{=} \begin{bmatrix} J_v(q) \\ J_p(q) \end{bmatrix} \in \mathbb{R}^{m \times n}$$
 (16)

$$J_p(q) \stackrel{\Delta}{=} \partial \Psi_p(q) / \partial q \in \mathbb{R}^{m_p \times n}$$
 (17)

and  $m_p \leq m \leq n$ . Here,  $M(q) \in \mathbb{R}^{n \times n}$  is a symmetric and positive-definite matrix that represents the inertia of the system,  $q \in \mathbb{R}^n$  is the generalized coordinate of the system, and  $\Phi : \mathbb{R}^n \times \mathbb{R}^n \times \mathbb{R} \to \mathbb{R}^n$  represents the sum of nonlinear inertial forces and external forces. Equation (15) represents a constraint imposed on q and  $\dot{q}$ , and  $\lambda \in \mathbb{R}^m$  is the Lagrange multiplier, which represents the force caused by the constraint. The constraint  $\Psi_p(q) = 0$  can be said to be a position-level (or holonomic) constraint. The constraint  $J_v(q)\dot{q} = 0$  is a non-holonomic constraint that can be said to be a velocity-level constraint, which appears in, for example, slipless wheeled systems [32] and other classes of vehicles [35].

One way to numerically solve the problem (14)(15) is to take the derivatives of (15) to isolate  $\ddot{q}$  to construct a set of simultaneous equations with (14). Specifically, by taking the first- and second-derivatives of the first and the second lines of (15), respectively, one obtains the following constraint:

$$\begin{bmatrix} \frac{d}{dt} (J_v(q)\dot{q}) \\ \frac{d^2 \Psi_p(q)}{dt^2} \end{bmatrix} = 0, \tag{18}$$

or equivalently,

$$J(q)\ddot{q} + H(q,\dot{q})\dot{q} = 0 \tag{19}$$

where

$$H(q,\dot{q}) \stackrel{\Delta}{=} \begin{bmatrix} H_v(q,\dot{q}) \\ H_p(q,\dot{q}) \end{bmatrix} \stackrel{\Delta}{=} \dot{J}(q). \tag{20}$$

Eliminating  $\ddot{q}$  from (14) and (19) provides the following:

$$J(q)M(q)^{-1}(J(q)^{T}\lambda - \Phi(q,\dot{q},t)) + H(q,\dot{q})\dot{q} = 0,$$
(21)

and when the Delassus operator

$$A(q) \stackrel{\Delta}{=} J(q)M(q)^{-1}J(q)^{T} \tag{22}$$

is invertible, it can be solved with respect to  $\lambda$  as follows:

$$\lambda = A(q)^{-1} \left( J(q) M(q)^{-1} \Phi(q, \dot{q}, t) - H(q, \dot{q}) \dot{q} \right). \tag{23}$$

By substituting (23) in (14) to eliminate  $\lambda$ , one can view the DAE (14)(15) as an ODE, which can be integrated easily, with the invariant set  $\{(q, \dot{q}) | J_v(q)\dot{q} = 0, \Psi_p(q) = 0\}$ .

# 3.2 Baumgarte Stabilization

One problem caused by the use of the differentiated constraint (19) is that it causes numerical drift from the original constraint (15). The Baumgarte stabilization method [13] is developed as a computational technique for avoiding this artifact. It is fully developed in the continuous-time domain, being in contrast to discrete-time integration schemes [10,38] elaborated to avoid drifting. Although some practical weaknesses have been pointed out [11,22], it has been recognized as a useful tool for some applications [28,39]. In addition, its continuous-time representation may give some insights for the analytical purposes, being independent of discretization schemes.

In this method, the constraint (15) is replaced by

$$\begin{bmatrix} \frac{d}{dt} (J_v(q)\dot{q}) \\ \frac{d^2 \Psi_p(q)}{dt^2} \end{bmatrix} + \frac{2\zeta}{\delta} \begin{bmatrix} J_v(q)\dot{q} \\ \frac{d\Psi_p(q)}{dt} \end{bmatrix} + \frac{1}{\delta^2} \begin{bmatrix} 0 \\ \Psi_p(q) \end{bmatrix} = 0, \tag{24}$$

or equivalently,

$$J(q)\ddot{q} + H(q,\dot{q})\dot{q} + \frac{2\zeta}{\delta}J(q)\dot{q} + \frac{1}{\delta^2} \begin{bmatrix} 0\\ \Psi_p(q) \end{bmatrix} = 0$$
 (25)

where  $\zeta$  and  $\delta$  are appropriately chosen positive scalars. The initial condition must be  $\Psi_p(q) = 0$  and  $J(q)\dot{q} = 0$  at t = 0. One can say that the modified constraint (25) is analytically equivalent to the original constraint (15) or the differentiated constraint (19) since, for any functions x of time,  $x(t) = 0 \ \forall t \geq 0$  is analytically equivalent to  $\dot{x}(t) = 0 \ \forall t \geq 0$  with the initial condition x(t) = 0 at t = 0. Therefore, one can say that the modification from (15) or (19) to (25) is not an approximation in the analytical sense. In numerical computation, however, the last two terms of the left-hand side of (25) may deviate from zero, and thus this modification can be said to be an approximation.

Based on the constraint (25),  $\lambda$  is obtained as follows:

$$\lambda = A(q)^{-1}b(\delta, q, \dot{q}, t) \tag{26}$$

where

$$b(\delta, q, \dot{q}, t) \stackrel{\Delta}{=} J(q)M(q)^{-1}\Phi(q, \dot{q}, t) - H(q, \dot{q})\dot{q} - \frac{2\zeta}{\delta}J(q)\dot{q} - \frac{1}{\delta^2} \begin{bmatrix} 0 \\ \Psi_n(q) \end{bmatrix}. \quad (27)$$

By substituting (26) into (14) and using the initial values of  $\Psi_p(q) = 0$  and  $J(q)\dot{q} = 0$ , one can integrate the system (14)(25) as an ODE, of which the numerical solution with respect to q satisfies (14)(15) approximately.

It may need to be pointed out that there is no physical (more precisely, rheological) interpretation for (25). The position-level constraint in (15) is replaced by a second-order differential equation that may be seen analogous to a massspring-dashpot system. The system is however an autonomous system, which is not influenced by any other factors, although the evolution of q is influenced by the force term  $\Phi(q, \dot{q})$ . Considering this, it is not obvious to construct a consistent interpretation in which the mass M(q) is connected to an imaginary spring-dashpot system. This fact differentiates the Baumgarte stabilization from the penalty-based method, which will be discussed in section 3.4.

# 3.3 Relations to Implicit Integration

Another approach for the time integration of the system (14)(15) is to use implicit integration schemes. We here show an analogic relation between the implicit Euler integration and the Baumgarte stabilization. In a fully-implicit Euler integration of (14)(15), one should solve the following nonlinear equations with respect to  $q_{k+1}$ ,  $u_{k+1}$  and  $\lambda_{k+1}$  at every timestep:

$$M(q_{k+1})\frac{u_{k+1} - u_k}{h} + \Phi(q_{k+1}, u_{k+1}, (k+1)h) = J(q_{k+1})^T \lambda_{k+1}$$
 (28)

$$\begin{bmatrix} J_v(q_{k+1})u_{k+1} \\ \Psi_p(q_{k+1}) \end{bmatrix} = 0 \tag{29}$$

$$q_{k+1} = q_k + hu_{k+1}. (30)$$

Here,  $u \stackrel{\triangle}{=} \dot{q}$ , the subscripts are the discrete-time indices, and h > 0 is the timestep size. Assuming that h is small enough, we can consider the following approximations:

$$M(q_{k+1}) \approx M(q_k) \tag{31}$$

$$J(q_{k+1})^T \lambda_{k+1} \approx J(q_k)^T \lambda_{k+1} \tag{32}$$

$$\Phi(q_{k+1}, u_{k+1}, (k+1)h) \approx \Phi(q_k, u_k, kh)$$
(33)

$$J_v(q_{k+1})u_{k+1} \approx J_v(q_k)u_{k+1} + hH_v(q_k, u_k)u_k \tag{34}$$

$$\Psi_p(q_{k+1}) \approx \Psi_p(q_k) + hJ_p(q_k)u_{k+1} + h^2H_p(q_k, u_k)u_k.$$
 (35)

By using these approximations, the nonlinear problem (28)(29)(30) can be linearly approximated and  $\lambda_{k+1}$  can be analytically obtained as follows:

$$\lambda_{k+1} = A(q_k)^{-1} \left( J(q_k) M(q_k)^{-1} \Phi(q_k, u_k, kh) - H(q_k, u_k) u_k - \frac{1}{h} J(q_k) u_k - \frac{1}{h^2} \begin{bmatrix} 0 \\ \Psi_p(q_k) \end{bmatrix} \right).$$
(36)

This is equivalent to  $\lambda_{k+1} = A(q_k)^{-1}b(h, q_k, u_k, kh)$  with  $\zeta = 1/2$  according to the definition (27) of  $b: \mathbb{R} \times \mathbb{R}^n \times \mathbb{R}^n \times \mathbb{R} \to \mathbb{R}^m$ . Notice the similarity between (26)(27) and (36).

There could be some variations in the discretization scheme. For example, the terms involving  $H(q_k, u_k)$  may be omitted from (34) and (35) if the temporal change in J(q) is slow enough. Moreover, if the temporal change in  $\Phi(q, \dot{q}, t)$  is not slow enough, the Jacobians of  $\Phi(q, \dot{q}, t)$  may need to be included in (33). Although  $\lambda_{k+1}$  may not be exactly the same form as that of (27), one can see that  $\lambda_{k+1}$  with  $h \to +0$  can be close to that of (27) with  $\delta \to +0$ . This fact may imply the existence of some underlying relations between the Baumgarte stabilization and the implicit Euler discretization, which may need further theoretical investigation. More practically, it suggests that some numerical methods in the previous studies based on implicit discretization can be applied to the numerical integration of Baumgarte-stabilized systems (14)(25).

# 3.4 Relation to Penalty-based Relaxation

It should be noted that the Baumgarte stabilization is intrinsically different from the penalty-based relaxation. When the penalty-based method is applied to deal with the constraint (15), a force  $\lambda$  is usually determined as a spring-dashpot force penalizing the deviation from the constraint (15). Although there are several variations [12] to realize this, the following scheme can be thought of as an example:

$$\lambda = K \left( \begin{bmatrix} e_v \\ e_p \end{bmatrix} + \beta \begin{bmatrix} \dot{e}_v \\ \dot{e}_p \end{bmatrix} \right) \tag{37}$$

$$\begin{bmatrix} J_v(q)\dot{q} + \dot{e}_v \\ \Psi_p(q) + e_p \end{bmatrix} = 0. \tag{38}$$

Here, K is a symmetric and positive-definite (and often diagonal) matrix representing the stiffness of the spring, and  $K\beta$  can be seen as a damping coefficient matrix. The vector  $[e_v^T, e_p^T]^T$  represents the deviation from the constraint (15).

An important difference between (37)(38) and (25) is that (37)(38) is different from the original constraint (15) even in the continuous-time domain. In the Baumgarte stabilization (25), the ideal constraint (15) can be satisfied with  $t \to \infty$ , but in the penalty-based relaxation (37)(38), it can never be satisfied unless  $\Phi(q, \dot{q}, t) \equiv 0$ . The deviation from the constraint may be reduced by setting higher values to the entries of K, but it results in the high stiffness of the equations, threatening the numerical stability especially with explicit integration schemes. An advantage of the penalty-based relaxation (37)(38) is that the force  $\lambda$  is independent of the inertia matrix M(q), and thus it is easier in computation. Thus, one can say that the penalty-based relaxation is a more relaxed method than the Baumgarte stabilization to realize easier computation by sacrificing the accuracy.

#### 4 New Approach for Inequality Constraints

This section considers the system (14) with the force  $\lambda$  being restricted to a closed set  $\mathcal{C} \subset \mathbb{R}^m$ . In such a case, (15) is satisfied when  $\lambda \in \operatorname{Int}\mathcal{C}$ , but can be violated when  $\lambda \in \partial \mathcal{C}$ . Mechanical systems with unilateral constraints and/or three-dimensional Coulomb friction are included in this class of systems. This section provides a new DAI representation of this class of systems with the use of a singular-metric normal cone. Moreover, its ODE approximation inspired by the Baumgarte stabilization is also presented.

# 4.1 New Representation of Inequality Constraints

This paper presents the following form as a general representation of rigid-body systems with friction and unilateral constraints:

$$M(q)\ddot{q} + \Phi(q, \dot{q}, t) = J(q)^{T} \lambda \tag{39}$$

$$\begin{bmatrix} J_v(q)\dot{q} \\ \Psi_p(q) \end{bmatrix} \in -\lim_{\varepsilon \to +0} \mathcal{N}_{\mathcal{C}}^{U_{\varepsilon}}(\lambda). \tag{40}$$

The matrix  $U_{\varepsilon}$  is a symmetric and positive-definite matrix for all  $\varepsilon > 0$ , which defines the system behavior under the condition  $\lambda \in \partial \mathcal{C}$ . It should be noted that the problem (39)(40) includes the problem (14)(15) as a special case of  $\mathcal{C} = \mathbb{R}^m$ .

Here we show some examples of systems represented by the form (39)(40). First, let us consider m frictionless unilateral constraints:

$$\Psi_p(q) \ge 0 \tag{41}$$

where the inequality is component-wise. In such a system, the contact force  $\lambda$  satisfies  $0 \le \lambda \perp \Psi_p(q) \ge 0$ , and thus the system can be written as follows:

$$M(q)\ddot{q} + \Phi(q, \dot{q}, t) = (\partial \Psi_p(q)/\partial q)^T \lambda \tag{42}$$

$$\Psi_p(q) \in -\mathcal{N}_{\mathbb{R}^m_+}(\lambda). \tag{43}$$

It should be noted that (43) could be equivalently rewritten as  $\lambda \in -\mathcal{N}_{\mathbb{R}_+^m}(\Psi_p(q))$ . Nevertheless, the representation (42)(43) is convenient to show that it is a special case of (39)(40) with  $m = m_p$ ,  $U_{\varepsilon} = I_m$ ,  $J(q) = J_p(q) = \partial \Psi_p(q)/\partial q$ , and  $\mathcal{C} = \mathbb{R}_+^m$ .

As another example, let us consider a point mass M > 0 subject to an external force  $f_e \in \mathbb{R}^2$  and a Coulomb friction force  $\lambda \in \mathbb{R}^2$ . The system can be represented as follows:

$$M\ddot{q} = f_e + \lambda \tag{44}$$

$$\lambda \in -F \operatorname{sgn}(\dot{q}) \tag{45}$$

where sgn(x) is a two-dimensional set-valued signum function

$$\operatorname{sgn}(x) \stackrel{\Delta}{=} \begin{cases} x/\|x\| & \text{if } x \neq 0\\ \mathcal{B}_2 & \text{otherwise,} \end{cases}$$
 (46)

 $\mathcal{B}_2$  denotes the 2-dimensional unit ball and F > 0. (Here we do not consider the effect of normal force or the maximum static friction force being larger than the kinetic friction force.) This system can be rewritten as follows:

$$M\ddot{q} - f_e = \lambda \tag{47}$$

$$\dot{q} \in -\mathcal{N}_{F\mathcal{B}_2}(\lambda),$$
 (48)

which is a special case of (39)(40) with m=2,  $m_p=0$ ,  $J(q)=J_v(q)=U_\varepsilon=I_2$ , and  $C=F\mathcal{B}_2$ .

The main advantage of the new representation (40) appears in cases with three-dimensional frictional unilateral constraints. Let us denote the position of the contact point by  $[p_t^T, p_n]^T = \Psi(q) \in \mathbb{R}^3$  where  $\Psi$  is a map from  $\mathbb{R}^n$  to  $\mathbb{R}^3$ . Let us assume that the unilateral constraint  $p_n \geq 0$  ( $p_n \in \mathbb{R}$ ) is imposed by a contact surface, and that  $\dot{p}_t \in \mathbb{R}^2$  is the tangential velocity. Then, the contact force  $\lambda = [\lambda_t^T, \lambda_n]^T \in \mathbb{R}^3$  can be related to  $p_n$  and  $\dot{p}_t$  as follows:

$$\lambda_t \in -\mu \lambda_n \operatorname{sgn}(\dot{p}_t) \tag{49}$$

$$\lambda_n \in \begin{cases} 0 & \text{if } p_n > 0\\ \mathbb{R}^+ & \text{if } p_n = 0, \end{cases}$$
 (50)

or equivalently,

$$\dot{p}_t \in -\mathcal{N}_{\mu\lambda_n \mathcal{B}_2}(\lambda_t) \tag{51}$$

$$p_n \in -\mathcal{N}_{\mathbb{R}^+}(\lambda_n). \tag{52}$$

Carefully observing the relation between the vector  $\lambda$  and the vector  $[\dot{p}_t, p_n]^T$ , one can see that the relation (51)(52) can be rewritten as follows:

$$\begin{bmatrix} \dot{p}_t \\ p_n \end{bmatrix} \in -\lim_{\varepsilon \to +0} \mathcal{N}_{\mathcal{C}}^{U_{\varepsilon}}(\lambda) \tag{53}$$

where

$$C \stackrel{\Delta}{=} \left\{ \left[ \lambda_t^T, \lambda_n \right]^T \in \mathbb{R}^3 \middle| \|\lambda_t\| \le \mu \lambda_n \right\}$$
 (54)

$$U_{\varepsilon} \stackrel{\Delta}{=} \operatorname{diag}[1, 1, 1/\varepsilon].$$
 (55)

The singular-metric normal cone in the right-hand side of (53) is illustrated in Fig. 2. Note that (53) is a special case of (40) with m = 3,  $m_p = 1$ , (54), (55) and

$$J_v(q) = \begin{bmatrix} 1 & 0 & 0 \\ 0 & 1 & 0 \end{bmatrix} \frac{\partial \Psi(q)}{\partial q} \tag{56}$$

$$\Psi_p(q) = \begin{bmatrix} 0 & 0 & 1 \end{bmatrix} \Psi(q). \tag{57}$$

The same idea can be applied to more complicated systems with many frictional contacts. Let us consider an n-dimensional system with  $m_p$  potential three-dimensional frictional unilateral constraints. Let us denote the  $m_p$  unilateral constraints by  $\Psi_p(q) \geq 0$  with  $\Psi_p: \mathbb{R}^n \to \mathbb{R}^{m_p}$  and the tangential velocities at the contact points by  $J_v(q)\dot{q} \in \mathbb{R}^{2m_p}$  with  $J_v: \mathbb{R}^n \to \mathbb{R}^{2m_p}$ . Let us also denote the contact forces by  $\lambda \in \mathbb{R}^{3m_p}$ , of which  $\lambda_{\{2m_p+i\}}$  and  $(\lambda_{\{2i-1\}}, \lambda_{\{2i\}})$  are the normal and tangential components, respectively, of the i-th contact force, where the subscript  $\{i\}$  denotes the i-th component of the vector. Then, such a system can be represented by (40) specialized by

$$C \stackrel{\Delta}{=} \left\{ \lambda \in \mathbb{R}^{3m_p} \middle| \sqrt{(\lambda_{\{2i-1\}})^2 + (\lambda_{\{2i\}})^2} \le \mu_i \lambda_{\{2m_p+i\}}, \ \forall i \in \{1, \cdots, m_p\} \right\}$$
(58)

$$U_{\varepsilon} \stackrel{\Delta}{=} \begin{bmatrix} I_{2m_p} & 0\\ 0 & I_{m_p}/\varepsilon \end{bmatrix} \tag{59}$$

# where $\mu_i$ is the friction coefficient of the *i*-th potential contact.

The use of normal cones has been known to be useful for representing nonsmooth dynamical systems [9, 29, 41, 52], but the form (40), involving a singular-metric normal cone for the representation of frictional unilateral constraints, is not found in the previous studies. One important point here is to use the normal cone defined in the constraint force space  $\mathbb{R}^m$  (the space of the Lagrange multipliers  $\lambda$ ) to preserve the structure of the left-hand side of the conventional form (15) for the equality constraint. By using the representation (40), inequality constraints caused by frictional unilateral constraints can be seen as a straightforward generalization of equality constraints of the form (15).

# 4.2 Baumgarte-Like Relaxation

In order to solve the DAI (39)(40), one needs to isolate  $\ddot{q}$  from (40), as can be done with the DAE (14)(15). Recall that the equality constraint (15) can be replaced by its differentiated constraint (19). This approach, however, cannot be applied to

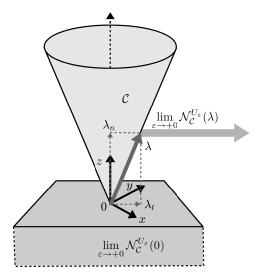


Fig. 2 The friction cone C and its singular-metric normal cones with  $U_{\varepsilon}$  defined by (55). Note that the normal cone at  $\lambda = 0$  is the half-space  $z \leq 0$ .

the inclusion constraint (40) because, with a function x of time and a set  $\mathcal{X}$ ,  $x \in \mathcal{X}$  has in general nothing to do with  $\dot{x} \in \mathcal{X}$ , while  $x \equiv 0$  implies  $\dot{x} = 0$ .

A key observation here is that, with a cone  $\mathcal{C}$  and a twice-differentiable function x of time t, if x satisfies  $x \in \mathcal{C}$  for all t > 0,

$$\lim_{\delta \to +0} \left( \ddot{x} + \frac{2\zeta \dot{x}}{\delta} + \frac{x}{\delta^2} \right) \in \mathcal{C} \tag{60}$$

is satisfied for any  $\zeta > 0$ . Note that here we exploit the property of cones indicated by Definition 1. This can be viewed as a generalization of the lexicographic nonnegativity [53] [16, p.214], which is written as

$$(x, \dot{x}, \ddot{x}) \succeq 0 \tag{61}$$

and can also be written as

$$\lim_{\delta \to +0} \left( \ddot{x} + \frac{2\zeta \dot{x}}{\delta} + \frac{x}{\delta^2} \right) \ge 0. \tag{62}$$

These expressions mean that all of  $\{x, \dot{x}, \ddot{x}\}$  are zero or the first nonzero entry of  $\{x, \dot{x}, \ddot{x}\}$  is positive. The expression (62) is a special case of (60) with  $\mathcal{C} = \mathbb{R}_+$ .

In the same light as (60), the following representation can be seen as an approximation of (40):

$$\begin{bmatrix} \frac{d}{dt} (J_v(q)\dot{q}) \\ \frac{d^2 \Psi_p(q)}{dt^2} \end{bmatrix} + \frac{2\zeta}{\delta} \begin{bmatrix} J_v(q)\dot{q} \\ \frac{d\Psi_p(q)}{dt} \end{bmatrix} + \frac{1}{\delta^2} \begin{bmatrix} 0 \\ \Psi_p(q) \end{bmatrix} \in -\lim_{\varepsilon \to +0} \mathcal{N}_{\mathcal{C}}^{U_{\varepsilon}}(\lambda), \tag{63}$$

or equivalently,

$$J(q)\ddot{q} + \dot{J}(q)\dot{q} + \frac{2\zeta}{\delta}J(q)\dot{q} + \frac{1}{\delta^2} \begin{bmatrix} 0\\ \Psi_p(q) \end{bmatrix} \in -\lim_{\varepsilon \to +0} \mathcal{N}_{\mathcal{C}}^{U_{\varepsilon}}(\lambda). \tag{64}$$

This representation can be seen as a relaxation of the original constraint (40), and the left-hand side has exactly the same form as the Baumgarte stabilization (25). Thus, we hereafter refer to it as a Baumgarte-like relaxation.

By eliminating  $\ddot{q}$  from (39) and (64), one can obtain the following expression:

$$A(q)\lambda - b(\delta, q, \dot{q}, t) \in -\lim_{\varepsilon \to +0} \mathcal{N}_{\mathcal{C}}^{U_{\varepsilon}}(\lambda)$$
(65)

where A(q) and  $b(\delta, q, \dot{q}, t)$  are defined in (22) and (27), respectively. This expression includes (26) as a special case of  $\mathcal{C} = \mathbb{R}^m$ . By substituting the solution  $\lambda$  of (65) into (39) and using the initial values of  $\Psi_p(q) = 0$  and  $J(q)\dot{q} = 0$ , one can integrate the relaxed DAI (39)(64) to obtain q that satisfies the original DAI (39)(40) approximately. In other words, under the assumptions that the inclusion (65) is uniquely solvable with respect to  $\lambda$  and that the solution  $\lambda$  is a Lipschitz function of q and  $\dot{q}$ , the relaxed DAI (39)(64) can be considered equivalent to an ODE.

The solution of (65), however, is not always obvious to obtain. From (3) and (4), if  $A(q)U_{\varepsilon}$  is a symmetric and positive-definite matrix (e.g., if either or both of  $U_{\varepsilon}$  and A(q) are scalar multiples of the identity matrix), the closed-form solution of (65) can be obtained as follows:

$$\lambda = \lim_{\varepsilon \to +0} \operatorname{proj}_{\mathcal{C}}^{A(q)U_{\varepsilon}} (A(q)^{-1}b(\delta, q, \dot{q}, \boldsymbol{t})).$$
(66)

Otherwise, the operator "proj" cannot be used and the existence and the uniqueness of the solution of the algebraic inclusion (65) are not guaranteed. As will be shown in section 5.3, the problems known as Painlevé paradoxes [24] are raised when (65) has non-unique solutions. Some previous studies [5,6,14,15,19] provide numerical methods to solve problems equivalent to (65) as will be discussed in section 4.5.

One should note that the relaxed constraint (64) is analytically different from the original constraint (40). This fact is in contrast to the fact that the original Baumgarte stabilization for equality constraints does not alter the constraint analytically. It should also be noted that, as will be shown in section 5.2, the free parameter  $\zeta$  influences the behavior of the solution both numerically and analytically.

# 4.3 Relations to Previous Representations

To represent the system with inequality constraints, some previous studies employ different representations at different kinematic levels, i.e., acceleration, velocity, and position levels [3, Sec.8.3]. For example, let us assume that  $q \in \mathbb{R}$  is an absolutely continuous function of time t and that there exists a position-level inequality constraint  $q \geq 0$ . Then, one should consider a velocity-level representation  $\dot{q} \geq 0$  of the constraint, which is valid only when q = 0. In the same light, there is also an acceleration-level representation  $\ddot{q} \geq 0$ , which is valid only if q = 0 and  $\dot{q} = 0$ .

The expression (64) includes all conditions in a unified form, and can be reduced into each kinematic level by exploiting the property of cones indicated by Definition 1 and setting  $\delta \to +0$ . For example, when  $\Psi_p(q) > 0$ , setting  $\delta \to +0$  in (64) results in

$$\begin{bmatrix} 0 \\ \Psi_p(q) \end{bmatrix} \in -\lim_{\varepsilon \to +0} \mathcal{N}_{\mathcal{C}}^{U_{\varepsilon}}(\lambda) \tag{67}$$

because the left-hand side can be multiplied by  $\delta^2$  due to Definition 1 of cones. This representation (67) can be seen as a position-level representation. In the same way, when  $\Psi_p(q) = 0$  and when  $\Psi_p(q) = 0$  and  $J(q)\dot{q} = 0$ , respectively, setting  $\delta \to +0$ with (64) yields the following:

$$J(q)\dot{q} \in -\lim_{\varepsilon \to +0} \mathcal{N}_{\mathcal{C}}^{U_{\varepsilon}}(\lambda) \tag{68}$$

$$J(q)\dot{q} \in -\lim_{\varepsilon \to +0} \mathcal{N}_{\mathcal{C}}^{U_{\varepsilon}}(\lambda)$$

$$J(q)\ddot{q} + \dot{J}(q)\dot{q} \in -\lim_{\varepsilon \to +0} \mathcal{N}_{\mathcal{C}}^{U_{\varepsilon}}(\lambda).$$
(68)

These representations can be named velocity-level and acceleration-level representations, respectively. The acceleration-level representation is especially important for event-driven schemes [3, Chap. 8] [26] to detect discontinuous events, as have been exemplified in [25, 37, 45, 52].

It should be noted that the presented representation does not explicitly involve impulse because, due to the relaxation using the non-zero value  $\delta$ , the acceleration is always bounded and discontinuous velocity jumps do not happen. It poses a difficulty to relate the presented representation to measure-differential inclusions [4, 46]. It is also a non-trivial issue to find what kind of impact laws can be obtained as the result of this scheme of relaxation. Its relation to the simplest one-dimensional impact law will be discussed in section 5.2.

# 4.4 Relations to Implicit Integration

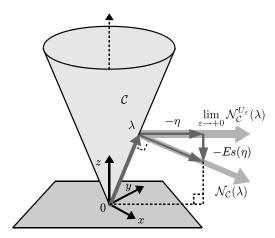
In the same way as the discussion in section 3.3, we can see that the presented scheme has analogical relation to the implicit integration scheme. By using the approximations (31) to (34) and setting  $\zeta = 1/2$ , if the timestep size h is small enough, the original DAI (39)(40) can be approximated by the following discretetime representation:

$$A(q_k)\lambda_{k+1} - b(h, q_k, u_k, kh) \in -\lim_{\varepsilon \to +0} \mathcal{N}_{\mathcal{C}}^{U_{\varepsilon}}(\lambda_{k+1}).$$
 (70)

As mentioned in the last paragraph of section 3.3, there may be some variations in  $b(h, q_k, u_k, kh)$  according to possible choice of approximations, but the form of the algebraic problem (70), which is exactly of the same as (65), is preserved.

# 4.5 Numerical Methods to Solve (65)

The problem (65) is generally not easy to solve, but many previous studies have been devoted to algebraic problems of this form in different notations. One of major approaches is to facetize the friction cones that comprise the cone C, that is, to approximate the friction cones by polygonal cones. The purpose of this approximation is to reformulate the problem as a Linear Complementarity Problem (LCP) for the ease of application of established numerical solvers. This approach has been introduced for quasi-static problems with elastic continua [33, 34], and have been employed in Stewart and Trinkle's method [50] and Anitescu and Potra's method [8] for simulating dynamical systems.



**Fig. 3** Relation (73) of the case of  $m_p = 1$ .

Another class of approaches is to reformulate (65) into a cone complementarity problem [9], which is of the form

$$C_q^* \ni A_q x_q - b_q \perp x_q \in C_q, \tag{71}$$

or equivalently,

$$A_g x_g - b_g \in -\mathcal{N}_{\mathcal{C}_g}(x_g) \tag{72}$$

where  $x_g$  is an unknown vector,  $A_g$  is a given symmetric and positive-definite matrix,  $b_g$  is a given vector,  $C_g$  is a given cone, and  $C_g^*$  is the dual cone of  $C_g$ . The problem (65) does not fit to this form in general. In some previous studies [5,19–21], however, the left-hand side of (65) is appropriately modified so that it fits to the form (71) or (72). Such an approach was initially introduced by De Saxcé as detailed in [3, Sec.3.9.2].

Here we discuss the relation between the proposed approach and De Saxcé's approach. Let us again consider a system including  $m_p$  potential three-dimensional frictional unilateral constraints, which is described by (39)(40) specialized by (58)(59). Based on the proposed relaxation scheme, one arrives in the problem (65) to obtain  $\lambda$ . De Saxcé's approach is to rewrite (65) of this special case into the following form:

$$A(q)\lambda - b(\delta, q, \dot{q}, t) + Es(\eta(\delta, q, \dot{q}, \lambda, t)) \in -\mathcal{N}_{\mathcal{C}}(\lambda), \tag{73}$$

or equivalently,

$$C^* \ni A(q)\lambda - b(\delta, q, \dot{q}, t) + Es(\eta(\delta, q, \dot{q}, \lambda, t)) \perp \lambda \in C$$
(74)

where

$$\eta(\delta, q, \dot{q}, \lambda, t) \stackrel{\Delta}{=} A(q)\lambda - b(\delta, q, \dot{q}, t) \in \mathbb{R}^{3m_p}$$
(75)

$$s(\eta) \stackrel{\Delta}{=} \begin{bmatrix} \sqrt{(\eta_{\{1\}})^2 + (\eta_{\{2\}})^2} \\ \vdots \\ \sqrt{(\eta_{\{2m_p-1\}})^2 + (\eta_{\{2m_p\}})^2} \end{bmatrix} \in \mathbb{R}^{m_p}$$
 (76)

$$E \stackrel{\Delta}{=} \begin{bmatrix} 0_{2m_p \times m_p} \\ \operatorname{diag}[\mu_1, \cdots, \mu_{m_p}] \end{bmatrix} \in \mathbb{R}^{3m_p \times m_p}.$$
 (77)

Fig. 3 illustrates (73) of the case of  $m_p = 1$ . Here, the left-hand side of (73) is orthogonal to the reaction force  $\lambda$ . Some methods have been presented [5, 19] to solve the simultaneous equations of the form (73)(75)(76) with respect to  $\eta$ , s, and  $\lambda$ . Kanno et al. [29] also treated a problem equivalent to (65) by reformulating it into another form of cone complementarity problem by introducing an auxiliary variable.

Anitescu and Tasora [9] proposed a method in which the term +Es in (73) is simply neglected<sup>1</sup> to fit the problem in the standard form of a cone complementarity problem. This modification corresponds to neglecting  $U_{\varepsilon}$  in (65), resulting in the solution of the following form:

$$\lambda = \operatorname{proj}_{\mathcal{C}}^{A(q)}(A(q)^{-1}b(\delta, q, \dot{q}, t)), \tag{78}$$

or equivalently,

$$A(q)\lambda - b(\delta, q, \dot{q}, t) \in -\mathcal{N}_{\mathcal{C}}(\lambda). \tag{79}$$

Their method has been employed in an open-source software package [40]. As has been recognized, and as is obvious from its physical interpretation presented in [7, Fig. 1], their method causes small motion in the normal direction even during pure tangential slipping. In contrast to this is Nakaoka et al.'s [42] approach, in which A(q) as a factor of norm metric in (65) is neglected. That is, their method can be described as follows:

$$\lambda = \lim_{\varepsilon \to +0} \operatorname{proj}_{\mathcal{C}}^{U_{\varepsilon}}(A(q)^{-1}b(\delta, q, \dot{q}, \underline{t})), \tag{80}$$

or equivalently,

$$\lambda - A(q)^{-1}b(\delta, q, \dot{q}, t) \in -\lim_{\varepsilon \to +0} \mathcal{N}_{\mathcal{C}}^{U_{\varepsilon}}(\lambda). \tag{81}$$

They applied a version of projected Gauss-Seidel method to obtain  $\lambda$  of (80). The method presented by Silcowitz et al. [48] is similar to (80), but they decouple each contact into two one-dimensional friction problems. This modification is equivalent to approximating the friction cones, which comprise C, by square pyramids.

The problem (65) can also be rewritten as an equality of the form

$$\Gamma_{AC}(A(q)\lambda - b(\delta, q, \dot{q}, t), \lambda) = 0$$
(82)

<sup>&</sup>lt;sup>1</sup> Removing +Es from (73) results in [9, equ.(16)].

by using an appropriate nonlinear function  $\Gamma_{AC}: \mathbb{R}^m \times \mathbb{R}^m \to \mathbb{R}^m$ , as proposed by Alart and Curnier [6] and detailed in [14]. For the case with a single frictional unilateral constraint (i.e., m=3 and  $m_p=1$ ), it has been shown that the problem (65), or equivalently (73), is solvable based on particular quartic polynomials [15] [19, Appendix B].

# 4.6 Relations to Penalty-based Relaxation

Here we show the difference between the presented relaxation scheme and the penalty-based relaxation scheme. Let us again consider the original constraint (40) imposed on the dynamical system (39). Considering an imaginary spring-dashpot system of which the force is  $\lambda$  and the displacement is  $[e_v^T, e_p^T]^T$ , and considering that  $[e_v^T, e_p^T]^T$  can be determined by the deviation from the constraint (40), one can obtain the following relation:

$$\lambda = K \left( \begin{bmatrix} e_v \\ e_p \end{bmatrix} + \beta \begin{bmatrix} \dot{e}_v \\ \dot{e}_p \end{bmatrix} \right) \tag{83}$$

$$\begin{bmatrix} J_v(q)\dot{q} + \dot{e}_v \\ \Psi_p(q) + e_p \end{bmatrix} \in -\lim_{\varepsilon \to +0} \mathcal{N}_{\mathcal{C}}^{U_{\varepsilon}}(\lambda). \tag{84}$$

Here, as have been defined in section 3.4, K is the stiffness matrix and  $K\beta$  is a damping coefficient matrix. It should be noted that the constraint (40) is approximated by this DAI (83)(84), by introducing additional state vector  $[e_v^T, e_p^T]^T$ , of which the rate of change is determined by the DAI (83)(84).

An approach for penalty-based relaxation of frictional unilateral constraint has been proposed by Xiong et al. [54]. Special cases of (83)(84) appear in Xiong et al. [54], which are [54, eq.(21)] for unilateral constraint and [54, eq.(17)] for Coulomb friction. They also have pointed out that, in the case of unilateral constraint, the DAI cannot be solved in the continuous time because  $\dot{e}_p$  is not included in the second row of the left-hand side of (84). To circumvent this problem, Xiong et al. [54] have introduced an artificial, non-physical term  $+\eta\dot{e}_p$  where  $\eta>0$ , which allows for the conversion from a DAI [54, eqs.(22)(23)] into an ODE [54, eqs.(24)(25)]. In contrast, the approach presented by Kikuuwe and Fujimoto [30] is based on the implicit Euler discretization of (83)(84), of which the analytical solution can be obtained by using the relation (4).

A major difference between the penalty-based relaxation (83)(84) and the proposed relaxation scheme (64) is that, in (83)(84),  $\lambda$  is independent of M(q) and A(q). Thus, the solution is always unique in the penalty-based method. A downside of the penalty-based scheme is, as discussed in Section 3.4, its low accuracy; the original constraint (40) is never satisfied unless  $\Phi(q, \dot{q}, t) \equiv 0$ .

#### 5 Case Studies

This section shows some examples of the system described in the form (39)(40) and their relaxed representations of the form (39)(64).

#### 5.1 Planar Friction

Now we analyze the influence of the proposed relaxation scheme on the behavior of a simple system with Coulomb friction. Let us consider again the system (47)(48), which represents a point mass M > 0 subject to an external force  $f_e \in \mathbb{R}^2$  and a Coulomb friction force  $\lambda \in \mathbb{R}^2$ . Based on the approach presented in Section 4, (47)(48) can be relaxed as follows:

$$M\ddot{q} - f_e = \lambda \tag{85}$$

$$\ddot{q} + \frac{\dot{q}}{\delta} \in -\mathcal{N}_{F\mathcal{B}_2}(\lambda) \tag{86}$$

where  $\delta > 0$  is a small positive value. Note that (86) is equivalent to the following:

$$\lambda \in -F\operatorname{sgn}(\ddot{q} + \dot{q}/\delta). \tag{87}$$

When  $\dot{q} = 0$ , (87) reduces to the acceleration-level spatial friction constraint, which was discussed in [52, Sec. 3.2]. By eliminating  $\ddot{q}$  from (85) and (86), one obtains the following:

$$\frac{\lambda}{M} + \frac{f_e}{M} + \frac{\dot{q}}{\delta} \in -\mathcal{N}_{F\mathcal{B}_2}(\lambda), \tag{88}$$

which is, by the relation (4), equivalent to

$$\lambda = -\operatorname{proj}_{F\mathcal{B}_2}(f_e + M\dot{q}/\delta). \tag{89}$$

This means that the velocity  $\dot{q}$  evolves along the following ordinary differential equation:

$$M\ddot{q} = f_e - \text{proj}_{FB_0}(f_e + M\dot{q}/\delta). \tag{90}$$

One important feature of the original system (47)(48) is that  $\dot{q}$  converges to 0 in finite time as long as the external force  $f_e$  satisfies  $||f_e|| < F$ . Now, it is shown that, in the relaxed form (85)(86), or equivalently, (90),  $\dot{q} \to 0$  holds asymptotically as long as  $||f_e|| < F$ . It can be seen by the observation of the time derivative  $||\dot{q}||^2/2$ , which is obtained as follows:

$$\frac{d}{dt} \left( \frac{\|\dot{q}\|^2}{2} \right) = \frac{\dot{q}^T}{M} \left( f_e - \operatorname{proj}_{F\mathcal{B}_2} \left( f_e + \frac{M\dot{q}}{\delta} \right) \right) 
= \begin{cases}
-\|\dot{q}\|^2 / \delta & \text{if } \|f_e + M\dot{q}/\delta\| \le F \\
\frac{F\dot{q}^T}{M} \left( \frac{f_e}{F} - \frac{f_e + M\dot{q}/\delta}{\|f_e + M\dot{q}/\delta\|} \right) & \text{otherwise.} 
\end{cases} (91)$$

It is easy to prove that, when  $||f_e|| < F$ ,  $d(||\dot{q}||^2/2)/dt < 0$  is always satisfied for all  $\dot{q} \neq 0$ . Thus,  $\dot{q} \to 0$  is achieved as  $t \to \infty$  as long as  $||f_e|| \leq F$ , even under the non-zero external force  $f_e$ . This implies that the relaxation from (48) to (86) preserves the characteristics of having the static friction state.

It should be noted that (90) is exactly of the same form as the "model A" of Kikuuwe et al. [31], which is obtained by the implicit discretization of (44). Replacing  $\delta$  by the timestep size h exactly provides [31, eq.(26)]. This corresponds to the relation between the Baumgarte-like relaxation and implicit discretization,

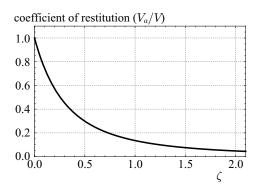


Fig. 4 Relation (104) between the coefficient of restitution  $V_a/V$  and  $\zeta$ .

discussed in Section 4.4. In contrast to this is the penalty-based relaxation of (48), which can be described as follows:

$$\lambda = K(e_t + \beta \dot{e}_t) \tag{92}$$

$$\dot{q} + \dot{e}_t \in -\mathcal{N}_{F\mathcal{B}_2}(\lambda). \tag{93}$$

This representation exactly corresponds to [54, eq.(17)] and the "model C" of [31, eqs.(39)(40)]. It should be noted that, unlike in the proposed relaxation (89),  $\lambda$  does not depend on  $f_e$  or M in (92)(93).

# 5.2 Relations to Impact Laws

Let us provide a relation between the parameter  $\zeta$  and the coefficient of restitution of Newton's impact law. Let us consider a one-dimensional system, in which a point mass M whose position is  $q \in \mathbb{R}$  in contact with a rigid surface at q = 0. The equation of motion of this system can be described as follows:

$$M\ddot{q} = \lambda + f_e \tag{94}$$

$$q \in -\mathcal{N}_{\mathbb{R}_{+}}(\lambda). \tag{95}$$

This is the special case of (39)(40) with  $n = m = m_p = 1$ ,  $U_{\varepsilon} = 1$ ,  $\Psi_p(q) = q$  and  $\mathcal{C} = \mathbb{R}_+$ . Based on the proposed approach, the constraint (95) can be relaxed into the following form:

$$\ddot{q} + \frac{2\zeta\dot{q}}{\delta} + \frac{q}{\delta^2} \in -\mathcal{N}_{\mathbb{R}_+}(\lambda). \tag{96}$$

Let us analyze the behavior of the system (94)(96) that is initialized by q = 0 and  $\dot{q} = -V$  at t = 0 where V > 0. This initial condition can be seen as the beginning of a collision, the end of the collision is the time at which  $\lambda = 0$ . The velocity  $V_a$  at the end of collision is needed to obtain the coefficient of restitution.

Under the condition  $\lambda > 0$ , the right-hand side of (96) is  $\{0\}$ , and thus the solution of (96) can be obtained as follows:

$$q_{\delta}(t) = -\delta V \Gamma_{\zeta}(t/\delta) \tag{97}$$

where

$$\Gamma_{\zeta}(\tau) \stackrel{\Delta}{=} \exp(-\zeta \tau) \frac{\sin(\tau \sqrt{1-\zeta^2})}{\sqrt{1-\zeta^2}}.$$
 (98)

Here, it should be noted that the function  $\Gamma_{\zeta}(\tau)$  does not depend of  $\delta$ , and is a continuous real function of  $\tau \geq 0$  and  $\zeta \geq 0$ , which is real even if  $\zeta > 1$  and is continuous even at  $\zeta = 1$  by the limit of  $\zeta \to 1$ . By using the first and second derivatives of  $\Gamma_{\zeta}(\tau)$ , one can write the velocity and the acceleration as follows:

$$\dot{q}_{\delta}(t) = -V \Gamma_{\zeta}'(t/\delta) \tag{99}$$

$$\ddot{q}_{\delta}(t) = -V \Gamma_{\mathcal{C}}^{"}(t/\delta)/\delta. \tag{100}$$

By using them and considering the relation (94) between  $\lambda$  and  $\ddot{q}$ , one can see that the collision terminates at the time:

$$t = t_{\delta} \stackrel{\Delta}{=} \{ t \text{ s.t. } M\ddot{q}_{\delta}(t) - f_e = 0 \} = \delta(\Gamma_{\zeta}^{"})^{-1} \left( \frac{-\delta f_e}{MV} \right)$$
 (101)

where  $(\Gamma''_{\zeta})^{-1}$  is the inverse mapping of  $\Gamma''_{\zeta}$ . Therefore, the velocity  $V_a$  at the time  $t_{\delta}$  is

$$V_a = -V \Gamma_{\zeta}' \left( (\Gamma_{\zeta}'')^{-1} \left( \frac{-\delta f_e}{MV} \right) \right). \tag{102}$$

Although the analytical form of the inverse map  $(\Gamma''_{\zeta})^{-1}$  is difficult to obtain, its value at zero can be obtained as follows:

$$(\Gamma_{\zeta}^{"})^{-1}(0) = \frac{\cos^{-1}(2\zeta^2 - 1)}{\sqrt{1 - \zeta^2}}.$$
 (103)

By using this, when  $\delta f_e$  is sufficiently small, one can relate  $\zeta$  and the coefficient of restitution  $V_a/V$  as follows:

$$\frac{V_a}{V} = \exp\left(-\frac{\zeta \cos^{-1}(2\zeta^2 - 1)}{\sqrt{1 - \zeta^2}}\right),$$
 (104)

which is shown in Fig. 4. This relation has already been obtained in previous studies [18, p.89] [47] where the contact point is assumed to have linear viscoelasticity. In contrast, the present analysis is derived from the non-physical, numerical relaxation, but it provides similar results due to the similarity in the form of equations.

Impact laws of two or more dimensional collisions, such as those investigated in [44,51], are more complicated, involving another one or more parameters that define the behaviors in the tangential direction. The relation between two- or three-dimensional impact laws, which may involve tangential impact, and the presented relaxation scheme is left as a subject for future study.

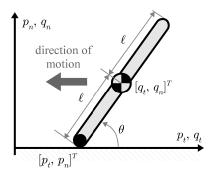


Fig. 5 Painlevé's example.

#### 5.3 Painlevé's Paradox

Here we show the application of the proposed relaxation scheme to the Painlevé's Paradox [24], in which a rigid rod is in frictional contact with a rigid horizontal surface, as illustrated in Fig. 5. The main point of this problem is that, in the rigid-body formalism, the system sometimes does not provide solutions unless discontinuous jumps in the velocity are permitted, and even when a solution exists, it may not be unique. Here we show how the presented relaxation scheme deals with this point.

As illustrated in Fig. 5, let us denote the coordinate of the gravity center of the rod by  $q = [q_t, q_n, \theta]^T$ . The position p of the contact point is written as

$$p \stackrel{\Delta}{=} \begin{bmatrix} p_t \\ p_n \end{bmatrix} \stackrel{\Delta}{=} \begin{bmatrix} q_t - \ell \cos \theta \\ q_n - \ell \sin \theta \end{bmatrix}$$
 (105)

where  $\ell$  is the half of the length of the rod. Without loss of generality, we assume  $\theta \in [0, \pi/2]$ . We also assume that  $p_n = 0$ ,  $\dot{p}_n = 0$ ,  $\dot{p}_t < 0$ , with which the uniqueness and existence of the solution are questioned [24].

The equation of motion of the system is described as follows:

$$M\ddot{q} = J(q)^T \lambda + f \tag{106}$$

$$\begin{bmatrix} \dot{p}_t \\ p_n \end{bmatrix} \in -\lim_{\varepsilon \to +0} \mathcal{N}_{\mathcal{F}}^{U_{\varepsilon}}(\lambda) \tag{107}$$

where

$$M \stackrel{\Delta}{=} \operatorname{diag}[m, m, m\ell^2/3] \tag{108}$$

$$J(q) \stackrel{\Delta}{=} \begin{bmatrix} 1 & 0 & \ell \sin \theta \\ 0 & 1 & -\ell \cos \theta \end{bmatrix} \tag{109}$$

$$f \stackrel{\Delta}{=} [0, -mg, 0]^T \tag{110}$$

$$U_{\varepsilon} \stackrel{\Delta}{=} \operatorname{diag}[1, 1/\varepsilon] \tag{111}$$

$$\mathcal{F} \stackrel{\Delta}{=} \left\{ \left[ \lambda_t, \lambda_n \right]^T \in \mathbb{R}^2 \, \middle| \, |\lambda_t| \le \mu \lambda_n \right\}. \tag{112}$$

Here, note that (107) is the same as (53), which was derived from (51)(52). By using the presented relaxation method, (107) is relaxed as follows:

$$\ddot{p} + \frac{2\zeta}{\delta}\dot{p} + \frac{1}{\delta^2} \begin{bmatrix} 0\\ p_n \end{bmatrix} \in -\lim_{\varepsilon \to +0} \mathcal{N}_{\mathcal{F}}^{U_{\varepsilon}}(\lambda)$$
 (113)

Thus, we obtain the form (65), or equivalently,

$$r(\delta, q, \dot{q}) \in \mathcal{C}(\lambda, q)$$
 (114)

where

$$C(\lambda, q) \stackrel{\Delta}{=} \lambda + A(q)^{-1} \left( \lim_{\varepsilon \to +0} \mathcal{N}_{\mathcal{F}}^{U_{\varepsilon}}(\lambda) \right)$$
 (115)

$$r(\delta, q, \dot{q}) \stackrel{\Delta}{=} r_a(q, \dot{q}) - \frac{2\zeta \dot{p}_t}{\delta} r_b(q) - \left(\frac{2\zeta \dot{p}_n}{\delta} + \frac{p_n}{\delta^2}\right) A(q)^{-1} \begin{bmatrix} 0\\1 \end{bmatrix}$$
(116)

$$A(q) \stackrel{\Delta}{=} J(q)^T M^{-1} J(q) \tag{117}$$

$$r_a(q, \dot{q}) \stackrel{\Delta}{=} \frac{mg}{4} \begin{bmatrix} 3\sin\theta\cos\theta \\ 4 - 3\cos^2\theta \end{bmatrix} - m\ell\dot{\theta}^2 \begin{bmatrix} \cos\theta \\ \sin\theta \end{bmatrix}$$
 (118)

$$r_b(q) \stackrel{\Delta}{=} A(q)^{-1} \begin{bmatrix} 1\\0 \end{bmatrix}. \tag{119}$$

Let us now discuss the problem (114) through a geometric consideration on  $\mathcal{C}(\lambda,q)$ . From (115), it is easy to see that  $\mathcal{C}(\lambda,q) = \{\lambda\}$  if  $\lambda \in \text{Int}\mathcal{F}$ . If  $\lambda \in \partial \mathcal{F} \setminus \{0\}$ ,  $\mathcal{C}(\lambda,q)$  is a half line that projects from  $\lambda$  and parallels  $r_b(q)$ , as illustrated in Fig. 6. If  $\lambda = 0$ ,  $\mathcal{C}(\lambda,q)$  is the half-space  $\mathcal{S}(q)$  in Fig. 6, of which the boundary parallels  $r_b(q)$ . In addition, because we are assuming  $\delta \to +0$ ,  $\dot{p}_t < 0$ ,  $\dot{p}_n = 0$  and  $p_n = 0$ ,  $r(\delta,q,\dot{q})$  is a infinitely far point on the half-line extending from  $r_a(q)$  in the direction of  $r_b(q)$ . This observation implies that the problem (114) has a unique solution if  $\mathcal{S}(q)$  does not overlap  $\mathcal{F}$ . The necessary and sufficient condition for this is

$$G_{\mathcal{B}}(q) \stackrel{\Delta}{=} [1, -\mu] r_b(q) > 0. \tag{120}$$

Moreover,  $r_a(q, \dot{q}) \in \mathcal{S}(q)$  is satisfied if and only if

$$G_A(q,\dot{q}) \stackrel{\Delta}{=} [0,1]A(q)r_a(q,\dot{q}) < 0$$
 (121)

is satisfied. That is, under the condition of  $G_{\mathcal{B}}(q) > 0$ , the solution of (114) is  $\lambda = 0$  if  $G_{\mathcal{A}}(q,\dot{q}) < 0$ , and is a particular value on  $\partial \mathcal{F}$  if  $G_{\mathcal{A}}(q,\dot{q}) > 0$ . Note that  $G_{\mathcal{A}}(q,\dot{q})$  and  $G_{\mathcal{B}}(q)$  defined here correspond to  $\mathcal{A}$  and  $\mathcal{B}$  defined in [24], respectively.

The problem is complicated when  $G_{\mathcal{B}}(q) < 0$ , i.e.,  $\mathcal{S}(q)$  and  $\mathcal{F}$  overlap each other, as illustrated in Fig. 7. In such a case,  $r(\delta, q, \dot{q})$  is in  $\mathrm{Int}\mathcal{F}$  as  $\delta \to +0$ , and thus  $\lambda = r(\delta, q, \dot{q}) \in \mathrm{Int}\mathcal{F}$  is a solution. This contradicts the assumption that the rod is slipping with  $\dot{p}_t < 0$ . This contradiction can be resolved by supposing that the rod instantaneously sticks due to the infinitely large  $\lambda$ , which constitutes a tangential impact [16, Sec.5.5]. This instantaneous state transition is sometimes referred to as a dynamic jamming [43]. Another important observation is that, when  $r_a(q, \dot{q}) \in \mathcal{S}$ , i.e.,  $G_{\mathcal{A}}(q, \dot{q}) < 0$ , the problem has three solutions of  $\lambda$ , which are  $\lambda_1 = r(\delta, q, \dot{q})$ , a  $\lambda_2$  on  $\partial \mathcal{F}$ , and  $\lambda_3 = 0$ , as illustrated in Fig. 7. These solutions

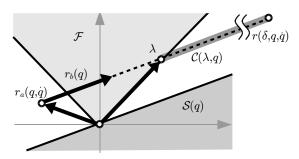


Fig. 6 Geometric interpretation of (114) of the case of  $G_{\mathcal{A}}(q,\dot{q}) > 0$  and  $G_{\mathcal{B}}(q) > 0$ , where the unique solution  $\lambda$  exists.

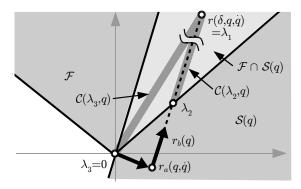


Fig. 7 Geometric interpretation of (114) of the case of  $G_{\mathcal{A}}(q,\dot{q}) < 0$  and  $G_{\mathcal{B}}(q) < 0$ , where (114) has three solutions:  $\lambda_1$ ,  $\lambda_2$  and  $\lambda_3$ .

correspond to sticking, slipping, and detachment, respectively. These observations are consistent with those of [24].

One important feature of the analysis in this section, based on the presented relaxation scheme, is that it includes both slipping and sticking by dealing with the effect of  $\dot{p}_t$  as a directional infinity. This allows geometric consideration on the problem as illustrated in Fig. 6 and Fig. 7, and both the interior and the boundary of the friction cone  $\mathcal{F}$  can be taken into account. This point is in contrast to the analysis of [24,49], which focuses the slipping state, in which the force  $\lambda$  is assumed to stay on the boundary of the friction cone  $\mathcal{F}$ .

#### 6 Conclusions

This article has proposed a new representation of mechanical systems involving frictional unilateral constraints. The representation is of the form of a differential algebraic inclusion (DAI), and it includes the conventional DAE representation employing Lagrange multipliers as its special case. The new representation is based on a normal cone with a singular norm metric, which is a limit of a family of normal cones with parameterized non-Euclidean norm metrics.

The paper has also presented a relaxed version of the aforementioned DAI representation. The relaxed approximation is also a DAI, but it can be algebraically equivalent to an ODE if a particular algebraic problem has a unique solution. It can be viewed as a generalization of the Baumgarte stabilization method, which is originally for equality constraints. A main benefit of the presented representation is that it can be subject to various analysis in the continuous-time domain. From the presented representation, one can derive some mathematical expressions that are similar to those in previous studies on time-stepping and event-driven schemes. That is, previous mathematical expressions in the discrete time or at different kinematic levels can now be interpreted in the continuous time in a unified framework.

The whole discussion of the paper has been based on the assumption that the Delassus operator A(q) and the mass matrix M(q) are non-singular. It has been known that singular Delassus operators [23] can be caused by redundant constraints and that singular mass matrices [17,23] can be resulted from redundant coordinates. Further analysis will be needed to extend the scheme to be able to deal with such systems. Another open problem is to relate the presented representations to impact laws. In addition, extensions to more sophisticated models, such as those including rotational frictional contacts and area contacts with pressure distribution [36], may need to be considered in future studies.

#### References

- Acary, V.: Higher order event capturing time-stepping schemes for nonsmooth multibody systems with unilateral constraints and impacts. Applied Numerical Mathematics 62(10), 1259–1275 (2012)
- Acary, V.: Projected event-capturing time-stepping schemes for nonsmooth mechanical systems with unilateral contact and Coulomb's friction. Computer Methods in Applied Mechanics and Engineering 256(1), 224–250 (2013)
- 3. Acary, V., Brogliato, B.: Numerical Methods for Nonsmooth Dynamical Systems: Applications in Mechanics and Electronics, Lecture Notes in Applied and Computational Mechanics, vol. 35. Springer (2008)
- Acary, V., Brogliato, B., Goeleven, D.: Higher order Moreau's sweeping process: mathematical formulation and numerical simulation. Mathematical Programming 113(1), 133–217 (2008)
- Acary, V., Cadoux, F., Lemaréchal, C., Malick, J.: A formulation of the linear discrete Coulomb friction problem via convex optimization. ZAMM - Journal of Applied Mathematics and Mechanics 91(2), 155–175 (2011)
- Alart, P., Curnier, A.: A mixed formulation for frictional contact problems prone to newton like solution methods. Computer Methods in Applied Mechanics and Engineering 92(3), 353–375 (1991)
- Anitescu, M.: Optimization based simulation of nonsmooth rigid multibody. Mathematical Programming 105(1), 113–143 (2006)
- Anitescu, M., Potra, F.A.: Formulating dynamic multi-rigid-body contact problems with friction as solvable linear complementarity problems. Nonlinear Dynamics 14(3), 231–247 (1997)
- Anitescu, M., Tasora, A.: An iterative approach for cone complementarity problems for nonsmooth dynamics. Computational Optimization and Applications 47(2), 207–235 (2010)
- 10. Arnold, M., Brüls, O.: Convergence of the generalized- $\alpha$  scheme for constrained mechanical systems. Multibody System Dynamics 18(2), 185–202 (2007)
- Ascher, U.M., Chin, H., Petzold, L.R., Reich, S.: Stabilization of constrained mechanical systems with DAEs and invariant manifolds. Mechanics of Structures and Machines 23(2), 135–157 (1995)

- Bauchau, O.A., Laulusa, A.: Review of contemporary approaches for constraint enforcement in multibody systems. Journal of Computational and Nonlinear Dynamics 3(1), 011005 (2007)
- 13. Baumgarte, J.: Stabilization of constraints and integrals of motion in dynamical systems. Computer Methods in Applied Mechanics and Engineering 1(1), 1–16 (1972)
- Bertails-Descoubes, F., Cadoux, F., Daviet, G., Acary, V.: A nonsmooth Newton solver for capturing exact Coulomb friction in fiber assemblies. ACM Transactions on Graphics 30(1), 6:1–6:14 (2011)
- 15. Bonnefon, O., Daviet, G.: Quartic formulation of Coulomb 3D frictional contact. Tech. rep., INRIA Technical Report, RT-0400 (2011)
- Brogliato, B.: Nonsmooth Mechanics: Models, Dynamics and Control, second edn. Springer (1999)
- Brogliato, B., Goeleven, D.: Singular mass matrix and redundant constraints in unilaterally constrained Lagrangian and Hamiltonian systems. Multibody System Dynamics 35(1), 39–61 (2015)
- Chatterjee, A.: Rigid body collisions: Some general considerations, new collision laws, and some experimental data. Ph.D. thesis, Cornell University (1997)
- Daviet, G., Bertails-Descoubes, F., Boissieux, L.: A hybrid iterative solver for robustly capturing Coulomb friction in hair dynamics. ACM Transactions on Graphics 30(6), 139:1–139:11 (2011)
- De Saxcé, G., Feng, Z.Q.: New inequality and functional for contact with friction: The implicit standard material approach. Mechanics of Structures and Machines 19(3), 301– 325 (1991)
- De Saxcé, G., Feng, Z.Q.: The bipotential method: A constructive approach to design the complete contact law with friction and improved numerical algorithms. Mathematical and Computer Modelling 28(4-8), 225–245 (1998)
- 22. Flores, P., Machado, M., Seabra, E., da Silva, M.T.: A parametric study on the Baumgarte stabilization method for forward dynamics of constrained multibody systems. Transactions of ASME: Journal of Computational and Nonlinear Dynamics 6(1), 011019 (2011)
- García de Jalón, J., Gutiérrez-López, M.D.: Multibody dynamics with redundant constraints and singular mass matrix: existence, uniqueness, and determination of solutions for accelerations and constraint forces. Multibody System Dynamics 30(3), 311–341 (2013)
- Génot, F., Brogliato, B.: New results on Painlevé paradoxes. European Journal of Mechanics A/Solids 18(4), 653–677 (1999)
- Glocker, C., Pfeiffer, F.: Complementarity problems in multibody systems with planar friction. Archive of Applied Mechanics 63(7), 452–463 (1993)
- Haddouni, M., Acary, V., Beley, J.D.: Comparison of index-3, index-2 and index-1 DAE solvers for nonsmooth multibody systems with unilateral and bilateral constraints. In: Proceedings of ECCOMAS Thematic Conference on Multibody Dynamics 2013, pp. 133– 142 (2013)
- Jean, M.: The non-smooth contact dynamics method. Computer Methods in Applied Mechanics and Engineering 177(3-4), 235–257 (1999)
- Joli, P., Séguy, N., Feng, Z.Q.: A modular modeling approach to simulate interactively multibody systems with a Baumgarte/Uzawa formulation. Transactions of ASME: Journal of Computational and Nonlinear Dynamics 3(1), 011011 (2007)
- Kanno, Y., Martins, J.A.C., Pinto da Costa, A.: Three-dimensional quasi-static frictional contact by using second-order cone linear complementarity problem. International Journal for Numerical Methods in Engineering 65(1), 62–83 (2006)
- Kikuuwe, R., Fujimoto, H.: Incorporating geometric algorithms in impedance- and admittance-type haptic rendering. In: Proceedings of the Second Joint Eurohaptics Conference and Symposium on Haptic Interfaces for Virtual Environment and Teleoperator Systems (World Haptics Conference 2007), pp. 249–254 (2007)
- Kikuuwe, R., Takesue, N., Sano, A., Mochiyama, H., Fujimoto, H.: Admittance and impedance representations of friction based on implicit Euler integration. IEEE Transactions on Robotics 22(6), 1176–1188 (2006)
- Kim, Y., Kim, S.H., Kwak, Y.K.: Dynamic analysis of a nonholonomic two-wheeled inverted pendulum robot. Journal of Intelligent and Robotic Systems 44(1), 25–46 (2005)
- Klarbring, A.: A mathematical programming approach to three-dimensional contact problems with friction. Computer Methods in Applied Mechanics and Engineering 58(2), 175–200 (1986)

- 34. Klarbring, A., Björkman, G.: A mathematical programming approach to contact problems with friction and varying contact surface. Computers & Structures 30(5), 1185–1198 (1988)
- 35. Kobilarov, M., Crane, K., Desbrun, M.: Lie group integrators for animation and control of vehicles. ACM Transactions on Graphics **28**(1), 16:1–16:14 (2009)
- 36. Leine, R.I., Glocker, C.: A set-valued force law for spatial Coulomb-Contensou friction. European Journal of Mechanics A/Solids **22**(2), 193–216 (2003)
- 37. Leine, R.I., Van Campen, D.H., Glocker, C.: Nonlinear dynamics and modeling of various wooden toys with impact and friction. Journal of Vibration and Control 9(1-2), 25–78 (2003)
- 38. Lunk, C., Simeon, B.: Solving constrained mechanical systems by the family of Newmark and  $\alpha$ -methods. ZAMM Journal of Applied Mathematics and Mechanics **86**(10), 772–784 (2006)
- Marquis-Favre, W., Bideaux, E., Scavarda, S.: A planar mechanical library in the AMESim simulation software. part I: Formulation of dynamics equations. Simulation Modelling Practice and Theory 14(1), 25–46 (2006)
- Mazhar, H., Heyn, T., Pazouki, A., Melanz, D., Seidl, A., Bartholomew, A., Tasora, A., Negrut, D.: Chrono: a parallel multi-physics library for rigid-body, flexible-body, and fluid dynamics. Mechanical Sciences 4(1), 49–64 (2013)
- Moreau, J.J.: Unilateral contact and dry friction in finite freedom dynamics. In: J. Moreau,
   P.D. Panagiotopoulos (eds.) Nonsmooth Mechanics and Applications, pp. 1–82. Springer
- Nakaoka, S., Hattori, S., Kanehiro, F., Kajita, S., Hirukawa, H.: Constraint-based dynamics simulator for humanoid robots with shock absorbing mechanisms. In: Proceedings of the 2007 IEEE/RSJ International Conference on Intelligent Robots and Systems, pp. 3641–3647 (2007)
- Or, Y., Rimon, E.: Investigation of Painlevé's paradox and dynamic jamming during mechanism sliding motion. Nonlinear Dynamics 67(2), 1647–1668 (2012)
- Payr, M., Glocker, C.: Oblique frictional impact of a bar: Analysis and comparison of different impact laws. Nonlinear Dynamics 41(4), 361–383 (2005)
- 45. Pfeiffer, F.: Unilateral problems of dynamics. Archives of Applied Mechanics **69**(8), 503–527 (1999)
- Schindler, T., Acary, V.: Timestepping schemes for nonsmooth dynamics based on discontinuous Galerkin methods: Definition and outlook. Mathematics and Computers in Simulation 95, 180–199 (2013)
- Schwager, T., Pöschel, T.: Coefficient of restitution and linear-dashpot model revisited. Granular Matter 9(6), 465–469 (2007)
- 48. Silcowitz, M., Niebe, S., Erleben, K.: Interactive rigid body dynamics using a projected Gauss-Seidel subspace minimization method. In: P. Richard, J. Braz (eds.) Computer Vision, Imaging and Computer Graphics. Theory and Applications, Communications in Computer and Information Science, vol. 229, pp. 218–229. Springer (2011)
- Song, P., Kraus, P., Kumar, V., Dupont, P.: Analysis of rigid-body dynamic models for simulation of systems with frictional contacts. Transactions of ASME: Journal of Applied Mechanics 68(1), 118–128 (2001)
- 50. Stewart, D.E., Trinkle, J.C.: An implicit time-stepping scheme for rigid body dynamics with inelastic collisions and Coulomb friction. International Journal for Numerical Methods in Engineering 39(15), 2673–2691 (1996)
- 51. Stronge, W.J.: Smooth dynamics of oblique impact with friction. International Journal of Impact Engineering 51, 36–49 (2013)
- Studer, C., Glocker, C.: Representation of normal cone inclusion problems in dynamics via non-linear equations. Archive of Applied Mechanics 76(5-6), 327–348 (2006)
- 53. van der Schaft, A.J., Schumacher, J.M.: Complementarity modeling of hybrid systems. IEEE Transactions on Automatic Control **43**(4), 483–490 (1998)
- Xiong, X., Kikuuwe, R., Yamamoto, M.: A differential-algebraic method to approximate nonsmooth mechanical systems by ordinary differential equations. Journal of Applied Mathematics 2013, Article ID 320276 (2013)