

Uncertain Logical Gates in Possibilistic Networks. An Application to Human Geography

Didier Dubois, Giovanni Fusco, Henri Prade, Andrea G. B. Tettamanzi

▶ To cite this version:

Didier Dubois, Giovanni Fusco, Henri Prade, Andrea G. B. Tettamanzi. Uncertain Logical Gates in Possibilistic Networks. An Application to Human Geography. Scalable Uncertainty Management, Sep 2015, Québec, QC, Canada. pp.249-263, 10.1007/978-3-319-23540-0_17. hal-01203515

HAL Id: hal-01203515 https://inria.hal.science/hal-01203515

Submitted on 23 Sep 2015

HAL is a multi-disciplinary open access archive for the deposit and dissemination of scientific research documents, whether they are published or not. The documents may come from teaching and research institutions in France or abroad, or from public or private research centers. L'archive ouverte pluridisciplinaire **HAL**, est destinée au dépôt et à la diffusion de documents scientifiques de niveau recherche, publiés ou non, émanant des établissements d'enseignement et de recherche français ou étrangers, des laboratoires publics ou privés.

Uncertain Logical Gates in Possibilistic Networks. An Application to Human Geography

Didier Dubois¹, Giovanni Fusco², Henri Prade¹, and Andrea Tettamanzi³

 ¹ IRIT – CNRS, 118, route de Narbonne, Toulouse, France
 ² Univ. Nice Sophia Antipolis/CNRS, ESPACE, UMR7300, Nice, France
 ³ Univ. Nice Sophia Antipolis/CNRS, I3S, UMR7271, Sophia Antipolis, France dubois@irit.fr, fusco@unice.fr, prade@irit.fr, andrea.tettamanzi@unice.fr

Abstract. Possibilistic networks offer a qualitative approach for modeling epistemic uncertainty. Their practical implementation requires the specification of conditional possibility tables, as in the case of Bayesian networks for probabilities. This paper presents the possibilistic counterparts of the noisy probabilistic connectives (and, or, max, min, ...). Their interest is illustrated on an example taken from a human geography modeling problem. The difference of behaviors in some cases of some possibilistic connectives, with respect to their probabilistic analogs, is discussed in details.

1 Introduction

Bayesian networks [11] can be built in two ways: statistical and subjective. In the first case, a supposedly large dataset involving a number of variables is available, and the Bayesian network is obtained by some machine learning procedure. The probability tables thus obtained have a frequentist flavor, and the simplest network possible is searched for. On the contrary, Bayesian networks can be specified using expert knowledge. In this case, the structure of a network relating the variables is first given, often relying on causal connections between variables and conditional independence relations the expert is aware of. Then probability tables must be filled by the expert. They consist, for each variable in the network, of conditional probabilities for that variable, conditioned on each configuration of its parent variables. Note that, even if causal relations as perceived by the expert are instrumental in building a simple and interpretable network, the joint probability distribution obtained by combining the probability tables no longer accounts for causality. Another difficulty arises for causality-based Bayes networks: if variables are not binary and/or the number of parent variables is more than two, the task of eliciting numerical probability tables becomes tedious, if not impossible to fulfill. Indeed, the number of probability values to be supplied increases exponentially with the number of parent variables.

To alleviate the elicitation task, the notion of noisy logical gate (or connective) has been introduced, based on the assumption of independent causal influences that can be combined. As a result, one small conditional probability table is elicited per parent variable, and the probability table of each variable given its parents is obtained by combining these small tables by a so-called noisy connective [6, 10], which may include a so-called leakage factor summarizing the causal effect of variables not explicitly present in the network.

While the notion of noisy connective solves the combinatorial problem of collecting many probability values to a large extent, the issue remains that people cannot always provide precise probability assessments. Let alone the fact that the probability scale is too fine-grained for human perception of belief or frequencies, some conditional probability values may be ill-known or plainly unknown to the experts. The usual Bayesian recommendation in the latter case is to use uniform distributions, but it is well-known that these do not properly model ignorance. Alternatively, one may use imprecise probability networks (called credal networks) [12], qualitative Bayesian networks [14] or possibilistic networks [3]. While the two first options extend probabilistic networks to ill-known parameters (with an interval-based approach for the former and an ordinal approach for the latter), possibilistic networks represent a more drastic departure from probabilistic networks. In their qualitative version, possibilistic networks can be defined on a finite chain of possibility values and do not refer to numerical values. This feature may make the collection of expert information on conditional tables easier than requiring precise numbers obeying the laws of probability.

In this paper, we propose possibilistic counterparts of noisy connectives of probabilistic networks. As possibilistic uncertainty is merely epistemic and due to a lack of information, we shall speak of *uncertain connectives*. After recalling probabilistic networks with noisy gates, we present the corresponding approach for possibilistic networks and present various uncertain gates, especially the AND, OR, MAX, and MIN functions.⁴ Finally, the approach, including algorithmic issues, is illustrated on a belief network stemming from an application to human geography.

2 Probabilistic Networks with Independent Causal Influences

Consider a set of independent variables X_1, \ldots, X_n that influence the value of a variable Y. In the ideal case, there is a deterministic function f such that $Y = f(X_1, X_2, \ldots, X_n)$. In order to account for uncertainty, one may assume the existence of intermediary variables Z_1, \ldots, Z_n , such that Z_i expresses the fact that X_i will have a causal influence on Y, and to what extent (Z_i has the same domain as Y). It is assumed that the relation between X_i and Z_i is probabilistic and that X_i is independent of other variables given Z_i . Besides, we consider the deterministic function as affected by the auxiliary variables Z_i only. In other words, we get a probabilistic network such that

$$P(Y, Z_1, \dots, Z_n, X_1, X_2, \dots, X_n) = P(Y, Z_1, \dots, Z_n) \cdot \prod_{i=1}^n P(Z_i \mid X_i), \quad (1)$$

⁴ The idea of possibilistic uncertain gates was first considered empirically by [13] directly in the setting of possibilistic logic, at a time where possibilistic networks had not yet been introduced. It seems that the question of possibilistic uncertain gates has not been reconsidered ever since, if we except a recent study in the broader setting of imprecise probabilities [1] and a preliminary outline in French by the authors [4].

where $P(Y, Z_1, ..., Z_n) = 1$ if $Y = f(Z_1, Z_2, ..., Z_n)$ and 0 otherwise. This is called a noisy function. In particular, notice that the dependence tables between Y and $X_1, ..., X_n$ can now be obtained by combining simple conditional probability distributions pertaining to single factors:

$$P(y \mid x_1, \dots, x_n) = \sum_{z_1, \dots, z_n: y = f(z_1, \dots, z_n)} \prod_{i=1}^n P(z_i \mid x_i).$$
(2)

~

This is the assumption of *independence of causal influence* (ICI) [6]. In the case of Boolean variables, it is assumed that $P(z_i = 0 | x_i = 0) = 1$ (no cause, no effect), while $P(z_i = 0 | x_i = 1)$ can be positive (the effect may or may not appear when the cause is present).

Canonical ICI models are obtained by means of specific choice of the function f. For instance, if all variables are Boolean, f will be a logical connective. In this case, we speak of noisy OR $(f = \lor)$, noisy AND $(f = \land)$; if the range of the Z_i 's and Y is a totally ordered set, usual gates are the noisy MAX $(f = \max)$, or MIN $(f = \min)$.

The approach may be further refined by allowing f to summarize the potential effect of external variables not taken into account: this is the leaky model. Now, Y also depends on a leak variable Z_{ℓ} not explicitly related to specifically identified causes, i.e., $Y = f(Z_1, Z_2, \ldots, Z_n, Z_{\ell})$. The domain of Z_{ℓ} is supposed to be the range of f, i.e., the domain of Y and this variable is independent of the other ones. Hence, the leakage model may be written as:

$$P(Y, Z_1, \dots, Z_n, Z_\ell, X_1, \dots, X_n) = P(Y, Z_1, \dots, Z_n) \cdot P(Z_\ell) \cdot \prod_{i=1}^n P(Z_i \mid X_i),$$

so that

$$P(y \mid x_1, \dots, x_n) = \sum_{z_1, \dots, z_n, z_\ell : y = f(z_1, \dots, z_n, z_\ell)} P(z_\ell) \cdot \prod_{i=1}^n P(z_i \mid x_i).$$
(3)

For instance, in the case of Boolean variables, $P(y = 1 | x_1 = 0, ..., x_n = 0)$ may be positive due to such external causes.

We will now turn to the question whether the same kind of ICI approach can be used to elicit possibilistic networks as well.

3 Canonical Possibilistic Networks

Possibility theory [7, 16] is based on maxitive set functions associated to possibility distributions. Formally, given a universe of discourse U, a possibility distribution $\pi : U \rightarrow [0, 1]$ pertains to a variable X ranging on U and represents the available (incomplete) information about the more or less possible values of X, assumed to be single-valued. Thus, $\pi(u) = 0$ means that X = u is impossible. The consistency of information is expressed by the normalization of $\pi : \exists u \in U, \pi(u) = 1$, namely, at least one value is fully possible for X. Distinct values u and u' may be simultaneously possible at degree 1. A state of complete ignorance is represented by the distribution $\pi_{?}(u) = 1, \forall u \in U$. A possibility measure of an event $A \subseteq U$ is defined by

$$\Pi(A) = \sup_{u \in A} \pi(u).$$

Possibility measures are maxitive, i.e.,

$$\forall A, \forall B, \Pi(A \cup B) = \max(\Pi(A), \Pi(B))$$

The underlying assumption is that the agent focuses on most plausible values, neglecting other ones. A dual measure of necessity $N(A) = 1 - \Pi(U \setminus A)$ expresses the certainty of event A as the impossibility of non-A.

A possibilistic network [2, 3] has the same structure as a Bayesian network. The joint possibility for n variables linked by an acyclic directed graph is defined by

$$\pi(x_1, \ldots, x_n) = *_{i=1,\ldots,n} \pi(x_i \mid pa(X_i)),$$

where x_i is an instantiation of the variable X_i , and $pa(X_i)$ an instantiation of the parent variables of X_i . The operation * is the minimum (in the qualitative case) or the product (in the numerical case).

Deterministic models $Y = f(X_1, ..., X_n)$ are defined as in the probabilistic case:

$$\pi(y \mid x_1, \dots, x_n) = \begin{cases} 1 & \text{if } y = f(x_1, \dots, x_n); \\ 0 & \text{otherwise.} \end{cases}$$
(4)

Let us define possibilistic models with *independent causal influences* (ICI). We use a deterministic function $Y = f(Z_1, ..., Z_n)$ with n intermediary causal variables Z_i , as for the probabilistic models. Now, $\pi(y | x_1, ..., x_n)$ is of the form:

$$\pi(y \mid z_1, \ldots, z_n) * \pi(z_1, \ldots, z_n \mid x_1, \ldots, x_n),$$

where $\pi(y \mid z_1, \ldots, z_n)$ obeys Equation 4. Again, each variable Z_i only depends (in an uncertain way) on the variable X_i . Thus, we have $\pi(z_1, \ldots, z_n \mid x_1, \ldots, x_n) = *_{i=1,\ldots,n} \pi(z_i \mid x_i)$. This leads to the equality

$$\pi(y \mid x_1, \dots, x_n) = \max_{\substack{z_1, \dots, z_n : y = f(z_1, \dots, z_n)}} *_{i=1, \dots, n} \pi(z_i \mid x_i),$$
(5)

whose similarity with Eq. 2 is striking. Notice that, when $* = \min$, Eq. 5 boils down to applying the extension principle [16] to function f, assuming fuzzy-valued inputs F_1, \ldots, F_n , where the membership function of F_i is defined by $\mu_{F_i}(z_i) = \pi(z_i \mid x_i)$.

In case we suppose that y depends also in an uncertain way on other causes summarized by a leak variable Z_{ℓ} , then the counterpart of Eq. 3 reads:

$$\pi(y \mid x_1, \dots, x_n) = \max_{z_1, \dots, z_n, z_\ell : y = f(z_1, \dots, z_n, z_\ell)} *_{i=1, \dots, n} \pi(z_i \mid x_i) * \pi(z_\ell).$$
(6)

In the following, we provide a detailed analysis of possibilistic counterparts of noisy gates.

3.1 Uncertain OR and AND Gates

The variables are assumed to be Boolean (i.e., Y = y or $\neg y$, etc.). The uncertain OR (counterpart of the probabilistic "noisy OR") assumes that $X_i = x_i$ for at least one variable X_i represents a sufficient cause for getting Y = y, and $Z_i = z_i$ indicates that $X_i = x_i$ has caused Y = y. This gives $f(Z_1, \ldots, Z_n) = \bigvee_{i=1}^n Z_i$. The uncertainty indicates that the causes may fail to produce their effects. $Z_i = \neg z_i$ indicates that $X_i = x_i$ did not cause Y = y due to the presence of some inhibitor that prevents the effect from taking place. We assume it is more possible that $X_i = x_i$ causes Y = y than the opposite (otherwise one could not say that $X_i = x_i$ is sufficient for causing Y = y). Then we must define $\pi(z_i \mid x_i) = 1$ and $\pi(\neg z_i \mid x_i) = \kappa_i < 1$. Besides, $\pi(z_i \mid \neg x_i) = 0$, since when X_i is absent, it does not cause y. Hence the causal elementary possibility table:

$$\frac{\frac{\pi(Z_i|X_i) |x_i| \neg x_i}{z_i | 1 | 0}}{\neg z_i | \kappa_i | 1}$$

Note that in the case of a probabilistic network, $\pi(z_i | x_i)$ is replaced by $1 - \kappa_i$ in the above table. We can then obtain the table of the conditional possibility distribution $\pi(Y | X_1, \ldots, X_n)$ by means of Eq. 5:

$$\pi(y \mid X_1, \dots, X_n) = \max_{\substack{z_1, \dots, z_n: z_1 \lor \dots \lor z_n = 1 \\ i = 1}} *_{i=1}^n \pi(z_i \mid X_i)} = \max_{\substack{i = 1 \\ z_1, \dots, z_n: z_1 \lor \dots \lor z_n = 0 \\ z_1, \dots, z_n: z_1 \lor \dots \lor z_n = 0}} *_{i=1}^n \pi(z_i \mid X_i)} = \pi(\neg z_1 \mid X_1) * \dots * \pi(\neg z_n \mid X_n).$$

Let us denote by \mathbf{x} a configuration of (X_1, \ldots, X_n) , and let $I_+(\mathbf{x}) = \{i : X_i = x_i\}$ and $I_-(\mathbf{x}) = \{i : X_i = \neg x_i\}$. Then we get:

- $\pi(\neg y \mid \mathbf{x}) = *_{i=1,...,n} \pi(\neg z_i \mid X_i = \mathbf{x}_i) = *_{i \in I_+(\mathbf{x})} \kappa_i;$ - $\pi(y \mid \mathbf{x}) = 1$ when $\mathbf{x} \neq (\neg x_1, ..., \neg x_n);$ - $\pi(\neg y \mid \neg x_1, ..., \neg x_n) = 1, \pi(y \mid \neg x_1, ..., \neg x_n) = 0: \neg y$ (no effect) can be obtained for sure only if all the causes are absent.

For n = 2, this gives the conditional tables:

$$\frac{\pi(y \mid X_1 X_2) \mid x_1 \mid \neg x_1}{x_2 \quad 1 \quad 1} \quad \frac{\pi(\neg y \mid X_1 X_2) \mid x_1 \quad \neg x_1}{x_2 \quad \kappa_1 \ast \kappa_2 \quad \kappa_2} \\ \frac{\pi(\neg y \mid X_1 X_2) \mid x_1 \quad \neg x_1}{\neg x_2 \quad \kappa_1 \quad 1}$$

More generally, if there are n causes, we have to provide the values of n parameters κ_i .

For the uncertain OR with leak, we now assume that $f(Z_1, \ldots, Z_n) = \bigvee_{i=1}^n Z_i \vee Z_\ell$, where Z_ℓ is an unknown external cause. We assign $\pi(z_\ell) = \kappa_\ell < 1$ considering that z_ℓ is not a usual cause. We thus obtain

 $- \pi(\neg y \mid \mathbf{x}) = *_{i=1,...,n} \pi(\neg z_i \mid X_i = \mathbf{x}_i) * \pi(\neg z_\ell) = *_{i \in I_+(\mathbf{x})} \kappa_i;$ $- \pi(y \mid \mathbf{x}) = 1, \text{ if } \mathbf{x} \neq (\neg x_1, ..., \neg x_n);$ $- \pi(\neg y \mid \neg x_1, ..., \neg x_n) = 1;$ - $\pi(y \mid \neg x_1, \dots, \neg x_n) = \kappa_\ell$ (even if the causes x_i are absent, there is still a possibility for having Y = y, namely if the external cause is present).

Indeed, we get (letting $\neg x = \neg x_1, \ldots, \neg x_n$),

$$\pi(y \mid \neg x_1, \dots, \neg x_n) = \max(\pi(y \mid \neg x, z_\ell) * \pi(z_\ell), \pi(y \mid \neg x, \neg z_\ell) * \pi(\neg z_\ell)))$$

= max(1 * \kappa_\ell, 0 * 1) = \kappa_\ell.

For n = 2, the conditional table becomes:

$$\frac{\pi(y \mid X_1 X_2) \mid x_1 \mid \neg x_1}{x_2 \quad 1 \quad 1} \qquad \frac{\pi(\neg y \mid X_1 X_2) \mid x_1 \quad \neg x_1}{x_2 \quad \kappa_1 \ast \kappa_2 \quad \kappa_2} \\ \frac{\pi(\neg y \mid X_1 X_2) \mid x_1 \quad \neg x_1}{\gamma x_2 \quad \kappa_1 \quad 1 \quad 1}$$

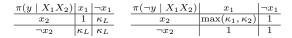
The only 0 entry has been replaced by the leakage coefficient. For n causes, we have now to provide the values of n + 1 parameters κ_i .

The uncertain AND (counterpart of the probabilistic "noisy AND") uses the same local conditional tables but it assumes that $X_i = x_i$ represents a *necessary* cause for Y = y. We again build the conditional possibility table $\pi(Y \mid X_1, \ldots, X_n)$ by means of Eq. 5 with $f(Z_1, \ldots, Z_n) = \bigwedge_{i=1}^n Z_i$. Thus, we find

- $\pi(\neg y \mid x_1, \dots, x_n) = \max_{z_1, \dots, z_n: \neg y = z_1 \land \dots \land z_n} *_{i=1}^n \pi(z_i \mid x_i) = \max_{i=1}^n \pi(\neg z_i \mid x_i) = \max_{i=1}^n \kappa_i;$
- $\pi(y \mid x_1, \ldots, x_n) = 1;$
- $\pi(\neg y \mid \mathbf{x}) = 1, \pi(y \mid \mathbf{x}) = 0$ if $\mathbf{x} \neq (x_1, \dots, x_n)$ (if at least one of the causes is absent, the effect is necessarily absent).

For n = 2, Eq. 5 yields the conditional tables:

More generally, if there are *n* causes, we have to assess *n* values for the parameters κ_i . The case of the uncertain AND with leak corresponds to the possibility $\pi(z_L) = \kappa_L < 1$ that an external factor $Z_L = z_L$ causes Y = y independently of the values of the X_i . Namely $f(Z_1, \ldots, Z_n, Z_L) = (\bigwedge_{i=1}^n Z_i) \lor Z_L$. For n = 2, Eq. 5 then gives the conditional tables:



3.2 Comparison with Probabilistic Gates

It is interesting to compare the possibilistic and probabilistic tables. Consider those of the noisy OR [6], where $\kappa_i = P(\neg z_i \mid x_i)$:

There is an important difference between the behaviors of uncertain and noisy OR if $* = \min$. In the possibilistic tables, we see (using the associated necessity measure N, and Boolean notations for the instantiations of x_1 and x_2) that $N(y \mid 11) = \max(N(y \mid 10), N(y \mid 01))$ while $P(y \mid 11) > \max(P(y \mid 10), P(y \mid 01))$, so that the presence of two causes does not reinforce the certainty of the effect wrt the presence of the most influential cause. Hence qualitative possibility networks will be less expressive than probabilistic networks. If * = product, $N(y \mid 11) = 1 - \kappa_1 \kappa_2 > \max(N(y \mid 10), N(y \mid 01))$ as with the probability case.

Another major difference will occur in case the effects of causes are not frequent, as when $P(\neg z_i \mid x_i) = \kappa_i > 0.5$, i = 1, 2. Then it may happen that $P(y \mid x_1x_2) = 1 - \kappa_1\kappa_2 > 0.5$, that is the presence of the two causes makes the effect frequent. Then a possibilistic rendering of this case must be such that $\pi(\neg z_i \mid x_i) = 1 > \pi(z_i \mid x_i) = \lambda_i$ (say). However, there is no way of observing this reversal effect, since $\pi(y \mid x_1x_2) = \max(\lambda_1 * \lambda_2, \lambda_1, \lambda_2) = \max(\lambda_1, \lambda_2) < 1$. Hence $\pi(\neg y \mid x_1x_2) = 1$ and $N(y \mid x_1x_2) = 0$. In other words, using the uncertain OR, two causes that are individually insufficient to make an effect plausible are still insufficient to make it plausible if joined together. Note that this fact reminds of the property of closure under conjunction for necessity measures in possibility theory $(N(y_1) > 0$ and $N(y_2) > 0$ imply $N(y_1 \land y_2) > 0$) which fail to hold in probability theory.

One way to address this problem is to define the global conditional possibility tables $\pi(Y \mid X_1, X_2)$ enforcing $\pi(y \mid x_1x_2) > \pi(\neg y \mid x_1x_2)$ even if $\pi(y \mid x_1) < \pi(\neg y \mid x_1)$ and $\pi(y \mid x_2) < \pi(\neg y \mid x_2)$, which is perfectly compatible with possibility theory. We will outline a solution of this kind in the next section for the uncertain MAX, which is a generalization of the uncertain OR. However, one cannot build the global table from the marginal ones using an uncertain OR.

3.3 Uncertain MAX and MIN Gates

The uncertain MAX is a multiple-valued extension of the uncertain OR, where the output variable (hence the variables Z_i) is valued on a finite, totally ordered, severity or intensity scale $L = \{0 < 1 < \cdots < m\}$. We assume that $Y = \max(Z_1, \ldots, Z_n)$. $Z_i = z_i \in L$ represents the fact that X_i alone has increased the value of Y at level z_i . The conditional possibility distributions $\pi(y \mid x_i)$ are supposed to be given. We can then compute the conditional tables, as

$$\pi(y \mid x_1, \dots, x_n) = \max_{\substack{z_1, \dots, z_n : y = \max(z_1, \dots, z_n)}} *_{i=1}^n \pi(z_i \mid x_i)$$
$$= \max_{i=1}^n \pi(Z_i = y \mid x_i) * (*_{j \neq i} \Pi(Z_j \le y \mid x_j)).$$

In a causal setting, we assume that y = 0 is a normal state, and y > 0 is more or less abnormal, y = m being fully abnormal. Suppose that the domain of X_i is L as well. It is natural to assume that:

- if $X_i = j$ then $Z_i = j$, which means $\Pi(Z_i = j \mid X_i = j) = 1$;
- $\Pi(Z_i > j \mid X_i = j) = 0$ (a cause having a weak intensity cannot induce an effect with strong severity);

- $0 < \Pi(Z_i < j \mid X_i = j) < 1$ (a cause having strong intensity may sometimes only induce an effect with weak severity, or may even have no effect at all);
- An effect with severity weaker than the intensity of a cause is all the less plausible as the effect is weak. This leads to suppose the following inequalities:

$$0 < \pi(Z_i = 0 \mid X_i = j) < \pi(Z_i = 1 \mid X_i = j) < \dots < \pi(Z_i = j \mid X_i = j) = 1.$$

This leads to state the left-hand side table below (for 3 levels of strength 0, 1, 2).

$\pi(Z_i \mid X_i)$	$X_i = 2$	$X_{i} = 1$	$X_i = 0$	$\pi(Z_i \mid X_i)$	$X_i = 2$	$X_i = 0$
$Z_i = 2$	1	0	0	$Z_i = 2$	1	0
$Z_i = 1$	κ_i^{12}	1	0	$Z_i = 1$	κ_i^{12}	0
$Z_i = 0$	κ_i^{02}	κ_i^{01}	1	$Z_i = 0$	κ_i^{02}	1

where $0 < \kappa_i^{02} < \kappa_i^{12} < 1, 0 < \kappa_i^{01} < 1$. In case we have *m* levels of strength, we have to assess $\frac{m(m+1)}{2}$ coefficients. On the right-hand side is the corresponding table when the variables X_i are Boolean (then the middle column is dropped).

The global conditional possibility tables are thus obtained by applying Eq. 5, using the values of $\pi(Z_i \mid X_i)$, as given in the above table.

$$\pi(Y = j | \mathbf{x}) = \max_{i=1}^{n} \pi(Z_i = j | x_i) * (*_{\ell \neq i} \Pi(Z_\ell \le j | x_\ell)).$$

For n = 2, m = 2, when the X_i 's are three-valued and Boolean, respectively, the following conditional tables are obtained (in the Boolean case, only 4 lines remain):

$\mathbf{x} \mid \pi($	$2 \mid \mathbf{x})$	$\pi(1 \mid \mathbf{x})$	$\pi(0 \mid \mathbf{x})$	
(2,2)	1	$\max(\kappa_1^{12}, \kappa_2^{12})$	$\kappa_1^{02} * \kappa_2^{02}$	
(2,1)	1	1	$\kappa_1^{02} * \kappa_2^{01}$	
(2,0)	1	κ_{1}^{12}	κ_{1}^{02}	$\frac{\mathbf{x}}{(2,2)}$
(1, 2)	1	1	$\kappa_1^{01} * \kappa_2^{02}$	$\frac{(2,2)}{(2,0)}$
(1,1)	0	1	$\kappa_1^{01} * \kappa_2^{01}$	$\frac{(2,0)}{(0,2)}$
(1, 0)	0	1	κ_1^{01}	$\frac{(0,2)}{(0,0)}$
(0, 2)	1	κ_{2}^{12}	κ_{2}^{02}	(0, 0)
(0, 1)	0	1	$\kappa_2^{\overline{0}1}$	
(0,0)	0	0	1	

x	$\pi(2 \mid \mathbf{x})$	$\pi(1 \mid \mathbf{x})$	$\pi(0 \mid \mathbf{x})$
(2, 2)	1	$\max(\kappa_1^{12},\kappa_2^{12})$	$\kappa_{1}^{02} * \kappa_{2}^{02}$
(2, 0)	1	κ_{1}^{12}	κ_1^{02}
(0, 2)	1	κ_{2}^{12}	κ_{2}^{02}
(0, 0)	0	0	1

More generally, If we have *m* levels of strength, and *n* causal variables, we need $\frac{nm(m+1)}{2}$ coefficients for defining the uncertain MAX. If we take into account the leak, we have to add $\frac{m(m+1)}{2}$ coefficients per variable, in order to replace the 0 by a leak coefficient in the conditional tables $\pi(Z_i \mid X_i)$ (assuming that an effect of strong severity may take place even if the causes present have a weak intensity).

As for the uncertain MAX wrt uncertain OR, the uncertain MIN is a multiple-valued extension of the uncertain AND, where variables are valued on a the intensity scale $L = \{0 < 1 < \cdots < m\}$. We assume that $Y = \min(Z_1, \ldots, Z_n)$. We can then compute the conditional tables, as

$$\pi(y \mid x_1, \dots, x_n) = \max_{\substack{z_1, \dots, z_n : y = \min(z_1, \dots, z_n)}} *_{i=1}^n \pi(z_i \mid x_i)$$
$$= \max_{\substack{i=1\\ i=1}}^n \pi(Z_i = y \mid x_i) * (*_{j \neq i} \Pi(Z_j \ge y \mid x_j)).$$

The conditional possibility tables are thus obtained by applying Eq. 5, using the same values of $\pi(Z_i \mid X_i)$, as in the case of the uncertain MAX. For n = 2, m = 2, this gives the following conditional tables (for ternary and binary inputs, respectively):

x	$\pi(2 \mathbf{x})$	$\pi(1 \mathbf{x})$	$\pi(0 \mathbf{x})$		
(2, 2)	1		$\max(\kappa_1^{02},\kappa_2^{02})$		
(2, 1)	0	1	$\max(\kappa_1^{02},\kappa_2^{01})$	$\mathbf{x} \ \pi(2 \mathbf{x}) \ \pi(1 \mathbf{x})$) $\pi(0 \mathbf{x})$
(2, 0)	0	κ_{1}^{12}	1	$\frac{ \mathbf{x} ^{n}(2 \mathbf{x}) ^{n}(1 \mathbf{x})}{(2,2) 1 } \max(\kappa_{1}^{12},$	
(1, 2)	0		$\max(\kappa_1^{01}, \kappa_2^{02})$	$\frac{(2,2)}{(2,0)} = \frac{1}{0} \frac{(1,1)}{\kappa_1^{12}}$	1
(1, 1)	0	1	$\max(\kappa_1^{01},\kappa_2^{01})$	$(2,0) = 0$ κ_1^{12}	1
(1, 0)	0	0	1	(0,0) 0 0	
(0, 2)	0	κ_{2}^{12}	1	(0,0) 0 0	1 1
(0, 1)	0	0	1		
(0, 0)	0	0	1		

As observed in the previous section when comparing the uncertain OR to the noisy OR, the simultaneous presence of a number of causes, which, taken in isolation, do not normally produce an effect, may lead to a plausible effect under a noisy MAX, which can never be the case with an uncertain MAX. Yet situations of this kind do arise in applications and are fully compatible with possibility theory. In order to make the elicitation of possibility tables describing such situations easy, an appropriate uncertain gate has to be designed, by providing a suitable uncertain function f which can trigger an effect through the accumulation of enough weak causes. One idea we have tested in order to approximate such behavior is the proposal of the uncertain MAX with thresholds, described in Section 4, which, in addition to the usual parameters of an uncertain MAX, takes a threshold θ_j for each value y_j of the effect variable Y (threshold gates also exist in the probabilistic setting [6]). Such threshold is an integer expressing the minimum number of causes that have to concur in order for effect y_j to become possible.

4 Implementation

A prototype involving the uncertain connectives defined above, allowing to execute possibilistic models such as the one described in Section 5 has been implemented in R. Here, we give some details about the practical implementation of the uncertain connectives defined in the paper. Due to space limitations, we focus in particular on the uncertain MAX (and its variant with thresholds), whose implementation is non-trivial.

The way the uncertain MAX is implemented is shown in Algorithm 1. The parameter *prm* taken as input by this algorithm may be thought of as representing a set of rules of the form

$$X_{i_1} = x_{i_1} \wedge \ldots \wedge X_{i_m} = x_{i_m} \Rightarrow Y \sim (\kappa(y_1), \ldots, \kappa(y_n)), \tag{7}$$

where the X_{i_j} on the left-hand side are parent variables of Y in the possibilistic graphical model, the x_{i_j} are one of their values, and $(\kappa_1(y_1), \ldots, \kappa_1(y_n))$ is a normalized possibility distribution over the values of variable Y, i.e., for all $y \in Y$, $\kappa(y) \in [0, 1]$, and $\max_{y \in Y} \kappa(y) = 1$. Notice that this generalizes the uncertain gates to the case of multivalued variables. The left-hand side of a rule may be empty (i.e., m = 0): in that case, the rule is interpreted as if it were

$$\top \Rightarrow Y \sim (\kappa_{\ell}(y_1), \dots, \kappa_{\ell}(y_n)).$$
(8)

Algorithm 1 UNCERTAIN-MAX(Y, prm). Generate a conditional possibility table for variable Y given its causes X_1, \ldots, X_n

using the uncertain MAX with the given parameters prm. Input: Y: the effect variable; prm = $\{\langle cond_i, \mathbf{k}_i \rangle\}$: a set of normalized possibility distributions \mathbf{k}_i = $(\kappa_{i1}, \ldots, \kappa_i || Y ||), \max_{j=1,\ldots, ||Y||} \{\kappa_{ij}\} = 1$, which apply when condition $cond_i$ holds; $cond_i = (\langle X_{ij}, x_{ij} \rangle)$, a (possibly empty) array of pairs of a cause variable X_{ij} and one of its values x_{ij} ; $cond_i$ holds if $X_{ij} = x_{ij}$ holds for all j; an empty condition always holds. **Output:** $\pi(Y \mid X_1, \dots, X_n)$: a conditional possibility distribution of Y given its causes X_1, \dots, X_n . $\pi(Y|X_1,\ldots,X_n) \leftarrow \mathbf{0}$ for all $\mathbf{x} \in X_1 \times \ldots \times X_n$ do 2: 3: $K \leftarrow \{\mathbf{k} : \langle cond_i, \mathbf{k} \rangle \in prm, \mathbf{x} \models cond_i \} \{ \text{Select the parameters that apply to } \mathbf{x} \}$ 4: for all $\mathbf{y} = (y_1, \ldots, y_{\parallel K \parallel}) \in Y^{\parallel K \parallel}$ do 5: $\beta \leftarrow \min_{i=1,\dots,\|K\|} \{\kappa_{iy_i}\}$ 6: $\bar{y} \leftarrow \max_{i=1,\ldots,\|K\|} \{y_i\}$ 7: $\pi(\bar{y} \mid \mathbf{x}) \leftarrow \max\{\beta, \pi(\bar{y} \mid \mathbf{x})\}$ 8: end for <u>9</u>: end for 10: return $\pi(Y | X_1, ..., X_n)$

Such rules may be used to represent leak coefficients, which apply to all possible combinations of causes.

The antecedents of the rules fed into the uncertain MAX must cover all possible combinations $\mathbf{x} \in X_1 \times \ldots \times X_n$ of the values of the parent variables of Y in order to ensure that the resulting conditional possibility distribution $\pi(Y \mid X_1, \ldots, X_n)$ be normalized. We may notice that, if a leak rule of the form of Eq. 8 is given, that rule alone already covers all combinations of parent variable values and is thus a sufficient condition for the normalization of $\pi(Y \mid X_1, \ldots, X_n)$; in that case, the parameters of the uncertain MAX may be underspecified.

The uncertain MAX with thresholds, whose implementation is shown in Algorithm 2, has an additional parameter, which consists of an array of thresholds $(\theta_1, \ldots, \theta_{||Y||})$, with $\theta_i \in \{1, 2, \ldots, ||X_1 \times \ldots \times X_n||\}$. Each threshold is associated with one value y of Y and represents the minimal number of combinations of the causes for which y is more possible than the baseline possibility given by the leak coefficients $(\kappa(y) > \kappa_{\ell}(y))$, or zero if no leak is provided.

5 Application

The metropolitan area of Aix-Marseille in southern France has experienced ongoing social polarization since the 1980s. The geography of unemployment, on the one hand, and the concentration of high-skilled professionals, on the other, contribute considerably to the structuring of a contrasted metropolitan social morphology [5, 9]. Knowledge of factors inducing social polarization of the municipalities in the metropolitan area is nevertheless uncertain. Several factors contribute to the valorization or to the devalorization of the municipal residential space. But these factors have "soft", uncertain impacts on the phenomena under investigation: the same causes can not always lead to the same effects. A probabilistic model of these socio-spatial mechanisms has already been proposed [15] (cf. Fig. 1) in the form of a Bayesian network (BN). The BN was built using expert knowledge elicited through noisy logical gates (OR, AND,

Algorithm 2 UNCERTAIN-MAX-THRESHOLD(*Y*, *prm*, *thr*).

Generate a conditional possibility table for variable Y given its causes X_1, \ldots, X_n using the uncertain MAX with thresholds with parameters prm and thresholds thr.

=

 $\{\langle cond_i, \mathbf{k}_i \rangle\}$: a set of normalized possibility distributions \mathbf{k}_i **Input:** Y: the effect variable; prm = $(\kappa_{i1},\ldots,\kappa_{i}||Y||), \max_{j=1,\ldots,||Y||} \{\kappa_{ij}\} = 1$, which apply when condition $cond_i$ holds; $cond_i$ $(\kappa_{i1}, \ldots, \kappa_{i} || y ||)$, $\max_{j=1,\ldots,||y||} \{\kappa_{ij}\} = 1$, which apply which conductor *condi* noise, *condi* = $(\langle X_{ij}, x_{ij} \rangle)$, a (possibly empty) array of pairs of a cause variable X_{ij} and one of its values x_{ij} ; *cond_i* holds if $X_{ij} = x_{ij}$ holds for all j; an empty condition always holds; $hr = (\theta_1, \ldots, \theta_{||Y||})$: the minimal number of combinations of values of the causes for which each value of Y is more possible than the leak. **Output:** $\pi(Y \mid X_1, \ldots, X_n)$: a conditional possibility distribution of Y given its causes X_1, \ldots, X_n . 1: $\pi(Y|X_1,\ldots,X_n) \leftarrow \mathbf{0}$ 2: $\kappa_\ell \leftarrow \mathbf{0}$ **3:** for all $\langle cond_i, \mathbf{k} \rangle \in prm : cond_i = \top$ do 4: $\kappa_{\ell} \leftarrow \max\{\kappa_{\ell}, \mathbf{k}\}$ 5: end for <u>6</u>: for all $\mathbf{x} \in X_1 \times \ldots \times X_n$ do 7: $cnt \leftarrow \mathbf{0} \{ A \text{ vector of counters, one for each } y \in Y \}$ 8: $K \leftarrow \{\mathbf{k} : \langle cond_i, \mathbf{k} \rangle \in prm, \mathbf{x} \models cond_i\} \{ \text{Select the parameters that apply to } \mathbf{x} \}$ for all $\mathbf{y} = (y_1, \dots, y_{\parallel K \parallel}) \in Y^{\parallel K \parallel}$ do 9: 10: $\beta \leftarrow \min_{i=1,\ldots,\|K\|} \{\kappa_{iy_i}\}$ 11: $\bar{y} \leftarrow \max_{i=1,\ldots,\|K\|} \{y_i\}$ 12: 13: if $\beta > \kappa_{\ell}(\bar{y})$ then $cnt_{\bar{y}} \leftarrow cnt_{\bar{y}} + 1$ 14: end if 15: if $cnt_{\bar{y}} \geq \theta_{\bar{y}}$ then 16: $\beta \leftarrow 1$ 17: end if 18: $\pi(\bar{y} \mid \mathbf{x}) \leftarrow \max\{\beta, \pi(\bar{y} \mid \mathbf{x})\}$ 19: end for 20: end for 21: return $\pi(Y \mid X_1, ..., X_n)$

and MAX). We thus developed a possibilistic network (PN) using uncertain logical gates (OR, AND, standard MAX, and MAX-threshold) in order to link the same 26 variables of the BN (there is only one (ternary) MAX-threshold, with 7 parents). The parametrization of the PN was made compatible with the BN parametrization using the "most prudent" probability-to-possibility preference-preserving transformation, i.e., the T_1^{-1} converse transformation of [8], well suited to treating subjective probabilities, in order to transform probabilistic parameters into possibilistic ones.

In Fig. 2 we show how an Uncertain OR logical gate can be used to generate a TPC. Only three parameters must be elicited: the possibilistic force of the two parent variables on the child variable (necessity of the consequence given that the parents are sufficient causes) and the leak parameter, which takes into account the activation of the consequence from secondary causes not included in the model. This table allows possibilistic inference from uncertain knowledge. If, for example, for a given municipality of the study area, we are relatively certain of having natural areas ($\Pi = 1, N = 0.5$) and if it is only partially possible that we have valorized agricultural areas ($\Pi = 0.5$), we can infer that it is relatively certain (N = 0.5) that the municipality in question has environmental amenities.

Another difference with the probabilistic model is the possibility of keeping track of the k_i parameters in the inference, in order to follow the sensitivity of results to the parameters of uncertain causation. The advantage of uncertain logical gates can be better appreciated in the whole model (Fig. 1). Evolution is, for example, a ternary

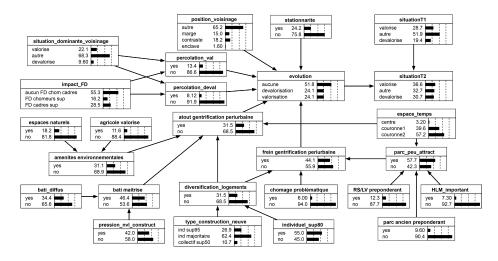


Fig. 1. The BN model for the valorization/devalorization of municipalities in the study area (from [15]).

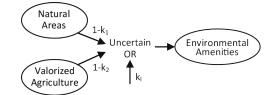
variable (having three values: *no evolution, valorization*, and *devalorization*) depending on 5 binary variables and a 4-value variable. The TPC is thus made of $3 \times 2^5 \times 4 = 384$ parameters, whereas the uncertain MAX-threshold gate used in our PN model only requires 27 parameters.

Both the BN and the PN model were thus used to produce trend scenarios for social polarization in the 439 municipalities of the Aix-Marseille metropolitan area. The future state variable that is inferred in these scenarios is the ternary variable *Situation T2*, having three possible values: *Valorized* (V), *Devalorized* (D) or *Other* (O).

Both scenarios are based on uncertain knowledge of relationships among variables and produce uncertain evaluation of the future state of the metropolitan area in terms of social polarization. Nevertheless, the probabilistic model infers a most probable value of *Situation T2* for each municipality. This often gives a fallacious impression of certainty: probability differences between inferred values can be relatively small. The possibilistic model, using a min-max logic, produces in many cases sets of completely possible values ($\Pi = 1$). We thus decided to test the significance of the probability differences in the BN model: only probability differences exceeding a given threshold were considered different. For a given threshold, we could thus infer even with the BN small sets of most probable values for some municipalities.

If no threshold is considered, the most probable values inferred by the BN and the completely possible values inferred by the PN coincide only in 54.7% of cases. In the remaining cases, possibilistic results are more uncertain and always include probabilistic results (most probable values are always completely possible for the PN).

The best agreement between the two models is obtained with thresholds 0.20 and 0.25 (lower and higher values give worse results). 72.4% and 77.2% of the inferred values are then identical. Most probable values are almost always compatible with PN solutions: they are included in the completely possible values as, for example, when $\{V, O\}$ are the most probable values and $\{V, O, D\}$ is the set of completely possible



Where $(1-k_i) = N(z_i|x_i)$ can be interpreted as « possibilistic force» of cause $x_i \prod (Environmental_Amenities | Natural_Areas, Valorized_Agriculture) = Uncertain OR ($ *leak*0.1,*Natural_Areas*0.8,*Valorized_Agriculture*0.9)



Conditional Possibility Table for variable Environmental_amenities

Natural_Areas	Val_Agriculture	yes	no
yes	yes	1	$min(k_1, k_2)=0.1$
yes	no	1	K1=0.1
no	yes	1	K ₂ =0.2
no	no	K _I =0.1	1

Fig. 2. Generation of a TPC through an Uncertain OR logical gate.

values. The inverse is not always the case: depending on threshold value, 24% and 18% of possibilistic solutions are not included in the most probable values.

In conclusion, uncertain logical gates made the construction of the PN model possible. The use of most probable solutions of the BN model often gives a false impression of certainty. In order to compare results from the BN and the PN models, we need to enlarge the notion of most probable values: solutions whose probabilities differ less than 0.20/0.25 must be considered as equally probable. In this case, the solutions of the two models are identical for around three quarters of the municipalities of the study area. Despite this, the possibilistic model integrates a larger amount of uncertainty in the solutions inferred. Indeed, in the remaining quarter of municipalities, completely possible values inferred by the PN are normally larger sets than most probable values inferred by the study area: the PN model often infers complete uncertainty ($\{V, O, D\}$ all equally possible) whereas the most possible values are just V or $\{V, O\}$. A further analysis of the parametrization of the two models is nevertheless necessary in order to assess the origin of such a bias.

6 Conclusion

This is the first detailed study of the counterpart of the main probabilistic noisy gates for possibilistic networks, together with an illustrative implementation on a human geography application. Uncertain possibilistic gates are of primary interest for the practical use of possibilistic networks, when uncertainty has an epistemic flavor. The study has revealed some noticeable differences of behavior between noisy gates and uncertain possibilistic gates, in particular when the cumulation of causes having a rare effect may increase the plausibility of the effect. Generally speaking, possibilistic modeling appears to be more cautious. A detailed comparative study of the expressive power of

Bayesian nets and possibilistic networks is a topic for further investigation, as well as the development of a complete panoply of uncertain possibilistic gates.

Acknowledgments

This work has been partially funded by CNRS PEPS Project Geo-Incertitude.

References

- 1. A. Antonucci. The imprecise noisy-OR gate. Proc. 14th Int. Conf. on Information Fusion (FUSION'11), Chicago, II., July 5-8, 1-7, 2011.
- N. Ben Amor, S. Benferhat, K. Mellouli. Anytime propagation algorithm for min-based possibilistic graphs. *Soft Computing*, 8, 150-161, 2003.
- S. Benferhat, D. Dubois, L. Garcia, H. Prade. On the transformation between possibilistic logic bases and possibilistic causal networks. *Int. J. Approx. Reas.*, 29(2), 135-173, 2002.
- M. Caglioni, D. Dubois, G. Fusco, D. Moreno, H. Prade, F. Scarella, A. Tettamanzi. Mise en œuvre pratique de réseaux possibilistes pour modéliser la spécialisation sociale dans les espaces métropolisés. LFA'14, 267-274, 2014.
- 5. C. Centi. Le Laboratoire Marseillais: Chemins d'Intégration Métropolitaine et de Segmentation Sociale, Paris, L'Harmattan, 1996.
- F. Díez, M. Drudzel. *Canonical Probabilistic Models for Knowledge Engineering*. Technical Report CISIAD-06-01, 2007.
- 7. D. Dubois, H. Prade. Possibility Theory. Plenum Press, 1988.
- D. Dubois, H. Prade, S. Sandri. On Possibility/Probability Transformations. In: R. Lowen and M. Roubens (Eds.) *Fuzzy Logic*, Kluwer, 103-112, 1993.
- G. Fusco, F. Scarella, Métropolisation et ségrégation sociospatiale. Les flux des migrations résidentielles en PACA, L'Espace Géographique, 40(4), 319-336, 2011.
- M. Henrion. Some practical issues in constructing belief networks. In: L. Kanal, T. Levitt, J. Lemmer (eds.), *Uncertainty in Artificial Intelligence 3*, Elsevier, 161-173, 1989.
- 11. F. Jensen. Bayesian Networks and Decision Graphs. Springer, New York, 2001
- A. Piatti, A. Antonucci, M. Zaffalon, Building knowledge-based expert systems by credal networks: a tutorial. In: Baswell, A.R. (Ed.), *Advances in Mathematics Research 11*, Nova Science Publishers, New York, 2010.
- S. Parsons, J. Bigham. Possibility theory and the generalized noisy OR model. Proc. I6th Int. Conf. Inform. Proces. and Mgmt. of Uncertainty (IPMU'96), Granada, 853-858, 1996.
- S. Renooij, L. C. van der Gaag, S. Parsons. Context-specific sign-propagation in qualitative probabilistic networks. *Artif. Intell.* 140(1/2), 207-230, 2002.
- 15. F. Scarella, La ségrégation résidentielle dans l'espace-temps métropolitain: analyse spatiale et géo-prospective des dynamiques résidentielles de la métropole azuréenne, PhD Thesis, Université Nice Sophia Antipolis, 2014.
- 16. L. A. Zadeh. Fuzzy sets as a basis for a theory of possibility. Fuzzy Sets & Syst., 1, 3-28, 1978.