# Efficiently Bypassing SNI-based HTTPS Filtering

Wazen M. Shbair, Thibault Cholez, Antoine Goichot, Isabelle Chrisment

#### Wazen M. Shbair

University of Lorraine, LORIA, France shbair.wazen@loria.fr





IM2015 - Ottawa/Canada 12 May, 2015

## Outline

- 1 HTTPS Traffic Dilemma
- 2 Overview of SNI-Based Filtering & Challenges
- 3 Implementation & Evaluation
- 4 Future Works

## HTTPS Traffic Dilemma

#### **HTTPS** Traffic

- Encryption is the commonly used solution to guarantee privacy and security.
- Based on Netcraft survey, 48% of websites moved to HTTPS with and increase of (+22%) since January 2013.

## The Dilemma

- Content providers need SECURING contents over the Web.
- A local network administrator (from a company or university)
   that needs to monitor/filter access to some HTTPS websites.

## The Main Issue

How can we monitor HTTPS traffic?

# **HTTPS Traffic Monitoring**

## Legacy solutions don't work

- Port Based, DNS and IP address are not reliable [1].
- Deep Packet Inspection (DPI): Encrypted traffic challenge [2].

### Current solutions drawbacks

- Certificate Filtering: single certificate for multiple domains [3].
- HTTPS Proxy: It's hardly acceptable to trust third-party to screen sensitive information.

### The Recent Method to Monitor HTTPS

Using Server Name Indication (SNI) extension for HTTPS traffic identification and filtering.

## Overview of SNI

### What is SNI?

- SNI is an extension inside Client Hello Message.
- SNI originally proposed to support virtual hosting for websites use HTTPS [4].
- SNI helps the server for mapping between the requested domain from the client/browser and the corresponding SSL/TLS server certificate [5].

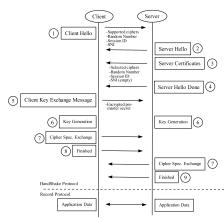


Figure: TLS Handshake

# Overview of SNI

## Why SNI?

- SNI is a simply extracted value from the extensions list.
- Most of Web browsers and servers OS support SNI [4]
- The user's privacy is untouched.
- Implemented in many firewalls system such as Sphirewall and SOPHOS.

```
CO OA CO 14 OO 88 OO 87
                                 00 39 00 38 C0 OF C0 05
0060
       00 84 00 35 CO 09 CO 07
                                 CO 13 CO 11 OO 45 OO 44
                                                              ...5.....E.D
       00 33 00 32 C0 0E C0 0C
                                 CO 04 CO 02 00 96 00 41
0800
       00 2F 00 05 00 04 C0 08
          2F 00 05 00 04 C0 08 C0 12 00 16 00 13 C0 0D 03 FE FF 00 0A 01 00 00 DD 00 00 00 12 00 10
0090
00a0
0000
       01 00 00 23 00 A4 CE 4B
                                                              ...#...K.L..z!..
0040
       A4 D1 95 BF B3 F6 FA 3B
                                  64 69 50 EF DE 44 C3 46
                                                              ......;diP..D.F
                                                              ....t..n..l..,Vu
00e0
       88 D9 EF 80 74 AB F6 6E
                                  8D 8A 6C E7 FC 2C 56 75
       A3 0A 75 31 AF 3E 6C C3
                                26 23 5D D3 A8 E9 8E 1D
                                                              ..u1.>1.&#].....
```

Figure: Server-name in SNI Extension

# SNI-Based HTTPS Filtering

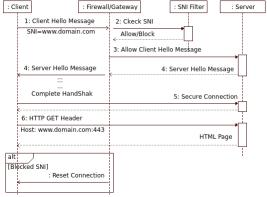


Figure: SNI Filtering Sequence Diagram

# SNI-Based HTTPS Filtering

# What about the reliability of SNI-Filtering?

The usage of SNI for identifying the source of HTTPS traffic needs to be evaluated.

# Strategies Exploiting SNI-Filtering Weakness

## 1. Backward Compatibility

Based on RFC6066, meaning that TLS clients that support the extensions can talk to TLS servers that do not support the extensions, and vice versa [5].

#### 2. Shared Server Certificate

The alternative name field in the certificate standard X.509 makes it possible to hold a set of domain names using the same certificate [3].

## # Bypassing Firewall Systems

These weaknesses can be used for circumventing firewalls relying on SNI to monitor and filter HTTPS traffic.

# 1. Backward Compatibility

Backward compatibility can be used to cheat firewalls as follow:

- 1 Remove SNI extension form the client-hello.
- 2 Insert an alternative/faked "server-name" in the SNI.

### Example: assume Facebook is blocked

- Create TLS Java Socket: TARGET\_HTTPS\_SERVER=facebook.com TARGET\_HTTPS\_PORT=443
- Create SNI Object with server\_name=bypassf@ceb00k.com
- Send HTTP host header with real address of the blocked website: GET/HTTP/1.1/r/n HOST:facebook.com:443

## 2. Shared Server Certificate

This can be used to get access to a banned website by sending the SNI for non-banned websites sharing the same server certificate

## Example: assume Youtube is blocked

- Create TLS Java Socket :
   TARGET\_HTTPS\_SERVER=maps.google.com
   TARGET HTTPS PORT=443
- Create SNI Object with server\_name=maps.google.com
- Send HTTP host header with real address of the blocked website: GET/HTTP/1.1/r/n HOST:youtube.com:443

# Implementation of a Web Browser Plug-in

### Escape

- An add-on named Escape<sup>1</sup> developed for the Firefox web browser.
- The motivation is the strong relation between our work and web browsing.
- Escape is the technical solution we chose to get the control over the TLS handshake.

## How it works?

It works as a **LOCAL** MITM that intercepts the web browser requests regarding TLS and creates its own TLS connection with both sides.

<sup>&</sup>lt;sup>1</sup>http://madynes.loria.fr/Research/Software

# Implementation of a Web Browser Plug-in

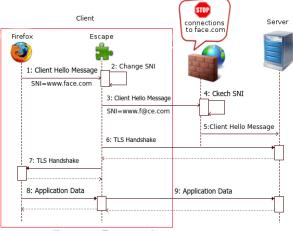


Figure: Escape plug-in interaction

## **Evaluation**

### Evaluation against SNI-based firewalls

- Firewall systems with HTTPS filtering based on SNI:
  - Sphirewall (0.9.9.27)
  - IPFire (2.15)
  - Untangle NG Firewall (10.2.1)
- Some tested websites: Google Search, Facebook, Youtube, Twitter, Linkedin, Blogger, Netflix, Dropbox, ..etc.

#### Results

- All tested web servers implement backward compatibility following RFC6066.
- We successfully tested the plug-in against 3 firewalls and Top 20 visited websites.

## Conclusion and Future Works

#### Conclusion

- The amount of HTTPS website increasing rapidly.
- SNI-Filtering has two weaknesses, regarding the backward compatibility and multiple services using a single certificate.
- The "Escape" plug-in is our proof of concept exploiting SNI weaknesses.

#### Future Works

 Develop a new generation of monitoring tools and methods using advanced machine learning techniques to classify HTTPS traffic.

## References

- S. Valenti, D. Rossi, A. Dainotti, A. Pescap, A. Finamore, and M. Melila, "Reviewing traffic classification," in Data Traffic Monitoring and Analysis (E. Biersack, C. Callegari, and M. Matijasevic, eds.), vol. 7754 of Lecture Notes in Computer Science, pp. 123–147, Springer Berlin Heidelberg, 2013.
- [2] Y. Xue, D. Wang, and L. Zhang, "Traffic classification: Issues and challenges," in 2013 International Conference on Computing, Networking and Communications (ICNC), pp. 545–549, 2013.
- [3] J. Clark and P. C. van Oorschot, "SoK: SSL and HTTPS: revisiting past challenges and evaluating certificate trust model enhancements," in *IEEE Symposium on Security and Privacy*, pp. 511–525, IEEE, 2013.
- [4] L. Vlker, M. Noe, O. P. Waldhorst, C. Werle, and C. Sorge, "Can internet users protect themselves? challenges and techniques of automated protection of HTTP communication," in *Computer Communications*, vol. 34, pp. 457–467, 2011.
- [5] D. Eastlake, "RFC 6066 the transport layer security (TLS) extensions: Extension definitions," 2011.