

Assessing the Impact of Partial Verifications Against Silent Data Corruptions

Aurélien Cavelan, Saurabh K. Raina, Yves Robert, Hongyang Sun

▶ To cite this version:

Aurélien Cavelan, Saurabh K. Raina, Yves Robert, Hongyang Sun. Assessing the Impact of Partial Verifications Against Silent Data Corruptions. [Research Report] RR-8711, INRIA Grenoble - Rhône-Alpes; ENS Lyon; Université Lyon 1; Jaypee Institute of Information Technology, India; CNRS - Lyon (69); University of Tennessee Knoxville, USA. 2015. hal-01143832v1

HAL Id: hal-01143832 https://inria.hal.science/hal-01143832v1

Submitted on 20 Apr 2015 (v1), last revised 17 Jun 2015 (v2)

HAL is a multi-disciplinary open access archive for the deposit and dissemination of scientific research documents, whether they are published or not. The documents may come from teaching and research institutions in France or abroad, or from public or private research centers. L'archive ouverte pluridisciplinaire **HAL**, est destinée au dépôt et à la diffusion de documents scientifiques de niveau recherche, publiés ou non, émanant des établissements d'enseignement et de recherche français ou étrangers, des laboratoires publics ou privés.



Assessing the Impact of Partial Verifications Against Silent Data Corruptions

Aurélien Cavelan, Saurabh K. Raina, Yves Robert, Hongyang Sun

RESEARCH REPORT

N° 8711

April 2015

Project-Team ROMA



Assessing the Impact of Partial Verifications Against Silent Data Corruptions

Aurélien Cavelan*†‡, Saurabh K. Raina§, Yves Robert*‡¶, Hongyang Sun*‡

Project-Team ROMA

Research Report n° 8711 — April 2015 — 21 pages

RESEARCH CENTRE GRENOBLE – RHÔNE-ALPES

Inovallée

655 avenue de l'Europe Montbonnot 38334 Saint Ismier Cedex

 $^{^{\}ast}$ École Normale Supérieure de Lyon

[†] INRIA, France

 $^{^{\}ddagger}$ LIP laboratory, CNRS, ENS Lyon, INRIA, University Lyon 1

 $[\]S$ Jaypee Institute of Information Technology, India

 $[\]P$ University of Tennessee Knoxville, USA

Silent errors, or silent data corruptions, constitute a major threat on very large scale platforms. When a silent error strikes, it is not detected immediately but only after some delay, which prevents the use of pure periodic checkpointing approaches devised for fail-stop errors. Instead, checkpointing must be coupled with some verification mechanism to guarantee that corrupted data will never be written into the checkpoint file. Such a guaranteed verification mechanism typically incurs a high cost. In this report, we investigate the use of partial verification mechanisms in addition to a guaranteed verification. The main objective is to investigate to which extent it is worthwhile to use some light-cost but less precise verification type in the middle of a periodic computing pattern, which ends with a guaranteed verification right before each checkpoint. Introducing partial verifications dramatically complicates the analysis, but we are able to analytically determine the optimal computing pattern (up to first-order approximation), including the optimal length of the pattern, the optimal number of partial verifications, as well as their optimal positions inside the pattern. Simulations based on a wide range of parameters confirm the benefits of partial verifications in certain scenarios, when compared to the baseline algorithm that uses only guaranteed verifications.

Key-words: resilience, silent error, silent data corruption, partial/guaranteed verification, checkpoint, recall, optimal pattern.

Sur l'impact des vérifications partielles face aux corruptions de données silencieuses

Résumé: Les erreurs silencieuses, ou corruptions de données silencieuses, constituent une menace majeure pour les plateformes à très grande échelle. Lorsqu'une erreur frappe, elle n'est pas détectée immédiatement mais seulement après un certain laps de temps, ce qui rend inutilisable l'approche à base de checkpoint périodique pur, recommandée pour les pannes. A la place, il faut coupler les checkpoints à un mécanisme de vérification afin de garantir qu'aucune donnée corrompue ne sera écrite dans le fichier de checkpoint. Un tel mécanisme de vérification garantie est associé à un coût élevé. Dans ce rapport, nous étudions l'utilisation de vérifications partielles en plus de vérifications garanties. L'objectif principal est d'étudier jusqu'à quel point il peut être rentable d'utiliser un mécanisme de vérification à faible coût mais moins précis au milieu d'un motif de calcul périodique, avec une vérification garantie juste avant chaque checkpoint. L'introduction de vérifications partielles complique considérablement l'analyse, mais nous sommes en mesure de calculer analytiquement le motif de calcul optimal (avec une approximation du premier ordre), notamment la longueur optimale du motif, le nombre optimal de vérifications partielles ainsi que leur position optimale respectives à l'intérieur du motif. Des simulations basées sur un large choix de paramètres confirment les avantages des vérifications partielles dans certains scénarios, comparées à un algorithme utilisant seulement des vérifications garanties.

Mots-clés : tolérance aux pannes, erreur silencieuse, corruption de donnée silencieuse, vérification partielle/garantie, checkpoint, rappel, motif optimal.

1 Introduction

As the number of components proliferate in High-Performance Computing (HPC) systems, resilience has become a major issue. Future exascale platforms are expected to be composed of one million computing nodes [12]. Even if each individual node provides an optimistic Mean Time Between Failures (MTBF) of, say 100 years, the whole platform will experience a failure around every 50 minutes on average, which is shorter than the execution time of many HPC applications. Failures will become part of the norm when computing at scaling, and effective resilient protocols will be the key to achieving sustained performance.

The de-facto general-purpose error recovery technique in HPC is checkpoint and rollback recovery [8, 15]. Such protocols employ checkpoints to periodically save the state of a parallel application, so that when an error strikes some process, the application can be restored to one of its former states. However, checkpoint and rollback recovery assumes instantaneous error detection, and therefore applies to fail-stop errors. Silent errors (a.k.a. silent data corruptions) constitute another source of error in HPC, whose threat can no longer be ignored [24, 28, 22]. The cause of silent errors could be soft faults in L1 cache or multiple bit flips due to cosmic radiation. In contrast to a fail-stop error whose detection is immediate, a silent error is identified only when the corrupted data is activated and/or leads to an unusual application behavior. Such detection latency raises a new challenge: if the error struck before the last checkpoint, and is detected after that checkpoint, then the checkpoint is corrupted and cannot be used to restore the application.

One approach to dealing with silent errors is by maintaining several checkpoints in memory [20]. This multiple-checkpoint approach, however, has three major drawbacks. First, it is very demanding in terms of stable storage: each checkpoint typically represents a copy of the entire memory footprint of the application, which may well correspond to several terabytes. Second, the application cannot be recovered from fatal failures: suppose we keep k checkpoints in memory, and a silent error has struck before all of them. Then, all live checkpoints are corrupted, and one would have to re-execute the entire application from scratch. Third, even without memory constraints, we have to determine which checkpoint is the last valid one, which is needed to safely recover the application from. However, due to the detection latency, we do not know when the silent error has occurred, hence we cannot identify the last valid checkpoint.

An arguably more effective approach is by employing some verification mechanism and combining it with checkpointing [9, 25, 1]. The simplest protocol with this approach would be to execute a verification procedure before taking each checkpoint. If the verification succeeds, then one can safely store the checkpoint. Otherwise, it means that an error has struck since the last checkpoint, which was duly verified, and we can safely recover from that checkpoint to resume the execution of the application. This simple protocol eliminates the drawbacks of the multiple-checkpoint approach, provided that a guaranteed verification mechanism can be efficiently implemented. Of course, one can also design more sophisticated protocols by coupling multiple verifications with one checkpoint or even interleaving multiple checkpoints and verifications [1, 4]. The optimal pattern (i.e., number of verifications per checkpoint) in these protocols would be determined by the relative cost of executing a verification compared to checkpointing.

In practice, not all verification mechanisms are 100% accurate and at the same time admit fast implementations. In fact, to guarantee the accurate and efficient detection of silent errors for scientific applications is one of the hardest challenges in extreme-scale computing [2]. In-

deed, thorough error detection is usually very costly, and often involves expensive techniques, such as replication [16] or even triplication [21]. For many parallel applications, alternative techniques exist that are capable of detecting some but not all errors. We call these techniques partial verifications. One example is the data dynamic monitor (DADYMO) [2], which is a lightweight silent error detector designed to recognize anomalies in HPC datasets based on physical laws and spatial correlations. Similar fault filters have also been designed to detect silent errors in the temperature data of the Orbital Thermal Imaging Spectrometer (OTIS) [10]. Although not completely accurate, these partial verification techniques nevertheless cover a substantial amount of silent data corruptions, and more importantly, they incur very low overhead. These properties make them attractive candidates for designing more efficient resilient protocols.

The objective of this paper is to assess the potential benefits of partial verifications against silent errors. The error detection accuracy of a partial verification can be characterized by its recall r, which is the ratio between the number of detected errors and the total number of errors occurred during a computation. For example, the DADYMO tool has been shown to have a recall around 50% measured on synthetic scientific benchmarks, with negligible overhead [2]. Note that a guaranteed verification can be considered as a special type of partial verification with a recall r=1. Each partial verification also has an associated cost V, which is typically much smaller than that of a guaranteed verification.

The problem under study can then be stated as follows: given the costs of checkpointing C, and guaranteed verification V^* for an application, as well as the recall r and cost V of a partial verification, what is the *optimal pattern* that minimizes the expected execution time? As checkpointing is usually more expensive in terms of both time and space required, to avoid the risk of saving corrupted data, we only keep *verified checkpoints* by placing a guaranteed verification right before each checkpoint. Hence, a pattern refers to a work segment that repeats over time, and that is delimited by verified checkpoints, possibly with a sequence of partial verifications in between. Figure 1 shows a periodic pattern with two partial verifications followed by a verified checkpoint.

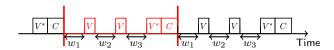


Figure 1: A periodic pattern (highlighted in red) with two partial verifications and a verified checkpoint.

Intuitively, including more partial verifications in a pattern increases the error detecting probability, thus reduces the waste due to re-executions, but that comes at the price of additional overhead in an error-free execution. Therefore, an optimal strategy must seek a good tradeoff between error-induced waste and error-free overhead. Of course, the length of a pattern should also depend on the platform MTBF μ . For example, in the classical protocol for fail-stop errors where verification is not needed, the optimal checkpointing period is known to be $\sqrt{2\mu C}$ as given by Young [27] and Daly [11]. A similar result is also known for silent errors, and the optimal period in that case is $\sqrt{\mu(C+V^*)}$ when using only verified checkpoints [4, 3]. These formulas provide first-order approximations to the optimal patterns in the corresponding scenarios, and are valid only if the resilient parameters $C, V^* \ll \mu$.

In this paper, we focus on the design of resilient protocols for silent errors while embracing

partial verifications. Given the values of C, V^* , V and r, and when the platform MTBF μ is large in front of these parameters, we derive an optimal pattern that characterizes: (1) the optimal length of the pattern; (2) the optimal number of partial verifications in the pattern; and (3) the optimal position of each partial verification inside the pattern. Moreover, we also determine the optimal configuration of a partial verification when its cost and recall can be traded off with each other. These results provide important extensions to the classical formulas in the field [27, 11, 4, 3], and to the best of our knowledge, are the first of its kind to include partial verifications. Unlike in the classical case, however, a silent error may not be detected by a partial verification and could get propagated to the subsequent work segments inside a pattern, thus significantly complicating the analysis. Our simulation results based on a wide range of parameters also demonstrate that employing partial verifications indeed lead to performance gains compared to the baseline algorithm that relies only on guaranteed verifications.

The rest of this paper is organized as follows. Section 2 surveys the related work. Section 3 introduces the model, notations and assumptions. Section 4 derives the optimal pattern using partial verifications and verified checkpoints. Simulation resulted are presented in Section 5. Finally, Section 6 provides concluding remarks and hints for future directions.

2 Related Work

Most traditional resilient approaches maintain a single checkpoint. If the checkpoint file contains corrupted data, the application faces an irrecoverable failure and must restart from scratch. This is because error detection latency is ignored in traditional rollback and recovery schemes, which assume instantaneous error detection (therefore mainly targeting fail-stop errors) and are unable to accommodate silent errors. This section describes some related work on detecting and handling silent errors. A more comprehensive list of techniques and references is provided by Lu, Zheng and Chien [20].

Considerable efforts have been directed at detection techniques to reveal silent errors. Hardware mechanisms, such as ECC memory, can detect and even correct a fraction of errors, but in practice they are complemented with software techniques. Guaranteed error detection is very costly, and usually involves expensive redundancy or replication techniques. The simplest technique is triple modular redundancy and voting [21]. Elliot et al. [14] propose combining partial redundancy and checkpointing, and confirm the benefit of dual and triple redundancy. Fiala et al. [16] apply process replication (each process is equipped with a replica, and messages are quadruplicated) in the RedMPI library for high-performance scientific applications. Ni et al. [23] use checkpointing and replication to detect and enable fast recovery of applications from both silent errors and hard errors.

Application-specific information can be very useful to enable ad-hoc solutions, which dramatically decrease the cost of detection. Besides the fault filtering technique applied in DADYMO [2] and OTIS [10] as mentioned previously, algorithm-based fault tolerance (ABFT) [18, 6, 26] is another well-known technique, which uses checksums to detect up to a certain number of errors in linear algebra kernels. Other techniques have also been advocated. Benson, Schmit and Schreiber [5] compare the result of a higher-order scheme with that of a lower-order one to detect errors in the numerical analysis of ODEs and PDEs. Sao and Vuduc [25] investigate self-stabilizing corrections after error detection in the conjugate gradient method. Heroux and Hoemmen [17] design a fault-tolerant GMRES capable of con-

verging despite silent errors, and Bronevetsky and de Supinski [7] provide a comparative study of detection costs for iterative methods.

Theoretically, various protocols that couple verification and checkpointing have been studied. Aupy et al. [1] propose and analyze two simple patterns: one with k checkpoints and 1 verification, and the other with k verifications and 1 checkpoint. The latter pattern, which needs to maintain only one checkpoint, is also analyzed in [3] to accommodate both fail-stop and silent errors. Benoit, Raina and Robert [4] extend the analysis of [1] by including p checkpoints and q verifications that are interleaved to form arbitrary patterns. All of these results assume the use of guaranteed verifications only. In this paper, we provide the first theoretical analysis that includes partial verifications.

3 Model

In this section, we introduce the notations, state the assumptions, and present an analytical model for assessing the performance of a pattern.

3.1 Notations

Consider the execution of a parallel application on a platform subject to silent errors. Let r denote the recall of a verification, which is defined as the fraction of detected errors over the total number of errors. We distinguish a partial verification with recall r < 1 and the guaranteed verification with recall r = 1. Then 1 - r is the probability that an error remains undetected by the partial verification, in which case the execution of the application goes on and reaches the next partial verification, and possibly further on, eventually leading to a rollback and recovery from the last valid checkpoint.

In this paper, we focus on the divisible-load application model, where checkpoints and verifications can be inserted at any point in execution of the application. We enforce resilience through the use of a periodic pattern with a set of partial verifications and one verified checkpoint, as shown in Figure 1. The partial verifications can be placed at arbitrary locations within the pattern, but the pattern should always end with a *verified checkpoint*, that is, a guaranteed verification followed immediately by a checkpoint. This is to enforce that only one checkpoint needs to be maintained and it is always valid, thereby ruling out the risk of a fatal failure.

Let C denote the cost of checkpointing, R the cost of recovery, V^* the cost of the guaranteed verification and V the cost of the partial verification with recall r. The objective is to find an optimal pattern that minimizes the expected execution time (or makespan) of the application. In particular, the optimal pattern should specify:

- The length of the pattern;
- The number of partial verifications in the pattern;
- The position of each partial verification inside the pattern.

3.2 Assumptions

We assume that the platform MTBF μ is large in front of the resilience parameters C, R, V and V^* . This assumption is commonly made in the literature (see, e.g., [27, 11, 1, 3, 4]), which allows to make first-order approximations in the analysis to obtain close-form solutions.

As with [1, 4], we assume that the length W of a pattern also satisfies $W \ll \mu$, thus implicitly ruling out the possibility that more than one error could occur in the same period, including the re-executions. Moreover, the error distribution is assumed to be uniform inside a pattern, which is again a convenient consequence of the first-order approximation to the Poisson process that is typically used to model the occurrence of failures.

Finally, we assume that errors only strike during computations, while verifications and I/O transfers (checkpointing and recovery) are protected and are thus error-free.

3.3 Analytical Model

Suppose that a pattern with work W contains m partial verifications. Thus, the total length of the pattern is $S = W + o_{\rm ff}$, where $o_{\rm ff} = mV + V^* + C$ is the overhead in a fault-free execution. The pattern is divided into n = m+1 segments, each followed by a partial verification, except the last one, which is followed by a guaranteed verification.

Let T_{base} denote the base time of the application without any overhead due to resilience techniques (without loss of generality, assume unit-speed execution). First, imagine a fault-free execution: for every pattern of length S, only W units of work get executed, so the execution time T_{ff} in a fault-free execution is given by $T_{\text{ff}} = \frac{S}{W}T_{\text{base}}$.

Now, let T_{final} denote the expected execution time (or makespan) of the application when silent errors are taken into account. On average, errors occur every μ time units, where μ denotes the platform MTBF. For each error, suppose \mathcal{F} time units are lost on average (where \mathcal{F} will be computed later). Based on the first-order assumption, we expect $\frac{T_{\text{base}}}{\mu}$ errors during the entire execution of the application. Therefore, we derive that

$$T_{\text{final}} = T_{\text{ff}} + \frac{T_{\text{base}}}{\mu} \mathcal{F} = \left(\frac{S}{W} + \frac{\mathcal{F}}{\mu}\right) T_{\text{base}}$$

$$= \left(1 + \frac{o_{\text{ff}}}{W} + \frac{\mathcal{F}}{\mu}\right) T_{\text{base}}. \tag{1}$$

It remains to determine \mathcal{F} , the expected time loss due to each failure. The value of \mathcal{F} depends on the pattern used and it includes three components: re-executing a fraction of the total work W of the pattern, recovering from the last checkpoint, and re-executing some of the verifications in the pattern. Hence, the general form of \mathcal{F} can be expressed as $\mathcal{F} = f_{\rm re}W + R + \beta$, where $f_{\rm re}$ denotes the expected fraction of work that is re-executed, and β is a linear combination of V and V^* . Plugging the expression of \mathcal{F} back into Equation (1), we get

$$T_{\text{final}} = \left(\frac{o_{\text{ff}}}{W} + \frac{f_{\text{re}}}{\mu}W + 1 + \frac{R+\beta}{\mu}\right)T_{\text{base}}.$$
 (2)

For a given pattern, the optimal work length that minimizes T_{final} can then be computed from Equation (2) as

$$W^* = \sqrt{\mu \cdot \frac{o_{\rm ff}}{f_{\rm re}}} \,\,\,(3)$$

and the optimal period is $S = W^* + o_{\text{ff}}$. The expectation of the optimal execution overhead H can be expressed as

$$H = \frac{T_{\rm final}^* - T_{\rm base}}{T_{\rm base}} = 2\sqrt{\frac{o_{\rm ff}f_{\rm re}}{\mu}} + \frac{R+\beta}{\mu} \ . \label{eq:hamiltonian}$$

When the platform MTBF μ is large in front of all resilience parameters, we can identify the dominant term in the above expression. Indeed, in that case, the value $R + \beta$ becomes negligible in front of μ , and we have

$$H = 2\sqrt{o_{\rm ff}f_{\rm re}}\sqrt{\frac{1}{\mu}} + o(\sqrt{\frac{1}{\mu}}) . \tag{4}$$

Equation (4) shows that the optimal pattern when μ is large is obtained when the product $o_{\rm ff}f_{\rm re}$ is minimized. This calls for a tradeoff, as a smaller value of $o_{\rm ff}$ with fewer verifications leads to a larger re-execution time, thus a larger value of $f_{\rm re}$. In the next section, we show how to compute $f_{\rm re}$ for a given pattern, and use this characterization in terms of the product $o_{\rm ff}f_{\rm re}$ to derive the optimal pattern.

4 Optimal Pattern With Partial Verifications

We present the optimal pattern in this section. First, we compute the value of f_{re} for a give pattern (Section 4.1). Then, we derive the optimal positions for the partial verifications (Section 4.2), followed by the optimal number of them in a pattern (Section 4.3). After that, we determine the optimal tradeoff between the cost and recall of a partial verification that could be configured (Section 4.4). We end this section with an example illustrating the benefit of using partial verifications (Section 4.5).

4.1 Computing f_{re}

Consider a pattern of size W with m partial verifications followed by a verified checkpoint. The pattern is divided into n=m+1 segments of size w_1, w_2, \ldots, w_n . For each segment i, we define $\alpha_i = w_i/W$ to be the fraction of its size in the pattern. Hence, we have $\sum_{i=1}^n \alpha_i = 1$. The following proposition expresses the expected re-execution fraction when an error occurs in the pattern.

Proposition 1. Suppose a pattern contains m partial verifications, thus n = m+1 segments, followed by a verified checkpoint. Then, the expected re-execution fraction in case of an error is given by

$$f_{re} = \boldsymbol{\alpha}^T A \boldsymbol{\alpha},\tag{5}$$

where $\boldsymbol{\alpha} = \begin{bmatrix} \alpha_1 & \alpha_2 & \dots & \alpha_n \end{bmatrix}^T$ is a vector containing the fraction of each segment and A is the symmetric matrix defined by $A_{ij} = \frac{1}{2}(1 + (1-r)^{|i-j|})$.

Proof. First, note that if no error occurs during the execution of a pattern, then the execution time is exactly the size of the pattern itself and there is no re-execution. When an error does occur, we assumed in Section 3.2 that no other error would occur again in the same pattern, including during the re-execution, because of the large platform MTBF μ . Moreover, the occurrence of the error is uniformly distributed.

With partial verifications, an error occurred in a segment may not be detected immediately, and may propagate to the following segments, thereby increasing the execution time until it gets eventually detected (in the worst case by the guaranteed verification at the end). Once the error is detected, all the previous work is lost, and we have to recover from the last checkpoint and re-execute all the segments again. Therefore, in order to express $f_{\rm re}$, we need

to compute the expected amount of time between the moment when the error strikes and the moment when it is actually detected.

Consider the pattern given in Figure 1 as an example. Suppose an error strikes in the pattern. Then:

- with probability α_1 , the error strikes in the first segment and we lose $\alpha_1 W$ work. With probability 1-r, the error is not detected by the first verification, so we lose $(1-r)\alpha_2 W$ work executing the second segment. With probability $(1-r)^2$, the error remains undetected by the second verification; in that case, it propagates to the third and last segment, where it is eventually detected by the guaranteed verification, so we lose an additional amount of work $(1-r)^2\alpha_3 W$.
- with probability α_2 , the error strikes in the second segment and we lose $(\alpha_1 + \alpha_2)W$ work. With probability 1 r, the error is not detected by the second verification, so we further lose $(1 r)\alpha_3W$ work when executing the last segment.
- with probability α_3 , the error strikes in third and last segment. In this case, the error will be detected by the guaranteed verification, and the whole work pattern $(\alpha_1 + \alpha_2 + \alpha_3)W$ is lost.

Altogether, the total expected re-execution fraction for this pattern with three segments can be expressed as

$$f_{\text{re}} = \alpha_1(\alpha_1 + (1 - r)\alpha_2 + (1 - r)^2\alpha_3) + \alpha_2(\alpha_1 + \alpha_2 + (1 - r)\alpha_3) + \alpha_3(\alpha_1 + \alpha_2 + \alpha_3).$$

More generally, we can derive, for a pattern with m partial verifications and n=m+1 segments:

$$f_{\rm re} = \sum_{i=1}^{n} \alpha_i \left(\sum_{j=1}^{i} \alpha_j + \sum_{j=i+1}^{n} (1-r)^{j-i} \alpha_j \right) ,$$

which can be rewritten in the following matrix form:

$$f_{\rm re} = \boldsymbol{\alpha}^T B \boldsymbol{\alpha},\tag{6}$$

where B is the following $n \times n$ Toeplitz matrix

$$B = \begin{bmatrix} 1 & 1-r & (1-r)^2 & \dots & (1-r)^{n-1} \\ 1 & 1 & 1-r & \dots & (1-r)^{n-2} \\ \vdots & \vdots & \vdots & \ddots & \vdots \\ 1 & 1 & 1 & \dots & 1 \end{bmatrix}.$$

Replacing B by $A = \frac{B+B^T}{2}$ in Equation (6), we have the same result. We obtain

$$A = \frac{1}{2} \begin{bmatrix} 1 & 1 + (1-r) & \dots & 1 + (1-r)^{n-1} \\ 1 + (1-r) & 1 & \dots & 1 + (1-r)^{n-2} \\ \vdots & \vdots & \ddots & \vdots \\ 1 + (1-r)^{n-1} & 1 + (1-r)^{n-2} & \dots & 1 \end{bmatrix}$$

which concludes the proof.

4.2 Optimal positions of partial verifications

For a given number m of partial verifications to be used in a pattern, the following theorem shows their optimal positions and the corresponding expected re-execution fraction.

Theorem 1. Consider a pattern with m partial verifications thus n = m + 1 work segments. Suppose the size of the i-th segment is α_i fraction of the whole pattern size, so $\sum_{i=1}^{n} \alpha_i = 1$. Then, the expected fraction of work f_{re} that is re-executed in case of error is minimized when $\alpha = \alpha^*$, where

$$\alpha_i^* = \begin{cases} \frac{1}{(n-2)r+2} & \text{for } i = 1 \text{ and } i = n\\ \frac{r}{(n-2)r+2} & \text{for } 2 \le i \le n-1 \end{cases}$$
 (7)

The minimal re-execution fraction is

$$f_{re}^* = \frac{1}{2} \left(1 + \frac{2 - r}{(n - 2)r + 2} \right) \quad . \tag{8}$$

Somewhat unexpectedly, the n segments do not share the same length in the optimal solution: the first and last segments are longer than the others. When r = 1, we retrieve equal-length segments, which is in accordance with the results of [4].

Proof. The goal is to minimize $f_{re} = \boldsymbol{\alpha}^T A \boldsymbol{\alpha}$ (from Equation (5)) subject to the constraint $\sum_{i=1}^n \alpha_i = 1$. We rewrite the constraint as $\mathbf{c}^T \boldsymbol{\alpha} = 1$, where $\mathbf{c} = \begin{bmatrix} 1 & 1 & \dots & 1 \end{bmatrix}^T$.

Hence, we have a quadratic minimization problem under a linear constraint. If the matrix A is symmetric positive definite, it can be easily shown that this minimization problem admits a unique solution

$$f_{\rm re}^{\rm opt} = \frac{1}{\mathbf{c}^T A^{-1} \mathbf{c}} , \qquad (9)$$

which is obtained at

$$\alpha^{\text{opt}} = \frac{A^{-1}\mathbf{c}}{\mathbf{c}^T A^{-1}\mathbf{c}} \ . \tag{10}$$

In the following, we first show that A is indeed symmetric positive definite. Then we prove Equations (9) and (10). Finally, we prove that $\boldsymbol{\alpha}^{\text{opt}} = \boldsymbol{\alpha}^*$ and $f_{\text{re}}^{\text{opt}} = f_{\text{re}}^*$, where $\boldsymbol{\alpha}^*$ and f_{re}^* are given by Equations (7) and (8). This will conclude the proof of Theorem 1.

4.2.1 A is symmetric positive definite (SPD)

In this section, we write A_n instead of simply A for a problem of size n (with n segments). We know that A_n is symmetric by construction. To show that A_n is SPD, we show that all its principal minors are strictly positive. Recall that the principal minor of order k of A_n is the determinant of the submatrix of size k that consists of the first k rows and columns of A_n . But this submatrix is exactly A_k , the matrix for the problem of size k, so the result will follow if we show that $\det(A_n) > 0$ for all $n \ge 1$. We prove by induction on n that

$$\det(A_n) = \frac{r^{n-1}(2-r)^{n-2}((n-3)r+4)}{2^n} \ . \tag{11}$$

For n = 1, Equation (11) gives $\det(A_1) = 1$, which is correct. Assume that the result holds up to n - 1. Computing the first coefficient $(A_n^{-1})_{11}$ of the inverse of A_n using the co-factor method, we get that

$$(A_n^{-1})_{11} = \frac{\det(A_{n-1})}{\det(A_n)}$$
.

And now comes the magic. It turns out that A_n is an extended KMS matrix (such that $a_{ij} = u + v\sigma^{|i-j|}$ with $u = v = \frac{1}{2}$ and $\sigma = 1 - r$ in our case). Dow [13, Section 1.5] provides the inverse of such matrices and shows that they can be expressed using only seven coefficients. In particular, we have

$$(A_n^{-1})_{11} = \frac{2((n-4)r+4)}{r(2-r)((n-3)r+4)}$$
.

Thus, we can derive

$$\det(A_n) = \frac{\det(A_{n-1})}{(A_n^{-1})_{11}} = \frac{\det(A_{n-1})r(2-r)((n-3)r+4)}{2((n-4)r+4))}$$

$$= \frac{r^{n-2}(2-r)^{n-3}((n-4)r+4)r(2-r)((n-3)r+4)}{2^{n-1}\cdot 2((n-4)r+4)}$$

$$= \frac{r^{n-1}(2-r)^{n-2}((n-3)r+4)}{2^n},$$

where the second line uses the inductive hypothesis for $\det(A_{n-1})$. This shows that Equation (11) holds for $\det(A_n)$ and completes the proof that A_n is SPD.

4.2.2 Optimal solution

We aim at minimizing $f_{\text{re}} = \boldsymbol{\alpha}^T A \boldsymbol{\alpha}$ subject to $\mathbf{c}^T \boldsymbol{\alpha} = 1$. Let $\boldsymbol{\alpha}^{\text{opt}} = f_{\text{re}}^{\text{opt}} A^{-1} \mathbf{c}$, where $f_{\text{re}}^{\text{opt}} = \frac{1}{\mathbf{c}^T A^{-1} \mathbf{c}}$, as in Equations (9) and (10). We check that $\mathbf{c}^T \boldsymbol{\alpha}^{\text{opt}} = f_{\text{re}}^{\text{opt}} (\mathbf{c}^T A^{-1} \mathbf{c}) = 1$, so $\boldsymbol{\alpha}^{\text{opt}}$ is indeed a valid solution.

Because A is SPD, we have $X = (\boldsymbol{\alpha} - \boldsymbol{\alpha}^{\text{opt}})^T A(\boldsymbol{\alpha} - \boldsymbol{\alpha}^{\text{opt}}) \ge 0$ for any valid vector $\boldsymbol{\alpha}$, and X = 0 if and only if $\boldsymbol{\alpha} = \boldsymbol{\alpha}^{\text{opt}}$. Developing X, we get

$$X = \boldsymbol{\alpha}^T A \boldsymbol{\alpha} - 2 \boldsymbol{\alpha}^T A \boldsymbol{\alpha}^{\text{opt}} + (\boldsymbol{\alpha}^{\text{opt}})^T A \boldsymbol{\alpha}^{\text{opt}}.$$

We have $\boldsymbol{\alpha}^T A \boldsymbol{\alpha}^{\text{opt}} = f_{\text{re}}^{\text{opt}} \boldsymbol{\alpha}^T \mathbf{c} = f_{\text{re}}^{\text{opt}}$ because $\mathbf{c}^T \boldsymbol{\alpha} = 1$. Similarly, we get $(\boldsymbol{\alpha}^{\text{opt}})^T A \boldsymbol{\alpha}^{\text{opt}} = f_{\text{re}}^{\text{opt}}$. Hence, we derive that $X = \boldsymbol{\alpha}^T A \boldsymbol{\alpha} - f_{\text{re}}^{\text{opt}} \geq 0$, with equality if and only if $\boldsymbol{\alpha} = \boldsymbol{\alpha}^{\text{opt}}$. This shows that the optimal value of f_{re} is achieved for $\boldsymbol{\alpha}^{\text{opt}}$, and is equal to $f_{\text{re}}^{\text{opt}}$.

4.2.3
$$\alpha^{\text{opt}} = \alpha^*$$
 and $f_{\text{re}}^{\text{opt}} = f_{\text{re}}^*$

We now show that $A\alpha^* = f_{\rm re}^*\mathbf{c}$. From that we can directly derive that $\alpha^* = f_{\rm re}^*A^{-1}\mathbf{c}$ and $1 = \mathbf{c}^T\alpha^* = f_{\rm re}^*(\mathbf{c}^TA^{-1}\mathbf{c})$ hence $f_{\rm re}^{\rm opt} = f_{\rm re}^*$, and finally $\alpha^{\rm opt} = \alpha^*$.

To show that $A\alpha^* = f_{\rm re}^* \mathbf{c}$, we proceed as follows. Since

$$\boldsymbol{\alpha}^* = \frac{1}{(n-2)r+2} \begin{bmatrix} 1 & r & \dots & r & 1 \end{bmatrix}^T = \frac{r\mathbf{c} + (1-r)\mathbf{d}}{D_n}$$

where $D_n = (n-2)r + 2$ and $\mathbf{d} = \begin{bmatrix} 1 & 0 & \dots & 0 & 1 \end{bmatrix}^T$, we can compute

$$A\alpha^* = \frac{rA\mathbf{c} + (1-r)A\mathbf{d}}{D_{\mathbf{n}}}.$$

For $1 \leq i \leq n$, we get

$$(A\mathbf{c})_{i} = \frac{1}{2} \left(\sum_{j=1}^{i-1} (1 + (1-r)^{i-j}) + \sum_{j=0}^{n-i} (1 + (1-r)^{j}) \right)$$
$$= \frac{1}{2} \left(n + \frac{(1-r) - (1-r)^{i}}{r} + \frac{1 - (1-r)^{n-i+1}}{r} \right)$$

and

$$r(A\mathbf{c})_i = \frac{nr + (1-r) - (1-r)^i + 1 - (1-r)^{n-i+1}}{2}$$
.

Then, we get

$$(A\mathbf{d})_i = \frac{1 + (1-r)^{i-1} + 1 + (1-r)^{n-i}}{2}$$

and

$$(1-r)(A\mathbf{d})_i = \frac{2(1-r) + (1-r)^i + (1-r)^{n-i+1}}{2}.$$

Finally, we can compute

$$(A\boldsymbol{\alpha}^*)_i = \frac{nr + (1-r) + 1 + 2(1-r)}{2D_n} = \frac{nr + 3(1-r) + 1}{2D_n}$$
$$= \frac{1}{2} \cdot \frac{(n-3)r + 4}{(n-2)r + 2} = \frac{1}{2} \left(1 + \frac{2-r}{(n-2)r + 2} \right) = f_{re}^*.$$

This concludes the proof of Theorem 1.

4.3 Optimal number of partial verifications

The following theorem shows the number of partial verifications used in an optimal pattern.

Theorem 2. If $\frac{r}{2-r} > \frac{2V}{C+V^*}$, then the optimal number of partial verifications in a pattern is either $|m^*|$ or $\lceil m^* \rceil$, where

$$m^* = -\frac{2-r}{r} + \sqrt{\left(\frac{2-r}{r}\right)\left(\frac{C+V^*}{V} - \frac{2-r}{r}\right)} \ . \tag{12}$$

If $\frac{r}{2-r} \leq \frac{2V}{C+V^*}$, then the optimal pattern contains no partial verification.

Proof. Consider a pattern containing m partial verifications, thus n = m + 1 work segments. The fault-free overhead is $o_{\rm ff}(m) = mV + V^* + C$. From Theorem 1, the minimum re-execution fraction is

$$f_{\rm re}^*(m) = \frac{1}{2} \left(1 + \frac{2-r}{(m-1)r+2} \right) .$$

Define $F(m) = o_{\rm ff}(m) f_{\rm re}^*(m)$. From the analysis outlined in Section 3.3, the optimal m should minimize F(m).

Differentiating F(m) with respect to m and setting $\partial F(m)/\partial m = 0$, we get

$$m^2 + 2\left(\frac{2-r}{r}\right)m + 2\left(\frac{2-r}{r}\right)^2 - \left(\frac{2-r}{r}\right)\left(\frac{C+V^*}{V}\right) = 0 \ .$$

Solving the above equation gives us a critical point m^* as shown in Equation (12), which is positive (hence a potential solution) if $\frac{r}{2-r} > \frac{2V}{C+V^*}$. Now, taking the second-order derivative of F(m), we get

$$\frac{\partial^2 F(m)}{\partial m^2} = \frac{r(2-r)\left((C+V^*)r - V(2-r)\right)}{\left(2+(m-1)r\right)^3} ,$$

which is positive (hence ensures the solution is minimum) for all $m \in [0, \infty)$ if $\frac{r}{2-r} > \frac{V}{C+V^*}$. In practice, the number of partial verifications can only be an integer. Thus, the optimal number, if $m^* > 0$, is either $\lceil m^* \rceil$ or $\lceil m^* \rceil$, whichever leads to a smaller F(m).

Altogether, we have completely characterized the optimal pattern of length $S = W + o_{\rm ff}$:

- the number of partial verifications m is given by Theorem 2, so that $o_{\rm ff} = mV + V^* + C$;
- the positions of these partial verifications within the pattern, together with the optimal value of f_{re} , are given by Theorem 1;
- the optimal work length W is given by Equation (3).

4.4 Optimal cost-recall tradeoff

Now, we determine the optimal tradeoff between the cost and recall of a partial verification. Consider a partial verification, whose cost V and recall r could be controlled by adjusting the parameters of the verification mechanism. For instance, the error detection capability of ABFT can be improved by adding more checksums to the matrices at the cost of additional computations [19]. The question is to determine the optimal configuration in order to minimize the execution overhead.

To find the optimal tradeoff, we define $a = \frac{r}{2-r}$ to be the accuracy of the partial verification, and define $b = \frac{V}{C+V^*}$ to be its normalized cost. The following theorem states that the optimal configuration is when the accuracy to cost ratio (ACR) is maximized.

Theorem 3. Suppose the cost V and recall r of a partial verification can be traded off with each other. Then, the minimum execution overhead is achieved when the accuracy to cost ratio a/b is maximized.

Proof. Consider a particular configuration with fixed values of C and r. Suppose $\frac{r}{2-r} \ge \frac{2V}{C+V^*}$, then Theorem 2 gives the optimal number m^* of partial verifications that minimizes $F(m) = o_{\rm ff}(m) f_{\rm re}^*(m)$, thus the execution overhead.

From Equation (12), we have

$$m^* = -\frac{1}{a} + \sqrt{\frac{1}{a} \left(\frac{1}{b} - \frac{1}{a}\right)} .$$

Plugging the above Equation into $F(m) = o_{\rm ff}(m) f_{\rm re}^*(m)$ and simplifying, we can get the optimal value of F as follows:

$$F^* = o_{\text{ff}}(m^*) f_{\text{re}}^*(m^*)$$

$$= \frac{C + V^*}{2} (bm^* + 1) \left(1 + \frac{1}{am^* + 1} \right)$$

$$= \frac{C + V^*}{2} \left(\sqrt{1 - \frac{b}{a}} + \sqrt{\frac{b}{a}} \right)^2.$$

When the platform MTBF μ is large, the optimal execution overhead (ignoring the lower-order term in Equation (4)) can then be expressed as

$$H^* = \sqrt{\frac{2(C+V^*)}{\mu}} \left(\sqrt{1 - \frac{b}{a}} + \sqrt{\frac{b}{a}} \right) . \tag{13}$$

Since $\frac{r}{2-r} \ge \frac{2V}{C+V^*}$, we have $0 \le b/a \le 1/2$. As the function $f = \sqrt{1-x} + \sqrt{x}$ is increasing in [0,1/2], the minimum execution overhead in Equation (13) is achieved when b/a is minimized, or equivalently when a/b is maximized.

We point out that the derivation above is based on the fractional number m^* of partial verifications instead of the optimal integer value. As a result, the optimal configuration and overhead are subject to rounding error. This error is evaluated numerically in Section 5.2 and is demonstrated to be small for practical parameter settings.

4.5 Example

The analysis in the preceding subsections has completely characterized the optimal pattern as well as configuration that utilizes partial verifications. Consider an example with C = 600 seconds and $V^* = 300$ seconds. Three configurations exist that specify the cost-recall tradeoff (V, r) of a partial verification, and they are (20, 0.5), (30, 0.8) and (50, 0.9). The following computes the optimal strategy.

First, we calculate the accuracy to cost ratio (ACR)

$$\frac{a}{b} = \frac{r(C+V^*)}{(2-r)V}$$

for the three partial verifications, which turn out to be 15, 20, and 14.73, respectively. Theorem 3 suggests to configure the partial verification with the highest ACR, i.e., V=30 and r=0.8. Then, Theorem 2 states that the minimum overhead in this configuration is achieved when $m^*\approx 5.0383$, and the optimal integer number of partial verifications in a pattern is 5. Suppose the platform consists of 10^5 nodes, each with a MTBF of 100 years, then the overall MTBF of the system is $\mu=100\times365\times24\times3600/10^5=31536$ seconds. The optimal period, according to Equation (3), is computed to be $W^*=\sqrt{\mu\cdot o_{\rm ff}(5)/f_{\rm re}^*(5)}\approx7335$ seconds, and Theorem 1 indicates that the six segments in the optimal pattern are approximately 1411, 1128, 1128, 1128, 1411 seconds, respectively. Finally, Equation (13) shows that the optimal expected overhead (ignoring the lower-order term) is about 28.6%.

On the other hand, when the application uses only guaranteed verifications, which is a special case of our analysis with $V = V^*$ and r = 1, the optimal pattern contains roughly $\sqrt{C/V} - 1$ equi-distanced verifications followed by a verified checkpoint. In this scenario, the optimal pattern uses either 0 or 1 intermediate verification. Both cases turn out to lead to the same execution overhead of around 33.8% with a checkpointing period of 5328 seconds.

This example illustrates that the use of partial verifications provides slightly more than 5% improvement in the expected execution time of the application. This means saving 1 hour for every 20 hours of execution on the platform, which is significant in terms of cost and resource usage. In the next section, we will rely on simulations to evaluate the impact of partial verifications with a wider range of parameters.

5 Simulations

In order to assess the impact of partial verifications, and to determine the performance improvement that they can provide, a set of simulations is conducted in this section. The optimal algorithm described in the preceding section that employs partial verifications has been implemented in Maple. Experiments for evaluating this algorithm are done for two

different scenarios exhibiting a wide and realistic gamut of parameters. The usefulness of partial verifications is evaluated by comparing with the baseline algorithm that relies on a single guaranteed verification followed by a checkpoint. Section 5.1 describes the experimental setup, including the scenarios and the range of parameter values. Section 5.2 presents the results through various plots and highlights the improvements over the baseline algorithm.

5.1 Simulation framework

We present the two scenarios and the parameter values used for instantiating the performance model for the algorithm with partial verifications. The target platform consists of 10^5 components whose individual MTBF is 100 years, which depicts a typical large-scale platform. This amounts to a platform MTBF of $\mu=31536$ seconds. The other parameters depend on the scenario. For scenario 1, the checkpointing time is fixed at 600 seconds (10 minutes) and the guaranteed verification mechanism (with recall r=1) takes 300 seconds to detect all the errors. For this scenario, performance is estimated by varying the cost V of partial verifications from 20 to 300 and varying the recall r from 0.1 to 0.9. Scenario 2, being more optimistic, fixes the parameter values at C=100 seconds, $V^*=30$ seconds and varies V from 3 to 30. For both scenarios, we also conduct simulations by varying the number m of partial verifications (from 0 up to 15) to be able to monitor the behavior of the overhead in its entirety.

Regarding the accuracy of the performance model, we point out that for the considered platform MTBF, the total length of the optimal interval S is always bounded by 0.3μ for scenario 1 and by 0.1μ for scenario 2, thereby resulting in a high accuracy of approximation.

5.2 Results and analysis

Based on the above framework, we report the simulation results through various plots highlighting the behavior of the overhead, and the improvements achieved by employing low-cost partial verifications.

5.2.1 Impact of m

We first evaluate the impact of the number m of partial verifications on the execution overhead. Figure 2 shows the overhead behavior when fixing the cost of the partial verification to be V=30 for scenario 1 and V=3 for scenario 2. For both scenarios, the overhead is greatly diminished by employing partial verifications, except when r=0.1, in which case the overhead almost overlaps with that of the baseline algorithm before rising. However, forcing too many verifications will eventually lead the error-free overhead to rise, while forcing too few verifications increases the error-induced overhead. The range of m shows that the overhead indeed falls down to the optimal value and then starts rising. A similar behavior can be observed among the curves with different recall values. Normalized plots indicate that the maximum gain achieved over the baseline algorithm is approximately 18% for the verification with the highest recall r=0.9.

5.2.2 Impact of V and r

Figures 3 and 4 illustrate, for both scenarios, as a function of r and V, the optimal expected overhead (on the left) and the corresponding optimal number of partial verifications (on the

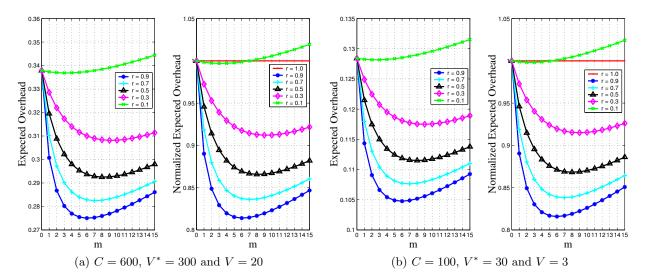


Figure 2: Overhead and normalized overhead for two scenarios with different recall r and number of partial verifications m.

right). We can see in both 3D plots that the optimal overhead is the same for many r, V combinations, which is obtained when no partial verification is used, either due to an expensive partial verification or due to a verification with low recall value. Thus, in such cases, the baseline algorithm should be used. On the other hand, there exist many cases where partial verifications should be used. This is evident from the improvements in the expected execution time, which in scenario 1 is up to 6.3% and in scenario 2 is up to 2.3%. It can be inferred from both contour plots that employing partial verifications inside the pattern is beneficial for scenario 1 in 40% of the cases and for scenario 2 in 60% of the cases. For all these cases, the optimal pattern uses at least one partial verification. Although an increase in verification cost adversely influences the optimal overhead and we quickly move to the yellow region (m=0), a sufficiently high recall value would still offset that impact. For example, in scenario 2, $r \ge 0.7$ motivates to use partial verifications regardless of the cost.

5.2.3 Impact of ACR

Figure 5 shows computation of overhead (when C, V^* and μ are fixed) as a function of accuracy to cost ratio as discussed in Theorem 3. The ACR values are calculated by varying r from 0.1 to 0.9 and V from 20 to 300. The ideal overhead curve represents the computation of overhead from Equation (13). This is a true overhead which is computed from fractional values of m and thus gets rounded when computed for integral values of m. The rounded or approximated overhead is shown as scattered points for m=0 to up to 5 only. For the sake of explanation and clarity, data points have been reduced in the plot. Although the overhead should always be computed with an integral number of verifications, the ACR provides a preliminary and strong insight into performance. It can be seen that the curve almost aligns with the approximated values of overhead exhibiting negligible difference. The plot also shows that for some ACR values in a certain range, one has the freedom to opt for different number of partial verifications and reduce the overhead. For example, for ACR value 2.81, one can compute the overhead as 33.8%, for some r and V, and declare that no partial verification

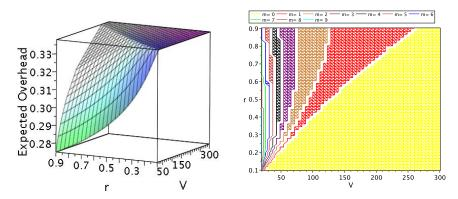


Figure 3: Optimal expected overhead on the left and a contour plot on the right showing the optimal number of verification(s) for varying r and V values when C = 600 and $V^* = 300$. The contour plot also shows the r and V combinations for each value of the optimal m.

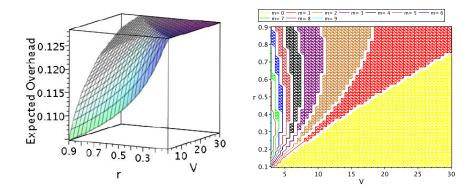


Figure 4: Optimal expected overhead on the left and a contour plot on the right showing the optimal number of verification(s) for varying r and V values when C = 100 and $V^* = 30$. The contour plot also shows the r and V combinations for each value of the optimal m.

is required as shown by blue markers. However, for ACR values in the overlapping range, there are other markers available for reduced overhead and one can easily achieve for same ACR value an overhead of 33.4% when one partial verification is used. There are many such overlappings (as seen in the plot) and a similar behavior can be observed when the number of partial verifications is increased.

6 Conclusion and Future Work

In this paper, we have evaluated the impact of partial verifications to cope with silent data corruptions, which have become an increasing threat in large-scale computing systems. Since silent errors are only identified when the corrupted data is activated, enforcing some verification mechanisms is a promising approach to tackling them. For many parallel applications, partial verification offers a low-overhead alternative to the guaranteed counterpart, at the expense of reduced error detection accuracy. By incorporating partial verifications, we have derived the optimal pattern (up to first-order approximation) in a resilient protocol, including the optimal configuration, the optimal checkpointing period, the optimal number of verifica-

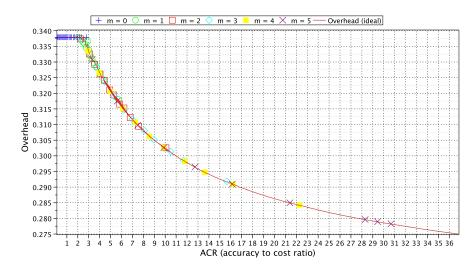


Figure 5: Optimal overhead and accuracy to cost ratio for varying r and V values when C = 600 and $V^* = 300$ (shown only for m up to 5). Ideal overhead curve represents the true overhead for a specific ACR value.

tions, as well as their optimal positions. These results provide dramatic extensions to the existing formulas in the field. Simulations based on a wide range of parameters also confirm the benefits of partial verifications in certain scenarios, when compared to the baseline algorithm that uses only guaranteed verifications.

In future work, we will investigate the use of multiple configurations of a partial verification with different costs and recalls. Note that Theorem 3 does not consider the case where different configurations can be mixed together in a single pattern. The question is whether better performance can be achieved by utilizing more than one configuration simultaneously. Another direction is to consider "false positives", which are present in many fault filters, such as the ones described in [2, 10]. False positives are measured by the *precision* value, defined as the number of actual errors over the total number of detected errors. Indeed, there exists a tradeoff between the recall and precision by adjusting the range parameters, based on which the computed data is examined by such filters. Analyzing the performance of verification mechanisms in the presence of both false positives and false negatives will be an interesting challenge.

References

- [1] G. Aupy, A. Benoit, T. Hérault, Y. Robert, F. Vivien, and D. Zaidouni. On the combination of silent error detection and checkpointing. In *Proceedings of the 19th IEEE Pacific Rim International Symposium on Dependable Computing (PRDC)*, pages 11–20, 2013.
- [2] L. Bautista Gomez and F. Cappello. Detecting silent data corruption through data dynamic monitoring for scientific applications. SIGPLAN Notices, 49(8):381–382, 2014.
- [3] A. Benoit, A. Cavelan, Y. Robert, and H. Sun. Assessing general-purpose algorithms to cope with fail-stop and silent errors. In *Proceedings of the 5th International Workshop on*

- Performance Modeling, Benchmarking and Simulation of High Performance Computer Systems (PMBS) held as part of Supercomputing (SC), 2014.
- [4] A. Benoit, Y. Robert, and S. K. Raina. Efficient checkpoint/verification patterns for silent error detection. *ICL Research report RR-1403*, 2014.
- [5] A. R. Benson, S. Schmit, and R. Schreiber. Silent error detection in numerical time-stepping schemes. Int. J. High Performance Computing Applications, DOI: 10.1177/1094342014532297, 2014.
- [6] G. Bosilca, R. Delmas, J. Dongarra, and J. Langou. Algorithm-based fault tolerance applied to high performance computing. J. Parallel Distrib. Comput., 69(4):410–416, 2009.
- [7] G. Bronevetsky and B. de Supinski. Soft error vulnerability of iterative linear algebra methods. In *Proceedings of the International Conference on Supercomputing (ICS)*, pages 155–164, 2008.
- [8] K. M. Chandy and L. Lamport. Distributed snapshots: Determining global states of distributed systems. ACM Transactions on Computer Systems, 3(1):63–75, 1985.
- [9] Z. Chen. Online-ABFT: An online algorithm based fault tolerance scheme for soft error detection in iterative methods. In *Proceedings of the ACM SIGPLAN Symposium on Principles and Practice of Parallel Programming (PPoPP)*, pages 167–176, 2013.
- [10] E. Ciocca, I. Koren, Z. Koren, C. M. Krishna, and D. S. Katz. Application-level fault tolerance in the orbital thermal imaging spectrometer. In *Proceedings of the 10th IEEE Pacific Rim International Symposium on Dependable Computing (PRDC'04)*, pages 43–48, 2004.
- [11] J. T. Daly. A higher order estimate of the optimum checkpoint interval for restart dumps. Future Generation Comp. Syst., 22(3):303–312, 2006.
- [12] J. Dongarra, P. Beckman, P. Aerts, F. Cappello, T. Lippert, S. Matsuoka, P. Messina, T. Moore, R. Stevens, A. Trefethen, and M. Valero. The international exascale software project: a call to cooperative action by the global high-performance community. *HJPCA*, 23(4):309–322, 2009.
- [13] M. Dow. Explicit inverses of toeplitz and associated matrices. ANZIAM J., 44(E):185–215, 2003.
- [14] J. Elliott, K. Kharbas, D. Fiala, F. Mueller, K. Ferreira, and C. Engelmann. Combining partial redundancy and checkpointing for HPC. In *Proceedings of the IEEE International Conference on Distributed Computing Systems (ICDCS)*, pages 615–626, 2012.
- [15] E. N. M. Elnozahy, L. Alvisi, Y.-M. Wang, and D. B. Johnson. A survey of rollback-recovery protocols in message-passing systems. ACM Computing Survey, 34:375–408, 2002.
- [16] D. Fiala, F. Mueller, C. Engelmann, R. Riesen, K. Ferreira, and R. Brightwell. Detection and correction of silent data corruption for large-scale high-performance computing. In *Proc. SC'12*, page 78, 2012.

- [17] M. Heroux and M. Hoemmen. Fault-tolerant iterative methods via selective reliability. Research report SAND2011-3915 C, Sandia National Laboratories, 2011.
- [18] K.-H. Huang and J. A. Abraham. Algorithm-based fault tolerance for matrix operations. *IEEE Trans. Comput.*, 33(6):518–528, 1984.
- [19] J. Jou and J. Abraham. Fault tolerant matrix operations on multiple systems using weighted checksums. In Proc. SPIE 0495, Real-Time Signal Processing VII, pages 94– 101, 1984.
- [20] G. Lu, Z. Zheng, and A. A. Chien. When is multi-version checkpointing needed? In Proc. 3rd Workshop on Fault-tolerance for HPC at extreme scale (FTXS), pages 49–56, 2013.
- [21] R. E. Lyons and W. Vanderkulk. The use of triple-modular redundancy to improve computer reliability. *IBM J. Res. Dev.*, 6(2):200–209, 1962.
- [22] A. Moody, G. Bronevetsky, K. Mohror, and B. R. d. Supinski. Design, Modeling, and Evaluation of a Scalable Multi-level Checkpointing System. In *Proc. of the ACM/IEEE SC Conf.*, pages 1–11, 2010.
- [23] X. Ni, E. Meneses, N. Jain, and L. V. Kalé. ACR: Automatic Checkpoint/Restart for Soft and Hard Error Protection. In Proc. SC'13. ACM, 2013.
- [24] T. O'Gorman. The effect of cosmic rays on the soft error rate of a DRAM at ground level. *IEEE Trans. Electron Devices*, 41(4):553–557, 1994.
- [25] P. Sao and R. Vuduc. Self-stabilizing iterative solvers. In *Proceedings of the Workshop on Latest Advances in Scalable Algorithms for Large-Scale Systems (ScalA)*, 2013.
- [26] M. Shantharam, S. Srinivasmurthy, and P. Raghavan. Fault tolerant preconditioned conjugate gradient for sparse linear system solution. In *Proceedings of the ACM International Conference on Supercomputing (ICS)*, pages 69–78, 2012.
- [27] J. W. Young. A first order approximation to the optimum checkpoint interval. *Comm.* of the ACM, 17(9):530–531, 1974.
- [28] J. F. Ziegler, H. W. Curtis, H. P. Muhlfeld, C. J. Montrose, and B. Chin. Ibm experiments in soft fails in computer electronics. *IBM J. Res. Dev.*, 40(1):3–18, 1996.



RESEARCH CENTRE GRENOBLE – RHÔNE-ALPES

Inovallée 655 avenue de l'Europe Montbonnot 38334 Saint Ismier Cedex Publisher Inria Domaine de Voluceau - Rocquencourt BP 105 - 78153 Le Chesnay Cedex inria.fr

ISSN 0249-6399