

## Real-time landscape-size convective clouds simulation

Prashant Goswami, Fabrice Neyret

### ▶ To cite this version:

Prashant Goswami, Fabrice Neyret. Real-time landscape-size convective clouds simulation. ACM SIGGRAPH Symposium on Interactive 3D Graphics and Games, Feb 2015, San Francisco, United States. 10.1145/2699276.2721396. hal-01135955v1

# HAL Id: hal-01135955 https://inria.hal.science/hal-01135955v1


Submitted on 20 Apr 2020 (v1), last revised 7 Jun 2016 (v2)


**HAL** is a multi-disciplinary open access archive for the deposit and dissemination of scientific research documents, whether they are published or not. The documents may come from teaching and research institutions in France or abroad, or from public or private research centers. L'archive ouverte pluridisciplinaire **HAL**, est destinée au dépôt et à la diffusion de documents scientifiques de niveau recherche, publiés ou non, émanant des établissements d'enseignement et de recherche français ou étrangers, des laboratoires publics ou privés.

## Real-time landscape-size convective clouds simulation

Prashant Goswami INRIA Grenoble, BTH Sweden prashant.goswami@bth.se Fabrice Neyret
INRIA, LJK, CNRS Grenoble
fabrice.neyret@inria.fr







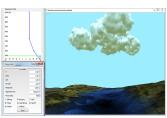


Figure: Clouds condensate when reaching the dew point altitude, rise up to equilibrium altitude, then decay and die due to the effects of entrainment and detrainment, demonstrating the entire cloud lifecycle. Our interactive tool allows the user to play around with intuitive parameters to generate plausible evolving fields of cumulus clouds.

#### 1 INTRODUCTION

Cumulus clouds are ubiquitous in outdoor naturalistic scenes. However, realistic and scalable cloud simulation continues to be a challenge in computer graphics. Computational fluid dynamics models (CFD) are computationally intensive and hence impractical for real time methods. Eulerian models [Harris et al. 2003] on the other hand require modeling even the transparent volume, placing serious restrictions on the domain size. More importantly, both these methods do not offer convenient handles on initial, border and atmospheric conditions which play a key role in the natural evolution of the cloud phenomena. We introduce Lagrangian framework for the cloud physics and rendering at landscape size. The use of Lagrangian formalism, aerology physics, and separation of environment from the dynamics, brings more robustness, offers meaningful high-level handles for user control - environment profile and evolution, cloud base and top.

#### 2 CLOUD PHYSICS

Our physics operates at the level of macro spherical units called parcels which account for the clouds and thermals and not for the whole sky. These parcels interact with each other through smoothed particle hydrodynamics (SPH) forces of pressure and viscosity. The environment is represented implicitly using piecewise linear profiles of temperature and wetness and hence eliminates any requirement for explicit storage or tedious manual setting. Since the particles cover only a part of the atmosphere, the continuum of pressure and drag forces is provided by modeling the exposed parcelenvironment interaction, thereby completing these forces. The parcels interact with the surrounding environment through the process of entrainment and detrainment. This results in the exchange of heat and vapour mass through the parcel area exposed to the environment. Finally, the buoyant force is applied on each parcel as a function of potential temperature difference( $\Theta$ ) with the surrounding air. In addition to user chosen environment profile, the system offers a procedural thermal emitter with several handles: birth area, frequency of emission, average and deviation values for mass, temperature and wetness.

Permission to make digital or hard copies of part or all of this work for personal or classroom use is granted without fee provided that copies are not made or distributed for commercial advantage and that copies bear this notice and the full citation on the first page. Copyrights for components of this work owned by others than ACM must be honored. Abstracting with credit is permitted. To copy otherwise, to republish, to post on servers, or to redistribute to lists, requires prior specific permission and/or a fee. Request permissions from permissions@acm.org.

I3D 2015, February 27 – March 01, 2015, San Francisco, CA. 2015 Copyright held by the Owner/Author. Publication rights licensed to ACM.

ACM 978-1-4503-3392-4/15/02 \$15.00 http://dx.doi.org/10.1145/2699276.2721396

#### 3 VISUALIZATION

The micro level deals with the procedural generation of cloud details on top of existing macro structure of parcels. For this, before the ray-tracing step we transfer to GPU the active list of condensed spheres together with their dew-point plane and filling ratio. The hypertexture [Perlin and Hoffert 1989] is computed on the fly, and is controlled by a few macroscopic handles such as particle radius, dew-point plane and filling ratio. The resultant density values are visualized using volume rendering. We also determine the normals used for the local shading by applying finite differences on the computed density.

#### 4 RESULTS

The proposed method is implemented on an Intel Xeon 2.67 GHz machine with 6 GB RAM and NVidia GeForce GTX 670 graphics card using C++. Using our approach, realistic effect can be produced by using just few parcels which significantly reduces the physics cost. For this reason we execute the entire physics pipeline on CPU. The rendering engine is based on GigaVoxels [Crassin et al. 2009] which is written for the CUDA version 6.0. The hypertexture production and raycasting based visualization takes a larger share of computational time. Our method achieves interactive frame rates for the above figure where 75 parcels are dynamically created, simulated and visualized.

#### References

CRASSIN, C., NEYRET, F., LEFEBVRE, S., AND EISEMANN, E. 2009. GigaVoxels: Ray-guided streaming for efficient and detailed voxel rendering. In *Proceedings of the 2009 Symposium on Interactive 3D Graphics and Games*, I3D '09, 15–22.

HARRIS, M. J., BAXTER, W. V., SCHEUERMANN, T., AND LASTRA, A. 2003. Simulation of cloud dynamics on graphics hardware. In Proceedings of the ACM SIG-GRAPH/EUROGRAPHICS conference on Graphics hardware, 92–101.

PERLIN, K., AND HOFFERT, E. M. 1989. Hypertexture. SIG-GRAPH Comput. Graph. 23, 3 (July), 253–262.