

Unsupervised discovery of human activities from long-time videos

Salma Elloumi, Serhan Cosar, Guido Pusiol, Francois Bremond, Monique

Thonnat

▶ To cite this version:

Salma Elloumi, Serhan Cosar, Guido Pusiol, Francois Bremond, Monique Thonnat. Unsupervised discovery of human activities from long-time videos. IET Computer Vision, 2015, pp.1. hal-01123895

HAL Id: hal-01123895 https://inria.hal.science/hal-01123895

Submitted on 5 Mar 2015

HAL is a multi-disciplinary open access archive for the deposit and dissemination of scientific research documents, whether they are published or not. The documents may come from teaching and research institutions in France or abroad, or from public or private research centers. L'archive ouverte pluridisciplinaire **HAL**, est destinée au dépôt et à la diffusion de documents scientifiques de niveau recherche, publiés ou non, émanant des établissements d'enseignement et de recherche français ou étrangers, des laboratoires publics ou privés.

Unsupervised discovery of human activities from long-time videos

Salma Elloumi, Serhan Cosar, Guido Pusiol, Francois Bremond, and Monique Thonnat

STARS Team, INRIA Sophia Antipolis - Mediterranee,

2004 Route des Lucioles, BP 93, Sophia Antipolis, France *

Abstract

In this paper, we propose a complete framework based on a Hierarchical Activity Models (HAMs) to understand and recognise Activities of Daily Living (ADL) in unstructured scenes. At each particular time of a long-time video, the framework extracts a set of space-time trajectory features describing the global position of an observed person

 $[\]label{eq:E-mail: salma.zouaoui-elloumi,serhan.cosar} @ \texttt{inria.fr,pusiol@stanford.edu, } \\$

[{]francois.bremond,monique.thonnat}@inria.fr

and the motion of his/her body parts. Human motion information is gathered in a new feature that we call Perceptual Feature Chunks (PFC). The set of PFC is used to learn, in an unsupervised way, particular regions of the scene (topology) where the important activities occur. Using topologies and PFCs, we break the video into a set of small events (*Primitive Events*) that have a semantic meaning. The sequences of *Primitive Events* and topologies are used to construct hierarchical models for activities. The proposed approach has been experimented in the medical field application to monitor patients suffering from Alzheimer and dementia. We have compared our approach with our previous study and a rule-based approach. Experimental results show that the framework achieves better performance than existing works and has a potential to be used as a monitoring tool in medical field applications.

1 Introduction

Nowadays, there are many applications (such as surveillance, human-computer
interaction, etc.) that require an efficient and accurate analysis of human activities using video input. For example, in the medical field, the behaviour

of patients (e.g. suffering from dementia or Alzheimer disease) needs to be
studied on a long-period of time (days and weeks) in order to help medical
staff (doctors, carers and nurses) to understand the difficulties of patients
and propose solutions that can ameliorate their daily living conditions [3].

9

Modelling and recognising activities is a rising field in computer vision and 10 machine learning. Recent approaches [10, 26] address the problem of detect-11 ing complex daily activities using egocentric wearable cameras which enable 12 to have a close view and see the objects in their natural positions. However, 13 wearable camera can be very intrusive for the user, especially for people а 14 suffering from dementia. Visual information can also be obtained with fixed 15 cameras. The majority of work in activity recognition using fixed cameras 16 addresses short-term actions (i.e. few seconds) in acted footages of posture-17 defined classes such as "punching" [29, 13]. In order to recognise human 18 activities, scenes need to be analysed from a sequence of frames (low-level 19 task of computer vision) and interpreted (high-level task). The inability of 20 connecting these two levels (high-level and low-level tasks) is called semantic 21 gap problem [31] and its reduction is still a challenging task. 22

23

In this paper, we propose a new approach to reduce this gap by constructing, 24 in an unsupervised manner, an intermediate layer between low-level informa-25 tion (tracked objects from video) and high-level interpretation of activity (e.g. 26 cooking, eating, sitting). Our method is a novel approach allowing the detec-27 tion of complex activities with long-duration in an unstructured scene. We 28 have developed a complete vision-based framework that enables to model, 29 discover and recognise activities online while monitoring a patient. Two 30 main contributions of this work are as follows: 31

- An intermediate representation of features (the *Primitive Events*) com posed of basic activities which structures the person motion with re spect to a spatial topology.
- A hierarchical activity model, that can categorize complex activities
 using increasing granularity levels of the spatio-temporal structure of
 basic activities.

In our previous study [28], by using the same tracking and topology learning procedures, we have proposed an unsupervised method that models activities only based on frequency histograms of two features: i) type of primitive events and ii) the direction of local dynamics. One drawback of this method is that the models are characterized without considering the hierarchical links
between primitive events. In order to cope with this drawback, in this paper,
we have proposed a new activity model, called hierarchical activity models
(HAMs) that take into account the hierarchical structure of primitive events.
In addition, we have extended the evaluation by using a dataset that includes
non-guided activities of daily living (ADL) and demonstrated that,by using
HAM, we achieve better performance than existing works.

49

We start in Section 2 by presenting the related work and previous approaches in the field of activity recognition. An overview of the proposed activity discovery framework is presented in Section 3 . In Section 4, we describe the low-level video processing and the primitive events. We introduce the process of building the hierarchical activity model in Section 5. Experimental results are discussed in Section 6 and the conclusion is presented in Section 7.

56 2 Related work

57 Activity analysis and recognition using video is a fast-growing field based 58 on different methods and techniques. The goal of activity recognition is analysing human activities from an unknown video based on the movements
of the person. In general, videos are captured either by a fixed camera
[13, 12, 35] or by a wearable camera [25, 32, 11, 10, 26]. A complete overview
of the previous methods on human activity recognition is proposed in [2]
in which the authors emphasize the importance of high-level activity understanding for several important applications, namely those related to ADL.

65

A major group of previous work in activity recognition includes knowledge 66 and logic-based approaches [23, 16]. For example, authors in [35] proposed 67 a monitoring system for analysis and recognition of human activities. It in-68 cludes detecting, tracking people and recognising some pre-defined activities 69 using posture information. Three sources of knowledge were exploited: the 70 model of activities, the 3D model of the observed scene, and the 3D model 71 of the mobile object present in the observed scene. In [7], a knowledge-based 72 method is proposed for older people monitoring. Events are modelled as a 73 function of human body context (e.g., sitting, standing, walking), that is 74 obtained from images, and the environment context, which is obtained from 75 accelerometers attached to objects of daily living (e.g., TV remote control or 76 doors use). A rule-based reasoning engine is used for processing, analysing 77

both context types and detect events that fit in rules. While logic-based 78 approach is a natural way of incorporating domain knowledge, for every 79 deployment it requires an extensive enumeration by a domain expert. In 80 addition, there are some methods that utilise Markov logic networks (MLN) 81 to model events using first-order logic in a Markov network [18, 8]. In [18], 82 they represent each target activity as weighted and undirected trees, starting 83 from primitive actions at the bottom to activities at the top. In [8], an MLN 84 is constructed to recognise ADL in a smarthome using non-visual and non-85 wearable sensors. To overcome the noisy and unreliable observations coming 86 from the sensors, they build logical models can be checked by human and 87 linked to domain knowledge. 88

89

Recently, in order to understand long-term activities a particular attention has been given to trajectory-based approaches that utilize the object trajectory information over time. In general, these approaches can be classified into supervised and unsupervised methods. Using a labelled training dataset, supervised methods [15, 20] can build very precise activity models. However, they require large manually labelled training datasets. Also, Hidden Markov Models (HMMs) are applied for the recognition of daily activities [9, 14].

[9] introduces the Switching Hidden Semi-Markov Model (S-HSMM), a two-97 layered extension of the hidden semi-Markov model (HSMM) for modelling 98 low-level and high-level temporal structures of activities. They show that the 99 proposed S-HSMM performs better than the HSMMs and the HMMs in the 100 recognition of frequent and infrequent activities. A recent trajectory-based 101 approach for human activity recognition [14] combines hierarchical Dirichlet 102 process and HMM to address some limitations of HMM, especially in pre-103 dicting the number of human motion states in videos. But it requires a lot 104 of computation to obtain the number of motion states. The HMM-based 105 approaches tries to recognise activities by modelling the time-series func-106 tion of events and learning the parameters of the function using supervised 107 learning techniques. However, recognising complex events, such as "prepar-108 ing meal", using time sequence is very difficult since the sequential pattern 109 is person-dependent. The unsupervised methods include works such as [17] 110 in which authors learn motion patterns in traffic surveillance videos by us-111 ing a two-layered trajectory clustering in space and time via fuzzy k-means 112 algorithm. This idea has been extended in [24] and a three-layered cluster-113 ing is performed on trajectories in order to learn the variations in spatial 114 routes, time duration and speed. Then, the spatio-temporal dynamics of 115

each cluster is encoded by training HMMs using the most representative ex-116 amples of clusters. Other methods [4, 6] use dynamic programming based 117 approaches to classify activities. These methods are only effective when 118 time ordering constraints hold. The approach in [27] uses HMM to repre-119 sent trajectory paths by clustering and captures spatio-temporal patterns in 120 trajectory paths. Clustering is based on finding the number of clusters by 121 checking how well eigenvectors of the trajectory correlation matrix span the 122 subspace. This approach allows high-level analysis of activities for detecting 123 abnormalities in traffic videos. However, since ADL are more complex than 124 traffic dynamics, using only trajectories are not sufficient to capture spatio-125 temporal modalities of ADL and make distinction between activities (e.g. 126 there will be no difference between "standing next to table" and "eating at 127 the table"). 128

129

In the literature, there are some methods that use hierarchical models for activity recognition [19, 1, 34]. The described system in [34], extracts features from wearable sensor data and use a two-layered Bayesian network to model the relation between sub-activities and activities. The sub-activities and conditional probabilities are learned from data but the activities are

manually specified. A method that uses passive sensors in smart home en-135 vironment and a two-layered HMM to model relation between sub-activities 136 and activities is proposed in [19]. Similarly, the system learns sub-activities 137 from data by clustering. For high-level activities, a HMM is trained using 138 manually labelled data. In [1], using the trajectories extracted from a fixed 139 camera, a human behavioural analysis system is proposed. Using time delay 140 neural networks, first, trajectories are classified into four groups: walking, 141 running, loitering and stopping. Then, a rule-based fuzzy system is used to 142 infer macro and group behaviours. The disadvantages of this system is that 143 training is required for neural networks and the fuzzy system requires specific 14 rules to recognise activities, which is not an easy task for complex activities. 145 On the contrary, in our method, without the need of manually annotated 146 ground truth, we automatically learn the hierarchical relations between ac-147 tivities and sub-activities in an unsupervised way. 148

149

¹⁵⁰ The next section gives an overview of the proposed approach in this paper.

¹⁵¹ 3 Overview of the proposed Activity Discov-

¹⁵² ery framework

The complete framework that we proposed in this paper can recognise long-153 term activities (hours) in an unsupervised manner and can be used in un-154 structured scenes. In order to build a hierarchical activity model that char-155 acterizes a complex activity, it uses contextual information to create auto-156 matically an intermediate structure of a basic activity. This is performed 157 by following steps: (i) long-term videos are processed in order to obtain 158 important information (features) about an observed person (i.e. global po-159 sitions and the motion of his/her body parts), (ii) features are used to learn 160 the multi-resolution levels of the scene regions (topology), (iii) features and 161 scene regions are combined together to build primitive events which repre-162 sent a primitive state transitions within regions, (iv) based on the primitive 163 events, activities are discovered and the model of an activity is built, (v) the 164 recognition is performed by comparing similarity between models of activity. 165

¹⁶⁶ 4 Low-level video processing and primitive

167 events

¹⁶⁸ 4.1 Low-level video processing

Our low-level processing is based on two phases: extracting Perceptual Feature Chunks and learning Topologies.

171 4.1.1 Perceptual Feature Chunks

We define the Perceptual Feature Chunks (PFCs) as a set of particular information (i.e. global and local dynamics) associated to human motion in the video. This information is obtained after decomposing the video into short sequences of images (i.e. video chunks) based on the significant changes of human motion (e.g. speed).

The position of a person, is estimated using a set of tracklets which is computed for each video chunk by tracking particular corner points. First, 500 corner points [30] are randomly initialized and tracked over time using KLT [5]. Second, we compute 4 clusters (k-means) of the points with respect to their speed and position, representing static, slow, medium and fast motion.

¹⁷⁷

Finally, we compute the global position p_t of the person at time t, by averaging the centroids of the 3 point clusters (i.e. slow, medium and fast motion).

¹⁸⁶ Due to noise in images, p_t can be unreliable. Therefore, we obtain a smoothed ¹⁸⁷ global position \tilde{p}_f by applying a Kalman filter K_1 to p_t in combination with ¹⁸⁸ the last n_s smoothed positions:

$$\tilde{p}_t = \frac{1}{n_s + 1} (p_t + \sum_{i=0}^{n_s} K_1(\tilde{p}_{t-i}))$$
(1)

The sequence of $\{\tilde{p}_t\}$ represents the global trajectory which is represented in Figure 1-(a) by green points.

191

We compute the speed of the person s_t at time t as the difference of the position of the person at time t and t-1. Similarly, we compute a smoothed speed, \tilde{s}_t , by applying a Kalman filter K_2 to s_t , in combination with the last n_s smoothed speeds:

$$\tilde{s}_t = \frac{1}{n_s + 1} \left(s_t + \sum_{i=0}^{n_s} K_2(\tilde{s}_{t-i}) \right)$$
(2)

Finally, the video is decomposed into video chunks by comparing \tilde{s}_t with a threshold.

198

Consequently, each video chunk is associated with a PFC that includes fol-199 lowing attributes : $Departure_{PFC}$, $Arrival_{PFC}$ which are two Gaussian dis-200 tributions characterizing the position of the person at the beginning and the 201 end of the video chunk. The mean and standard deviation (μ, σ) of the po-202 sition distributions are computed using the first (or last) n_g points of the 203 global trajectory. $StartFrame_{PFC}$, $EndFrame_{PFC}$ represent the first and 204 last frame number of the video chunk, respectively. $PixelTracklets_{PFC}$ are 205 the pixel-based tracklets used to calculate the global trajectory of the person. 206 An example of $PixelTracklets_{PFC}$ (pink to purple) of a person moving from 207 the armchair to the kitchen is represented in Figure 1-(a). An illustration of 208 the PFC attributes are presented in Figure 1-(b). The feature chunks enable 209 to collect the necessary information for activity understanding and to avoid 210 expensive computational time, especially for long-term activities. The repre-211 sentation contains minimal but important information about the activity in 212 the scene. For instance, we can store the trajectory information of a 4-hour 213 video in less than 14Kb of memory. 214

215 4.1.2 The Topology

When a tracked person performs activities, he/she interacts with many objects that can be represented by fixed regions (e.g. the person interacts with the kitchen to prepare meal). We name each set of scene regions a topology (or contextual information) and learn each topology by clustering trajectory points $({\tilde{p}_t})$.

221

To learn a topology, we use the PFCs associated to one or several people performing activities in the same scene at various time. From this set of sequences, we extract a set of points, that we call $Points_{Seq}$, using the $Departure_{PFC}$ and $Arrival_{PFC}$ of all videos.

$$Points_{Seq} = \{Departure_{PFC}(\mu)\} \cup \{Arrival_{PFC}(\mu)\}$$
(3)

We perform k-means clustering [22] over $Points_{Seq}$. The number of clusters represents the level of granularity of the topology, where lower numbers imply smaller number of regions that are wider. Each cluster defines a *Scene Region* (*SR*). We denote a topology at level *l* associated with *k* clusters as $T_l = \{SR_0^l, ..., SR_{k-1}^l\}.$



We represent a *scene model* as a vector of topologies of different resolution levels: $\{T_l\}$. We build this scene model by calculating 3 levels of topologies that correspond to 5, 10 and 15 clusters. Figure 2 describes the scene model obtained by clustering extracted points in the HOMECARE dataset (described in Section 6), corresponding to high, medium and low-level activities.

238 4.2 Primitive Events

We propose an intermediate layer called *Primitive Events* that enable to link gradually the extracted features from images (low-level information) to the semantic interpretation of the scene (high-level information).

242

Primitive Events are the events characterizing Perceptual Feature Chunks (section 4.1.1) over a single topology (section 4.1.2). For each person, a sequence of Primitive Events is built using the sequence of PFCs and a topology T_l . In practice, we build 3 sequences of Primitive Events (for l = 1, 2and 3) for a single video.

248

Primitive Events has 2 attributes, called $Transition_{PE}$ and $LocalDynamics_{PE}$,

²⁵⁰ that contain extracted features and their semantic interpretation.

²⁵¹ **4.2.1** The $Transition_{PE}$

It describes the movement of a person over the scene by extracting the transition information performed between learned scene regions SR_i^l at one level, l.

²⁵⁵ The $Transition_{PE}$ is represented as a directed region pair:

$$Transition_{PE} = (StartRegion \to EndRegion) \tag{4}$$

where *StartRegion* and *EndRegion* are the labels of the nearest SR_i^l (*i*th scene region from T_l) to the *Departure*_{PFC}(μ) and *Arrival*_{PFC}(μ) positions.

258 4.2.2 The $LocalDynamics_{PE}$

The $Transition_{PE}$ can only describe the global motion of the person while he/she performs an activity over the scene (moving from one region to another one or staying in a region). To be able to model finer activities (lowlevel activities), we compute the $LocalDynamics_{PE}$ attribute that contains finer information (point tracklets) on the movement of the human body parts (hands, arms, torso, etc).

265

The LocalDynamics_{PE} are obtained by clustering the PixelTracklets_{PFC} (section 4.1.1). For clustering, we use the mean-shift algorithm [33]. In the literature, the methods for tuning the bandwidth of the mean-shift algorithm are not appropriate to compute a finer description of the local motion. Thus, we adapt the mean-shift bandwidth automatically as a function of the global position of the person:

$$h = ||Departure_{PFC}(\mu) - Arrival_{PFC}(\mu)||$$
(5)

where h is the bandwidth window. Figure 3 illustrates five examples of the computed *LocalDynamics* (green) from the clustering of the *PixelTracklets*_{PFC} (pink) associated to the following movements: arms up, arms down, join hands, bend down and stretch up. It can be seen in the figure how local dynamics (green tracklets) can capture five activities while the person remains at the same location.

²⁷⁸ 5 Building the Hierarchical Activity Model

²⁷⁹ 5.1 The process of Activity Discovery

The sequences of *Primitive Events* are very informative about the activity occurring in the video. However, a *Primitive Event* can only describe a snapshot of the person motion. In order to provide more meaning, a better
representation of the discovered activity is needed.

284

If a person stays in a region for a certain amount of time, we need to fuse the sequences of *Primitive Events* to obtain one global activity corresponding to all the time he/she stayed in the region. Another kind of activity occurs when the person moves from one region to another. Therefore, we consider two patterns, *Change* and *Stay*, to describe the two types of activity:

• The *Stay* pattern characterizes an activity occurring within a single topology region like "at.region.P", and it is defined as a maximal subsequence of *Primitive Events* with the same *Transition*_{PE}:

$$Stay_{P-P} = (P \to P)^+ \tag{6}$$

• The *Change* pattern describes the transition of the person between regions like "changing.from.P.to.Q" which is composed of a single *Primitive Event*:

$$Change_{P-Q} = (P \to Q), P \neq Q \tag{7}$$

We define a discovered activity (DA) at a level l as an extracted $Stay_{P-P}$ or *Change*_{P-Q} pattern:

$$DA_{P-Q}^{l} = Stay_{P-P} | Change_{P-Q} \tag{8}$$

The process of activity discovery is performed over the three granularity levels (l = 1, 2, 3) by using the three sequences of *Primitive Events*. Therefore, based on the hierarchy of the scene regions, the discovered activities are also classified to coarse, medium and fine and each of them is a sub-activity of an activity at a coarser resolution.

302

In the following sections, we replace P - Q and P - P by the index *s* that represents the semantic of an activity. Each activity are mapped to a colour on the graphical interface to categorize the activities in the video. Figure 4 shows the coloured segments representing the discovered activities at three levels of resolution. Same colours correspond to the same activity at each resolution level.

³⁰⁹ 5.2 The Hierarchical Activity Model

310 5.2.1 Definition of the model

We represent the model of an activity as a tree of nodes that is obtained by merging the set of $\{DA_s^{l=1,2,3}\}$ (s is the semantics of the activity) and has a hierarchical structure based on the three levels of granularity (i.e. $\{N^{l=1}, \{N_i^{l=2}\}_{1 \le i \le n}, \{N_j^{l=3}\}_{1 \le j \le m}\}$). The tree of nodes represents how different activities and sub-activities are connected to each other thanks to a set of *attributes* and sub - attributes obtained from the properties such as type, duration, etc. In other words, a node N is characterized by *attributes* and sub - attributes:

- The *attributes* is a set of parameters over the DAs at the current level l that characterizes the node N^l .
- The *sub-attributes* constitutes the set of parameters that characterizes the attributes of the sub-nodes N_i^{l+1} , where *i* is the index of the child node of N^l .

³²⁴ 5.2.2 Learning phase of the model

For a selected instances of the same discovered activities DA_s^l (e.g. s = "cook-325 ing"), we learn the model of activity by constructing a tree of nodes where 326 each node of level l is built from the set of discovered activities that are at the 327 same resolution level $l, \{DA_{s_1}^l, DA_{s_2}^l, ..., DA_{s_n}^l\}$ where $s_1, s_2, ..., s_n$ are parts 328 of s (i.e. sub-activities of cooking). An example of the constructing pro-329 cess of a tree of nodes from three sequences of discovered activities classified 330 from the coarser to the finer one is illustrated in Figure 5-(a). We construct 331 an independent model for each type of discovered activity. In the following 332

subsections, we describe the parameters of attributes and sub - attributes.

The attribute of a node For a node N^l , we define 3 attributes to describe temporal and spatial properties of a node:

- Type: it is adopted from the DAs composing a node. For a node N, $type_N = type_{DA_s}$
- Instances: the amount of training instance of activities composing a node.
- Duration: a Gaussian distribution $N(\mu_d, \sigma_d^2)$ describing the temporal duration of the training instances.
- Histogram of Local Dynamics $H(\theta)$: is a histogram that characterizes the length and the angle of local motion. As it is presented in Figure 5-(b), the length is the magnitude of the local motion vector and the angle is orientation of the vector with respect to x-axis, which is discretised into 8 bins.

The sub-attribute of a node The sub-attributes enable us to get information from the child nodes. To compute the sub-attributes of a node, we use the attributes of its child nodes. For a node N^l , we define two sub-attributes named $mixture_{sub-activity}$ and $timelapse_{sub-activity}$ which aim at describing two properties of the child nodes N_i^{l+1} of N^l :

1. $mixture_{sub-activity}$: Describes the amount of time a child node with the same Type appears. It is represented as a mixture of Gaussians (MOG) of $(\theta_{type}^{mixture})$ with the following parameters:

355

356

357

• K, is the total number of components (Gaussians) and equal to the number of unique Types

• O, is the total number of discovered activities at level l (DA^{l}).

• $w_{q=1...K}$, is the prior probability of the component q. It is equivalent to the weight of each Gaussian in the MOG. It is computed based on the number of appearances of the nodes with the same Type:

$$w_q = \frac{\sum_{p=1}^{O} \delta(Type_{N_p^{l+1}}, Type)}{O} \tag{9}$$

Then, $\theta_{type}^{mixture} = \sum_{q=1}^{K} w_q * N(\mu_q, \sigma_q)$ where μ_q is calculated by the training instances of all child nodes with the same *Type*:

$$\mu_q = \frac{\sum_{p=1}^{O} Instances_{N_p^{l+1}} * \delta(Type_{N_p^{l+1}}, Type)}{\sum_{p=1}^{O} \delta(Type_{N_p^{l+1}}, Type)}$$
(10)

2. $timelapse_{sub-activity}$: Represents the temporal distribution of child nodes. For an activity, it describes the expected temporal duration of its sub-activities. $timelapse_{sub-activity}$ is also represented by a MOG of ($\theta_{type}^{timelapse}$). The parameters of $timelapse_{sub-activity}$ are similar to previous sub-attribute $mixture_{sub-activity}$.

³⁶⁹ 5.2.3 Recognition phase of the model

For a new unseen video dataset, we aim at recognising activities in an unsupervised way. The task is achieved by measuring the similarity between reference activity models that are learned for each type of discovered activity using unlabelled training videos and a test activity model that is obtained from the discovered activities of the new video.

375

First, a new sequence of Perceptual Feature Chunks are computed for the 376 new video. Second, using three levels of topology learned from training 377 videos, we create new *Primitive Events*. Thereby, $Transition_{PE}$ of new 378 *Primitive Events* are matched with the $Transition_{PE}$ of *Primitive Events* 379 used in training. Third, the activity discovery process is performed with 380 the new *Primitive Events* and a new sequence of discovered activities are 381 computed. Fourth, for each type of discovered activity of the new video, an 382 activity model is built as explained in Section 5.2.2. Finally, we compute a 383

score between the new model and learned models and classify the activity by
assigning the label of the best match.

386

To compute a similarity score between two activity models, we define a 387 metric in a recursive manner. At each level of the model, we calculate a 388 similarity score by computing the Euclidean distance between attributes and 389 sub-attributes of the nodes of two models at that level and append the simi-390 larity score obtained from the finer level. Since the range of attributes vary, 391 we have normalised the distances. This recursive procedure give us the oppor-392 tunity to have a similarity score at the root node that measure the similarity 393 of the models at all levels. 394

³⁹⁵ 6 Experimental results

We have tested the proposed framework on three datasets. Each video in the dataset contains one person and is recorded using a monocular video camera with 640×480 pixels of resolution. The size of the person is about 50×150 pixels. The three datasets are as follows:

400

⁴⁰¹ a) HOMECARE dataset: It consists of a set of 7 videos associated to seven ⁴⁰² people performing everyday activities in an apartment (activities are listed ⁴⁰³ in Table 1-(a)). The apartment, which has a size of $42m^2$, is an experimen-⁴⁰⁴ tal laboratory set up under the national project Gerhome. Each video is ⁴⁰⁵ of 4-hour length. An overview of the scene and a sample of activities are ⁴⁰⁶ presented in Figure 2-(a) and Figure 6, respectively.

407

⁴⁰⁸ b) HOSPITAL dataset: It includes a set of 4 videos associated to 4 pa-⁴⁰⁹ tients and recorded in a hospital room, which has a size of $32m^2$, while the ⁴¹⁰ patients are visiting their doctors. The patients perform some guided activi-⁴¹¹ ties from a medical protocol. Figure 8-(e) shows the overview of the hospital ⁴¹² room and Figure 7 describes the set of activities that we aim to recognise. ⁴¹³ Each video lasts 1 hour.

414

c) CHU dataset: It consists of a set of 30 videos associated to 30 patients
in the same room of HOSPITAL dataset. This dataset is more challenging
than HOSPITAL dataset, since the person performed a non-guided activities
of daily livings. The activities of interest are given in Figure 8-(a-d).

419

The classification results for HOMECARE and HOSPITAL datasets are 420 based on leave-one-out cross validation. The evaluation is performed by 421 learning the scene (Section 4.1.2) and activity (Section 5.2.2) models from the 422 training videos and by recognising activities in a test video. In the HOME-423 CARE dataset, the scene and activity models are learned after processing 424 6 videos. The remaining video from the HOMECARE dataset is used for 425 recognition procedure. First, activities are discovered in the remaining video 426 using the set of extracted *Primitive Events* associated to the person and 427 the scene model learned from 6 videos. Then, for each discovered activity, 428 an activity model is created and compared with the activity model learned 429 from training videos (Section 5.2.3). Similarly, in the HOSPITAL dataset the 430 scene and activity models are learned using 3 videos and one video is selected 431 to recognise activities. For the CHU dataset, we have randomly selected 10 432 videos for learning the scene and activity models. The remaining videos are 433 used to recognise activities. 434

To evaluate the framework, we have used True Positive (TP), False Positive (FP), False Negative (FN) and calculated *Sensitivity* and *Precision* as follows:

$$Sensitivity = \frac{TP}{TP + FN} \tag{11}$$

$$Precision = \frac{TP}{TP + FP} \tag{12}$$

439

438

An example of learned scene model for the HOMECARE dataset is repre-440 sented in Figure 2. The performance of our framework for HOMECARE, 441 HOSPITAL and CHU datasets are displayed in Table 1-(a), Table 1-(b) and 442 Table 1-(c), respectively. The recognition results of the proposed framework 443 are obtained by comparing with manually annotated ground truths. It can 444 be seen from Table 1 that the proposed method proved to be very reliable 445 for activities between two areas (e.g. "armchair" to "table" in Table 1-(a), 446 "exercise 1" in Table 1-(b) and "office desk" to "drugs desk" in Table 1-(c)). 447 The proposed method is also good at recognising activities occurring in one 448 area (e.g. "reading in the armchair" in Table 1-(a), "preparing coffee" in 449 Table 1-(b) and "preparing drugs" in Table 1-(c)). Thanks to the proposed 450 hierarchical model of activities (section 5.2), we are able to recognise differ-451 ent activities performed within a particular area. For example, the Table 452 1-(a) shows that the system has detected two different activities (standing 453 and reading) when the person is in the armchair area $(2^{nd} \text{ area for } k = 5 \text{ in})$ 454 Figure 2-(b)). The discovery and distinction between two different activities 455

occurring in the same area are possible thanks to the use of the local dynamics (section 4.2.2). This can also be seen in Table 1-(b) where the two
different exercises (Up/down and Balance) occurring in the same area are
not confused.

460

The reason of failure in detecting an activity (i.e. False Negative) is the 461 failure in motion detection. The process of trajectory extraction described in 462 Section 4.1 sometimes fails to track people. Because of the inadequate tra-463 jectory information, we have many FNs in CHU dataset. For HOMECARE 464 and HOSPITAL dataset, the false detection of an activity (i.e False Positive) 465 usually happens when the person stops an activity without changing his/her 466 place (e.g. the person stays still for a while at the end of eating activity). 467 Recognizing non-guided ADL is more challenging. In CHU dataset, we have 468 high FP rates because some of the learned zones are very close to each other. 469 For instance, for the actions of "preparing tea" and "talking on the phone", 470 we obtain a high rate of FP, because the zones where the actions occur in 471 are very close to each other. Therefore, these actions are misclassified. 472

473

474 Considering the results in Table 1, it can be seen that the framework achieves

⁴⁷⁵ a high rate of True Positive and a low rate of False Negative. In total, ma⁴⁷⁶ jority of the performed activities are recognised by the framework.

477

The concept of primitive events together with hierarchical activity models 478 also enables us to handle the problem of occlusion. In the case of occlusion, 479 as long as some motion is detected on the visible body parts we could be able 480 to create primitive events and, then, activity models. In severe cases, our 481 framework may miss some instances of primitive events. In fact, occlusion 482 is one of the reasons that causes FNs in Table 1. However, since we statis-483 tically learn activity models, it is still possible to build the model from the 484 discovered activities (not occluded) and perform recognition. 485

486

We have also analysed the effect of the number of clusters in topology learning phase (k parameter in Section 4.1.2). We have tested the performance of the proposed method by selecting different number of clusters. Table 2 shows the average sensitivity and precision values obtained by selecting the number of clusters as 5,10,15; 7,10,15 and 7,11,16 in CHU dataset. It can be seen that the number of clusters does not significantly affect the recognition performance of the framework.

In Table 3, we have compared the proposed framework with our previous 495 work described in [28] and a rule-based method proposed in [35] where the 496 activities are manually modelled by setting rules and constraints. In [35], 497 they cannot differentiate finer activities inside an area (e.g., "sitting at the 498 table" and "eating") and recognition performance for some activities are not 499 presented. Thus, for the method in [35], we have given only the results they 500 have presented and the accumulated recognition rate for merged activities. 501 The bold values in the table show the best result for each activity class. It 502 can be seen that for all activity classes the proposed method gives a better 503 rate of sensitivity and precision compared to the method in [35]. Unlike in 504 [35], it can be seen that the HAM is capable of differentiating finer activities. 505 Compared to the method in [28], the proposed HAM enables us to enhance 506 the recognition results. In two activities ("eating" and "preparing meal") we 507 achieve better sensitivity and precision rates and in two activities ("inside 508 bathroom" and "from armchair to table") we achieve better precision rates. 509

510 7 Conclusion

In this paper, we have proposed a complete unsupervised framework for dis-511 covering, modelling and recognising activities of daily living using a fixed 512 camera in an unstructured scene. This framework includes all steps from 513 the low-level processing to the semantic interpretation of the motion in the 514 scene. Global and local human features are extracted from the video and 515 used to learn meaningful areas (topologies) of the scene in an unsupervised 516 way. Combining global and local features with topologies enables us to build 517 primitive events in the video at different levels of resolution. Following these 518 steps, we have proposed a new model for representing activities: Hierarchical 519 Activity Model which benefits from the multi-resolution structure in primi-520 tive events. 521

522

The contributions of the framework are twofold: primitive events and hierarchical activity models. To bridge the semantic gap we have proposed an intermediate layer of primitive events which are used to link semantics with perceptual information. Thanks to this intermediate layer, the proposed method overcomes the problem of manually describing the target activities. The hierarchical activity model give us the opportunity to categorize complex activities using increasing granularity levels of the spatio-temporal structure
 of basic activities.

531

This framework has been successfully tested for recognising ADL by exper-532 imenting in an apartment and in a hospital room. Although there are some 533 missed activities because of failure in detecting finer motion, the experimental 534 results show that the framework is a successful system that can automati-535 cally discover, learn and recognise ADL. In addition, it can be observed that 536 the framework can be used in medical applications in order to monitor older 537 persons suffering from Alzheimer or dementia. The statistical information in 538 HAM provides an important data to learn the normal behaviour models and 539 life pattern of people. Hence, the change in behaviour models can be easily 540 detected and used to evaluate the status of people. We believe that by using 541 motion descriptors such as HoG and HoF [21] we can capture finer motion 542 in the video and obtain better performance. 543

544

The framework can also be used in many other fields such as video surveillance of metros and airports. Our future work is going to be the extension of our framework to detect abnormal activities in such applications. In addition, we are going to test our framework in online-learning mode by updating
(or creating) the zones and activity models in time with new trajectory information.

551 References

- [1] G. Acampora, P. Foggia, A. Saggese, and M. Vento. Combining neural networks and fuzzy systems for human behavior understanding. In *IEEE Ninth International Conference on Advanced Video and Signal-Based Surveillance (AVSS)*, pages 88–93, 2012.
- ⁵⁵⁶ [2] JK Aggarwal and Michael S Ryoo. Human activity analysis: A review.
 ⁵⁵⁷ ACM Computing Surveys (CSUR), 43(3):16, 2011.
- [3] AJ Bharucha, C Atkeson, D Chen, et al. Caremedia: Automated video
 and sensor analysis for geriatric care. In Annual Meeting of the American
 Association for Geriatric Psychiatry, 2006.
- [4] Aaron F. Bobick and Andrew D. Wilson. A state-based approach to
 the representation and recognition of gesture. *IEEE Transactions on Pattern Analysis and Machine Intelligence*, 19(12):1325–1337, 1997.
- [5] Jean-Yves Bouguet. Pyramidal implementation of the affine lucas
 kanade feature tracker description of the algorithm. *Intel Corporation*,
 2001.

35

- [6] Simone Calderara, Rita Cucchiara, and Andrea Prati. Detection of abnormal behaviors using a mixture of von mises distributions. In *IEEE Conference on Advanced Video and Signal Based Surveillance (AVSS)*,
 pages 141–146. IEEE, 2007.
- [7] Yuanyuan Cao, Linmi Tao, and Guangyou Xu. An event-driven context
 model in elderly health monitoring. In Symposia and Workshops on
 Ubiquitous, Autonomic and Trusted Computing, UIC-ATC '09., pages
 120–124, July 2009.
- [8] Pedro Chahuara, Anthony Fleury, Franois Portet, and Michel Vacher.
 Using markov logic network for on-line activity recognition from nonvisual home automation sensors. In *Ambient Intelligence*, volume 7683
 of *Lecture Notes in Computer Science*, pages 177–192. Springer Berlin
 Heidelberg, 2012.
- [9] T.V. Duong, H.H. Bui, D.Q. Phung, and S. Venkatesh. Activity recognition and abnormality detection with the switching hidden semi-markov
 model. In *IEEE Computer Society Conference on Computer Vision and*
- Pattern Recognition (CVPR), volume 1, pages 838–845 vol. 1, 2005.

- [10] Alireza Fathi, Jessica K Hodgins, and James M Rehg. Social interactions: A first-person perspective. In *IEEE Conference on Computer Vision and Pattern Recognition (CVPR)*, pages 1226–1233. IEEE, 2012.
- [11] Alireza Fathi, Yin Li, and James M. Rehg. Learning to recognize daily
 actions using gaze. In *Proceedings of the 12th European Conference on Computer Vision Volume Part I*, ECCV'12, pages 314–327, Berlin,
 Heidelberg, 2012. Springer-Verlag.
- [12] Anthony Fleury, Michel Vacher, and Norbert Noury. Svm-based multi modal classification of activities of daily living in health smart homes:
 sensors, algorithms, and first experimental results. *IEEE Transactions on Information Technology in Biomedicine*, 14(2):274–283, 2010.
- [13] David A. Forsyth, Okan Arikan, Leslie Ikemoto, James O'Brien, and
 Deva Ramanan. Computational studies of human motion: part 1, tracking and motion synthesis. *Found. Trends. Comput. Graph. Vis.*, 1(23):77-254, 2005.
- [14] Qingbin Gao and Shiliang Sun. Trajectory-based human activity recog nition with hierarchical dirichlet process hidden markov models. In *IEEE*

- China Summit International Conference on Signal and Information Pro cessing (ChinaSIP), pages 456–460, July 2013.
- [15] Shaogang Gong and Tao Xiang. Recognition of group activities using
 dynamic probabilistic networks. In *Computer Vision, 2003. Proceedings. Ninth IEEE International Conference on*, pages 742–749. IEEE, 2003.
- [16] Somboon Hongeng, Ram Nevatia, and Francois Bremond. Video-based
 event recognition: activity representation and probabilistic recognition
 methods. *Computer Vision and Image Understanding*, 96(2):129–162,
 2004.
- [17] Weiming Hu, Xuejuan Xiao, Zhouyu Fu, Dan Xie, Tieniu Tan, and
 Steve Maybank. A system for learning statistical motion patterns. *IEEE Transactions on Pattern Analysis and Machine Intelligence*, 28(9):1450–
 1464, 2006.
- [18] Gowun Jeong and H.S. Yang. Context-aware activity recognition by
 markov logic networks of trained weights. In 16th International Con-*ference on Virtual Systems and Multimedia (VSMM), 2010*, pages 5–12,
 Oct 2010.

618	[19] Tim L.M. Kasteren, Gwenn Englebienne, and Ben J.A. Krose. Hier-
619	archical activity recognition using automatically clustered actions. In
620	Ambient Intelligence, volume 7040 of Lecture Notes in Computer Sci
621	ence, pages 82–91. Springer Berlin Heidelberg, 2011.

- [20] Ivan Laptev and Tony Lindeberg. Space-time interest points. In Pro-*ceedings of Ninth IEEE International Conference on Computer Vision*(ICCV), pages 432–439. IEEE, 2003.
- [21] Ivan Laptev, Marcin Marszalek, Cordelia Schmid, and Benjamin Rozenfeld. Learning realistic human actions from movies. In *IEEE Conference on Computer Vision and Pattern Recognition (CVPR)*, pages 1–8. IEEE,
 2008.
- [22] James MacQueen et al. Some methods for classification and analysis of
 multivariate observations. In *Proceedings of the fifth Berkeley symposium on mathematical statistics and probability*, volume 1, page 14. California,
 USA, 1967.
- ⁶³³ [23] Gérard Medioni, Isaac Cohen, François Brémond, Somboon Hongeng,
 ⁶³⁴ and Ramakant Nevatia. Event detection and analysis from video

streams. IEEE Transactions on Pattern Analysis and Machine Intelligence, 23(8):873–889, 2001.

- [24] B.T. Morris and M.M. Trivedi. Trajectory learning for activity under standing: Unsupervised, multilevel, and long-term adaptive approach.
 Pattern Analysis and Machine Intelligence, IEEE Transactions on,
 33(11):2287–2301, Nov 2011.
- [25] Matthai Philipose, Kenneth P Fishkin, Mike Perkowitz, Donald J Patterson, Dieter Fox, Henry Kautz, and Dirk Hahnel. Inferring activities
 from interactions with objects. *Pervasive Computing, IEEE*, 3(4):50–57,
 2004.
- [26] Hamed Pirsiavash and Deva Ramanan. Detecting activities of daily
 living in first-person camera views. In *IEEE Conference on Computer Vision and Pattern Recognition (CVPR)*, pages 2847–2854. IEEE, 2012.
- ⁶⁴⁸ [27] Fatih Porikli. Learning object trajectory patterns by spectral clustering.
- ⁶⁴⁹ In *IEEE International Conference on Multimedia and Expo (ICME'04)*,
- ⁶⁵⁰ volume 2, pages 1171–1174. IEEE, 2004.
- ⁶⁵¹ [28] Guido Pusiol, Francois Bremond, and Monique Thonnat. Unsupervised
- discovery, modeling, and analysis of long term activities. In *Computer*

- Vision Systems, volume 6962 of Lecture Notes in Computer Science,
 pages 101–111. Springer Berlin Heidelberg, 2011.
- [29] Christian Schuldt, Ivan Laptev, and Barbara Caputo. Recognizing human actions: a local svm approach. In *Proceedings of the 17th International Conference on Pattern Recognition (ICPR)*, volume 3, pages
 32–36. IEEE, 2004.
- [30] Jianbo Shi and Carlo Tomasi. Good features to track. In *IEEE Com- puter Society Conference on Computer Vision and Pattern Recognition* (CVPR'94)., pages 593–600. IEEE, 1994.
- [31] Arnold W. M. Smeulders, Marcel Worring, Simone Santini, Amarnath
 Gupta, and Ramesh Jain. Content-based image retrieval at the end of
 the early years. *IEEE Transactions on Pattern Analysis and Machine Intelligence*, 22(12):1349–1380, 2000.
- [32] Ekaterina H. Spriggs, Fernando De La Torre, and Martial Hebert. Temporal segmentation and activity classification from first-person sensing.
 In *IEEE Computer Society Conference on Computer Vision and Pattern Recognition Workshops (CVPR Workshops)*, pages 17–24. IEEE, 2009.

- [33] Raghav Subbarao and Peter Meer. Nonlinear mean shift over riemannian
 manifolds. International Journal of Computer Vision, 84(1):1–20, 2009.
- ⁶⁷² [34] A. Subramanya, A. Raj, J. Bilmes, and D. Fox. Hierarchical models
 ⁶⁷³ for activity recognition. In *IEEE 8th Workshop on Multimedia Signal*⁶⁷⁴ *Processing*, pages 233–237, 2006.
- ⁶⁷⁵ [35] Nadia Zouba, Francois Bremond, and Monique Thonnat. An activity
- ⁶⁷⁶ monitoring system for real elderly at home: Validation study. In *Seventh*
- IEEE International Conference on Advanced Video and Signal Based
- 678 Surveillance (AVSS), pages 278–285. IEEE, 2010.

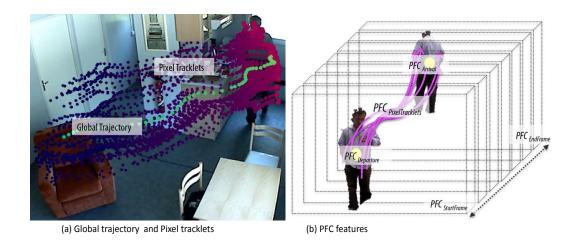


Figure 1: Global trajectories (green) and Pixel Tracklets (purple to pink) to construct Perceptual Feature Chunks.



(a) HOMECARE

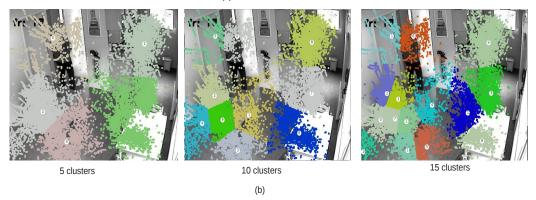


Figure 2: (a) The empty scene for HOMECARE. (b) Example of the scene model with l = 1, 2 and 3 obtained by k-means clustering (k = 5, 10 and 15) for HOMECARE dataset described in section 6.

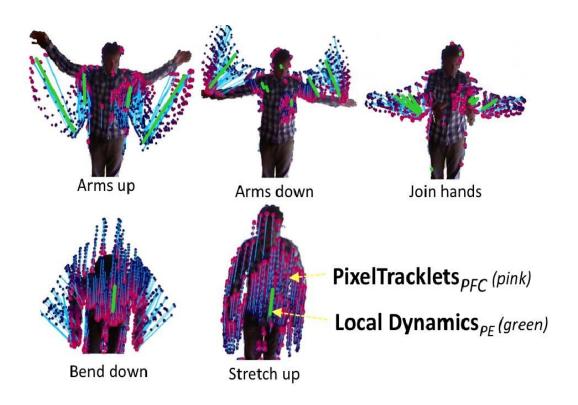


Figure 3: Example of the abstraction of $PixelTracklets_{PFC}$ (pink) into $LocalDynamics_{PE}$ (green). Each, $LocalDynamics_{PE}$ is displayed as a strait line corresponding to the start and end points of an abstracted tracklet (blue line).

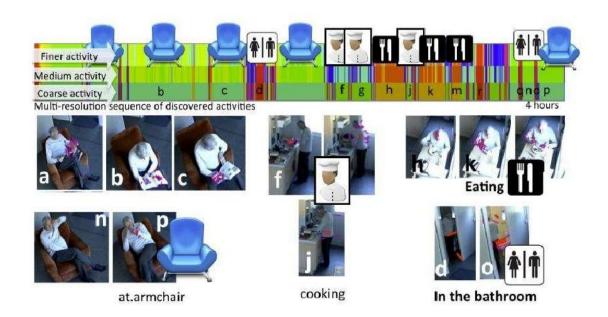


Figure 4: Example of discovered activities (coloured segments) for 4 hours video of one person performing everyday activities. 5 actions in the armchair (a, b, c, n and p), 3 cooking (f, g and j) and eating (h, k and m) actions and 2 actions in the bathroom (d and o) are discovered.

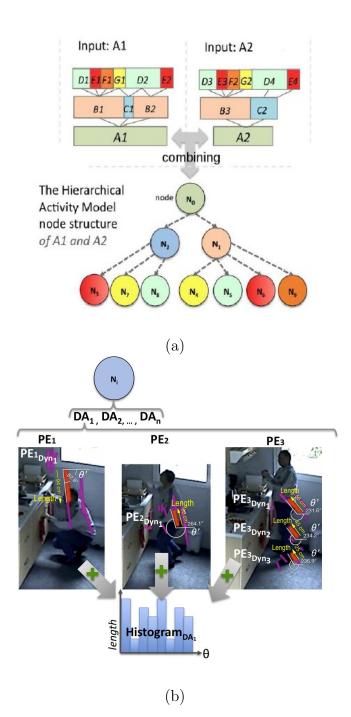


Figure 5: (a) Hierarchical Activity Model (HAM) constructed from all DA_s^l (i.e. $\{A_i\}_{1 \le i \le 2}$ for level $1_{47}\{B_i\}_{1 \le i \le 3}$ and $\{C_i\}_{1 \le i \le 2}$ for level 2 and $\{D_i\}_{1 \le i \le 4}$, $\{E_i\}_{1 \le i \le 4}$, $\{F_i\}_{1 \le i \le 2}$ and $\{G_i\}_{1 \le i \le 2}$ for level 3 (b) *Histogram of Local Dynamics* attribute computed from the set of discovered activities.



Figure 6: Everyday activities in HOMECARE dataset: (a) In the bathroom,(b) Eating, (c) Preparing meal, (d) Reading in the armchair, (e) Sitting at eating place, (f) Standing at armchair.



Figure 7: Guided activities in HOSPITAL dataset (a) Balance: Standing on one foot at at time, (b) Up/Down: Standing and sitting down in a continuous way, (c) Reading at the table, (d) At the computer, (e) Preparing coffee, (f) Exercise1/Exercise2: moving from the chair to a marked position and coming back.




Figure 8: Non-guided activities in CHU dataset: (a) Preparing drugs, (b) Talking on the phone, (c) Preparing tea, (d) Paying bill. (e) Overview of the hospital room in HOSPITAL and CHU datasets.

CHU dataset	<u>s.</u>					
		TP	FP	FN	Sensitivity (%)	Precision (%)
	Eating		1	0	100	96.87
	Reading in the armchair	24	5	0	100	82.75
	Preparing meal	54	2	1	98.18	96.42
	Standing at armchair Sitting at eating place Inside the bathroom		2	0	100	84.61
			0	1	88.89	100
			2	0	100	87.5
From armchair to table From armchair to kitcher		32	2	0	100	94.11
		15	1	0	100	93.75
	(a)					

Table 1: Recognition results for (a) HOMECARE, (b) HOSPITAL and (c)

			(a)		
	ΤP	FP	FN	Sensitivity (%)	Precision (%)
Balance	3	0	0	100	100
Up/Down	3	0	0	100	100
Reading at the table	10	1	1	90.91	90.91
Preparing coffee	7	1	0	100	87.5
At the computer	6	1	0	100	85.71
Exercise 1	3	0	0	100	100
Exercise 2	3	0	0	100	100

(b)

	TP	FP	FN	Sensitivity (%)	Precision (%)
Preparing drugs	21	9	1	95.45	70
Talking on the phone	37	12	4	90.24	75.51
Preparing tea	53	11	10	84.12	82.81
Paying bill	40	8	9	81.63	83.33
From office desk to drugs desk	4	1	0	100	80
From drugs desk to tea desk	7	1	1	87.5	87.5

(c)

clusters for CHU dataset.							
	Clusters	Average sensitivity $(\%)$	Average precision (%)				
	5,10,15	87.74	77.56				
	7,10,15	84.06	75.99				
	7,11,16	80.43	78.37				

Table 2: Average sensitivity and average precision for three different level of

Table 3: Comparison of recognition rates between the approach in [35], in [28] (...

and the proposed met	nod (specified as "HAM") for HOMECARE dataset.
and the proposed men	iou (specifieu as TIAM)	101 HOMEOAILE dataset.

	[35]		[28	3]	HAM	
	Sensitivity (%)	Precision (%)	Sensitivity (%)	Precision (%)	Sensitivity (%)	Precision (%)
Eating	70.00	81.81	81	76	100	96
Sitting at eating place	78.26		88.88	100	88.88	100
Reading in armchair	85.96	80.32	100	85.71	100	82.75
Preparing meal	80	57.14	88	85	98.18	96.42
Standing at arm chair	-	-	100	84.61	100	84.61
Inside the bathroom	-	-	100	77.78	100	87.5
From armchair to table	-	-	100	88.89	100	94.11
From armchair to kitchen	-	-	100	93.75	100	93.75