

Structured RLC codes: an update

Vincent Roca, Kazuhisa Matsuzono

▶ To cite this version:

Vincent Roca, Kazuhisa Matsuzono. Structured RLC codes: an update. IETF89 - NWCRG meeting, Mar 2014, London, United Kingdom. hal-00955772

HAL Id: hal-00955772 https://inria.hal.science/hal-00955772v1

Submitted on 5 Mar 2014

HAL is a multi-disciplinary open access archive for the deposit and dissemination of scientific research documents, whether they are published or not. The documents may come from teaching and research institutions in France or abroad, or from public or private research centers. L'archive ouverte pluridisciplinaire **HAL**, est destinée au dépôt et à la diffusion de documents scientifiques de niveau recherche, publiés ou non, émanant des établissements d'enseignement et de recherche français ou étrangers, des laboratoires publics ou privés.

Structured RLC codes: an update

Vincent Roca (Inria, France) Kazuhisa Matsuzono (NICT, Japan) *

IETF89, NWCRG meeting March 6th, 2014, London

(A part of the work done while visiting Inria as post-doctorate)





Note well

- we, authors, didn't try to patent any of the material included in this presentation
- we, authors, are not reasonably aware of patents on the subject that may be applied for by our employer
- if you believe some aspects may infringe IPR you are aware of, then fill in an IPR disclosure and please, let us know
 http://irtf.org/ipr

Our proposal and some results in block mode... A reminder

For details, see:

http://www.ietf.org/proceedings/88/slides/slides-88-nwcrg-2.pdf





Goals (from IETF88)

design codes that

Ocan be used indifferently as sliding/elastic/block codes

Ocan be used with encoding window/block sizes in 1-10,000s symbols range

Okeep high enc./decoding speeds and erasure recovery performance in all cases

Ocan be used as **small-rate** codes

Oit's not necessarily required, but it simplifies many things

ofocus only on use-cases that need end-to-end coding
Oe.g. for FLUTE/ALC, FECFRAME, or Tetrys

Oenable compact and robust signaling (essential!)
 Ovectors can help for tiny k values but it's unfeasible above
 Ouse a known function + key (e.g. PRNG + seed)

Two key ideas

 idea 1: mix binary and non binary coefficients
 most equations are sparse and coefficients binary
 a limited number of columns are dense and use nonbinary coefficients on GF(2⁸)

idea 2: add a structure

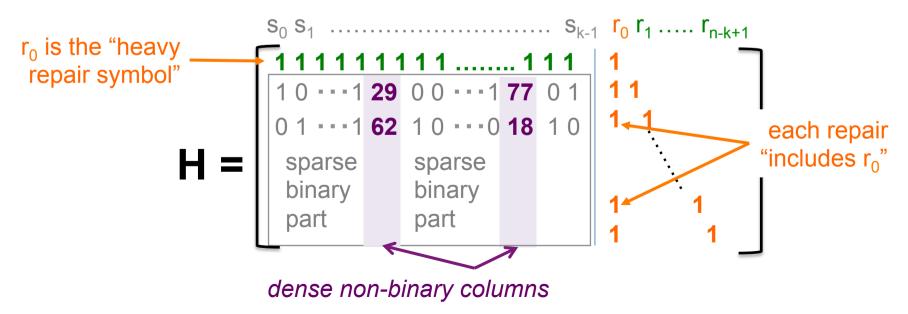
Oadd a single dense row (e.g. XOR sum of all source symbols) and make all repair symbols depend on it

Let's put ideas 1 and 2 together

• 3 key parameters

- Ok block or encoding window size
- **OD_bin** controls the density of the sparse sub-matrices
- **OD_nonbin** controls number of dense non-binary columns
 - {D_nonbin, D_bin} depend on k and a target maximum average overhead

example: in block mode

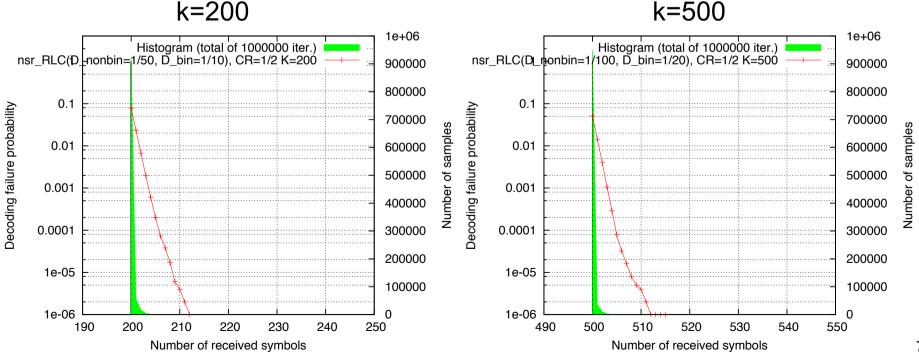


It works well as a block AL-FEC code

• it works well on average...

Oparameters are chosen so that the average overhead is always below, say 10⁻³ (meaning k*10⁻³ add. symbols needed)

and when looking at decoding failure proba. curves
 Ono visible error floor at 10⁻⁵ failure probability ©



What about sliding window mode?

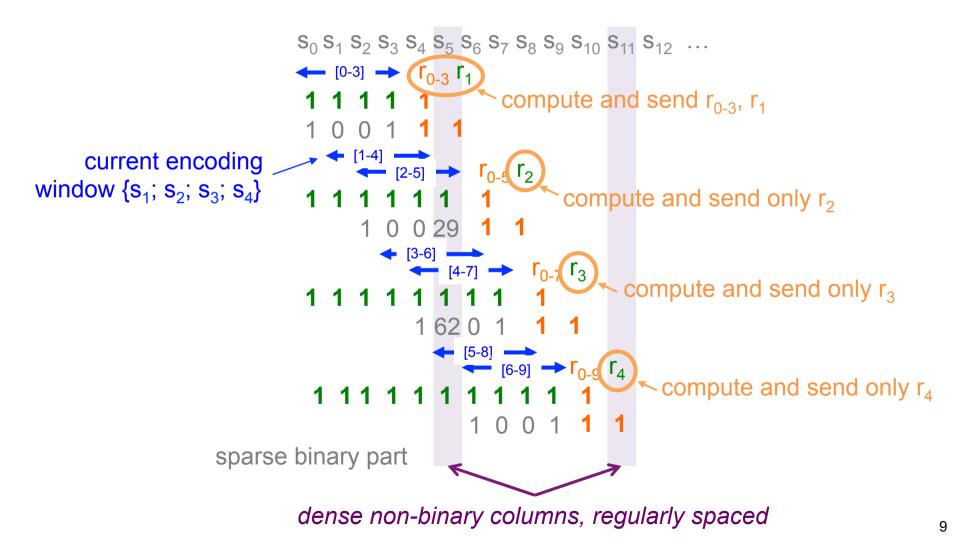




Structured RLC in sliding window mode

with a fixed length (k) sliding window

Oexample: k=4, CR=2/3 \Rightarrow send one repair after 2 src symbols



Struct. RLC in sliding window mode (cont')

about the previous example

- Oat session start, we wait k symbols to be available, and then compute and send a few repair symbols to match the target code rate
- Oafterwards we mix source and repair symbols in a periodic way
- Oeach repair that is not a heavy symbol "accumulates" the current heavy repair symbol
 Oi.e. the XOR sum from s₀ to the highest known symbol
 Othe current sum repair symbol is sent from time to time
- Othe D_{nonbin}/D_{bin} are set according to the fixed k value and desired average overhead, using pre-calculated tables

A few experiments

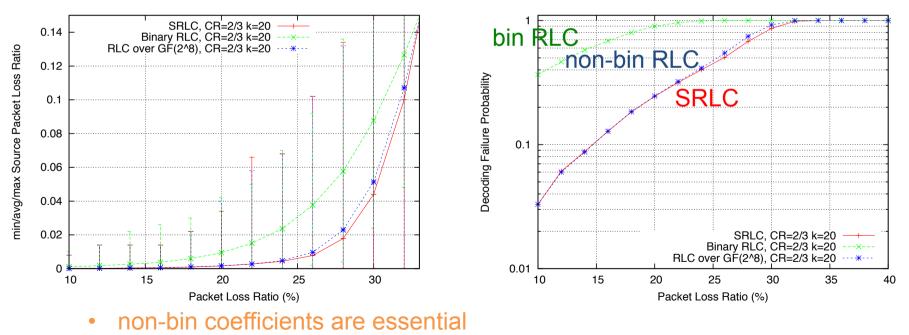
test conditions (small k=20)

Othe encoding window (size k = 20) slides over a flow of 25*k = 500 source symbols

OCR = 2/3, send 1 repair after 2 source symbols

Oplot Pr_{fail}(plr) post-repair curves for the whole transmission

does not catch the number of non recovered source symbols



• the heavy repair symbol improves performance WRT. RLC over GF(2⁸)

A few experiments... (cont')

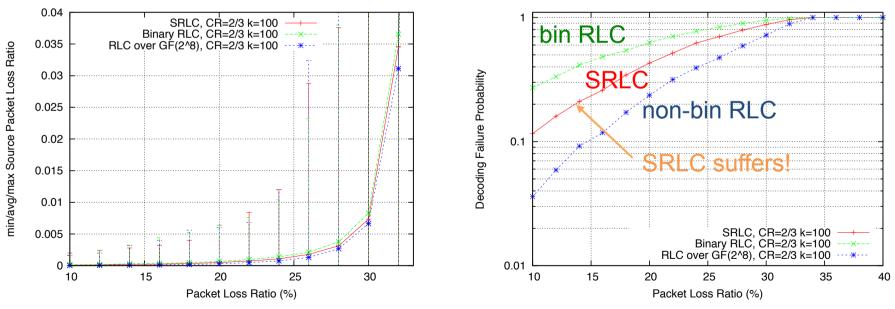
test conditions (medium k=100)

Othe encoding window (size k = 100) slides over a flow of 25*k = 2500 source symbols

OCR = 2/3, send 1 repair after 2 source symbols

Oplot Pr_{fail}(plr) post-repair curves for the whole transmission

· does not catch the number of non recovered source symbols

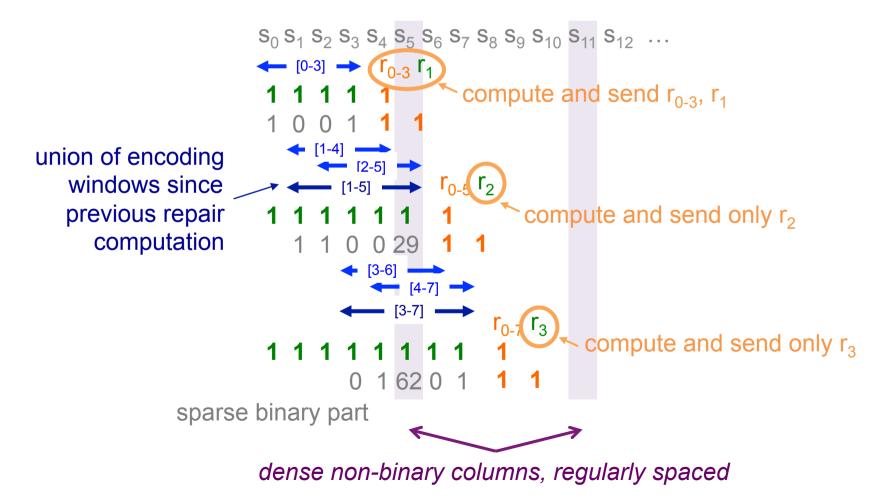


 we reused D_bin/D_nonbin values computed for the block mode, which is perhaps not appropriate here...

An improvement (under progress)

 consider the union of encoding windows when computing new repair symbols...

Owill make a difference with small k and high CR values



Conclusions





Conclusions

our proposal tries to take the best of RLC

- fill in the gap between sliding/elastic window codes and block codes
- Ouse the right technique (bin vs. non-bin coefficients) at the right time, in the right way
 - find balance between erasure recovery perf. and complexity
- a lot remains to be done yet...
 - Ohow fast is it?
 - e.g., compared to our optimized LDPC-Staircase/RS codecs
 how does it scale with k?
 - e.g., compared to our optimized LDPC-Staircase codec

Odefine **signaling** aspects

· it's a critical practical topic

Thank you!



