

An unfitted Nitsche method for incompressible fluid-structure interaction using overlapping meshes

Erik Burman, Miguel Angel Fernández

▶ To cite this version:

Erik Burman, Miguel Angel Fernández. An unfitted Nitsche method for incompressible fluid-structure interaction using overlapping meshes. Computer Methods in Applied Mechanics and Engineering, 2014, 279, pp.497-514. 10.1016/j.cma.2014.07.007. hal-00918272v3

HAL Id: hal-00918272 https://inria.hal.science/hal-00918272v3

Submitted on 28 Apr 2014

HAL is a multi-disciplinary open access archive for the deposit and dissemination of scientific research documents, whether they are published or not. The documents may come from teaching and research institutions in France or abroad, or from public or private research centers. L'archive ouverte pluridisciplinaire **HAL**, est destinée au dépôt et à la diffusion de documents scientifiques de niveau recherche, publiés ou non, émanant des établissements d'enseignement et de recherche français ou étrangers, des laboratoires publics ou privés.



An unfitted Nitsche method for incompressible fluid-structure interaction using overlapping meshes

Erik Burman, Miguel A. Fernández

RESEARCH REPORT

N° 8424

December 2013

Project-Team Reo



An unfitted Nitsche method for incompressible fluid-structure interaction using overlapping meshes

Erik Burman*, Miguel A. Fernández †‡

Project-Team Reo

Research Report $% 10^{12}$ n
e8424— December 2013 — 25 pages

Abstract: We consider the extension of the Nitsche method to the case of fluid-structure interaction problems on unfitted meshes. We give a stability analysis for the space semi-discretized problem and show how this estimate may be used to derive optimal error estimates for smooth solutions, irrespectively of the mesh/interface intersection. We also discuss different strategies for the time discretization, using either fully implicit or explicit coupling (loosely coupled) schemes. Some numerical examples illustrate the theoretical discussion.

Key-words: fluid-structure interaction, incompressible fluid, unfitted meshes, fictitious domain method, Nitsche method, coupling schemes.

RESEARCH CENTRE PARIS - ROCQUENCOURT

Domaine de Voluceau, - Rocquencourt B.P. 105 - 78153 Le Chesnay Cedex

We would like to thank the reviewers of this paper for their careful read- ing of the manuscript and their constructive remarks. The first author received funding for this research from EPSRC (award number EP/J002313/1). The second author was financially supported by the French National Research Agency (ANR) through the EXIFSI project (ANR-12-JS01-0004).

 $^{^{}st}$ Department of Mathematics, University College London, London, UK–WC1E 6BT, United Kingdom

 $^{^\}dagger$ Inria, REO project-team, Rocquencourt - B.P. 105, F–78153 Le Chesnay cedex, France

[‡] UPMC Université Paris VI, REO project-team, UMR 7958 LJLL, F-75005 Paris, France

Une méthode Nitsche en interaction fluide-structure avec des maillages non compatibles

Résumé : Nous considérons l'extension de la méthode Nitsche au cas des problèmes d'interaction fluide-structure aves des maillages non compatibles. Nous analysons la stabilité du problème semi-discrétisé en espace et montrons comment cette estimation peut être utilisée pour obtenir des estimations d'erreur optimales pour des solutions réguilières, indépendamment de l'intersection maillage/interface. Nous présentons également différentes stratégies de discrétisation en temps, basées dans des schémas de couplage totalement implicites ou explicites (faiblement couplés). Quelques exemples numériques illustrent la discussion théorique.

Mots-clés : interaction fluide-structure, fluide incompressible, maillages non compatibles, méthode de domaine fictif, méthode de Nitsche, schémas de couplage.

1 Introduction

The use of Nitsche's method for the coupling of multiphysics problems in comptutational mechanics has received increasing attention recently (see, e.g., [21]). Thanks to its flexibility and the mathematical soundness it has been used to design methods for several problems. Examples include XFEM of elasticity, i.e., interface problems on unfitted meshes [18, 19], and robust and accurate fictitious domain methods [9]. Nitsche's method was first applied to fluid-structure interaction problems in the framework of space-time Galerkin methods in [22] and used to design stable loosely coupled fluid-structure interaction methods in [7, 8]. The objective of this note is to apply these techniques to design a computational method for fluid-structure interaction on unfitted meshes. The use of fictitious domain or immersed boundary methods for the numerical modelisation of fluid-structure interaction problems was pioneered in the works [17, 28, 1, 11] and has recently seen a surge of interest in papers such as [25, 16, 3]. Our contribution in the present paper is to show how Nitsche's method can be used for fluid-structure computations on unfitted meshes. We consider both the case where the fluid and the solid equations are defined in domains of \mathbb{R}^d and the case where the fluid is coupled to a thin-walled solid, with the solid equations written in the (d-1)-manifold defined by the fluid-solid interface. We present a rigorous proof that optimal convergence in energy norm is obtained for smooth solutions in the space semi-discretized case. Then we discuss different strategies for the time discretization, either fully implicit or the loosely coupled schemes introduced in [7, 8].

We will study the case where the solid body is meshed and fitted to the interface. The main motivation for this is the fact that solids are generally described in Lagrangian coordinates and, hence, it is straightforward to move the mesh according to the deformation. This deformed solid mesh is then glued onto the fluid domain without respecting the mesh on the fluid side. This approach is similar to that proposed in [20] for the Poisson problem and more recently in [26] for the Stokes' equations. The heterogeneous character of the present system however leads to some difficulties compared to these works. The Nitsche method uses explicit integration of normal stress on the interface to ensure consistency. Since the stress is continuous the stress may be taken from either the solid or the fluid system. Indeed in [20], robustness is ensured by taking all the stresses on the side where the mesh is conforming. This choice is convenient in the homogeneous case, but appears not to be so appealing in the case of fluid-structure interaction. The reason for this is that there is no dissipative mechanism in the solid elastodynamic system that can absorb the perturbation induced by the boundary stresses on the solid side.

If, on the other hand, the Nitsche mortaring is taken only from the fluid side as proposed in [22], the trace inequality necessary for the analysis is no longer robust and the penalty parameter may have to be chosen very large for unfortunate cuts of the mesh, or the resulting system matrix may turn out to be close to singular. In order to nevertheless design a robust and accurate method we suggest to use a ghost penalty term in the fluid (see [5, 10] where this technique was proposed for fictitious domain methods for Stokes' problem) in order to extend the coercivity to all of the mesh domain. This is a weakly consistent stabilization term that extends the H^1 -stability of the viscous dissipation, as well as the control of the fluid pressure, to the whole fluid mesh-domain, i.e., also to parts of cut elements that are outside the physical domain. We prove that this is sufficient for the method to be stable and optimally convergent.

It should be noted that, even though it appears non-physical, a similar analysis as the one presented below may be carried out if the stresses in the Nitsche coupling terms are taken on the solid side, provided the solid equations are set in \mathbb{R}^d . This requires the use of a Gronwall's inequality and leads to the appearance of an unspecified time scale in the Nitsche penalty parameter. Furthermore this approach is not feasible when thin-walled solids are considered and is very inconvenient for nonlinear elasticity. It will therefore not be discussed further herein.

An outline of the paper is as follows. In Section 2 we present a model problem for fluidstructure interaction and the associated variational formulation. A Nitsche fictitious domain spatial discretization of the problem is proposed in Section 3. Stability and optimal convergence for smooth solutions is proven for this space semi-discretized system in Sections 3.1-3.3. Section 4 is devoted to time discretization, using either implicit or explicit coupling procedures. In Section 5 we present some numerical examples on a two-dimensional model problem. The performance of the fitted and the unfitted methods is compared. We investigate also the accuracy of the explicit coupling schemes proposed. Finally, Section 6 is dedicated to some concluding remarks.

$\mathbf{2}$ A linear model problem

We consider a low Reynolds regime and assume that the structure undergoes infinitesimal displacements. The physical domain consists of $\Omega \stackrel{\text{def}}{=} \Omega^{\text{f}} \cup \Omega^{\text{s}} \cup \Sigma \subset \mathbb{R}^d$, with d=2 or 3, Ω^{f} , Ω^{s} the fluid and solid subdomains, respectively, and $\Sigma \stackrel{\text{def}}{=} \overline{\Omega^{\text{f}}} \cap \overline{\Omega^{\text{s}}}$ the fluid-solid interface. The exterior unit-vectors normal to $\partial\Omega^{\rm f}$ and $\partial\Omega^{\rm s}$ are denoted by n and $n^{\rm s}$. We consider partitions $\partial\Omega^f = \Gamma^f \cup \Sigma$ and $\partial\Omega^s = \Gamma^s \cup \Sigma$ of the fluid and solid boundaries. The fluid is described by the Stokes equations in the polyhedral domain Ω^{f} . For the structure we consider two cases, either the elastodynamics equations in $\Omega^{s} \subset \mathbb{R}^{d}$ or the elastodynamic equations for a thin-walled structure (string, membrane or shell) posed on the (d-1)-manifold Σ . In the latter case $\overline{\Omega}^{\mathrm{s}} = \overline{\Sigma}$ and

The considered coupled problem reads as follows: find the fluid velocity $u: \Omega^f \times \mathbb{R}^+ \to \mathbb{R}^d$ and the fluid pressure $p: \Omega^f \times \mathbb{R}^+ \to \mathbb{R}$, satisfied in Ω^f , the solid displacement $d: \Omega^s \times \mathbb{R}^+ \to \mathbb{R}^d$ and the solid velocity $\dot{d}: \Omega^{s} \times \mathbb{R}^{+} \to \mathbb{R}^{d}$ such that

$$\begin{cases}
\rho^{f} \partial_{t} \boldsymbol{u} - \operatorname{div} \boldsymbol{\sigma}(\boldsymbol{u}, p) = \boldsymbol{0} & \text{in } \Omega^{f}, \\
\operatorname{div} \boldsymbol{u} = 0 & \text{in } \Omega^{f}, \\
\boldsymbol{u} = \boldsymbol{0} & \text{on } \Gamma^{f}, \\
\end{cases}$$

$$\begin{cases}
\boldsymbol{d} = \partial_{t} \boldsymbol{d} & \text{in } \Omega^{s}, \\
\rho^{s} \partial_{t} \dot{\boldsymbol{d}} - \operatorname{div} \boldsymbol{\sigma}^{s}(\boldsymbol{d}) = \boldsymbol{0} & \text{in } \Omega^{s}, \\
\boldsymbol{d} = \boldsymbol{0} & \text{on } \Gamma^{s}, \\
\end{cases}$$

$$\begin{cases}
\boldsymbol{u} = \dot{\boldsymbol{d}} & \text{on } \Sigma, \\
\boldsymbol{\sigma}(\boldsymbol{u}, p) \boldsymbol{n} = -\boldsymbol{\sigma}^{s}(\boldsymbol{d}) \boldsymbol{n}^{s} & \text{on } \Sigma.
\end{cases}$$
(3)

$$\begin{cases} \dot{\mathbf{d}} = \partial_t \mathbf{d} & \text{in } \Omega^s, \\ \rho^s \partial_t \dot{\mathbf{d}} - \mathbf{div} \boldsymbol{\sigma}^s(\mathbf{d}) = \mathbf{0} & \text{in } \Omega^s, \\ \mathbf{d} = \mathbf{0} & \text{on } \Gamma^s. \end{cases}$$
 (2)

$$\begin{cases} u = \dot{d} & \text{on } \Sigma, \\ \sigma(u, p) n = -\sigma^{s}(d) n^{s} & \text{on } \Sigma. \end{cases}$$
 (3)

Here, $\rho^{\rm f}$ and $\rho^{\rm s}$ respectively denote the fluid and solid densities. The fluid Cauchy-stress tensor is given by

$$\sigma(\boldsymbol{u}, p) \stackrel{\text{def}}{=} -p\boldsymbol{I} + 2\mu\boldsymbol{\epsilon}(\boldsymbol{u}), \quad \boldsymbol{\epsilon}(\boldsymbol{u}) \stackrel{\text{def}}{=} \frac{1}{2} \left(\boldsymbol{\nabla} \boldsymbol{u} + \boldsymbol{\nabla} \boldsymbol{u}^{\mathrm{T}} \right),$$

where μ stands for the fluid dynamic viscosity and I the identity matrix in \mathbb{R}^d . The solid stress tensor is given by

$$\sigma^{\mathrm{s}}(\boldsymbol{d}) \stackrel{\mathrm{def}}{=} 2L_1 \boldsymbol{\epsilon}(\boldsymbol{d}) + L_2(\mathrm{div}\boldsymbol{d})\boldsymbol{I},$$

where $L_1, L_2 > 0$ stand for the Lamé constants of the structure. This system of equations is complemented with the initial conditions $\mathbf{u}(0) = \mathbf{u}^0$, $\mathbf{d}(0) = \mathbf{d}^0$, $\dot{\mathbf{d}}(0) = \dot{\mathbf{d}}^0$.

In the case of the coupling with a thin-walled structure, the relations (2)-(3) are replaced by

$$\begin{cases}
\mathbf{u} = \dot{\mathbf{d}} & \text{in } \Sigma, \\
\rho^{s} \epsilon \partial_{t} \dot{\mathbf{d}} + \mathbf{L}^{e} \mathbf{d} = -\boldsymbol{\sigma}(\mathbf{u}, p) \mathbf{n} & \text{in } \Sigma, \\
\dot{\mathbf{d}} = \partial_{t} \mathbf{d} & \text{in } \Sigma, \\
\mathbf{d} = \mathbf{0} & \text{on } \Gamma^{s},
\end{cases}$$
(4)

where L^e denotes an elasticity operator defined on the (d-1)-manifold Σ and ϵ denotes the thickness of the structure. Note that $(4)_2$ simultaneously enforces the kinetic continuity and the momentum equilibrium in the solid.

Though simplified, the coupled problems (1), (2), (3) and (1), (4) feature some of the main numerical issues that appear in complex non-linear fluid-structure interaction problems involving an incompressible fluid (see, e.g., [14]). Well-posedness results for this type of linear fluid-structure interaction problems can be found in [12, 24].

In what follows, we will consider the usual Sobolev spaces $H^m(\omega)$ $(m \geq 0)$, with norm $\|\cdot\|_{m,\omega}$ and semi-norm $\|\cdot\|_{m,\omega}$. For a given part $\Gamma \subset \partial \omega$ of $\partial \omega$, the closed subspace $H^1_{\Gamma}(\omega)$, consisting of functions in $H^1(\omega)$ with zero trace on Γ , will be used. The scalar product in $L^2(\omega)$ is denoted by $(\cdot,\cdot)_{\omega}$ and its norm by $\|\cdot\|_{0,\omega}$.

For the weak formulation of the solid system (2) we introduce the space of admissible displacements $\mathbf{W} \stackrel{\text{def}}{=} [H^1_{\Gamma^{\mathrm{s}}}(\Omega^{\mathrm{s}})]^d$ and the elastic bi-linear form $a^{\mathrm{e}} : \mathbf{W} \times \mathbf{W} \to \mathbb{R}$ defined by

$$a^{\mathrm{e}}(\boldsymbol{d}, \boldsymbol{w}) \stackrel{\mathrm{def}}{=} 2L_{1}(\boldsymbol{\epsilon}(\boldsymbol{d}), \boldsymbol{\epsilon}(\boldsymbol{w}))_{\Omega^{\mathrm{s}}} + L_{2}(\mathrm{div}\boldsymbol{d}, \mathrm{div}\boldsymbol{w})_{\Omega^{\mathrm{s}}},$$

for all $\boldsymbol{d}, \boldsymbol{w} \in \boldsymbol{W}$. In the case of a thin-walled structure the elastic bilinear form is simply defined as the weak form of the differential surface operator $\boldsymbol{L}^{\mathrm{e}}$, that we assume to be symmetric, coercive and continuous on \boldsymbol{W} . An example will be given in Section 5. We define the elastic energy norm by $\|\boldsymbol{w}\|_{\mathrm{e}} \stackrel{\mathrm{def}}{=} a^{\mathrm{e}}(\boldsymbol{w}, \boldsymbol{w})^{\frac{1}{2}}$. We also introduce the fluid velocity and pressure functional spaces $\boldsymbol{V} \stackrel{\mathrm{def}}{=} [H^{1}_{\Gamma^{\mathrm{f}}}(\Omega^{\mathrm{f}})]^{d}, \ Q \stackrel{\mathrm{def}}{=} L^{2}(\Omega^{\mathrm{f}})$. Finally, the standard bi-linear forms for the Stokes problem, $a: \boldsymbol{V} \times \boldsymbol{V} \to \mathbb{R}$ and $b: Q \times \boldsymbol{V} \to \mathbb{R}$, given by

$$a(\boldsymbol{u}, \boldsymbol{v}) \stackrel{\text{def}}{=} 2\mu(\boldsymbol{\epsilon}(\boldsymbol{u}), \boldsymbol{\epsilon}(\boldsymbol{v}))_{\Omega^{\text{f}}}, \quad b(q, \boldsymbol{v}) \stackrel{\text{def}}{=} -(q, \text{div}\boldsymbol{v})_{\Omega^{\text{f}}},$$

will be used.

3 Space semi-discretization: Nitsche fictitious domain formulation

Let $\{\mathcal{T}_h^s\}_{0< h\leq 1}$ denote a family of triangulations of Ω^s . The meshes \mathcal{T}_h^s are fitted to Ω^s . Then consider a family of meshes $\{\mathcal{T}_h^f\}_{0< h\leq 1}$, where each \mathcal{T}_h^f covers the fluid region Ω^f , $\mathcal{T}_h^f \subset \Omega^f$ and is fitted to the Dirichlet boundaries Γ^f , but in general not to Σ . Instead we assume that for every simplex $K \in \mathcal{T}_h^f$ there holds $K \cap \Omega^f \neq \emptyset$ (see Figure 1). We have, in particular,

$$\overline{\Omega^{\mathbf{s}}} = \bigcup_{K \in \mathcal{T}_h^s}, \quad \overline{\Omega^{\mathbf{f}}} \subsetneq \bigcup_{K \in \mathcal{T}_h^{\mathbf{f}}}.$$

We will denote by $\Omega_{\mathcal{T}_h}^{\mathrm{f}}$ the set of \mathbb{R}^d coinciding with $\mathcal{T}_h^{\mathrm{f}}$, that is, $\overline{\Omega_{\mathcal{T}_h}^{\mathrm{f}}} \stackrel{\mathrm{def}}{=} \cup_{K \in \mathcal{T}_h^{\mathrm{f}}}$. For each triangulation \mathcal{T}_h , the subscript $h \in (0,1]$ refers to the level of refinement of the triangulation,

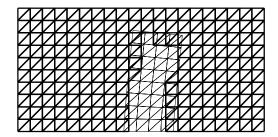


Figure 1: Example of overlapping fluid-solid meshes.

which is defined by $h \stackrel{\text{def}}{=} \max_{K \in \mathcal{T}_h} h_K$, with h_K the diameter of K. In order to simplify the presentation, we assume that the families of triangulations are quasi-uniform.

We assume that the elements in the solid mesh with faces in the solid trace mesh on Σ , may be grouped in disjoint macropatches P_i , with meas $(P_i) = \mathcal{O}(h^d)$ in the case of a thick-walled solid and meas $(P_i) = \mathcal{O}(h^{d-1})$ for a thin-walled solid. The restriction of the patch P_i to Σ will be denoted by $F_i \stackrel{\text{def}}{=} P_i \cap \Sigma$. In the case of thin-walled solids we have $P_i \equiv F_i$. Each (d-1)-dimensional macro patch F_i is assumed to contain at least one interior node and the union of the F_i is assumed to cover Σ , viz., $\bigcup_i F_i = \Sigma$.

We will use the following discrete semi-norms on function values on the interface Σ ,

$$||u||_{\pm\frac{1}{2},h,\Sigma} \stackrel{\text{def}}{=} \left(\sum_{\{K \in \mathcal{T}_h^f: K \cap \Sigma \neq \emptyset\}} \int_{K \cap \Sigma} h_K^{\mp 1} |u|^2 \right)^{\frac{1}{2}}.$$

We also note that the following trace inequality holds for all functions in $H^1(K)$, there exists $C_T > 0$ such that for the intersection of the polygonal/polyhedral surface Σ with an element K there holds

$$||u||_{0,K\cap\Sigma} \le C_{\mathrm{T}} \left(h^{-\frac{1}{2}} ||u||_{0,K} + h^{\frac{1}{2}} ||\nabla u||_{0,K} \right).$$
 (5)

For shape regular elements, the proof of this result is equivalent to that of the standard trace inequality.

In what follows, we consider the standard spaces of continuous piecewise affine functions:

$$X_{h}^{\mathrm{f}} \stackrel{\mathrm{def}}{=} \left\{ v_{h} \in C^{0}(\overline{\Omega_{\mathcal{T}_{h}}^{\mathrm{f}}}) / v_{h|K} \in \mathbb{P}_{1}(K) \quad \forall K \in \mathcal{T}_{h}^{\mathrm{f}} \right\},$$

$$X_{h}^{\mathrm{s}} \stackrel{\mathrm{def}}{=} \left\{ v_{h} \in C^{0}(\overline{\Omega^{\mathrm{s}}}) / v_{h|K} \in \mathbb{P}_{1}(K) \quad \forall K \in \mathcal{T}_{h}^{\mathrm{s}} \right\}.$$

$$(6)$$

For the approximation of the fluid velocity we will consider the space

$$V_h \stackrel{\mathrm{def}}{=} \left\{ v_h \in [X_h^{\mathrm{f}}]^d / v_h|_{\Gamma^{\mathrm{f}}} = 0 \right\}$$

and for the pressure we will use $Q_h \stackrel{\text{def}}{=} X_h^f$. Observe that for $q_h \in Q_h$ we have $q_h|_{\Omega^f} \in Q$. For the solid we set $\mathbf{W}_h \stackrel{\text{def}}{=} [X_h^s]^d \cap \mathbf{W}$.

Since our choice of velocity and pressure spaces does not satisfy the inf-sup condition, we will consider a pressure stabilization in the form of an operator $s_p: Q_h \times Q_h \to \mathbb{R}$ in the mass equation below. We assume that the pressure stabilization operator, $s_p: Q_h \times Q_h \to \mathbb{R}$, satisfies

$$c_1 \mu^{-1} h^2 |p_h|_{1,\Omega_{\mathcal{T}_h}^{\ell}}^2 \le s_p(p_h, p_h) \le c_2 \mu^{-1} h^2 |p_h|_{1,\Omega_{\mathcal{T}_h}^{\ell}}^2,$$
 (7)

Inria

with $c_1, c_2 > 0$. For instance, the classical Brezzi-Pitkäranta pressure stabilization [4] may be used on the following form

$$s_h(p_h, q_h) \stackrel{\text{def}}{=} \gamma_p \int_{\Omega_-^f} \frac{h^2}{\mu} \nabla p_h \cdot \nabla q_h, \quad \gamma_p > 0.$$
 (8)

Observe that the pressure stabilization is defined over the computational fluid domain $\Omega_{\mathcal{T}}^{\mathsf{f}}$. This feature is crucial to ensure stability for the coupling over the unfitted boundary. To counter instabilities due to the cut meshes we introduce a penalty term on the fluid velocitities as well, $g_h: \mathbf{V}_h \times \mathbf{V}_h \to \mathbb{R}$, we assume that this operator, is designed so that the following stability holds:

$$\tilde{c}_{s}\left(\mu\|\boldsymbol{\epsilon}(\boldsymbol{v}_{h})\|_{0,\Omega_{T_{h}}^{\epsilon}}^{2}+g_{h}(\boldsymbol{v}_{h},\boldsymbol{v}_{h})\right)\leq\mu\|\boldsymbol{\epsilon}(\boldsymbol{v}_{h})\|_{0,\Omega^{\epsilon}}^{2}+g_{h}(\boldsymbol{v}_{h},\boldsymbol{v}_{h})$$
(9)

for all $v_h \in V_h$ and with $\tilde{c}_s > 0$ (see [5] for examples of suitable operators and a proof). The role of g_h is to extend the coercivity from the fluid domain Ω^f to the computational domain $\Omega^f_{\mathcal{T}_h}$. This feature allows us to prove robust error estimates independent of the mesh interface intersection. Note that the velocity stabilization only is needed in the interface zone and can in principle even be localized to elements K for which $\Omega^f \cap K$ is small.

We denote the total fluid stabilization by

$$S_h((\boldsymbol{u}_h, p_h), (\boldsymbol{v}_h, q_h)) \stackrel{\text{def}}{=} s_h(p_h, q_h) + g_h(\boldsymbol{u}_h, \boldsymbol{v}_h), \tag{10}$$

with associated semi-norm $|(u_h, p_h)|_S \stackrel{\text{def}}{=} S_h((\boldsymbol{u}_h, p_h), (\boldsymbol{u}_h, p_h))^{\frac{1}{2}}$. The proposed space semi-discrete approximation of the systems given by (1)-(3) or (1)-(4) reads as follows: for t > 0, find

$$(\boldsymbol{u}_h(t), p_h(t), \dot{\boldsymbol{d}}_h(t), \boldsymbol{d}_h(t)) \in \boldsymbol{V}_h \times Q_h \times \boldsymbol{W}_h \times \boldsymbol{W}_h$$

such that $\dot{\boldsymbol{d}}_h(t) = \partial_t \boldsymbol{d}_h(t)$ and

$$\begin{cases}
\rho^{f} \left(\partial_{t} \boldsymbol{u}_{h}, \boldsymbol{v}_{h}\right)_{\Omega^{f}} + A\left((\boldsymbol{u}_{h}, p_{h}), (\boldsymbol{v}_{h}, q_{h})\right) + \rho^{s} \left(\partial_{t} \dot{\boldsymbol{d}}_{h}, \boldsymbol{w}_{h}\right)_{\Omega^{s}} + a^{e} (\boldsymbol{d}_{h}, \boldsymbol{w}_{h}) \\
- \left(\boldsymbol{\sigma}(\boldsymbol{u}_{h}, p_{h}) \boldsymbol{n}, (\boldsymbol{v}_{h} - \boldsymbol{w}_{h})\right)_{\Sigma} - \left((\boldsymbol{u}_{h} - \dot{\boldsymbol{d}}_{h}), \boldsymbol{\sigma}(\boldsymbol{v}_{h}, -q_{h}) \boldsymbol{n}\right)_{\Sigma} \\
+ \frac{\gamma \mu}{h} \left((\boldsymbol{u}_{h} - \dot{\boldsymbol{d}}_{h}), (\boldsymbol{v}_{h} - \boldsymbol{w}_{h})\right)_{\Sigma} + S_{h} \left((\boldsymbol{u}_{h}, p_{h}), (\boldsymbol{v}_{h}, q_{h})\right) = 0.
\end{cases} \tag{11}$$

for all $(\boldsymbol{v}_h, q_h, \boldsymbol{w}_h) \in \boldsymbol{V}_h \times Q_h \times \boldsymbol{W}_h$. Here, we have use the notation

$$A((\boldsymbol{u}_h, p_h), (\boldsymbol{v}_h, q_h)) \stackrel{\text{def}}{=} a(\boldsymbol{u}_h, \boldsymbol{v}_h) + b(p_h, \boldsymbol{v}_h) - b(q_h, \boldsymbol{u}_h)$$

and $\gamma > 0$ is the Nitsche penalty parameter.

Remark 1 Note that the integrals in the bilinear forms corresponding to the fluid model are evaluated over the physical domain $\Omega^{\rm f}$. This means that, in practice, numerical quadrature has to be performed over the parts of the triangles that intersect the physical fluid domain. This is a non-standard implementational problem that has been discussed in [27].

Remark 2 Note that the fluid mass-matrix may be poorly conditioned if some nodes have macroelements with very small intersection with the physical domain. The space discretization operator of the fluid system however will have a condition number that is uniform in the mesh-interface intersection (see [26] for a proof) and therefore ill-conditioning of the mass-matrix is unlikely to have any impact on the full system, except for very small time-step. This problem can be eliminated using diagonal scaling or alternatively the mass matrix can be stabilized as well using an operator similar to $g_h(\cdot,\cdot)$, to extend the L^2 -stability to the computational domain $\Omega^{\rm f}_{\mathcal{T}_h}$. This only requires a modification of the parameter of $g_h(\cdot,\cdot)$.

3.1 Stability properties of the discrete scheme.

The next Lemma states a result giving the coercivity in $\Omega_{\mathcal{T}_h}^f$ of the discretization of Stokes' system.

Lemma 1 For $\gamma > 0$ sufficiently large, there exists $c_s > 0$ such that

$$c_{s} \left(\mu \|\boldsymbol{\nabla} \boldsymbol{v}_{h}\|_{0,\Omega_{\mathcal{T}}^{f}}^{2} + \gamma \mu \|\boldsymbol{v}_{h} - \boldsymbol{w}_{h}\|_{\frac{1}{2},h,\Sigma}^{2} + |(\boldsymbol{v}_{h},q_{h})|_{S}^{2}\right)$$

$$\leq A\left((\boldsymbol{v}_{h},q_{h}),(\boldsymbol{v}_{h},q_{h})\right) - \left(\boldsymbol{\sigma}(\boldsymbol{v}_{h},q_{h})\boldsymbol{n},(\boldsymbol{v}_{h} - \boldsymbol{w}_{h})\right)_{\Sigma}$$

$$- \left(\boldsymbol{\sigma}(\boldsymbol{v}_{h},-q_{h})\boldsymbol{n},\boldsymbol{v}_{h} - \boldsymbol{w}_{h}\right)_{\Sigma} + \frac{\gamma \mu}{h}\left(\boldsymbol{v}_{h} - \boldsymbol{w}_{h},\boldsymbol{v}_{h} - \boldsymbol{w}_{h}\right)_{\Sigma} + |(\boldsymbol{v}_{h},q_{h})|_{S}^{2}$$

for all $(\boldsymbol{v}_h, q_h) \in \boldsymbol{V}_h \times Q_h$ and $\boldsymbol{w}_h \in \boldsymbol{W}_h$.

Proof. Note that

$$A((\boldsymbol{v}_h, p_h), (\boldsymbol{v}_h, p_h)) - (\boldsymbol{\sigma}(\boldsymbol{v}_h, p_h)\boldsymbol{n}, (\boldsymbol{v}_h - \boldsymbol{w}_h))_{\Sigma}$$

$$- (\boldsymbol{\sigma}(\boldsymbol{v}_h, -p_h)\boldsymbol{n}, \boldsymbol{v}_h - \boldsymbol{w}_h)_{\Sigma} + \frac{\gamma\mu}{h}(\boldsymbol{v}_h - \boldsymbol{w}_h, \boldsymbol{v}_h - \boldsymbol{w}_h)_{\Sigma} + |(\boldsymbol{v}_h, p_h)|_{S}^{2}$$

$$= 2\mu \|\boldsymbol{\epsilon}(\boldsymbol{v}_h)\|_{0,\Omega^f}^{2} - 2(\boldsymbol{\sigma}(\boldsymbol{v}_h, 0)\boldsymbol{n}, (\boldsymbol{v}_h - \boldsymbol{w}_h))_{\Sigma}$$

$$+ \gamma\mu \|\boldsymbol{v}_h - \boldsymbol{w}_h\|_{\frac{1}{2}, h, \Sigma}^{2} + |(\boldsymbol{v}_h, p_h)|_{S}^{2}.$$

We now observe that, by combining (5) with a discrete inverse inequality, there follows that

$$\left(\boldsymbol{\sigma}(\boldsymbol{v}_h,0)\boldsymbol{n},\boldsymbol{v}_h-\boldsymbol{w}_h\right)_{\Sigma} \leq 2\frac{C_{\mathrm{TI}}}{\gamma^{\frac{1}{2}}}\mu^{\frac{1}{2}}\|\boldsymbol{\epsilon}(\boldsymbol{v}_h)\|_{0,\Omega_{\mathcal{T}_h}^{\mathrm{f}}}\gamma^{\frac{1}{2}}\mu^{\frac{1}{2}}\|\boldsymbol{v}_h-\boldsymbol{w}_h\|_{\frac{1}{2},h,\Sigma},$$

with $C_{\text{TI}} > 0$. Finally, we conclude by using an arithmetic-geometric inequality with suitable weights, the stability estimate (9), Korn's inequality and taking γ sufficiently large. \Box If we take $\boldsymbol{v}_h = \boldsymbol{u}_h$, $q_h = p_h$ and $\boldsymbol{w}_h = \dot{\boldsymbol{d}}_h$ in (11) and apply the result of Lemma 1 we get the following energy inequality:

$$\frac{\mathrm{d}}{\mathrm{d}t} \left(\frac{\rho^{\mathrm{f}}}{2} \| \boldsymbol{u}_h \|_{0,\Omega^{\mathrm{f}}}^2 + \frac{\rho^{\mathrm{s}}}{2} \| \dot{\boldsymbol{d}}_h \|_{0,\Omega^{\mathrm{s}}}^2 + a^{\mathrm{e}}(\boldsymbol{d}_h, \boldsymbol{d}_h) \right) \\
+ c_{\mathrm{s}} \left(\mu \| \boldsymbol{\nabla} \boldsymbol{u}_h \|_{0,\Omega_{T_h}^{\mathrm{f}}}^2 + \gamma \mu \| \boldsymbol{u}_h - \dot{\boldsymbol{d}}_h \|_{\frac{1}{2}, h, \Sigma}^2 + |(\boldsymbol{u}_h, p_h)|_S^2 \right) \leq 0, \quad (12)$$

which guarantees the energy stability of the unfitted space semi-discrete approximation (11).

3.2 Consistency of the formulation

If we multiply (1) by $v_h, q_h \in V_h \times Q_h$ and (2) by $w_h \in W_h$, integrate by parts in both systems and use (3)₂, we obtain the equality

$$\rho^{f}(\partial_{t}\boldsymbol{u},\boldsymbol{v}_{h})_{\Omega^{f}} + A((\boldsymbol{u},p),(\boldsymbol{v}_{h},q_{h})) + \rho^{s}(\partial_{t}\dot{\boldsymbol{d}},\boldsymbol{w}_{h})_{\Omega^{s}} + a^{e}(\boldsymbol{d},\boldsymbol{w}_{h}) - (\boldsymbol{\sigma}(\boldsymbol{u},p)\boldsymbol{n},(\boldsymbol{v}_{h}-\boldsymbol{w}_{h}))_{\Sigma} = 0.$$

Inria

The same result is obtained for (1), (4), this time with the coupling conditions given in $(4)_2$. Hence, owing to $(3)_1$ or $(4)_1$, we may write

$$\rho^{f}(\partial_{t}\boldsymbol{u},\boldsymbol{v}_{h})_{\Omega^{f}} + A((\boldsymbol{u},p),(\boldsymbol{v}_{h},q_{h})) + \rho^{s}(\partial_{t}\dot{\boldsymbol{d}},\boldsymbol{w}_{h})_{\Omega^{s}} + a^{e}(\boldsymbol{d},\boldsymbol{w}_{h}) - (\boldsymbol{\sigma}(\boldsymbol{u},p)\boldsymbol{n},(\boldsymbol{v}_{h}-\boldsymbol{w}_{h}))_{\Sigma} - ((\boldsymbol{u}-\dot{\boldsymbol{d}}),\boldsymbol{\sigma}(\boldsymbol{v}_{h},-q_{h})\boldsymbol{n})_{\Sigma} + \frac{\gamma\mu}{h}((\boldsymbol{u}-\dot{\boldsymbol{d}}),(\boldsymbol{v}_{h}-\boldsymbol{w}_{h}))_{\Sigma} = 0 \quad (13)$$

for all $v_h, q_h, w_h \in V_h \times Q_h \times W_h$. Taking the difference between (13) and (11) we obtain the following result.

Lemma 2 (Galerkin orthogonality) Let $(\mathbf{u}, p, \dot{\mathbf{d}}, \mathbf{d})$ be the solution of (1), (2), (3) or (1), (4) and $(\mathbf{u}_h, p_h, \dot{\mathbf{d}}_h, \mathbf{d}_h)$ be given by (11). The following approximate Galerkin orthogonality holds:

$$\rho^{f}(\partial_{t}(\boldsymbol{u}-\boldsymbol{u}_{h}),\boldsymbol{v}_{h})_{\Omega^{f}} + A((\boldsymbol{u}-\boldsymbol{u}_{h},p-p_{h}),(\boldsymbol{v}_{h},q_{h})) + \rho^{s}(\partial_{t}(\dot{\boldsymbol{d}}-\dot{\boldsymbol{d}}_{h}),\boldsymbol{w}_{h})_{\Omega^{s}}
+ a^{e}(\boldsymbol{d}-\boldsymbol{d}_{h},\boldsymbol{w}_{h}) - (\boldsymbol{\sigma}(\boldsymbol{u}-\boldsymbol{u}_{h},p-p_{h})\boldsymbol{n},(\boldsymbol{v}_{h}-\boldsymbol{w}_{h}))_{\Sigma}
- ((\boldsymbol{u}-\boldsymbol{u}_{h}) - (\dot{\boldsymbol{d}}-\dot{\boldsymbol{d}}_{h}),\boldsymbol{\sigma}(\boldsymbol{v}_{h},-q_{h})\boldsymbol{n})_{\Sigma}
+ \frac{\gamma\mu}{h}((\boldsymbol{u}-\boldsymbol{u}_{h}) - (\dot{\boldsymbol{d}}-\dot{\boldsymbol{d}}_{h}),(\boldsymbol{v}_{h}-\boldsymbol{w}_{h}))_{\Sigma} = S_{h}((\boldsymbol{u}_{h},p_{h}),(\boldsymbol{v}_{h},q_{h})) \quad (14)$$

for all $\mathbf{v}_h, q_h, \mathbf{w}_h \in \mathbf{V}_h \times Q_h \times \mathbf{W}_h$ and t > 0.

3.3 Error analysis

In the succeeding text, the symbol \lesssim indicates an inequalities up to a multiplicative constant (independent of the discretization parameter h). We introduce the discrete solid errors

$$oldsymbol{\xi}_h \stackrel{ ext{def}}{=} oldsymbol{d}_h - \pi_h^{ ext{e}} oldsymbol{d}, \quad \dot{oldsymbol{\xi}}_h \stackrel{ ext{def}}{=} \dot{oldsymbol{d}}_h - \mathcal{I}_h \dot{oldsymbol{d}} \quad ext{in} \quad \Omega^{ ext{s}},$$

where $\pi_h^{\rm e}$ stands for the elastic Ritz-projection of the solid, viz., $a^{\rm e}(\boldsymbol{d}-\pi_h^{\rm e}\boldsymbol{d},\boldsymbol{w}_h)=0$ for all $\boldsymbol{w}_h\in \boldsymbol{W}_h$. We assume that the solid is convex so that $\|\pi_h^{\rm e}\boldsymbol{d}-\boldsymbol{d}\|_{0,\Omega^{\rm s}}\lesssim h^2|\boldsymbol{d}|_{2,\Omega^{\rm s}}^2$. The interpolation operator \mathcal{I}_h is defined by

$$\mathcal{I}_h \dot{m{d}} \stackrel{ ext{def}}{=} \pi_h^{ ext{e}} \dot{m{d}} + \sum_i lpha_i m{arphi}_i,$$

with $\alpha_i \in \mathbb{R}$. The φ_i are functions with support in the patches P_i , such that $0 \leq \varphi_i \leq 1$, with $\|\varphi_i\|_{0,P_i} \lesssim h^{\frac{d}{2}}$ for the thick-walled solid case and $\|\varphi_i\|_{0,P_i} \lesssim h^{\frac{d-1}{2}}$ for the thin-walled solid case. The function φ_i takes the value 1, component-wise, in the interior nodes of the associated interface patch F_i . The associated α_i are chosen so that

$$\int_{F_i} (\dot{\boldsymbol{d}} - \mathcal{I}_h \dot{\boldsymbol{d}}) \cdot \boldsymbol{n} = 0. \tag{15}$$

For details on the construction of φ_i we refer to [2].

We now assume that there exist two linear continuous lifting operators $E_2: H^2(\Omega^f) \to H^2(\mathbb{R}^d)$ and $E_1: H^1(\Omega^f) \to H^1(\mathbb{R}^d)$, satisfying the bounds $||E_1v||_{H^1(\mathbb{R}^d)} \lesssim ||v||_{H^1(\Omega^f)}$ for all $v \in H^1(\Omega^f)$ and $||E_2v||_{H^2(\mathbb{R}^d)} \lesssim ||v||_{H^2(\Omega^f)}$ for all $v \in H^2(\Omega^f)$. Using these lifting operators (component wise) we introduce the discrete errors for the fluid

$$\boldsymbol{\theta}_h \stackrel{\text{def}}{=} \boldsymbol{u}_h - i_{\text{sz}} E_2 \boldsymbol{u}, \quad y_h \stackrel{\text{def}}{=} p_h - i_{\text{sz}} E_1 p \quad \text{in} \quad \Omega_{\mathcal{T}_h}^{\text{f}},$$

where i_{sz} is defined by the Scott-Zhang interpolant (see, e.g., [13]). We assume that the stabilization operator defined in (10) satisfies the following weak consistency property

$$\left| \left(i_{sz} E_2 \boldsymbol{u}(t), i_{sz} E_1 p(t) \right) \right|_{S} \lesssim h \left(\mu^{\frac{1}{2}} |\boldsymbol{u}|_{2,\Omega^f} + \mu^{-\frac{1}{2}} |p|_{1,\Omega^f} \right).$$
 (16)

For a proof of this property for the velocity part we refer to [9]. The pressure part is an immediate consequence of (7), the H^1 -stability of the Scott-Zhang interpolant and the stability of the extension operator E_1 ,

$$s_p \left(i_{\text{sz}} E_1 p(t), i_{\text{sz}} E_1 p(t) \right)^{\frac{1}{2}} \lesssim \mu^{-\frac{1}{2}} h |i_{\text{sz}} E_1 p|_{1,\Omega_{\mathcal{T}_h}^f} \lesssim \mu^{-\frac{1}{2}} h |E_1 p|_{1,\Omega_{\mathcal{T}_h}^f} \lesssim \mu^{-\frac{1}{2}} h |p|_{1,\Omega^f}.$$

The remaining necessary approximation estimates for these interpolants are collected in the following Lemma.

Lemma 3 Assume that $\mathbf{u} \in [H^2(\Omega^f)]^d$, $p \in H^1(\Omega^f)$ and $\mathbf{d}, \dot{\mathbf{d}} \in [H^2(\Omega^s)]^d$. The following approximation estimates hold:

$$\begin{split} &\| \boldsymbol{u} - i_{\text{sz}} E_2 \boldsymbol{u} \|_{0,\Omega^{\text{f}}} + h \| \boldsymbol{\nabla} (\boldsymbol{u} - i_{\text{sz}} E_2 \boldsymbol{u}) \|_{0,\Omega^{\text{f}}} \lesssim h^2 |\boldsymbol{u}|_{2,\Omega^{\text{f}}}, \\ &\| p - i_{\text{sz}} E_1 p \|_{0,\Omega^{\text{f}}} + h \| \boldsymbol{\nabla} (p - i_{\text{sz}} E_1 p) \|_{0,\Omega^{\text{f}}} \lesssim h |p|_{1,\Omega^{\text{f}}}, \\ &\| \boldsymbol{d} - \pi_h^{\text{e}} \boldsymbol{d} \|_{0,\Omega^{\text{s}}} + h \| \boldsymbol{\nabla} (\boldsymbol{d} - \pi_h^{\text{e}} \boldsymbol{d}) \|_{0,\Omega^{\text{s}}} \lesssim h^2 |\boldsymbol{d}|_{2,\Omega^{\text{s}}}, \\ &\| \boldsymbol{\dot{d}} - \mathcal{I}_h \boldsymbol{\dot{d}} \|_{0,\Omega^{\text{s}}} + h \| \boldsymbol{\nabla} (\boldsymbol{\dot{d}} - \mathcal{I}_h \boldsymbol{\dot{d}}) \|_{0,\Omega^{\text{s}}} \lesssim h^2 |\boldsymbol{\dot{d}}|_{2,\Omega^{\text{s}}}, \\ &\| \boldsymbol{\sigma} (\boldsymbol{u} - i_{\text{sz}} E_2 \boldsymbol{u}, p - i_{\text{sz}} E_1 p) \boldsymbol{n} \|_{-\frac{1}{2},h,\Sigma} \lesssim h \left(\| \boldsymbol{u} \|_{2,\Omega^{\text{f}}} + \| \boldsymbol{\dot{p}} \|_{1,\Omega^{\text{f}}} \right), \\ &\| (\boldsymbol{u} - i_{\text{sz}} E_2 \boldsymbol{u}) - (\boldsymbol{\dot{d}} - \mathcal{I}_h \boldsymbol{\dot{d}}) \|_{\frac{1}{2},h,\Sigma} \lesssim h \left(\| \boldsymbol{u} \|_{2,\Omega^{\text{f}}} + \| \boldsymbol{\dot{d}} \|_{2,\Omega^{\text{s}}} \right). \end{split}$$

Proof. We only discuss the proof of the three last estimates, since the other estimates follow using standard approximation theory and the stability of the extension operator. By the construction of \mathcal{I}_h we have,

$$lpha_i = rac{\int_{F_i} (\dot{m{d}} - \pi_h^{
m e} \dot{m{d}}) \cdot m{n}}{\int_{F_i} m{arphi}_i \cdot m{n}}.$$

Since $h^{(d-1)} \lesssim |\int_{F_i} \boldsymbol{\varphi}_i \cdot \boldsymbol{n}|$ and $\text{meas}(F_i) = \mathcal{O}(h^{d-1})$, we have

$$\sum_{i} |\alpha_{i}|^{2} \lesssim \sum_{i} \left(\frac{|\int_{F_{i}} (\dot{\boldsymbol{d}} - \pi_{h}^{e} \dot{\boldsymbol{d}}) \cdot \boldsymbol{n}|}{h^{(d-1)}} \right)^{2} \lesssim h^{1-d} \sum_{i} ||\dot{\boldsymbol{d}} - \pi_{h}^{e} \dot{\boldsymbol{d}}||_{0,F_{i}}^{2}.$$
(17)

Therefore, for the thick-walled solid, there holds

$$\sum_{i} |\alpha_i|^2 \lesssim h^{4-d} |\dot{\boldsymbol{d}}|_{2,\Omega^s}^2,\tag{18}$$

where the last inequality follows from (5) and the approximation properties of π_h^e . For the thin-walled solid case, thanks to the approximation properties of π_h^e , we get

$$\sum_{i} |\alpha_i|^2 \lesssim h^{5-d} |\dot{\boldsymbol{d}}|_{2,\Omega^s}^2. \tag{19}$$

Hence, for the thick-walled solid, it follows that

$$\|\dot{\boldsymbol{d}} - \mathcal{I}_h \dot{\boldsymbol{d}}\|_{0,\Omega^{\mathrm{s}}} \leq \|\dot{\boldsymbol{d}} - \pi_h^{\mathrm{e}} \dot{\boldsymbol{d}}\|_{0,\Omega^{\mathrm{s}}} + \left(\sum_i \|\alpha_i \boldsymbol{\varphi}_i\|_{0,P_i}^2\right)^{\frac{1}{2}} \lesssim h^2 |\dot{\boldsymbol{d}}|_{2,\Omega^{\mathrm{s}}} + \left(h^d \sum_i |\alpha_i|^2\right)^{\frac{1}{2}}$$

Inria

and we conclude by applying (18). Whereas, for the thin-walled solid, we have

$$\|\dot{\boldsymbol{d}} - \mathcal{I}_h \dot{\boldsymbol{d}}\|_{0,\Omega^{\mathrm{s}}} \leq \|\dot{\boldsymbol{d}} - \pi_h^{\mathrm{e}} \dot{\boldsymbol{d}}\|_{0,\Omega^{\mathrm{s}}} + \left(\sum_i \|\alpha_i \boldsymbol{\varphi}_i\|_{0,P_i}^2\right)^{\frac{1}{2}} \lesssim h^2 |\dot{\boldsymbol{d}}|_{2,\Omega^{\mathrm{s}}} + \left(h^{d-1} \sum_i |\alpha_i|^2\right)^{\frac{1}{2}}$$

and the result follows using (19).

The estimate for $\|\nabla(\dot{\boldsymbol{d}} - \mathcal{I}_h \dot{\boldsymbol{d}})\|_{0,\Omega^s}$ follows similarly, by using a discrete inverse inequality in P_i .

For the error estimates on the trace Σ , note that we have

$$\|\boldsymbol{\sigma}(\boldsymbol{u} - i_{sz}E_2\boldsymbol{u}, p - i_{sz}E_1p)\boldsymbol{n}\|_{-\frac{1}{2}, h, \Sigma} \lesssim h^{\frac{1}{2}} \left(\|\boldsymbol{\nabla}(\boldsymbol{u} - i_{sz}E_2\boldsymbol{u})\|_{0, \Sigma} + \|p - i_{sz}E_1p\|_{0, \Sigma}\right),$$
$$\|(\boldsymbol{u} - i_{sz}E_2\boldsymbol{u}) - (\dot{\boldsymbol{d}} - \mathcal{I}_h\dot{\boldsymbol{d}})\|_{\frac{1}{2}, h, \Sigma} \lesssim h^{-\frac{1}{2}} (\|\boldsymbol{u} - i_{sz}E_2\boldsymbol{u}\|_{0, \Sigma} + \|\dot{\boldsymbol{d}} - \mathcal{I}_h\dot{\boldsymbol{d}}\|_{0, \Sigma}).$$

The quantities on the solid side where the mesh is fitted to interface are treated in a standard fashion using element-wise trace inequalities, followed by approximation in the case of a thick-walled solid and approximation only in the case of a thin-walled solid.

We will detail the estimates for quantities on the unfitted mesh. Using the trace inequality (5) element-wise, for all elements intersected by the interface, we have

$$h^{\frac{1}{2}} \| \boldsymbol{\nabla} (\boldsymbol{u} - i_{sz} E_2 \boldsymbol{u}) \|_{0,\Sigma} + h^{-\frac{1}{2}} \| \boldsymbol{u} - i_{sz} E_2 \boldsymbol{u} \|_{0,\Sigma}$$

$$\lesssim h |E_2 \boldsymbol{u}|_{2,\Omega_{T_h}^f} + \| \boldsymbol{\nabla} (\boldsymbol{u} - i_{sz} E_2 \boldsymbol{u}) \|_{0,\Omega_{T_h}^f} + h^{-1} \| \boldsymbol{u} - i_{sz} E_2 \boldsymbol{u} \|_{0,\Omega_{T_h}^f}$$

$$\lesssim h |E_2 \boldsymbol{u}|_{2,\Omega_{T_n}^f} \lesssim h |\boldsymbol{u}|_{2,\Omega_T^f},$$

where the last inequality is a consequence of the stability of the extension operator. Similarly we may estimate the trace error of the pressure in the following fashion

$$h^{\frac{1}{2}} \|p - i_{sz} E_1 p\|_{0,\Sigma} \lesssim h \|\nabla (E_1 p - i_{sz} E_1 p)\|_{0,\Omega_{\mathcal{T}_h}^f} + \|E_1 p - i_{sz} E_1 p\|_{0,\Omega_{\mathcal{T}_h}^f}$$
$$\lesssim h |E_1 p|_{1,\Omega_{\mathcal{T}_h}^f} \lesssim h |p|_{1,\Omega_{\mathcal{T}_h}^f},$$

which concludes the proof. \square By using Lemma 1, we get the following energy estimate for the discrete errors θ_h , y_h , $\dot{\boldsymbol{\xi}}_h$, $\boldsymbol{\xi}_h$:

$$\frac{\rho^{f}}{2} \|\boldsymbol{\theta}_{h}(t)\|_{0,\Omega^{f}}^{2} + \frac{\rho^{s}}{2} \|\dot{\boldsymbol{\xi}}_{h}(t)\|_{0,\Omega^{s}}^{2} + \frac{1}{2} \|\boldsymbol{\xi}_{h}(t)\|_{e}^{2} \\
+ c_{s} \int_{0}^{t} \left[\mu \|\nabla \boldsymbol{\theta}_{h}\|_{0,\Omega_{T_{h}}^{f}}^{2} + \gamma \mu \|\boldsymbol{\theta}_{h} - \dot{\boldsymbol{\xi}}_{h}\|_{\frac{1}{2},h,\Sigma}^{2} + |(\boldsymbol{\theta}_{h},y_{h})|_{S}^{2} + a^{e}(\boldsymbol{\xi}_{h},\dot{\boldsymbol{\xi}}_{h} - \partial_{t}\boldsymbol{\xi}_{h}) \right] \\
\leq \frac{\rho^{f}}{2} \|\boldsymbol{\theta}_{h}(0)\|_{0,\Omega^{f}}^{2} + \frac{\rho^{s}}{2} \|\dot{\boldsymbol{\xi}}_{h}(0)\|_{0,\Omega^{s}}^{2} + \frac{1}{2} \|\boldsymbol{\xi}_{h}(0)\|_{e}^{2} \\
+ \int_{0}^{t} \left[\rho^{f}(\partial_{t}\boldsymbol{\theta}_{h},\boldsymbol{\theta}_{h})_{\Omega^{f}} + \rho^{s}(\partial_{t}\dot{\boldsymbol{\xi}}_{h},\dot{\boldsymbol{\xi}}_{h})_{\Omega^{s}} + |(\boldsymbol{\theta}_{h},y_{h})|_{S}^{2} + A((\boldsymbol{\theta}_{h},y_{h}),(\boldsymbol{\theta}_{h},y_{h})) \\
- (\boldsymbol{\sigma}(\boldsymbol{\theta}_{h},y_{h})\boldsymbol{n},(\boldsymbol{\theta}_{h} - \dot{\boldsymbol{\xi}}_{h}))_{\Sigma} - (\boldsymbol{\sigma}(\boldsymbol{\theta}_{h},-y_{h})\boldsymbol{n},\boldsymbol{\theta}_{h} - \dot{\boldsymbol{\xi}}_{h})_{\Sigma} + a^{e}(\boldsymbol{\xi}_{h},\dot{\boldsymbol{\xi}}_{h}) \right]. \quad (20)$$

Observe that due to the different definition of the interpolation operators in ξ_h and $\dot{\xi}_h$, it does not hold that $\dot{\xi}_h = \partial_t \xi_h$. Therefore to obtain the above inequality we used the fact that

$$\frac{1}{2} \|\boldsymbol{\xi}_h(t)\|_{\mathrm{e}}^2 - \frac{1}{2} \|\boldsymbol{\xi}_h(0)\|_{\mathrm{e}}^2 + \int_0^t a^{\mathrm{e}}(\boldsymbol{\xi}_h, \dot{\boldsymbol{\xi}}_h - \partial_t \boldsymbol{\xi}_h) = \int_0^t a^{\mathrm{e}}(\boldsymbol{\xi}_h, \dot{\boldsymbol{\xi}}_h).$$

This results in a non-positive contribution $a^{e}(\boldsymbol{\xi}_{h},\dot{\boldsymbol{\xi}}_{h}-\partial_{t}\boldsymbol{\xi}_{h})$ in the left hand side of (20) which will be treated as an approximation error in the error analysis below. Note that the pressure is only controlled in the weak norm given by the stabilization operator.

For the purpose of the analysis, it is convenient to denote the approximation errors by

$$\boldsymbol{\theta}_{\pi} \stackrel{\text{def}}{=} E_{2}\boldsymbol{u} - i_{\text{sz}}E_{2}\boldsymbol{u}, \quad y_{\pi} \stackrel{\text{def}}{=} E_{1}p - i_{\text{sz}}E_{1}p \quad \text{in} \quad \Omega_{\mathcal{T}_{h}}^{\text{f}}$$

$$\boldsymbol{\xi}_{\pi} \stackrel{\text{def}}{=} \boldsymbol{d} - \pi_{e}\boldsymbol{d}, \quad \dot{\boldsymbol{\xi}}_{\pi} \stackrel{\text{def}}{=} \dot{\boldsymbol{d}} - \mathcal{I}_{h}\dot{\boldsymbol{d}} \quad \text{in} \quad \Omega^{\text{s}}.$$

We are now ready to state and prove our main convergence result.

Theorem 4 Let $(\mathbf{u}, p, \dot{\mathbf{d}}, \mathbf{d})$ be the solution of (1), (2), (3) or (1), (4) and $(\mathbf{u}_h, p_h, \dot{\mathbf{d}}_h, \mathbf{d}_h)$ be given by (11). Assume that the exact solution $(\mathbf{u}, p, \dot{\mathbf{d}}, \mathbf{d})$ has the regularity required by the approximation results of Lemma 3 and that $\gamma > 0$ is given by Lemma 1. For t > 0, there holds:

$$\frac{\rho^{\mathrm{f}}}{2} \| (\boldsymbol{u}_h - \boldsymbol{u})(t) \|_{0,\Omega^{\mathrm{f}}}^2 + \frac{\rho^{\mathrm{s}}}{2} \| (\dot{\boldsymbol{d}}_h - \dot{\boldsymbol{d}})(t) \|_{0,\Omega^{\mathrm{s}}}^2 + \frac{1}{2} \| (\boldsymbol{d}_h - \boldsymbol{d})(t) \|_{\mathrm{e}}^2 \\
+ c_{\mathrm{s}} \int_0^t \left[\mu \| \boldsymbol{\nabla} (\boldsymbol{u}_h - \boldsymbol{u}) \|_{0,\Omega^{\mathrm{f}}}^2 + \gamma \mu \| \boldsymbol{u}_h - \dot{\boldsymbol{d}}_h \|_{\frac{1}{2},h,\Sigma}^2 \right] \lesssim h^2.$$

Proof. By a triangle inequality and the optimal approximability of the proposed interpolants it is sufficient to prove the convergence of the discrete error $(\theta_h, y_h, \dot{\xi}_h, \xi_h)$. Consider first the inequality (20). After applying the Galerkin orthogonality (14) in the right-hand side and noting that by the definition of π_h^e , $a^e(\xi_{\pi}, \dot{\xi}_h) = 0$, we have

$$\frac{\rho^{f}}{2} \|\boldsymbol{\theta}_{h}(t)\|_{0,\Omega^{f}}^{2} + \frac{\rho^{s}}{2} \|\dot{\boldsymbol{\xi}}_{h}(t)\|_{0,\Omega^{s}}^{2} + \frac{1}{2} \|\boldsymbol{\xi}_{h}(t)\|_{e}^{2} \\
+ c_{s} \int_{0}^{t} \left[\mu \|\nabla \boldsymbol{\theta}_{h}\|_{0,\Omega_{T}^{f}}^{2} + \gamma \mu \|\boldsymbol{\theta}_{h} - \dot{\boldsymbol{\xi}}_{h}\|_{\frac{1}{2},h,\Sigma}^{2} + |(\boldsymbol{\theta}_{h},y_{h})|_{S}^{2} \right] \\
\leq \frac{\rho^{f}}{2} \|\boldsymbol{\theta}_{h}(0)\|_{0,\Omega^{f}}^{2} + \frac{\rho^{s}}{2} \|\dot{\boldsymbol{\xi}}_{h}(0)\|_{0,\Omega^{s}}^{2} + \frac{1}{2} \|\boldsymbol{\xi}_{h}(0)\|_{e}^{2} \\
+ \int_{0}^{t} \left[\underbrace{(\partial_{t}\boldsymbol{\theta}_{\pi},\boldsymbol{\theta}_{h})_{\Omega^{f}} + (\partial_{t}\dot{\boldsymbol{\xi}}_{\pi},\dot{\boldsymbol{\xi}}_{h})}_{T_{1}} + \underbrace{S_{h}\left((i_{sz}E_{2}\boldsymbol{u}(t),i_{sz}E_{1}\boldsymbol{p}(t)),(\boldsymbol{\theta}_{h},y_{h})\right)}_{T_{2}} \right] \\
= \underbrace{A\left((\boldsymbol{\theta}_{\pi},y_{\pi}),(\boldsymbol{\theta}_{h},y_{h})\right) - \left(\boldsymbol{\sigma}(\boldsymbol{\theta}_{\pi},y_{\pi})\boldsymbol{n},(\boldsymbol{\theta}_{h}-\dot{\boldsymbol{\xi}}_{h})\right)_{\Sigma} - \left(\boldsymbol{\sigma}(\boldsymbol{\theta}_{h},y_{h})\boldsymbol{n},\boldsymbol{\theta}_{\pi}-\dot{\boldsymbol{\xi}}_{\pi}\right)_{\Sigma}}_{T_{3}} \\
+ \underbrace{\frac{\gamma\mu}{h}\left(\boldsymbol{\theta}_{\pi}-\dot{\boldsymbol{\xi}}_{\pi},\boldsymbol{\theta}_{h}-\dot{\boldsymbol{\xi}}_{h}\right)_{\Sigma}}_{T_{4}} - \underbrace{a^{e}(\boldsymbol{\xi}_{h},\dot{\boldsymbol{\xi}}_{h}-\partial_{t}\boldsymbol{\xi}_{h})}_{T_{5}}\right]}_{T_{5}}. \tag{21}$$

We may now bound the terms T_1, \ldots, T_5 term by term. Mainly by applying Cauchy-Schwarz inequality followed by trace inequalities and approximation. For the first term we have

$$\int_{0}^{t} T_{1} \leq \rho^{f} \|\partial_{t}\boldsymbol{\theta}_{\pi}\|_{L^{2}(0,t;\Omega^{f})} \|\boldsymbol{\theta}_{h}\|_{L^{2}(0,t;\Omega^{f})} + \|\partial_{t}\dot{\boldsymbol{\xi}}_{\pi}\|_{L^{2}(0,t;\Omega^{f})} \|\dot{\boldsymbol{\xi}}_{h}\|_{L^{2}(0,t;\Omega^{s})} \\
\leq Ch^{4} (\rho^{f} \|\partial_{t}\boldsymbol{u}\|_{L^{2}(0,t;H^{2}(\Omega^{f}))}^{2} + \rho^{s} \|\partial_{t}\dot{\boldsymbol{d}}\|_{L^{2}(0,t;H^{2}(\Omega^{s}))}^{2}) + \rho^{f} \|\boldsymbol{\theta}_{h}\|_{L^{2}(0,t;\Omega^{f})}^{2} \\
+ \rho^{s} \|\dot{\boldsymbol{\xi}}_{h}\|_{L^{2}(0,t;\Omega^{s})}^{2}.$$

The two first terms in the right hand side have optimal convergence order and the last two may be controlled using Gronwall's lemma.

For T_2 we observe that

$$\int_0^t T_2 \le \frac{1}{2c_s} \int_0^t |i_{sz} E_2 \boldsymbol{u}(t), i_{sz} E_1 p(t)|_S^2 + \frac{c_s}{2} \int_0^t |(\boldsymbol{\theta}_h, y_h)|_S^2,$$

where the second term in the right hand side is absorbed in the left hand side of (21) and the first term is bounded using the approximation (16).

To estimate T_3 we first note that the second term in the expression is bounded by the Cauchy-Schwarz inequality followed by approximation

$$\int_{0}^{t} |\left(\boldsymbol{\sigma}(\boldsymbol{\theta}_{\pi}, y_{\pi})\boldsymbol{n}, (\boldsymbol{\theta}_{h} - \dot{\boldsymbol{\xi}}_{h})\right)_{\Sigma}| \leq Ch^{2}(|\boldsymbol{u}|_{L^{2}(0, t; H^{2}(\Omega^{f}))}^{2} + |p|_{L^{2}(0, t; H^{1}(\Omega^{f}))}^{2}) + \frac{c_{s}}{4}\gamma\mu \int_{0}^{t} \|\boldsymbol{\theta}_{h} - \dot{\boldsymbol{\xi}}_{h}\|_{\frac{1}{2}, h, \Sigma}^{2}. \quad (22)$$

We then consider the velocity part and observe that

$$\int_{0}^{t} (a(\boldsymbol{\theta}_{\pi}, \boldsymbol{\theta}_{h}) - (\boldsymbol{\sigma}(\boldsymbol{\theta}_{h}, 0)\boldsymbol{n}, \boldsymbol{\theta}_{\pi} - \dot{\boldsymbol{\xi}}_{\pi})_{\Sigma}) \\
\leq Ch^{2}(\|\boldsymbol{u}\|_{L^{2}(0, t; H^{2}(\Omega^{f}))}^{2} + \|\dot{\boldsymbol{d}}\|_{L^{2}(0, t; H^{2}(\Omega^{s}))}^{2}) + \frac{c_{s}}{2}\mu \int_{0}^{t} \|\nabla \boldsymbol{\theta}_{h}\|_{0, \Omega_{T}^{f}}^{2}. \quad (23)$$

The pressure velocity coupling is the most interesting part of the continuity. For the remaining terms of T_3 we write, using an integration by parts in the mass conservation equation,

$$b(y_{\pi}, \boldsymbol{\theta}_{h}) - b(y_{h}, \boldsymbol{\theta}_{\pi}) - (\boldsymbol{\sigma}(0, -y_{h})\boldsymbol{n}, \boldsymbol{\theta}_{\pi} - \dot{\boldsymbol{\xi}}_{\pi})_{\Sigma}$$

$$= (y_{\pi}, \nabla \cdot \boldsymbol{\theta}_{h})_{\Omega^{f}} - (y_{h}, \nabla \cdot \boldsymbol{\theta}_{\pi})_{\Omega^{f}} - (\boldsymbol{\sigma}(0, -y_{h})\boldsymbol{n}, \boldsymbol{\theta}_{\pi} - \dot{\boldsymbol{\xi}}_{\pi})_{\Sigma}$$

$$= \underbrace{(y_{\pi}, \nabla \cdot \boldsymbol{\theta}_{h})_{\Omega^{f}}}_{T_{31}} - \underbrace{(\nabla y_{h}, \boldsymbol{\theta}_{\pi})_{\Omega^{f}}}_{T_{32}} - \underbrace{(\boldsymbol{\sigma}(0, y_{h})\boldsymbol{n}, \dot{\boldsymbol{\xi}}_{\pi})_{\Sigma}}_{T_{22}}. \quad (24)$$

Estimating the terms T_{31} and T_{32} we get

$$\int_{0}^{t} T_{31} \leq Ch^{2} |p|_{L^{2}(0,t;H^{1}(\Omega^{f}))}^{2} + \frac{c_{s}}{4} \mu \int_{0}^{t} \|\nabla \boldsymbol{\theta}_{h}\|_{0,\Omega^{f}}^{2},$$

$$\int_{0}^{t} T_{32} \leq Ch^{2} \|\boldsymbol{u}\|_{L^{2}(0,t;H^{2}(\Omega^{f}))}^{2} + \frac{c_{s}}{8} \int_{0}^{t} |(0,y_{h})|_{S}^{2}.$$

Denoting by y_i the average of y_h over the interface patch F_i we obtain, using the property (15) of the interpolant \mathcal{I}_h ,

$$T_{33} = \sum_{i} \inf_{y_{i} \in \mathbb{R}} (y_{h} - y_{i}, \dot{\boldsymbol{\xi}}_{\pi} \cdot \boldsymbol{n})_{F_{i}} \leq C \|h \boldsymbol{\nabla} y_{h}\|_{0,\Omega_{T_{h}}^{f}} h |\dot{\boldsymbol{d}}|_{2,\Omega^{s}}$$

$$\leq \frac{c_{s}}{8} |(0, y_{h})|_{S}^{2} + C h^{2} |\dot{\boldsymbol{d}}|_{2,\Omega^{s}}^{2}. \quad (25)$$

The boundary penalty term T_4 is handled using Cauchy-Schwarz inequality followed by approximation,

$$\int_{0}^{t} T_{4} \leq \frac{1}{c_{s}} \gamma \mu \int_{0}^{t} \|\boldsymbol{\theta}_{\pi} - \dot{\boldsymbol{\xi}}_{\pi}\|_{\frac{1}{2}, h, \Sigma}^{2} + \frac{c_{s}}{4} \gamma \mu \int_{0}^{t} \|\boldsymbol{\theta}_{h} - \dot{\boldsymbol{\xi}}_{h}\|_{\frac{1}{2}, h, \Sigma}^{2} \\
\leq \frac{1}{c_{s}} \gamma \mu h^{2} (\|\boldsymbol{u}\|_{L^{2}(0, t; H^{2}(\Omega^{f}))}^{2} + \|\dot{\boldsymbol{d}}\|_{L^{2}(0, t; H^{2}(\Omega^{s}))}^{2}) + \frac{c_{s}}{4} \gamma \mu \int_{0}^{t} \|\boldsymbol{\theta}_{h} - \dot{\boldsymbol{\xi}}_{h}\|_{\frac{1}{2}, h, \Sigma}^{2}. \tag{26}$$

Note that the first term has the right convergence order and the second term can be absorbed in the left hand side of (21).

Finally, term T_5 is bounded using the fact that $\dot{\boldsymbol{\xi}}_h - \partial_t \boldsymbol{\xi}_h = \sum_i \alpha_i \boldsymbol{\varphi}_i$ and the convergence order of the perturbation is known (c.f., the bound (17)),

$$\begin{split} \int_0^t T_5 &= \int_0^t a^{\mathrm{e}}(\boldsymbol{\xi}_h, \dot{\boldsymbol{\xi}}_h - \partial_t \boldsymbol{\xi}_h) = \sum_i \int_0^t a^{\mathrm{e}}(\boldsymbol{\xi}_h, \alpha_i \boldsymbol{\varphi}_i) \\ &\leq \sum_i \int_0^t \|\boldsymbol{\xi}_h\|_{\mathrm{e}} \|\alpha_i \boldsymbol{\varphi}_i\|_{1,\Omega^{\mathrm{s}}} \lesssim \int_0^t \|\boldsymbol{\xi}_h\|_{\mathrm{e}}^2 + h^2 \|\dot{\boldsymbol{d}}\|_{L^2(0,t;H^2(\Omega^{\mathrm{s}}))}^2. \end{split}$$

We may now collect the above bounds to obtain the bound

$$\begin{split} \frac{\rho^{\mathrm{f}}}{2} \| \boldsymbol{\theta}_{h}(t) \|_{0,\Omega^{\mathrm{f}}}^{2} + \frac{\rho^{\mathrm{s}}}{2} \| \dot{\boldsymbol{\xi}}_{h}(t) \|_{0,\Omega^{\mathrm{s}}}^{2} + \frac{1}{2} \| \boldsymbol{\xi}_{h}(t) \|_{\mathrm{e}}^{2} \\ + \frac{c_{\mathrm{s}}}{4} \int_{0}^{t} \left[\mu_{\mathrm{f}} \| \boldsymbol{\nabla} \boldsymbol{\theta}_{h} \|_{0,\Omega_{\mathcal{T}}^{\mathrm{f}}}^{2} + \gamma \mu \| \boldsymbol{\theta}_{h} - \dot{\boldsymbol{\xi}}_{h} \|_{\frac{1}{2},h,\Sigma}^{2} + |(\boldsymbol{\theta}_{h},y_{h})|_{S}^{2} \right] \\ \leq \frac{\rho^{\mathrm{f}}}{2} \| \boldsymbol{\theta}_{h}(0) \|_{0,\Omega^{\mathrm{f}}}^{2} + \frac{\rho^{\mathrm{s}}}{2} \| \dot{\boldsymbol{\xi}}_{h}(0) \|_{0,\Omega^{\mathrm{s}}}^{2} + \frac{1}{2} \| \boldsymbol{\xi}_{h}(0) \|_{\mathrm{e}}^{2} \\ + Cth^{4} \left(\rho^{\mathrm{f}} \| \partial_{t} \boldsymbol{u} \|_{L^{2}(0,t;H^{2}(\Omega^{\mathrm{f}}))}^{2} + \rho^{\mathrm{s}} \| \partial_{t} \dot{\boldsymbol{d}} \|_{L^{2}(0,t;H^{2}(\Omega^{\mathrm{s}}))}^{2} \right) \\ + Cth^{2} \left(|\boldsymbol{u}|_{L^{2}(0,t;H^{2}(\Omega^{\mathrm{f}}))}^{2} + |p|_{L^{2}(0,t;H^{1}(\Omega^{\mathrm{f}}))}^{2} + \| \dot{\boldsymbol{d}} \|_{L^{2}(0,t;H^{2}(\Omega^{\mathrm{s}}))}^{2} \right) \\ + t^{-1} \left(\rho^{\mathrm{f}} \| \boldsymbol{\theta}_{h} \|_{L^{2}(0,t;\Omega^{\mathrm{f}})}^{2} + \rho^{\mathrm{s}} \| \dot{\boldsymbol{\xi}}_{h} \|_{L^{2}(0,t;\Omega^{\mathrm{s}})}^{2} + \int_{0}^{t} \| \boldsymbol{\xi}_{h} \|_{\mathrm{e}}^{2} \right). \end{split}$$

We conclude the proof by applying Gronwall's lemma. \qed

4 Time discretization: coupling schemes

This section is devoted to the time discretization of the space semi-discrete formulation (11). Both implicit and explicit coupling strategies are discussed. In the subsequent text, the parameter $\tau > 0$ stands for the time-step length, $t_n \stackrel{\text{def}}{=} n\tau$, for $n \in \mathbb{N}$ and $\partial_{\tau} x^n \stackrel{\text{def}}{=} (x^n - x^{n-1})/\tau$ for the first-order backward difference. We also introduce the fluid discrete bi-linear form

$$a_h^{\mathrm{f}}\big((\boldsymbol{u}_h,p_h),(\boldsymbol{v}_h,q_h)\big) \stackrel{\mathrm{def}}{=} A\big((\boldsymbol{u}_h,p_h),(\boldsymbol{v}_h,q_h)\big) + S_h\big((\boldsymbol{u}_h,p_h),(\boldsymbol{v}_h,q_h)\big).$$

4.1 Implicit coupling

An overall implicit first-order scheme is considered for the time-discretization of (11). This yields the time-advancing procedure reported in Algorithm 1.

Algorithm 1 Implicit coupling scheme

For $n \geq 1$, find $(\boldsymbol{u}_h^n, p_h^n, \dot{\boldsymbol{d}}_h^n, \boldsymbol{d}_h^n) \in \boldsymbol{V}_h \times Q_h \times \boldsymbol{W}_h \times \boldsymbol{W}_h$, such that $\dot{\boldsymbol{d}}_h = \partial_{\tau} \boldsymbol{d}_h^n$ and

$$\begin{cases}
\rho^{f}(\partial_{\tau}\boldsymbol{u}_{h}^{n},\boldsymbol{v}_{h}) + a_{h}^{f}((\boldsymbol{u}_{h}^{n},p_{h}^{n}),(\boldsymbol{v}_{h},q_{h})) + \rho^{s}(\partial_{\tau}\dot{\boldsymbol{d}}_{h}^{n},\boldsymbol{w}_{h})_{\Omega^{s}} + a^{e}(\boldsymbol{d}_{h}^{n},\boldsymbol{w}_{h}) \\
- (\boldsymbol{\sigma}(\boldsymbol{u}_{h}^{n},p_{h}^{n})\boldsymbol{n},(\boldsymbol{v}_{h}-\boldsymbol{w}_{h}))_{\Sigma} - ((\boldsymbol{u}_{h}^{n}-\dot{\boldsymbol{d}}_{h}^{n}),\boldsymbol{\sigma}(\boldsymbol{v}_{h},-q_{h})\boldsymbol{n})_{\Sigma} \\
+ \frac{\gamma\mu}{h}((\boldsymbol{u}_{h}^{n}-\dot{\boldsymbol{d}}_{h}^{n}),(\boldsymbol{v}_{h}-\boldsymbol{w}_{h}))_{\Sigma} = 0
\end{cases} (27)$$

for all $(\boldsymbol{v}_h, q_h, \boldsymbol{w}_h) \in \boldsymbol{V}_h \times Q_h \times \boldsymbol{W}_h$.

Note that at each time level n, the fluid $(\boldsymbol{u}_h^n, p_h^n)$ and solid $(\dot{\boldsymbol{d}}_h^n, \boldsymbol{d}_h^n)$ states are fully coupled. The next result states the unconditional stability of the implicit scheme given by (27), and where

$$E^n \stackrel{\text{def}}{=} \frac{\rho^{\text{f}}}{2} \|\boldsymbol{u}_h^n\|_{0,\Omega^{\text{f}}}^2 + \frac{\rho^{\text{s}}}{2} \|\dot{\boldsymbol{d}}_h^n\|_{0,\Omega^{\text{s}}}^2 + a^{\text{e}}(\boldsymbol{d}_h^n, \boldsymbol{d}_h^n),$$

denotes the total energy of the discrete system a time t_n .

Lemma 5 Let $\{(\boldsymbol{u}_h^n,p_h^n,\boldsymbol{\dot{d}}_h^n,\boldsymbol{d}_h^n)\}_{n\geq 1}$ be the sequence given by Algorithm 1. Then, under the condition $C_{\mathrm{TI}}^2\lesssim \gamma$, there holds $E^n\leq E^0$ for all $n\geq 1$.

Proof. The result is a straightforward consequence of Lemma 1, after taking $(\boldsymbol{v}_h, q_h, \boldsymbol{w}_h) = (\boldsymbol{u}_h^n, p_h^n, \dot{\boldsymbol{d}}_h^n)$ in (27). \square

4.2 Explicit coupling

In this paragraph we introduce time-marching procedures that allow an uncoupled computation of the fluid $(\boldsymbol{u}_h^n, p_h^n)$ and solid $(\dot{\boldsymbol{d}}_h^n, \boldsymbol{d}_h^n)$ states (explicit coupling schemes). Basically, the proposed methods generalized the Nitsche based splitting schemes, introduced in [7, 8], to the unfitted framework provided by (11). To this purpose, we first note that the monolithic problem (11) can be equivalently formulated in terms of two coupled sub-problems: for t > 0

• Solid sub-problem: find $(\dot{d}_h(t), d_h(t)) \in W_h \times W_h$ with $\dot{d}_h(t) = \partial_t d_h(t)$ and such that

$$\rho^{s} (\partial_{t} \dot{\boldsymbol{d}}_{h}, \boldsymbol{w}_{h})_{\Omega^{s}} + a^{e} (\boldsymbol{d}_{h}, \boldsymbol{w}_{h}) + \frac{\gamma \mu}{h} (\dot{\boldsymbol{d}}_{h}, \boldsymbol{w}_{h})_{\Sigma}$$

$$= -\frac{\gamma \mu}{h} (\boldsymbol{u}_{h}, \boldsymbol{w}_{h})_{\Sigma} - (\boldsymbol{\sigma}(\boldsymbol{u}_{h}, p_{h}) \boldsymbol{n}, \boldsymbol{w}_{h})_{\Sigma} \quad (28)$$

for all $\boldsymbol{w}_h \in \boldsymbol{W}_h$.

• Fluid sub-problem: find $(\boldsymbol{u}_h(t), p_h(t)) \in \boldsymbol{V}_h \times Q_h$ such that

$$\rho^{f} (\partial_{t} \boldsymbol{u}_{h}, \boldsymbol{v}_{h})_{\Omega^{f}} + a_{h}^{f} ((\boldsymbol{u}_{h}, p_{h}), (\boldsymbol{v}_{h}, q_{h})) - ((\boldsymbol{u}_{h} - \dot{\boldsymbol{d}}_{h}), \boldsymbol{\sigma}(\boldsymbol{v}_{h}, -q_{h})\boldsymbol{n})_{\Sigma}$$

$$+ \frac{\gamma \mu}{h} (\boldsymbol{u}_{h}, \boldsymbol{v}_{h})_{\Sigma} = \frac{\gamma \mu}{h} (\dot{\boldsymbol{d}}_{h}, \boldsymbol{v}_{h})_{\Sigma} + (\boldsymbol{\sigma}(\boldsymbol{u}_{h}, p_{h})\boldsymbol{n}, \boldsymbol{v}_{h}))_{\Sigma}$$
(29)

for all $(\boldsymbol{v}_h, q_h) \in \boldsymbol{V}_h \times Q_h$.

Following [7, 8], we propose to uncoupled the time-marching of (28) and (29) through the explicit treatment of the interface fluid terms in (28), as detailed in Algorithm 2. Note that,

Algorithm 2 Stabilized explicit coupling scheme

For $n \geq 1$:

1. Solid sub-step: find $(\dot{d}_h^n, d_h^n) \in W_h \times W_h$ with $\dot{d}_h^n = \partial_\tau d_h^n$ and such that

$$\rho^{s} \left(\partial_{\tau} \dot{\boldsymbol{d}}_{h}^{n}, \boldsymbol{w}_{h} \right)_{\Omega^{s}} + a^{e} (\boldsymbol{d}_{h}^{n}, \boldsymbol{w}_{h}) + \frac{\gamma \mu}{h} \left(\dot{\boldsymbol{d}}_{h}^{n}, \boldsymbol{w}_{h} \right)_{\Sigma}$$

$$= -\frac{\gamma \mu}{h} \left(\boldsymbol{u}_{h}^{n-1}, \boldsymbol{w}_{h} \right)_{\Sigma} - \left(\boldsymbol{\sigma} (\boldsymbol{u}_{h}^{n-1}, p_{h}^{n-1}) \boldsymbol{n}, \boldsymbol{w}_{h} \right)_{\Sigma} \quad (30)$$

for all $\boldsymbol{w}_h \in \boldsymbol{W}_h$.

2. Fluid sub-step: find $(\boldsymbol{u}_h^n, p_h^n) \in \boldsymbol{V}_h \times Q_h$ such that

$$\rho^{f} \left(\partial_{\tau} \boldsymbol{u}_{h}^{n}, \boldsymbol{v}_{h} \right)_{\Omega^{f}} + a_{h}^{f} \left((\boldsymbol{u}_{h}^{n}, p_{h}^{n}), (\boldsymbol{v}_{h}, q_{h}) \right) - \left(\boldsymbol{u}_{h}^{n} - \dot{\boldsymbol{d}}_{h}^{n}, q_{h} \boldsymbol{n} \right)_{\Sigma} + \frac{\gamma \mu}{h} \left(\boldsymbol{u}_{h}^{n}, \boldsymbol{v}_{h} \right)_{\Sigma}$$

$$+ \frac{\gamma_{0} h}{\gamma \mu} \left(p_{h}^{n} - p_{h}^{n-1}, q_{h} \right)_{\Sigma} = \frac{\gamma \mu}{h} \left(\dot{\boldsymbol{d}}_{h}^{n}, \boldsymbol{v}_{h} \right)_{\Sigma} + \left(\boldsymbol{\sigma} (\boldsymbol{u}_{h}^{n-1}, p_{h}^{n-1}) \boldsymbol{n}, \boldsymbol{v}_{h} \right)_{\Sigma}$$
(31)

for all $(\boldsymbol{v}_h, q_h) \in \boldsymbol{V}_h \times Q_h$.

in the fluid sub-step (31), the interface fluid stress is explicitly treated. This explains why the symmetrizing viscous term

$$((\boldsymbol{u}_h^n - \dot{\boldsymbol{d}}_h^n), \boldsymbol{\sigma}(\boldsymbol{v}_h, 0)\boldsymbol{n})_{\Sigma},$$

is missing in (31). The weakly consistent interface pressure stabilization,

$$\frac{\gamma_0 h}{\gamma_\mu} (p_h^n - p_h^{n-1}, q_h)_{\Sigma}, \quad \gamma_0 > 0,$$

is introduced to control the artificial interface pressure fluctuations induced by the splitting of pressure stress in time.

The next result guarantees the conditional stability of Algorithm 2.

Lemma 6 Let $\{(\boldsymbol{u}_h^n, p_h^n, \dot{\boldsymbol{d}}_h^n, \boldsymbol{d}_h^n)\}_{n\geq 1}$ be the sequence given by Algorithm 2. Then, under the following conditions,

$$C_{\rm TI}^2 \lesssim \gamma, \quad \gamma \tau \lesssim h, \quad 1 \lesssim \gamma_0,$$

$$E^{n} \lesssim E^{0} + \mu \|\boldsymbol{u}_{h}^{0}\|_{0,\Sigma}^{2} + \mu \|\boldsymbol{\epsilon}(\boldsymbol{u}_{h}^{0})\|_{0,\Omega_{f}}^{2} + \frac{\gamma_{0}h}{\gamma\mu}\tau \|p_{h}^{0}\|_{0,\Sigma}^{2}$$

for $n \geq 1$.

Proof. The result follows by combining Lemma 1 with the arguments reported in [7, Section 5.1]. \Box

The main drawback of Algorithm 2 is its poor accuracy compared to Algorithm 1. In fact, the interface time splitting introduces a truncation error whose leading contribution is of the form $\mathcal{O}(\tau/h)$, which prevents convergence under the stability conditions of Lemma 6. This error perturbation comes from explicit treatment of the penalty term in the right-hand size of (30). In order to retain overall first-order accuracy under the standard condition $\tau = \mathcal{O}(h)$ imposed by the stability, we propose to combine Algorithm 2 with an extrapolation/correction strategy (see [8, Section 4.1]).

Algorithm 3 Stabilized explicit coupling scheme with K-correction steps

For $n \geq 2$:

1. Extrapolation:

$$\boldsymbol{u}_{h}^{n,0} = 2\boldsymbol{u}_{h}^{n-1} - \boldsymbol{u}_{h}^{n-2}, \quad \boldsymbol{\sigma}(\boldsymbol{u}_{h}^{n,0}, p_{h}^{n,0})\boldsymbol{n} = \boldsymbol{\sigma}(\boldsymbol{u}_{h}^{n-1}, p_{h}^{n-1})\boldsymbol{n}, \quad p_{h}^{n,0} = p_{h}^{n-1}.$$
(32)

- 2. For $k = 1, \dots, K + 1$:
 - Solid sub-step: find $(\dot{d}_h^{n,k}, d_h^{n,k}) \in W_h \times W_h$, with $\dot{d}_h^{n,k} = (d_h^{n,k} \dot{d}_h^{n-1})/\tau$ and such that

$$\begin{split} \rho^{\mathrm{s}} \big(\partial_{\tau} \dot{\boldsymbol{d}}_{h}^{n,k}, \boldsymbol{w}_{h} \big)_{\Omega^{\mathrm{s}}} + a^{\mathrm{e}} (\boldsymbol{d}_{h}^{n,k}, \boldsymbol{w}_{h}) + \frac{\gamma \mu}{h} \big(\dot{\boldsymbol{d}}_{h}^{n,k}, \boldsymbol{w}_{h} \big)_{\Sigma} \\ &= -\frac{\gamma \mu}{h} \big(\boldsymbol{u}_{h}^{n,k-1}, \boldsymbol{w}_{h} \big)_{\Sigma} - \big(\boldsymbol{\sigma} (\boldsymbol{u}_{h}^{n,k-1}, p_{h}^{n,k-1}) \boldsymbol{n}, \boldsymbol{w}_{h} \big)_{\Sigma} \end{split}$$

for all $\boldsymbol{w}_h \in \boldsymbol{W}_h$.

• Fluid sub-step: find $(\boldsymbol{u}_h^{n,k}, p_h^{n,k}) \in \boldsymbol{V}_h \times Q_h$ such that

$$\rho^{\mathrm{f}}\left(\partial_{\tau}\boldsymbol{u}_{h}^{n,k},\boldsymbol{v}_{h}\right)_{\Omega^{\mathrm{f}}}+a_{h}^{\mathrm{f}}\left((\boldsymbol{u}_{h}^{n,k},p_{h}^{n,k}),(\boldsymbol{v}_{h},q_{h})\right)-\left(\boldsymbol{u}_{h}^{n}-\dot{\boldsymbol{d}}_{h}^{n,k},q_{h}\boldsymbol{n}\right)_{\Sigma}+\frac{\gamma\mu}{h}\left(\boldsymbol{u}_{h}^{n,k},\boldsymbol{v}_{h}\right)_{\Sigma}\\ +\frac{\gamma_{0}h}{\gamma\mu}\left(p_{h}^{n,k}-p_{h}^{n,k-1},q_{h}\right)_{\Sigma}=\frac{\gamma\mu}{h}\left(\dot{\boldsymbol{d}}_{h}^{n,k},\boldsymbol{v}_{h}\right)_{\Sigma}+\left(\boldsymbol{\sigma}(\boldsymbol{u}_{h}^{n,k-1},p_{h}^{n,k-1})\boldsymbol{n},\boldsymbol{v}_{h})\right)_{\Sigma}$$

for all $(\boldsymbol{v}_h, q_h) \in \boldsymbol{V}_h \times Q_h$.

3. Solution update:

$$m{u}_h^n = m{u}_h^{n,K+1}, \quad p_h^n = p_h^{n,K+1}, \quad \dot{m{d}}_h^n = \dot{m{d}}_h^{n,K+1}, \quad m{d}_h^n = m{d}_h^{n,K+1}$$

The resulting procedure is detailed in Algorithm 3, where $K \geq 0$ indicates the number of correction steps. Here, we have used the notation $\partial_{\tau}x^{n,k} = (x^{n,k} - x^{n-1})/\tau$. The purpose of the second-order extrapolation, in (32), is to retrieve a truncation error in the penalty term of the form $\mathcal{O}((\tau^2/h)^{K+1})$, after K-correction iterations. Note that without any correction, (K=0), this contribution is $\mathcal{O}((\tau^2/h))$ and hence an overall $\mathcal{O}(h)$ is expected under $\tau = \mathcal{O}(h)$. Numerical evidence shows, however, that $K \geq 1$ is required for stability.

5 Numerical example

In order to illustrate the accuracy and performance of the proposed schemes, we consider the widespread two-dimensional pressure-wave propagation benchmark (see, e.g., [15]). The fluid domain and the fluid-solid interface are, respectively, $\Omega^{\rm f}=(0,L)\times(0,R), \Sigma=[0,\underline{L}]\times\{R\}$, with L=6 and R=0.5. A generalized string model is taken for the structure. Hence $\overline{\Omega^{\rm s}}=\Sigma$ and in (4) we take

$$\boldsymbol{d} = \begin{pmatrix} 0 \\ \eta \end{pmatrix}, \quad \boldsymbol{L}^{\mathrm{e}} \boldsymbol{d} = \begin{pmatrix} 0 \\ -\lambda_1 \partial_{xx} \eta + \lambda_0 \eta \end{pmatrix}, \quad \lambda_1 \stackrel{\mathrm{def}}{=} \frac{E \epsilon}{2(1 + \nu)}, \quad \lambda_0 \stackrel{\mathrm{def}}{=} \frac{E \epsilon}{R^2 (1 - \nu^2)}.$$

RR n° 8424

Then the elastic bi-linear form reads

$$a^{e}(\boldsymbol{d}, \boldsymbol{w}) \stackrel{\text{def}}{=} \lambda_{1}(\partial_{x} \eta, \partial_{x} w)_{\Sigma} + \lambda_{0}(\eta, w)_{\Sigma},$$

with $\mathbf{w} = (0, w)^{\mathrm{T}}$. As usual, here E denotes the Young modulus and ν the Poisson ratio of the solid. All the quantities will be given in the CGS system. At x = 0 we impose a sinusoidal pressure of maximal amplitude 2×10^4 during $5 \cdot 10^{-3}$ seconds, corresponding to half a period. Zero pressure is enforced at x = 6 and a symmetry condition is applied on the lower wall y = 0. The solid is clamped at its extremities, x = 0, L. The fluid physical parameters are given by $\rho^{\mathrm{f}} = 1.0$, $\mu = 0.035$, while for the solid we have $\rho^{\mathrm{s}} = 1.1$, $\epsilon = 0.1$, $E = 0.75 \times 10^6$ and $\nu = 0.5$.

Figure 2 shows an example of unfitted and fitted fluid computational meshes considered in the computations. In the unfitted case, we have $\Omega_{\mathcal{T}_h}^f = [0,6] \times [0,0.8]$ and hence $\overline{\Omega^f} \subset \Omega_{\mathcal{T}_h}^f$. The ghost-penalty stabilization bi-linear form in (10) has been defined on the whole computational domain, that is,

$$g_h(\boldsymbol{u}_h, \boldsymbol{v}_h) \stackrel{\text{def}}{=} \gamma_{\mathbf{g}} \sum_{K \in \mathcal{T}_h^{\mathbf{f}}} \int_{\partial K \setminus \partial \Omega_{\mathcal{T}_h}^{\mathbf{f}}} \mu h \llbracket \boldsymbol{\nabla} \boldsymbol{u}_h \rrbracket_{\partial K} \cdot \llbracket \boldsymbol{\nabla} \boldsymbol{v}_h \rrbracket_{\partial K},$$

where the symbol $[\![\cdot]\!]_F$ denotes the jump of given quantity across the edge or face F. The free stabilization parameters have been set to $\gamma = 1000$, $\gamma_{\rm g} = 1$ and $\gamma_{\rm p} = 10^{-3}$ (in (8)). All the computations have been performed with FreeFem++ [23].

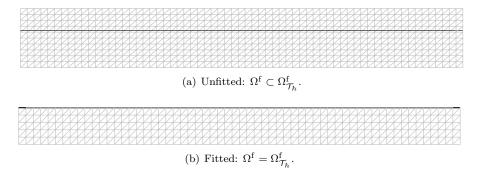


Figure 2: Computational fluid mesh (in grey) and solid domain (in black).

In Figure 3 we have reported a few snapshots of the pressure field obtained with Algorithm 1, taking $\tau = 2 \cdot 10^{-4}$ and h = 0.1. The numerical solution remains stable, as predicted by Lemma 5, and a propagating pressure-wave is observed. For comparison purposes, Figure 4 reports the snapshots of the pressure obtained with a fitted method and interface matching discretizations. The good agreement of the two numerical solutions in the physical domain Ω^f is clearly visible. Similar conclusions can be inferred from Figure 5, which reports the the corresponding interface displacements at t = 0.015. The depicted reference solution has been generated using the fitted method with a high space-time grid resolution $(h = 3.125 \times 10^{-3}, \tau = 10^{-6})$.

In order to highlight the overall accuracy of Algorithm 1, we have refined both in time and in space at the same rate, $\tau = \mathcal{O}(h)$, with the following set of discrete parameters:

$$(\tau, h) \in \left\{2^{-i} \left(2 \cdot 10^{-4}, 0.1\right)\right\}_{i=0}^{4}.$$
 (33)

The coarsest discretization, i = 0, corresponds to the results reported in Figures 3 and 5. In Figure 6, we have displayed the interface displacements obtained after successive space-time

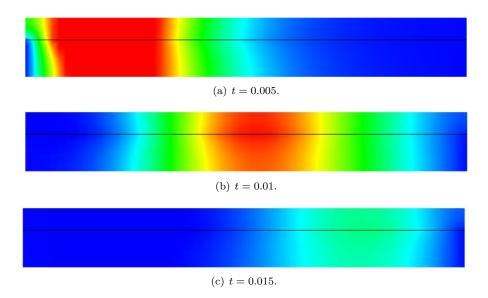


Figure 3: Snapshots of the fluid pressure at different time instants obtained with Algorithm 1.

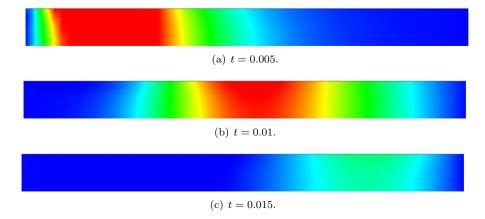


Figure 4: Snapshots of the fluid pressure at different time instants obtained with the fitted method.

refinement, i = 1, ..., 4. These results highlight the convergent behavior of Algorithm 1 and that, after a few space-time refinements, both the fitted and the unfitted methods yields practically the same accuracy.

Figure 7 reports the convergence history of the solid displacement at time t=0.015, in the relative elastic energy-norm. The results show that Algorithm 1 retrieves the overall optimal $\mathcal{O}(h)$ accuracy of the fitted method. Note that, owing to Theorem 4, the accuracy of Algorithm 1 is expected to be $\mathcal{O}(\tau)+\mathcal{O}(h)$ in the energy norm. Hence, under $\tau=\mathcal{O}(h)$ we retrieve the optimal $\mathcal{O}(h)$ rate observed in Figure 7.

We discuss now the explicit coupling procedures introduced in Section 4.2. These methods allow an uncoupled time-marching of the fluid and the solid sub-problems. Figure 8 shows the convergence histories of the solid displacement at time t=0.015, in the relative elastic energy-norm, obtained with Algorithm 1, Algorithm 2 and Algorithm 3 with K=1. The non-convergent

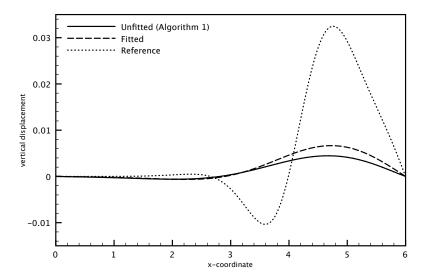


Figure 5: Comparison of the solid displacements at t = 0.015 obtained with $\tau = 2 \cdot 10^{-4}$ and h = 0.1.

behavior of Algorithm 2 under $\tau = \mathcal{O}(h)$ is striking, as anticipated in Section 4.2. On the other hand, Algorithm 3 with one correction step retrieves the overall optimal $\mathcal{O}(h)$ accuracy of the implicit coupling scheme (Algorithm 1). Similar observations can be inferred from Figure 9, where we have reported the interface displacements obtained with the last four space-time refinements (i = 1, ..., 4 in (33)).

6 Conclusion

We have introduce a Nitsche type method for incompressible fluid-structure interaction problems with unfitted meshes. The interface is defined as a part of the solid mesh, which is then glued onto the unfitted fluid mesh. The basic ingredients of the method are:

- integration of the fluid equations only in the physical domain (cut elements);
- Nitsche's treatment of the interface coupling conditions (kinematic/kinetic coupling);
- ghost-penalty stabilization to guarantee robustness.

For the space semi-discrete formulation, an a priori error estimate has been derived (Theorem 4), which guarantees optimal accuracy with respect to the piecewise affine interpolation used. We have then discussed the stability and accuracy of fully discrete formulations based on implicit and explicit coupling schemes. The numerical results confirmed the theoretical findings. In particular, an overall optimal first-order convergent rate was obtained with the implicit schemes (Algorithm 1) and the explicit coupling scheme with extrapolation/correction (Algorithm 3).

Further extensions of this work can explore various directions. An important setting, not covered by the present analysis, is the case of moving interfaces. From the computational point of view the case of the coupling with non-linear fluid and solid models, and the extension to three-dimensional problems also present some interesting challenges. We refer the reader to the recent works [27, 29, 6] for further discussions of the computational aspects of this type of methods.

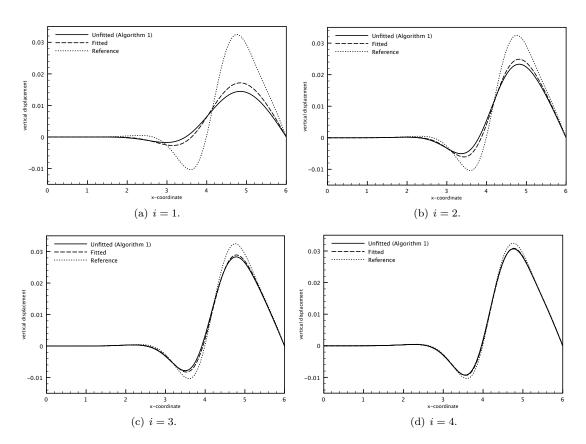


Figure 6: Unfitted vs. fitted methods. Comparison of the solid displacements at t = 0.015 for different levels of (τ, h) -refinement, given by (33) with $i = 1, \ldots, 4$.

References

- [1] F.P.T. Baaijens. A fictitious domain/mortar element method for fluid-structure interaction. *Internat. J. Numer. Methods Fluids*, 35(7):743–761, 2001.
- [2] R. Becker, E. Burman, and P. Hansbo. A Nitsche extended finite element method for incompressible elasticity with discontinuous modulus of elasticity. *Comput. Methods Appl. Mech. Engrg.*, 198(41-44):3352–3360, 2009.
- [3] Daniele Boffi, Lucia Gastaldi, Luca Heltai, and Charles S. Peskin. On the hyper-elastic formulation of the immersed boundary method. *Comput. Methods Appl. Mech. Engrg.*, 197(25-28):2210–2231, 2008.
- [4] F. Brezzi and J. Pitkäranta. On the stabilization of finite element approximations of the Stokes equations. In *Efficient solutions of elliptic systems (Kiel, 1984)*, volume 10 of *Notes Numer. Fluid Mech.*, pages 11–19. Friedr. Vieweg, Braunschweig, 1984.
- [5] E. Burman. Ghost penalty. C. R. Math. Acad. Sci. Paris, 348(21-22):1217-1220, 2010.
- [6] E. Burman, S. Claus, H. Hansbo, M. Larson, and A. Massing. Cutfem: discretizing geometry and partial differential equations. *Int. J. Num. Meth. Engrg.*, 2014. Submitted.

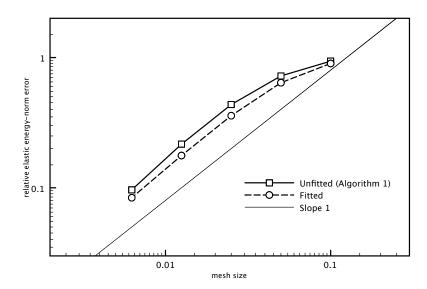


Figure 7: Unfitted vs. fitted methods. Convergence history of the displacement at time t = 0.015. Space-time grid refinement under $\tau = \mathcal{O}(h)$.

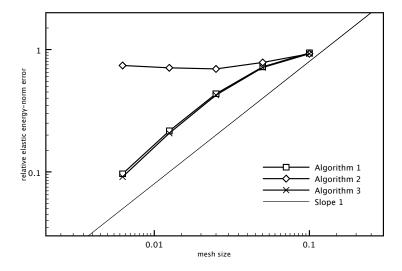


Figure 8: Implicit vs. explicit coupling. Convergence history of the displacement at time t = 0.015. Space-time grid refinement under $\tau = \mathcal{O}(h)$.

- [7] E. Burman and M.A. Fernández. Stabilization of explicit coupling in fluid-structure interaction involving fluid incompressibility. *Comput. Methods Appl. Mech. Engrg.*, 198(5-8):766–784, 2009.
- [8] E. Burman and M.A. Fernández. Explicit strategies for incompressible fluid-structure interaction problems: Nitsche type mortaring versus Robin–Robin coupling. *Int. J. Num. Meth. Engrg.*, 97(10):739–758, 2014.

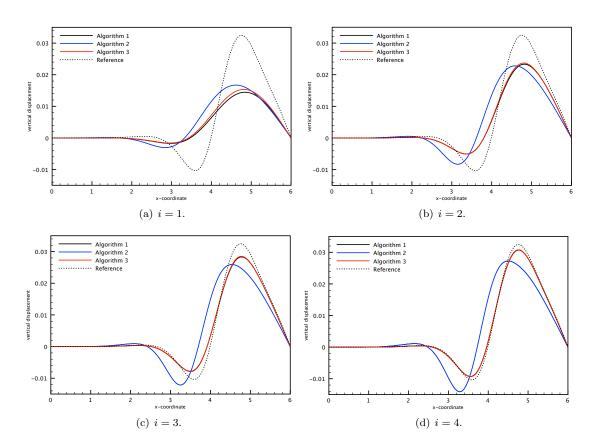


Figure 9: Implicit vs. explicit coupling. Comparison of the solid displacements at t = 0.015 for different levels of (τ, h) -refinement, given by (33) with $i = 1, \ldots, 4$.

- [9] E. Burman and P. Hansbo. Fictitious domain finite element methods using cut elements: II. A stabilized Nitsche method. *Appl. Numer. Math.*, 62(4):328–341, 2012.
- [10] E. Burman and P. Hansbo. Fictitious domain methods using cut elements: III. A stabilized Nitsche method for Stokes' problem. *ESAIM: Mathematical Modelling and Numerical Analysis*, eFirst, 12 2013.
- [11] N. Diniz dos Santos, J.-F. Gerbeau, and J.-F. Bourgat. A partitioned fluid-structure algorithm for elastic thin valves with contact. *Comput. Methods Appl. Mech. Engrg.*, 197(19-20):1750–1761, 2008.
- [12] Q. Du, M. D. Gunzburger, L. S. Hou, and J. Lee. Analysis of a linear fluid-structure interaction problem. *Discrete Contin. Dyn. Syst.*, 9(3):633–650, 2003.
- [13] A. Ern and J.-L. Guermond. Theory and practice of finite elements, volume 159 of Applied Mathematical Sciences. Springer, 2004.
- [14] M.A. Fernández. Coupling schemes for incompressible fluid-structure interaction: implicit, semi-implicit and explicit. SeMA J., (55):59–108, 2011.

- [15] L. Formaggia, A. Quarteroni, and A. Veneziani, editors. Cardiovascular Mathematics. Modeling and simulation of the circulatory system, volume 1 of Modeling, Simulation and Applications. Springer, 2009.
- [16] Axel Gerstenberger and W.A. Wall. An extended finite element method/Lagrange multiplier based approach for fluid-structure interaction. Comput. Methods Appl. Mech. Engrg., 197(19-20):1699–1714, 2008.
- [17] R. Glowinski, T.-W. Pan, T.I. Hesla, and D.D. Joseph. A distributed Lagrange multiplier/fictitious domain method for particulate flows. *Int. J. Multiphase Flow*, 25(5):755–794, 1999.
- [18] A. Hansbo and P. Hansbo. An unfitted finite element method, based on Nitsche's method, for elliptic interface problems. Comput. Methods Appl. Mech. Engrg., 191(47-48):5537-5552, 2002.
- [19] A. Hansbo and P. Hansbo. A finite element method for the simulation of strong and weak discontinuities in solid mechanics. Comput. Methods Appl. Mech. Engrg., 193(33-35):3523– 3540, 2004.
- [20] A. Hansbo, P. Hansbo, and M. G. Larson. A finite element method on composite grids based on Nitsche's method. M2AN Math. Model. Numer. Anal., 37(3):495–514, 2003.
- [21] P. Hansbo. Nitsche's method for interface problems in computational mechanics. *GAMM-Mitt.*, 28(2):183–206, 2005.
- [22] P. Hansbo, J. Hermansson, and T. Svedberg. Nitsche's method combined with space-time finite elements for ALE fluid-structure interaction problems. *Comput. Methods Appl. Mech. Engrg.*, 193(39-41):4195–4206, 2004.
- [23] F. Hecht. New development in FreeFem++. J. Numer. Math., 20(3-4):251-265, 2012.
- [24] P. Le Tallec and S. Mani. Numerical analysis of a linearised fluid-structure interaction problem. *Numer. Math.*, 87(2):317–354, 2000.
- [25] A. Legay, J. Chessa, and T. Belytschko. An Eulerian-Lagrangian method for fluid-structure interaction based on level sets. Comput. Methods Appl. Mech. Engrg., 195(17-18):2070–2087, 2006.
- [26] A. Massing, M. G. Larson, A. Logg, and M. E. Rognes. A stabilized Nitsche overlapping mesh method for the Stokes problem. *Numerische Mathematik*, pages 1–29, 2014.
- [27] André Massing, Mats G. Larson, and Anders Logg. Efficient implementation of finite element methods on nonmatching and overlapping meshes in three dimensions. SIAM J. Sci. Comput., 35(1):C23-C47, 2013.
- [28] C.S. Peskin. The immersed boundary method. Acta Numer., 11:479–517, 2002.
- [29] B. Schott and W. Wall. A new face-oriented stabilized XFEM approach for 2D and 3D incompressible Navier-Stokes equations. Comput. Methods Appl. Mech. Engrg., 2014. In press.

Contents

1	Introduction	3		
2 A linear model problem				
3	Space semi-discretization: Nitsche fictitious domain formulation 3.1 Stability properties of the discrete scheme. 3.2 Consistency of the formulation 3.3 Error analysis	5 8 8 9		
4	Time discretization: coupling schemes 4.1 Implicit coupling	14 14 15		
5	Numerical example	17		
6	Conclusion	20		



RESEARCH CENTRE PARIS – ROCQUENCOURT

Domaine de Voluceau, - Rocquencourt B.P. 105 - 78153 Le Chesnay Cedex Publisher Inria Domaine de Voluceau - Rocquencourt BP 105 - 78153 Le Chesnay Cedex inria.fr

ISSN 0249-6399