### Abstract

- Fine-Grained Visual Categorization (FGVC): fine distinction of closely related image categories (*e.g.* vehicles or plants).
- Bag-of-visual-words (BOV): most popular image representation for categorization  $\rightarrow$  applied to FGVC in [Branson *et al.*, ECCV'10], [Deng *et al.*, ECCV'10].
- Our contribution: show that the Fisher Vector (FV) is an excellent alternative to the BOV for FGVC
- present theoretical and practical motivations.
- provide empirical evidence: comparison with the BOV.

⇒ State-of-the-art on 4 fine-grained subsets of ImageNet Fungus, Ungulates, Vehicles and ImageNet10K

# The Fisher Vector (FV)

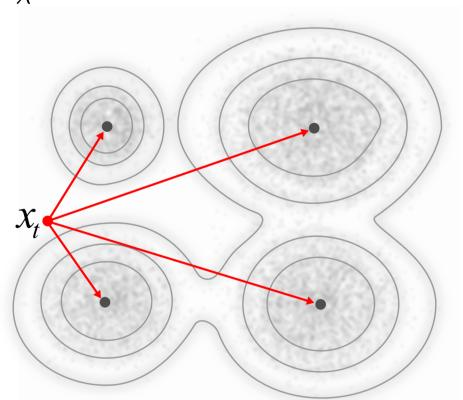
[Perronnin and Dance, CVPR'07] based on [Jaakkola and Haussler, NIPS'98]

- $X = \{x_t, t = 1 \dots T\}$  is a set of T i.i.d D-dim local descriptors (e.g. SIFT).
- $u_{\lambda}(x) = \sum_{i=1}^{N} w_i u_i(x)$  is a GMM with N Gaussians and parameters  $\lambda$  which models the distribution of descriptors in any image (visual vocabulary).
- The FV is the following **gradient vector**:

$$G_{\lambda}^{X} = \frac{1}{T} \sum_{t=1}^{T} \nabla_{\lambda} \log u_{\lambda}(x_{t}).$$

normalized by the Fisher Information Matrix (whitening).  $\rightarrow$  Describe a sample X by its **deviation** from  $u_{\lambda}$ .

$$\mathcal{G}_{\mu,i}^{X} = \frac{1}{T\sqrt{w_i}} \sum_{t=1}^{T} \gamma_t(i) \left(\frac{x_t - \mu_i}{\sigma_i}\right)$$
$$\mathcal{G}_{\sigma,i}^{X} = \frac{1}{T\sqrt{2w_i}} \sum_{t=1}^{T} \gamma_t(i) \left[\frac{(x_t - \mu_i)^2}{\sigma_i^2} - 1\right]$$



To be compared with the BOV:  $\frac{1}{T} \sum_{t=1}^{T} \gamma_t(i)$ .

### $\Rightarrow$ Beyond counting: 1st and 2nd order statistics.

• Combine with **Spatial Pyramid (SP)**: compute one FV per image region and concatenate (*e.g.* R = 1 + 3 = 4).



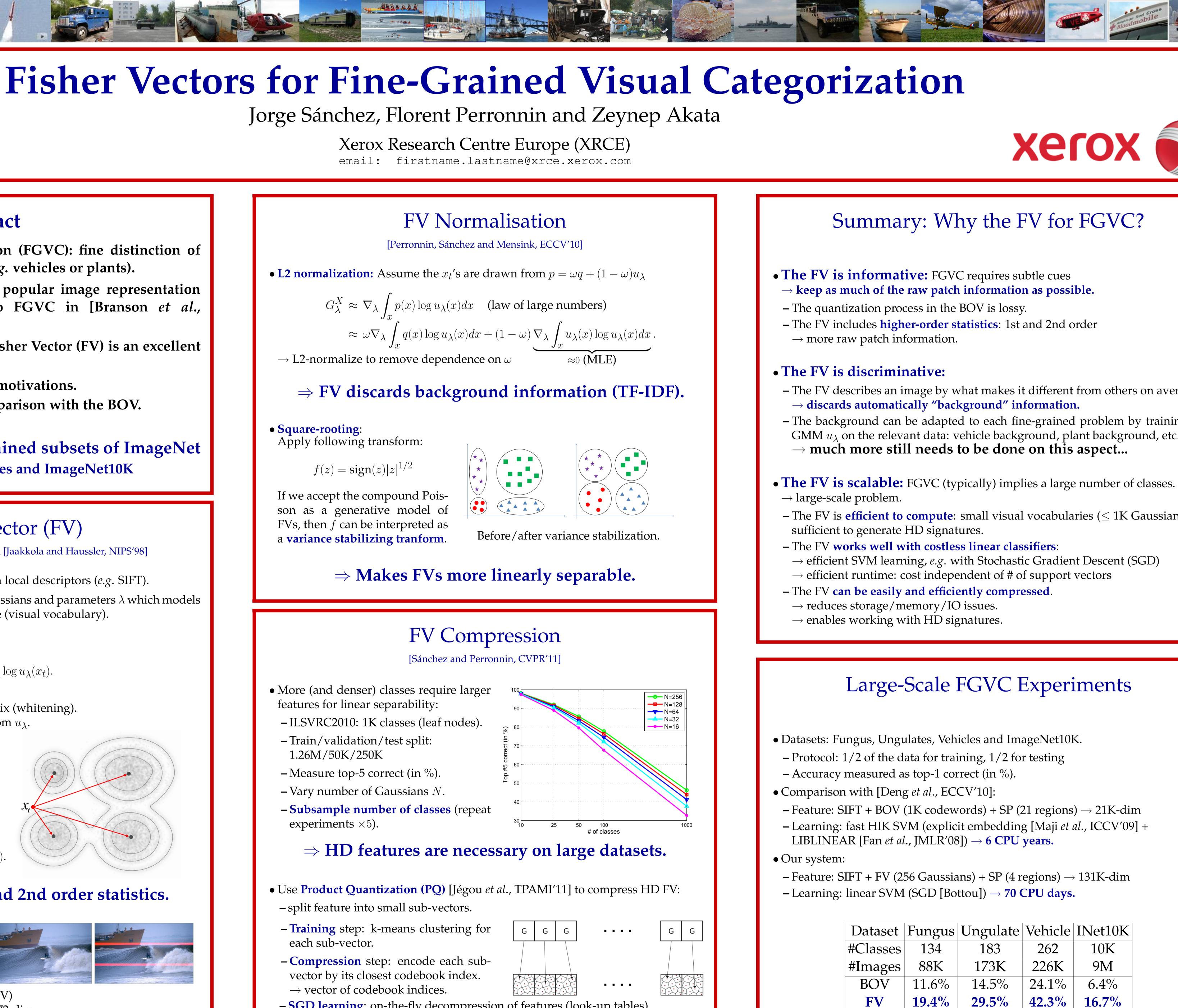
• The FV is E = 2DNR-dim (NR-dim for BOV) *e.g.* D = 64, N = 256, and  $R = 4 \rightarrow E=131,072$ -dim

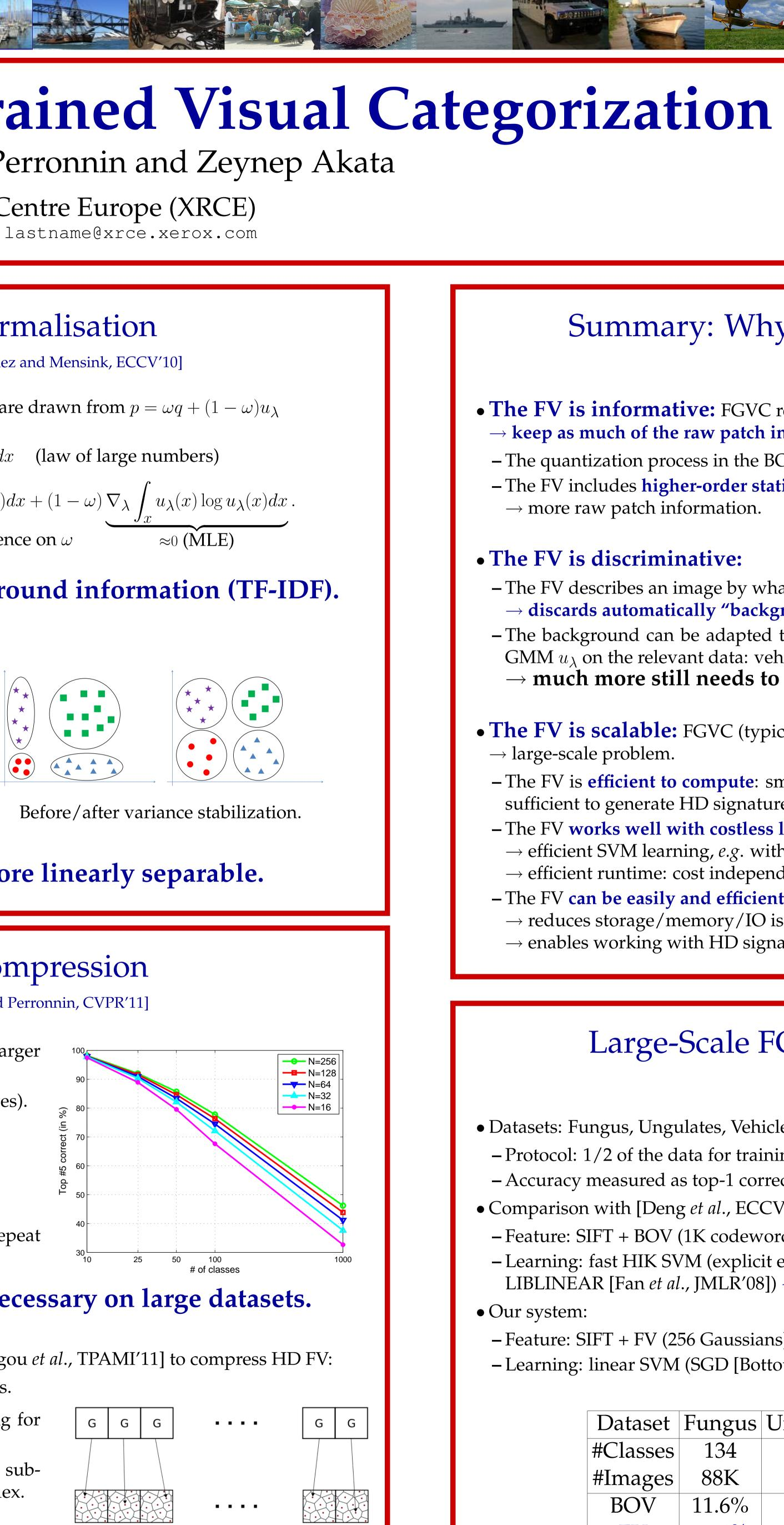
 $\Rightarrow$  Dense HD features at low computational cost.



=

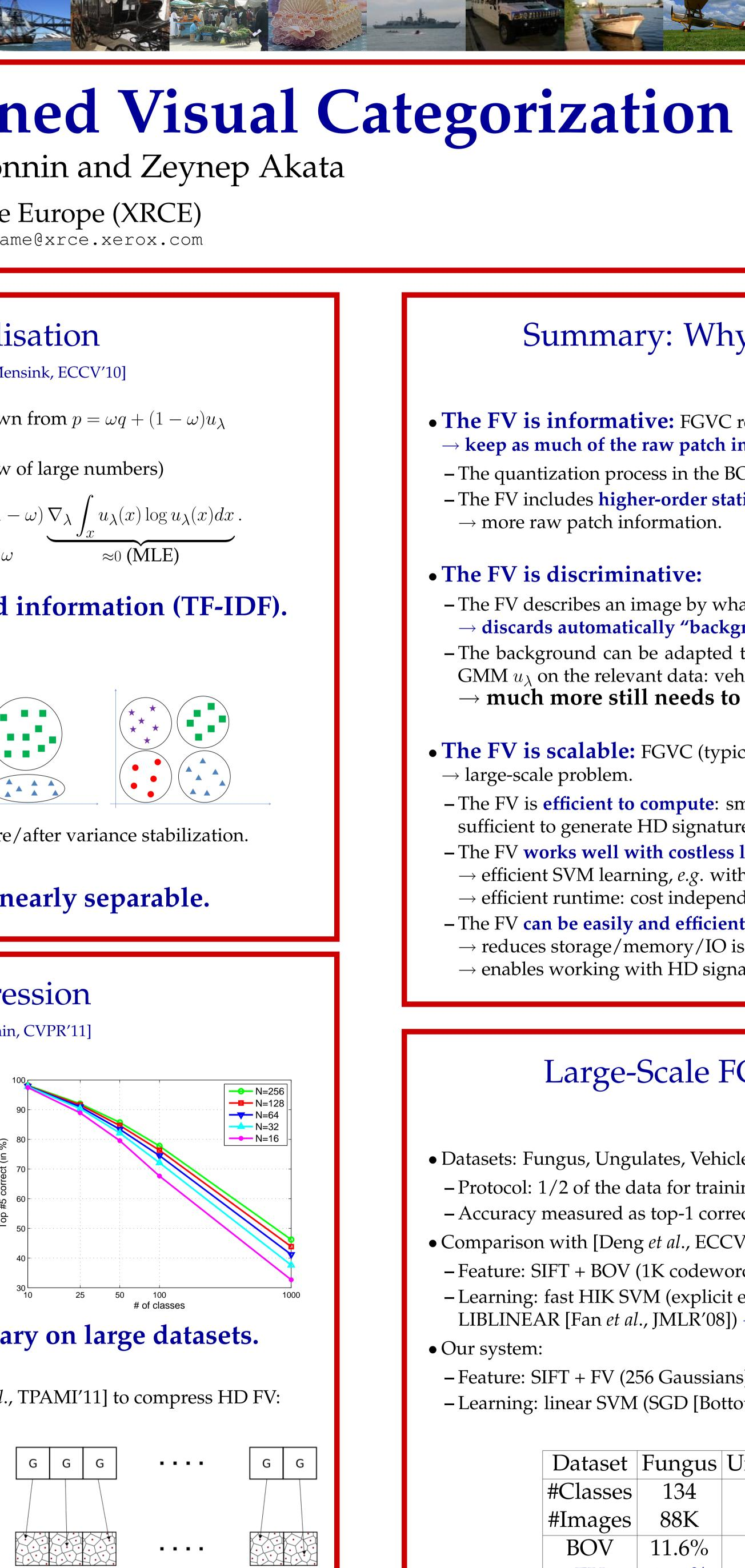








## ⇒ From 4.3TBs to 80GBs on ImageNet10K







## Summary: Why the FV for FGVC?

– The FV describes an image by what makes it different from others on average. – The background can be adapted to each fine-grained problem by training the GMM  $u_{\lambda}$  on the relevant data: vehicle background, plant background, etc.

– The FV is **efficient to compute**: small visual vocabularies ( $\leq$  1K Gaussians) are

 $\rightarrow$  efficient SVM learning, *e.g.* with Stochastic Gradient Descent (SGD)

## Large-Scale FGVC Experiments

Ingulate	Vehicle	INet10K
183	262	10K
173K	226K	9M
14.5%	24.1%	6.4%
<b>29.5%</b>	42.3%	<b>16.7%</b>

### ⇒ State-of-the-art for FGVC (and ILSVRC 2010)

